
State of Arizona



Annual Financial Report

For the Fiscal Year Ending June 30, 2005

Janet Napolitano Governor



JANET NAPOLITANO
GOVERNOR

WILLIAM BELL DIRECTOR

ARIZONA DEPARTMENT OF ADMINISTRATION

FINANCIAL SERVICES DIVISION • GENERAL ACCOUNTING OFFICE

100 NORTH 15th AVENUE • SUITE 302

PHOENIX, ARIZONA 85007

Phone: (602) 542-5601 • Fax: (602) 542-5749

December 1, 2005

The Honorable Janet Napolitano Governor of the State of Arizona State Capitol 1700 W. Washington Phoenix, AZ 85007

Dear Governor Napolitano:

In compliance with Arizona Revised Statutes Section 35-131, I respectfully submit the Annual Financial Report of the State of Arizona for the fiscal year ended June 30, 2005.

This report is prepared on a cash basis and reflects the financial transactions of the State of Arizona for the fiscal year ended June 30, 2005, as well as the financial condition of the State as of June 30, 2005.

William Bell

Director


WB:DCP:md

ANNUAL FINANCIAL REPORT FOR THE YEAR ENDED JUNE 30, 2005

TABLE OF CONTENTS

	PAGE
FINANCIAL STATEMENTS OF INDIVIDUAL FUNDS:	
GENERAL FUND Comparative Balance Sheet as of June 30, 2005 and 2004	
CAPITAL OUTLAY Statement of Expenditures - Appropriation (Budget) to Actual	40
SPECIAL REVENUE FUNDS Statement of Expenditures - Appropriation (Budget) to Actual	50
ENTERPRISE AND INTERNAL SERVICE FUNDS Enterprise Funds - Statement of Expenditures - Appropriation (Budget) to Actual	
PERMANENT AND FIDUCIARY FUNDS Permanent Funds – Statement of Expenditures – Appropriation (Budget) to Actual Fiduciary Funds - Statement of Expenditures - Appropriation (Budget) to Actual	
NOTES TO FINANCIAL STATEMENTS	149

THIS PAGE INTENTIONALLY LEFT BLANK



GENERAL FUND

COMPARATIVE BALANCE SHEET AS OF JUNE 30, 2005 AND 2004

(expressed in thousands)

<u>ASSETS</u>	Ju	ne 30, 2005	Ju	une 30, 2004	 Increase (Decrease)
Cash With The State Treasurer Cash Not With The State Treasurer	\$	860,549 331	\$	412,281 331	\$ 448,268
TOTAL ASSETS	\$	860,880	\$	412,612	\$ 448,268
FUND BALANCE					
Restricted:					
Budget Stabilization Fund	\$	160,873	\$	13,545	\$ 147,328
School Accountability Account (Proposition 301)					
- Continuing Appropriations		13,398		2,341	11,057
- Collections In Excess Of Appropriations		-		5,387	5,387
Reserved For:					
Continuing Appropriations		47,028		29,785	17,243
Continuing Appropriations - Tobacco Settlement Account		261		834	(573)
Revolving Funds		331		331	_
Unreserved		638,989		360,389	278,600
TOTAL FUND BALANCE	\$	860,880	\$	412,612	\$ 448,268

STATE OF ARIZONA GENERAL FUND STATEMENT OF CHANGES IN FUND BALANCE FOR THE FISCAL YEAR ENDED JUNE 30, 2005 (expressed in thousands)

FUND BALANCE JULY 1, 2004			\$ 412,612
CHANGES IN FUND BALANCE:			
General Fund			
Revenues	\$	7,724,323	
Expenditures		(7,578,314)	
Other Financing Sources (Uses):			
Transfers In from Budget Stabilization Fund		8,000	
Transfers In		146,931	300,940
Budget Stabilization Fund	<u> </u>		
Interest Earnings	\$	323	
Transfer In from General Fund		156,491	
Transfers Out to General Fund		(8,000)	
Transfers Out - Alternative Fuel Recovery		(1,486)	147,328
TOTAL CHANGES IN FUND BALANCE			\$ 448,268
FUND BALANCE JUNE 30, 2005			\$ 860,880

STATE OF ARIZONA GENERAL FUND

STATEMENT OF REVENUES, EXPENDITURES AND CHANGES IN FUND BALANCE APPROPRIATION (BUDGET) TO ACTUAL

FOR THE FISCAL YEAR ENDED JUNE 30, 2005

(expressed in thousands)

REVENUES:	 Appropriation (Budget)	Actual	Favorable (Unfavorable)
Taxes:			
Sales and Use	\$ 3,501,366	\$ 3,608,678	\$ 107,312
Income	2,980,800	3,172,157	191,357
Tax Amnesty Program	4,000	-	(4,000)
Property	21,600	29,408	7,808
Luxury	65,000	64,660	(340)
Insurance Premium	354,500	358,189	3,689
Motor Vehicle License	-	629	629
Estate	20,100	31,236	11,136
Other Taxes	 10,400	 848	 (9,552)
Total Tax Revenues	\$ 6,957,766	\$ 7,265,805	\$ 308,039
Non-Tax Revenues:			
Lottery Proceeds	\$ 31,000	\$ 36,062	\$ 5,062
Disproportionate Share, Net	111,447	112,005	558
Licenses, Fees, Sales and Permits	298,505	277,792	(20,713)
Interest Earnings	 13,200	32,659	 19,459
Total Non-Tax Revenues	\$ 454,152	\$ 458,518	\$ 4,366
TOTAL REVENUES	\$ 7,411,918	\$ 7,724,323	\$ 312,405
EXPENDITURES:			
General Government	\$ 456,137	\$ 626,707	\$ (170,570)
Health and Welfare	1,855,138	1,884,711	(29,573)
Inspection and Regulation	40,223	40,370	(147)
Education	4,149,039	4,225,974	(76,935)
Protection and Safety	731,947	744,450	(12,503)
Transportation	70	72	(2)
Natural Resources	 55,544	 56,030	 (486)
TOTAL EXPENDITURES	\$ 7,288,098	\$ 7,578,314	\$ (290,216)
REVENUES OVER (UNDER) EXPENDITURES	\$ 123,820	\$ 146,009	\$ 22,189
OTHER FINANCING SOURCES (USES): General Fund			
Transfers In Transfers In from Budget Stabilization Fund Budget Stabilization Fund	\$ -	\$ 146,931 8,000	\$ 146,931 8,000
Interest Earnings	-	323	323
Transfer In from Budget Stabilization Fund	-	156,491	156,491
Transfers Out to General Fund	-	(8,000)	(8,000)
Transfers Out - Alternative Fuel Recovery	 -	(1,486)	 (1,486)
TOTAL OTHER FINANCING SOURCES (USES)	\$ 	\$ 302,259	\$ 302,259
(UNDER) EXPENDITURES AND OTHER FINANCING USES	\$ 123,820	\$ 448,268	\$ 324,448
FUND BALANCE, JULY 1, 2004	412,612	412,612	-
FUND BALANCE, JUNE 30, 2005	\$ 536,432	\$ 860,880	\$ 324,448

STATE OF ARIZONA GENERAL FUND

COMPARATIVE STATEMENT OF REVENUES, EXPENDITURES AND CHANGES IN FUND BALANCE

FOR THE FISCAL YEARS ENDED JUNE 30, 2005 AND 2004 (expressed in thousands)

REVENUES:		Fiscal Year 2004-2005		Fiscal Year 2003-2004	Increase (Decrease)	
Taxes:						7
Sales and Use	\$	3,608,678	\$	3,364,256	\$	244,422
Income		3,172,157		2,469,794		702,363
Property		29,408		42,892		(13,484)
Luxury		64,660		61,301		3,359
Insurance Premium		358,189		307,212		50,977
Motor Vehicle License		629		801		(172)
Estate		31,236		38,818		(7,582)
Other Taxes		848		646		202
Total Tax Revenues	\$	7,265,805	\$	6,285,720	\$	980,085
Non-Tax Revenues:						
Lottery Proceeds	\$	36,062	\$	31,660	\$	4,402
Disproportionate Share, Net		112,005		133,215		(21,210)
Licenses, Fees, Sales and Permits		277,792		131,244		146,548
Interest Earnings		32,659		14,059		18,600
Total Non-Tax Revenues	\$	458,518	\$	310,178	\$	148,340
TOTAL REVENUES	\$	7,724,323	\$	6,595,898	\$	1,128,425
EXPENDITURES:						
General Government	\$	626,707	\$	436,753	\$	189,954
Health and Welfare		1,884,711		1,521,590		363,121
Inspection and Regulation		40,370		38,325		2,045
Education		4,225,974		3,819,161		406,813
Protection and Safety		744,450		713,877		30,573
Transportation		72		68		4
Natural Resources		56,030		53,740		2,290
TOTAL EXPENDITURES	\$	7,578,314	\$	6,583,514	\$	994,800
REVENUES OVER (UNDER) EXPENDITURES	\$	146,009	\$	12,384	\$	133,625
OTHER FINANCING SOURCES (USES): General Fund						
Transfers In	\$	146,931	\$	150,055	\$	(3,124)
Transfers In from Budget Stabilization Fund	•	8,000	•	-	•	8,000
Budget Stabilization Fund		202		074		(40)
Interest Earnings		323		371		(48)
Transfer In from General Fund		156,491		(644)		156,491
Transfers Out - Alternative Fuel Recovery		(1,486)		(644)		(842)
Transfers Out to General Fund	_	(8,000)		-		(8,000)
TOTAL OTHER FINANCING SOURCES (USES)	\$	302,259	\$	149,782	\$	152,477
REVENUES AND OTHER FINANCING SOURCES OVER (UNDER) EXPENDITURES AND OTHER FINANCING USES	\$	448,268	\$	162,166	\$	286,102
BEGINNING FUND BALANCES		412,612		250,446		162,166
ENDING FUND BALANCES	\$	860,880	\$	412,612	\$	448,268

GENERAL FUND

	COI APPR	LY 1, 2004 NTINUING OPRIATION THORITY	AP	GENERAL PROPRIATIONS
GENERAL GOVERNMENT				
DEPARTMENT OF ADMINISTRATION				
Operating Lump Sum Appropriation	\$	0	\$	17,567,000
Arizona Financial Information System		0		0
On-Call-Pay Settlement Agreement		0		0
Arizona Financial Information System		0		927,500
ENSCO		0		5,310,300
OPERATING STATE AID		•		0.000.700
Operating State Aid - Cochise		0		6,232,700
Operating State Aid - Coconino		0		3,025,000
Operating State Aid - Graham		0		5,252,400
Operating State Aid Mahaya		0 0		51,290,500
Operating State Aid - Mohave Operating State Aid - Navajo		0		3,710,000 4,412,300
Operating State Aid - Navajo Operating State Aid - Pima		0		19,593,500
Operating State Aid - Pinal		0		5,659,100
Operating State Aid - Final Operating State Aid - Yavapai		0		4,724,500
Operating State Aid - Yuma/La Paz		0		5,447,800
EQUALIZATION AID		· ·		0,447,000
Equalization Aid - Cochise		0		3,151,300
Equalization Aid - Graham		0		9,588,000
Equalization Aid - Navajo		0		2,134,800
Equalization Aid - Yuma/La Paz		0		606,000
CAPITAL OUTLAY STATE AID				
Capital Outlay - Cochise		0		912,200
Capital Outlay - Coconino		0		355,700
Capital Outlay - Graham		0		509,500
Capital Outlay - Maricopa		0		10,372,200
Capital Outlay - Mohave		0		492,000
Capital Outlay - Navajo		0		586,300
Capital Outlay - Pima		0		3,297,800
Capital Outlay - Pinal		0		711,100
Capital Outlay - Yavapai		0		683,800
Capital Outlay - Yuma/La Paz		0		866,500
Gila Provisional Community Colleges		0		325,000
General Relief		0		0
Woolsey Flood District		0		0
Salary Adjustments		0		26,500,000
Administrative Adjustments		0	1	0
TOTAL AGENCY	\$	0	\$	194,244,800
ATTORNEY GENERAL				
Operating Lump Sum Appropriation	\$	0	\$	22,891,300
State Grand Jury		0		160,100
Property Tax Supplemental		301		0
Crane Elementary School Case		69,607		0
Military Installation/Planning		0		0
Administrative Adjustments		0		0
TOTAL AGENCY	\$	69,908	\$	23,051,400

AP MID-Y	SUPPLEMENTAL PPROPRIATIONS, YEAR REVERSIONS D ADJUSTMENTS	AP	NET PROPRIATIONS		EXPENDITURES		LAPSED APPROPRIATION AUTHORITY		JUNE 30, 2005 CONTINUING APPROPRIATION AUTHORITY
\$	317,700	\$	17,884,700	\$	17,450,191	\$	434,509	\$	0
Ψ	0	Ψ	0	Ψ	26	Ψ	(26)	Ψ	0
	2,499,100		2,499,100		2,378,396		120,704		0
	12,300		939,800		749,734		190,066		0
	0		5,310,300		5,309,300		1,000		0
	0		6,232,700		6,232,700		0		0
	0		3,025,000		3,025,000		0		0
	0		5,252,400		5,252,400		0		0
	0		51,290,500		51,290,500		0		0
	0		3,710,000		3,710,000		0		0
	0		4,412,300		4,412,300		0		0
	0		19,593,500		19,593,500		0		0
	0		5,659,100		5,659,100		0		0
	0		4,724,500		4,724,500		0		0
	0		5,447,800		5,447,800		0		0
	0		3,151,300		3,151,300		0		0
	0		9,588,000		9,588,000		0		0
	0		2,134,800		2,134,800		0		0
	0		606,000		606,000		0		0
	0		912,200		912,200		0		0
	0		355,700		355,700		0		0
	0		509,500		509,500		0		0
	0		10,372,200		10,372,200		0		0
	0		492,000		492,000		0		0
	0		586,300		586,300		0		0
	0		3,297,800		3,297,800		0		0
	0		711,100		711,100		0		0
	0		683,800		683,800		0		0
	0		866,500		866,500		0		0
	0		325,000		325,000		0		0
	105,725		105,725		105,725		0		0
	86,065 (25,922,000)		86,065 578,000		86,065 0		578,000		0
	145,415		145,415		145,415		0		0
¢.	(22.755.605)	•	171 400 405	Ф.	170 164 050	Φ.	4 224 252	•	0
φ	(22,755,695)	\$	171,489,105	\$	170,164,852	\$	1,324,253	\$	0
\$	297,100	\$	23,188,400	\$	23,169,877	\$	18,523	\$	0
Ψ	297,100	Ψ	160,100	Ψ	160,046	Ψ	16,523 54	Ψ	0
	0		301		0		0		301
	0		69,607		36,185		0		33,422
	100,000		100,000		71,306		0		28,694
	11,454		11,454		11,454		0		0
<u> </u>	400 554	•	22 520 000	e	22 440 000	•	40.577	œ.	60.447
φ	408,554	\$	23,529,862	\$	23,448,868	\$	18,577	\$	62,417

GENERAL FUND

	A	JULY 1, 2004 CONTINUING PPROPRIATION AUTHORITY	API	GENERAL PROPRIATIONS
DEPARTMENT OF COMMERCE				
Operating Lump Sum Appropriation Motion Picture Development	\$	0 0	\$	2,826,000 291,100
Apprenticeship Services		0		156,000
NAFTA Agreement Projects		37,777		0
NAFTA Projects - Initial Phase Agriculture Preservation District		19,874 32,514		0
Military Installation Contracts		32,314		0
Military Installation Fund - Operating		0		0
International Trade Offices		0		334,200
Rural Economic Development		0		295,400
TOTAL AGENCY	\$	90,165	\$	3,902,700
STATE BOARD OF EQUALIZATION				
Operating Lump Sum Appropriation	\$	0	\$	548,600
TOTAL AGENCY	\$	0	\$	548,600
OFFICE OF THE GOVERNOR				
Operating Lump Sum Appropriation FY04 - 05	\$	0	\$	6,054,100
Operating Lump Sum Appropriation FY03 - 04	·	115,976	·	0
Operating Lump Sum Appropriation FY02 - 03		228,583		0
Operating Lump Sum Appropriation FY01 - 02		162,392		0
Operating Lump Sum Appropriation FY00 - 01		1		0
Operating Lump Sum Appropriation FY99 - 00		1,014		0
Governor's Office of Equal Opportunity Governor's Office of Strategic Planning and Budgeting		0		216,300 1,696,100
Border Volunteer Corps FY95 - 96		65,374		1,090,100
Border Volunteer Corps FY94 - 95		34,705		0
Governor's Telecommunication		504		0
Office of Sonora		7,783		0
Arizona - Sonora Study Implementation FY00 - 01 Administrative Adjustments		5,200 0		0 0
TOTAL ACTION		004.500	•	7,000,500
TOTAL AGENCY	\$	621,532	\$	7,966,500
INDEPENDENT REDISTRICTING COMMISSION				
Operating Lump Sum Appropriation FY03 - 04	\$	249,542	\$	0
Operating Lump Sum Appropriation FY00 - 01		48,633		0
TOTAL AGENCY	\$	298,175	\$	0
SUPREME COURT				
Operating Lump Sum Appropriation	\$	0	\$	8,195,300
County Reimbursements		0		246,000
Domestic Relations		0		708,500
Rural State Aid to the Courts		0		418,500
Commission on Judicial Conduct Judicial Nomination and Performance Review		0		343,700 281,300
State Aid		0		84,700
Foster Care Review Board		0		1,864,100
Administrative Adjustments		0		0
TOTAL AGENCY	\$	0	\$	12,142,100

APP MID-YE	PPLEMENTAL ROPRIATIONS, AR REVERSIONS ADJUSTMENTS	API	NET PROPRIATIONS	E	KPENDITURES	LAPSED PROPRIATION AUTHORITY	AP	UNE 30, 2005 CONTINUING PROPRIATION AUTHORITY
\$	53,700 5,400 2,700 0 0 0 4,825,000 75,000 0	\$	2,879,700 296,500 158,700 37,777 19,874 32,514 4,825,000 75,000 334,200 295,400	\$	2,727,148 252,803 153,333 0 0 0 4,825,000 50,170 331,355 244,518	\$ 152,552 43,697 5,367 0 0 0 0 2,845 50,882	\$	0 0 0 37,777 19,874 32,514 0 24,830 0
\$	4,961,800	\$	8,954,665	\$	8,584,327	\$ 255,343	\$	114,995
						_		_
\$	8,100	\$	556,700	\$	552,640	\$ 4,060	\$	0
\$	8,100	\$	556,700	\$	552,640	\$ 4,060	\$	0
\$	73,600 0 0 0 0 0 4,600 25,300 0 0 0 0 418	\$	6,127,700 115,976 228,583 162,392 1 1,014 220,900 1,721,400 65,374 34,705 504 7,783 5,200 418	\$	6,041,494 14,965 32,225 129,375 0 1,014 220,826 1,720,720 0 0 0 0	\$ 0 0 0 0 0 0 74 680 0 0 0	\$	86,206 101,011 196,358 33,017 1 0 0 65,374 34,705 504 7,783 5,200 0
\$	103,918	\$	8,691,950	\$	8,161,037	\$ 754	\$	530,159
\$	2,500,000	\$	2,749,542 48,633	\$	728,172 48,633	\$ 0 0	\$	2,021,370 0
\$	2,500,000	\$	2,798,175	\$	776,805	\$ 0	\$	2,021,370
\$	107,100 0 5,400 0 4,900 3,000 0 37,100 54,607	\$	8,302,400 246,000 713,900 418,500 348,600 284,300 84,700 1,901,200 54,607	\$	8,109,052 230,613 700,120 418,500 348,590 275,846 80,460 1,897,711 54,607	\$ 193,348 15,387 13,780 0 10 8,454 4,240 3,489 0	\$	0 0 0 0 0 0 0
\$	212,107	\$	12,354,207	\$	12,115,499	\$ 238,708	\$	0

GENERAL FUND

	C APF	ULY 1, 2004 ONTINUING PROPRIATION UTHORITY	AP	GENERAL PROPRIATIONS
COURT OF APPEALS				
Division I - Operating Lump Sum Appropriation Division II - Operating Lump Sum Appropriation	\$	0 0	\$	7,591,400 3,314,400
TOTAL AGENCY	\$	0	\$	10,905,800
SUPERIOR COURT				
Judges Compensation	\$	0	\$	14,711,000
Adult Standard Probation Enhancement	Ψ	0	Ψ	11,114,300
Adult Intensive Probation		0		10,175,900
Community Punishment		0		893,100
Interstate Compact		0		560,500
Juvenile Standard Probation		0		7,459,700
Juvenile Intensive Probation		0		13,025,200
Juvenile Treatment Services		0		22,066,700
Juvenile Family Counseling		0		660,400
Progressively Increasing Consequences Special Water Master		0		9,268,100 20,000
Administrative Adjustments		0		20,000
TOTAL AGENCY	\$	0	\$	89,954,900
SENATE				
Operating Lump Sum Appropriation FY04 - 05	\$	0	\$	6,694,100
Operating Lump Sum Appropriation FY03 - 04		93,907		0
Operating Lump Sum Appropriation FY99 - 00		711,220		0
TOTAL AGENCY	\$	805,127	\$	6,694,100
HOUSE OF REPRESENTATIVES			•	44 = 40 = 00
Operating Lump Sum Appropriation FY04 - 05	\$	0	\$	11,710,500
Operating Lump Sum Appropriation FY03 - 04 Operating Lump Sum Appropriation FY02 - 03		616,410 842,887		0 0
Operating Lump Sum Appropriation FY01 - 02		426,822		0
Operating Lump Sum Appropriation FY00 - 01		854,254		0
Operating Lump Sum Appropriation FY99 - 00		360,375		0
Operating Lump Sum Appropriation FY98 - 99		2,462		0
TOTAL AGENCY	\$	3,103,210	\$	11,710,500
AUDITOR GENERAL				
Operating Lump Sum Appropriation FY04 - 05	\$	0	\$	11,543,900
Operating Lump Sum Appropriation FY03 - 04		489,384		0
Operating Lump Sum Appropriation FY02 - 03		293,810		0
Operating Lump Sum Appropriation FY01 - 02		233,944		0
Operating Lump Sum Appropriation FY00 - 01		387,692		0
Operating Lump Sum Appropriation FY99 - 00		230,000		0
TOTAL AGENCY	\$	1,634,830	\$	11,543,900
JOINT LEGISLATIVE BUDGET COMMITTEE				
Operating Lump Sum Appropriation FY04 - 05	\$	0	\$	2,165,400
Operating Lump Sum Appropriation FY03 - 04		1,330,187		0
TOTAL AGENCY	\$	1,330,187	\$	2,165,400
	-			

APP MID-YE	IPPLEMENTAL PROPRIATIONS, EAR REVERSIONS ADJUSTMENTS	<u> </u>	NET PROPRIATIONS	E	XPENDITURES	LAPSED PROPRIATION UTHORITY	API	UNE 30, 2005 CONTINUING PROPRIATION AUTHORITY
\$	94,300 32,900	\$	7,685,700 3,347,300	\$	7,681,247 3,347,179	\$ 4,453 121	\$	0 0
\$	127,200	\$	11,033,000	\$	11,028,426	\$ 4,574	\$	0
\$	(350,000) 237,500 194,200 19,900 9,700 179,300 566,000 34,700	\$	14,361,000 11,351,800 10,370,100 913,000 570,200 7,639,000 13,591,200 22,101,400	\$	14,296,423 11,349,330 10,368,663 910,461 570,113 7,620,509 13,301,112 22,039,853	\$ 64,577 2,470 1,437 2,539 87 18,491 290,088 61,547	\$	0 0 0 0 0 0
	0 123,800 0 (5,357)		660,400 9,391,900 20,000 (5,357)		641,068 9,391,900 20,000 (5,357)	19,332 0 0 0		0 0 0
\$	1,009,743	\$	90,964,643	\$	90,504,075	\$ 460,568	\$	0
\$	147,400 0 0	\$	6,841,500 93,907 711,220	\$	6,341,014 93,907 711,220	\$ 0 0 0	\$	500,486 0 0
\$	147,400	\$	7,646,627	\$	7,146,141	\$ 0	\$	500,486
\$	245,000 0 0 0 0 0	\$	11,955,500 616,410 842,887 426,822 854,254 360,375 2,462	\$	10,917,379 23,013 1,140 1,810 997 347 2,462	\$ 0 0 0 0 0 0	\$	1,038,121 593,397 841,747 425,012 853,257 360,028 0
\$	245,000	\$	15,058,710	\$	10,947,148	\$ 0	\$	4,111,562
\$	203,600 0 0 0 0 0	\$	11,747,500 489,384 293,810 233,944 387,692 230,000	\$	11,341,613 113,720 480 0 22,199 230,000	\$ 0 0 0 0 0	\$	405,887 375,664 293,330 233,944 365,493 0
\$	203,600	\$	13,382,330	\$	11,708,012	\$ 0	\$	1,674,318
\$	35,700 0	\$	2,201,100 1,330,187	\$	677,819 1,330,187	\$ 0	\$	1,523,281 0
\$	35,700	\$	3,531,287	\$	2,008,006	\$ 0	\$	1,523,281

GENERAL FUND

		JULY 1, 2004 CONTINUING APPROPRIATION AUTHORITY	GENERAL APPROPRIATIONS
LEGISLATIVE COUNCIL Operating Lump Sum Appropriation FY04 - 05 Operating Lump Sum Appropriation FY03 - 04 Operating Lump Sum Appropriation FY00 - 01 Operating Lump Sum Appropriation FY99 - 00 Juvenile Study Ombudsman FY94 - 95 Ombudsman FY93 - 94 Ombudsman Citizens Aid Office FY04 - 05 Ombudsman Citizens Aid Office FY03 - 04	\$	0 279,617 180,329 886,420 19,520 95,169 43,000 0 34,938	\$ 4,210,000 0 0 0 0 0 0 0 363,400
TOTAL AGENCY	\$	1,538,993	\$ 4,573,400
ARIZONA STATE LIBRARY, ARCHIVES AND PUBLIC RECORDS Operating Lump Sum Appropriation FY04 - 05 Operating Lump Sum Appropriation FY03 - 04 Grants-In-Aid FY04 - 05 Grants-In-Aid FY03 - 04 Grants-In-Aid FY02 - 03 Grants-In-Aid FY01 - 02 Statewide Radio Reading Service for the Blind	\$	0 169,428 0 88,857 54,400 1,343 0	\$ 5,856,000 0 651,400 0 0 0 97,000
TOTAL AGENCY	\$	314,028	\$ 6,604,400
PERSONNEL BOARD Operating Lump Sum Appropriation Administrative Adjustments TOTAL AGENCY	\$ \$	0 0	\$ 334,800 0 \$ 334,800
DEPARTMENT OF REVENUE Operating Lump Sum Appropriation Revenue Generating Program Ladewig v. State of Arizona - Administrative Costs Administrative Adjustments	\$	0 0 0 0	\$ 55,096,100 6,537,000 0
TOTAL AGENCY	\$	0	\$ 61,633,100
DEPARTMENT OF STATE - SECRETARY OF STATE Operating Lump Sum Appropriation Election Services Help America Vote Act Administrative Adjustments	\$	0 0 0 0	\$ 2,081,500 3,623,200 1,400,000 0
TOTAL AGENCY	\$	0	\$ 7,104,700
STATE BOARD OF TAX APPEALS Operating Lump Sum Appropriation Administrative Adjustments	\$	0	\$ 274,100
TOTAL AGENCY	\$	0	\$ 274,100

APP MID-YE	PPLEMENTAL ROPRIATIONS, EAR REVERSIONS ADJUSTMENTS	AP	NET PROPRIATIONS		EXPENDITURES		LAPSED PROPRIATION AUTHORITY	C API	JNE 30, 2005 ONTINUING PROPRIATION AUTHORITY
\$	55,000	\$	4,265,000	\$	3,939,884	\$	0	\$	325,116
Ψ	0	Ψ	279,617	Ψ	279,617	Ψ	0	Ψ	0
	0		180,329		21,348		0		158,981
	0		886,420		0		0		886,420
	0		19,520		0		0		19,520
	0		95,169		0		0		95,169
	0		43,000		0		0		43,000
	0		363,400		347,241		0		16,159
	0		34,938		34,938		0		0
\$	55,000	\$	6,167,393	\$	4,623,028	\$	0	\$	1,544,365
	440.700	•	5.075.700	•	5.040.050	•	•	•	50.040
\$	119,700	\$	5,975,700	\$	5,918,858	\$	0	\$	56,842
	0		169,428		159,941		0		9,487
	0		651,400		536,000		0		115,400
	0		88,857		22,476		0		66,381
	0		54,400		50,000		0		4,400
	0 0		1,343 97,000		0 97,000		0		1,343 0
\$	119,700	\$	7,038,128	\$	6,784,275	\$	0	\$	253,853
\$	3,500	\$	338,300	\$	292,010	\$	46,290	\$	0
	111		111		111		0		0
\$	3,611	\$	338,411	\$	292,121	\$	46,290	\$	0
\$	7,750,400	\$	62,846,500	\$	62,286,079	\$	560,421	\$	0
Ψ	(6,537,000)	¥	0	Ψ	0	Ψ	0	Ψ	0
	3,000,000		3,000,000		2,165,890		834,110		0
	26,378		26,378		26,378		0		0
\$	4,239,778	\$	65,872,878	\$	64,478,347	\$	1,394,531	\$	0
\$	36,200	\$	2,117,700	\$	2,007,752	\$	109,948	\$	0
*	9,000	Ψ	3,632,200	Ψ	2,911,231	Ψ	720,969	Ψ	0
	0		1,400,000		702,683		0		697,317
	19,535		19,535		19,535		0		0
\$	64,735	\$	7,169,435	\$	5,641,201	\$	830,917	\$	697,317
\$	4,600	\$	278,700	\$	246,529	\$	32,171	\$	0
	23		23		23		0		0
\$	4,623	\$	278,723	\$	246,552	\$	32,171	\$	0

GENERAL FUND

		JULY 1, 2004 CONTINUING PPROPRIATION AUTHORITY	GENERAL APPROPRIATIONS		
OFFICE OF TOURISM	•		•	•	
Transfer to Tourism Fund	\$	0	\$	0	
TOTAL AGENCY	\$	0	\$	0	
STATE TREASURER					
Operating Lump Sum Appropriation Justice of the Peace Salaries	\$	0	\$	2,598,400 2,775,500	
Community College Reimbursement		0		2,773,300	
Corporate Income Tax Transfer		0		0	
General Fund Transfer 2nd RS Chapter 275		0		6,000,000	
General Fund Transfer 2nd RS Chapter 275 General Fund Transfer 2nd RS Chapter 275		0		16,832,250 133,658,250	
Administrative Adjustments		0		0	
TOTAL AGENCY	\$	0	\$	161,864,400	
COMMISSION ON UNIFORM STATE LAW					
Operating Lump Sum Appropriation	\$	0	\$	52,300	
TOTAL AGENCY	\$	0	\$	52,300	
OFFICE OF ADMINISTRATIVE HEARINGS					
Operating Lump Sum Appropriation	\$	0	\$	1,086,900	
TOTAL AGENCY	\$	0	\$	1,086,900	
TOTAL AGENCY	<u> </u>	0	Φ	1,066,900	
TOTAL GENERAL GOVERNMENT	\$	9,806,155	\$	618,358,800	
HEALTH AND WELFARE	_				
ARIZONA HEALTH CARE COST CONTAINMENT SYSTEM					
ADMINISTRATION Operating Lump Sum Appropriation	\$	0	\$	25,546,700	
DOA Data Center Charges	Φ	0	Φ	1,724,700	
Indian Advisory Council		0		100,800	
DES Eligibility		0		20,996,100	
DES Title XIX Pass Though		0		134,200	
Health Care Group Kidscare Administration		0		4,000,000 1,864,600	
Proposition 204 - AHCCCS Administration		0		4,887,800	
Proposition 204 - Pass Through Administration		0		13,245,000	
ACUTE CARE Capitation		0		370,821,600	
Fee-for-Service FY04 - 05		0		77,780,200	
Fee-for-Service FY99 - 00		166,019		0	
Medicare Premiums		0		14,520,700	
Graduate Medical Education		0		6,883,500	
Disproportionate Share Payments Critical Access Hospitals		0		46,428,000 554,200	
Breast and Cervical Cancer Treatment Program FY04 - 05		0		96,900	
Breast and Cervical Cancer Treatment Program FY01 - 02		73		0	
Ticket to Work		0		1,280,100	

AP MID-Y	UPPLEMENTAL PROPRIATIONS, 'EAR REVERSIONS D ADJUSTMENTS	NET APPROPRIATIONS					EXPENDITURES		LAPSED PROPRIATION AUTHORITY	JUNE 30, 2005 CONTINUING APPROPRIATION AUTHORITY		
\$	11,963,538	\$	11,963,538	\$	11,963,538	\$	0	\$	0			
\$	11,963,538	\$	11,963,538	\$	11,963,538	\$	0	\$	0			
\$	37,300 0 2,048,976 10,000,000 0 0 821,662	\$	2,635,700 2,775,500 2,048,976 10,000,000 6,000,000 16,832,250 133,658,250 821,662	\$	2,626,522 2,390,127 2,048,976 10,000,000 6,000,000 16,832,250 133,658,250 821,662	\$	9,178 385,373 0 0 0 0 0	\$	0 0 0 0 0 0			
\$	12,907,938	\$	174,772,338	\$	174,377,787	\$	394,551	\$	0			
\$	0	\$	52,300	\$	43,042	\$	9,258	\$	0			
\$	0	\$	52,300	\$	43,042	\$	9,258	\$	0			
\$	17,300	\$	1,104,200	\$	1,104,200	\$	0	\$	0			
\$	17,300	\$	1,104,200	\$	1,104,200	\$	0	\$	0			
\$	16,583,650	\$	644,748,605	\$	626,699,927	\$	5,014,555	\$	13,034,123			
\$	3,007,700 0 2,000 2,543,500 2,300 0 29,100 (592,900) (1,626,500)	\$	28,554,400 1,724,700 102,800 23,539,600 136,500 4,000,000 1,893,700 4,294,900 11,618,500	\$	28,150,254 1,720,426 84,558 18,495,015 134,614 585,580 1,893,700 4,294,900 10,571,719	\$	404,146 4,274 18,242 5,044,585 1,886 3,414,420 0 0 1,046,781	\$	0 0 0 0 0 0 0			
	39,473,885 (980,000) 0 2,070,000 12 (91,447) (850) 95,000 0 15,000		410,295,485 76,800,200 166,019 16,590,700 6,883,512 46,336,553 553,350 191,900 73 1,295,100		404,280,879 76,155,982 166,019 16,582,854 6,883,511 37,825,476 553,350 147,222 0 1,289,525		6,014,606 644,218 0 7,846 1 8,511,077 0 44,678 0 5,575		0 0 0 0 0 0 0 0 0 73			

GENERAL FUND

	ı	JULY 1, 2004 CONTINUING APPROPRIATION AUTHORITY	GENERAL APPROPRIATIONS		
PROPOSITION 204					
Proposition 204 - Capitation		0		170,590,000	
Proposition 204 - Fee-for-Service		0		3,500,000	
CHIP - Parents		0		6,882,100	
CHIP - Services		0		15,890,700	
LONG-TERM CARE SYSTEM					
Operating Lump Sum Appropriation		0		71,614,900	
Administrative Adjustments		0		0	
•					
TOTAL AGENCY	\$	166,092	\$	859,342,800	
DEPARTMENT OF ECONOMIC SECURITY ADMINISTRATION					
ADM Operating Lump Sum Appropriation	\$	0	\$	26,592,100	
ADM Enger Imaging	Ψ	0	Ψ	488,900	
ADM Lease Purchase Equipment		0		1,602,700	
ADM Lease Fulcitase Equipment ADM Attorney General Legal Services		0		309,600	
ADM Information and Referral		0		115,400	
DEVELOPMENTAL DISABILITIES		U		115,400	
		0		2 620 400	
DDD Operating Lump Sum Appropriation		0		3,620,400 3,837,300	
DDD Case Management		0		, ,	
DDD Home and Community Based Services DDD Institutional Services FY04 - 05		0		30,761,800 294,900	
DDD Institutional Services F104 - 03 DDD Institutional Services FY02 - 03				294,900	
		0			
DDD Arizona Training Program at Coolidge State Funded LTC Services		0		2,961,000	
LONG TERM CARE SYSTEM		U		762,900	
LTC Operating Lump Sum Appropriation		0		8,934,600	
		0			
LTC Case Management LTC Home and Community Based Services		0		9,452,000 136,831,900	
LTC Institutional Services		0		5,053,900	
LTC Medical Services		0		26,555,000	
LTC Arizona Training Program at Coolidge		0		3,752,000	
BENEFITS AND MEDICAL ELIGIBILITY		U		3,732,000	
DBME Operating Lump Sum Appropriation		0		22,122,400	
DBME TANF Cash Benefits		0		64,378,600	
DBME Tribal Pass-Through Funding		0		4,288,700	
DBME General Assistance		0		4,260,800	
DBME Tuberculosis Control		0		32,200	
CHILD SUPPORT ENFORCEMENT		U		32,200	
		0		4,337,500	
DCSE Operating Lump Sum Appropriation DCSE Genetic Testing		0		72,400	
DCSE Central Payment Processing		0		444,700	
DCSE Attorney General Legal Services		0		325,400	
AGING AND COMMUNITY SERVICES		U		323,400	
DACS Operating Lump Sum Appropriation		0		4,847,000	
DACS Adult Services		0		11,339,800	
DACS Coordinated Hunger Program		0		1,286,600	
DACS Coordinated Homeless Program DACS Domestic Violence Prevention		0		1,155,400	
DAGG DOMESTIC MOTERICE LIEACHTION		U		2,507,900	

MID	SUPPLEMENTAL APPROPRIATIONS, I-YEAR REVERSIONS ND ADJUSTMENTS	AF	NET PPROPRIATIONS	E	EXPENDITURES	AF	LAPSED PPROPRIATION AUTHORITY		JUNE 30, 2005 CONTINUING PPROPRIATION AUTHORITY
	10.005.000		100 645 000		100 520 100		10 005 601		0
	10,025,800		180,615,800		168,530,109		12,085,691		0
	500,000		4,000,000		3,997,441		2,559		0
	168,100		7,050,200		6,950,799		99,401		0
	147,800		16,038,500		15,861,277		177,223		0
	0		71,614,900		71,614,900		0		0
	1,279,825		1,279,825		1,279,825		0		0
\$	56,068,325	\$	915,577,217	\$	878,049,935	\$	37,527,209	\$	73
\$	870,100	\$	27,462,200	\$	27,196,198	\$	266,002	\$	0
Ψ.	1,400	*	490,300	Ψ	490,300	Ψ	0	7	0
	0		1,602,700		1,602,700		0		0
	4,500		314,100		314,100		0		0
							0		0
	0		115,400		115,400		U		U
	61,200		3,681,600		3,441,600		240,000		0
	61,700		3,899,000		3,500,000		399,000		0
	47,600		30,809,400		26,469,694		4,339,706		0
	(144,900)		150,000		139,455		10,545		0
	0		0		106		(106)		0
	(2,360,600)		600,400		595,100		5,300		0
	0		762,900		761,659		1,241		0
	(72,200)		8,862,400		8,862,400		0		0
	122,400		9,574,400		9,574,400		0		0
	18,300		136,850,200		136,850,200		0		0
	14,400		5,068,300		5,068,300		0		0
	4,900		26,559,900		26,559,900		0		0
	96,500		3,848,500		3,848,500		0		0
	373,400		22,495,800		22,495,800		0		0
	0		64,378,600		62,796,108		1,582,492		0
	0		4,288,700		3,802,536		486,164		0
	(300,000)		3,960,800		3,917,351		43,449		0
	0		32,200		28,924		3,276		0
	(02.760)		A 244 740		4,214,740		30,000		0
	(92,760)		4,244,740						0
	(30,000)		42,400		42,400		0		0
	0 157,060		444,700 482,460		444,700 482,460		0		0
			4.000.005				22.4		_
	76,200		4,923,200		4,922,509		691		0
	0		11,339,800		10,291,859		1,047,941		0
	0		1,286,600		1,257,205		29,395		0
	0		1,155,400		1,121,017		34,383		0
	0		2,507,900		2,188,505		319,395		0

GENERAL FUND

	JULY 1, 2004 CONTINUING APPROPRIATION AUTHORITY	Δ	GENERAL PPROPRIATIONS
CHILDREN, YOUTH AND FAMILIES	 		
DCYF Operating Lump Sum Appropriation	0		43,742,900
DCYF Adoption Services	0		20,760,700
DCYF Children Services	0		42,140,600
DCYF Intensive Family Services	0		1,985,600
DCYF Healthy Families	0		8,715,800
DCYF CPS Appeals DCYF Comprehensive Medical and Dental Program	0		628,900 2,057,000
DCYF Attorney General Legal Services	0		8,200,600
DCYF Joint Substance Abuse Treatment	0		3,000,000
DCYF Permanent Guardianship Subsidy	0		2,144,500
DCYF CPS Substance Abuse Treatment	0		224,500
DCYF Residential Drug Treatment FY04 - 05	0		0
DCYF Residential Drug Treatment FY03 - 04	350,000		0
EMPLOYMENT AND REHABILITATIVE SERVICES			
DERS Operating Lump Sum Appropriation	0		6,251,700
DERS Job Search Stipends	0		30,000
DERS Day Care Subsidy DERS Vocational Rehabilitation Services	0		75,032,900 3,285,100
DERS Independent Living Rehabilitation Services	0		784,200
DERS Summer Youth Employment and Training	0		1,000,000
DERS Summer Youth Program	32,446		0
Administrative Adjustments	 0		0
TOTAL AGENCY	\$ 382,446	\$	603,310,800
DEPARTMENT OF ENVIRONMENTAL QUALITY			
Operating Lump Sum Appropriation	\$ 0	\$	9,742,500
Aquifer Protection Permit Program	0		756,100
Water Infrastructure Finance Authority	0		2,445,100
Administrative Adjustments	 0		0
TOTAL AGENCY	\$ 0	\$	12,943,700
DEPARTMENT OF HEALTH SERVICES			
90/91 Environmental Assessment Phoenix ADMINISTRATION	\$ 8,849	\$	0
Operating Lump Sum Appropriation	0		13,758,500
Assurance and Licensure	0		7,613,500
Attorney General Legal Services	0		362,800
Hearing and Speech Professionals Regulation PUBLIC HEALTH	66,012		0
Operating Lump Sum Appropriation	0		5,633,800
Tuberculosis Provider Care and Control	0		1,010,500
Vaccines FY04 - 05 Vaccines FY02 - 03	576,600		3,784,300 0
Statewide Immunization Information System	0		454,600
Sexually Transmitted Diseases Control	0		26,300
AIDS Reporting and Surveillance	0		1,125,000
Laboratory Services	0		2,985,100
Kidney Program	0		50,500
Hepatitis C Surveillance	0		354,600
Diabetes Prevention Control	0		100,000
Renal and Nonrenal Disease Management	0		468,000
Community Health Centers	0		10,403,200
Telemedicine Direct Grants	0		260,000 460,300
Direct Grants	U		460,300

API MID-Y	UPPLEMENTAL PROPRIATIONS, EAR REVERSIONS ADJUSTMENTS	AP	NET PROPRIATIONS	E	XPENDITURES	LAPSED PROPRIATION AUTHORITY	C API	JNE 30, 2005 ONTINUING PROPRIATION AUTHORITY
	(10,122,100)		33,620,800		33,620,800	0		0
	(2,300,000)		18,460,700		18,460,700	0		0
	20,600,100		62,740,700		62,740,700	0		0
	0		1,985,600		1,985,600	0		0
	(4,800,000)		3,915,800		3,915,800	0		0
	10,300		639,200		639,200	0		0
	0		2,057,000		2,057,000	0		0
	(101,700)		8,098,900		8,098,900	0		0
	0		3,000,000		2,787,702	212,298		0
	0		2,144,500		2,113,898	30,602		0
	0		224,500		224,500	0		0
	250,000		250,000		0	0		250,000
	0		350,000		0	350,000		0
	67,200		6,318,900		6,318,900	0		0
	0		30,000		30,000	0		0
	0		75,032,900		75,032,900	0		0
	300,000		3,585,100		3,285,100	300,000		0
	0		784,200		681,896	102,304		0
	0		1,000,000		1,000,000	0		0
	0		32,446		0	0		32,446
	5,673,568		5,673,568		5,673,568	 0		0
\$	8,486,568	\$	612,179,814	\$	602,063,290	\$ 9,834,078	\$	282,446
\$	198,400 0 0	\$	9,940,900 756,100 2,445,100	\$	9,937,583 754,858 2,445,100	\$ 3,317 1,242 0	\$	0 0 0
	833		833		833	0		0
\$	199,233	\$	13,142,933	\$	13,138,374	\$ 4,559	\$	0
\$	0	\$	8,849	\$	0	\$ 0	\$	8,849
	162,700		13,921,200		13,535,563	385,637		0
	153,500		7,767,000		7,498,136	268,864		0
	0		362,800		362,800	0		0
	0		66,012		3,768	0		62,244
	121,600		5,755,400		5,598,919	156,481		0
	0		1,010,500		700,750	309,750		0
	0		3,784,300		3,780,515	3,785		0
	0		576,600		575,959	641		0
	6,300		460,900		457,132	3,768		0
	0		26,300		23,668	2,632		0
	0		1,125,000		1,057,807	67,193		0
	56,800		3,041,900		2,926,131	115,769		0
	0		50,500		50,500	0		0
	6,300		360,900		322,554	38,346		0
	0		100,000		75,394	24,606		0
	0		468,000		450,000	18,000		0
	9,100		10,412,300		9,930,918	481,382		0
	0		260,000		204,140	55,860		0
	0		460,300		460,300	0		0

GENERAL FUND

	JULY 1, 2004 CONTINUING APPROPRIATION AUTHORITY	GENERAL APPROPRIATIONS
Reimbursement to Counties	0	67,900
County Public Health	0	200,000
Loan Repayment Services	0	150,000
Vital Records	37,860	0
FAMILY HEALTH	0.,000	•
Operating Lump Sum Appropriation	0	3,226,500
Children's Rehabilitative Services	0	3,587,000
AHCCCS - Children's Rehabilitative Services	0	13,975,400
Medicaid Special Exemption Payments	0	305,500
Adult Cystic Fibrosis	0	105,200
Adult Sickle Cell Anemia	0	33,000
Breast and Cervical Cancer Screening	0	887,000
Health Start	0	226,600
High Risk Perinatal Services	0	3,180,600
County Nutrition Services	0	330,300
County Prenatal Services Grant	0	1,148,500
BEHAVIORAL HEALTH SERVICES	· ·	1,140,000
Operating Lump Sum Appropriation	0	4,045,700
Proposition 204 - Administration	0	1,997,100
Children's Behavioral Health Services	0	9,351,800
Children's Behavioral Health State Match for Title XIX FY04 - 05	0	64,727,100
	0	
Proposition 204 - Children's Behavioral Health Services	0	394,700
Seriously Emotionally Handicapped Children		500,000
Seriously Mentally III State Match for Title XIX	0	13,153,100
Proposition 204 - Seriously Mentally III Services	0	5,562,100
Seriously Mentally III Non-Title XIX	0	61,116,700
Court Monitoring	0	197,500
Arnold v. Sarn	0	27,500,000
Mental Health Non-Title XIX	0	2,447,300
Substance Abuse Non-Title XIX	0	12,135,400
Mental Health and Substance Abuse State Match	0	22,678,900
Proposition 204 - Mental Health and Substance Abuse State Match	0	8,717,200
Medicaid Special Exemption Payments	0	4,192,700
Children's Behavioral Health State Match Title XIX FY04 - 05 Supplemental	0	0
Medicaid Special Exemption Payment State FY04 - 05 Supplemental	0	0
Seriously Mentally III State Match for Title XIX FY04 - 05 Supplemental ARIZONA STATE HOSPITAL	0	0
Operating Lump Sum Appropriation	0	35,466,300
Community Placement Treatment	0	5,574,100
Sexually Violent Persons	0	9,786,500
Children's Behavioral Health - Tobacco Settlement Account	833,545	0
Administrative Adjustments	0	0
TOTAL AGENCY	\$ 1,522,866	\$ 365,818,700
ARIZONA COMMISSION ON INDIAN AFFAIRS		
	Φ	¢ 201.600
Operating Lump Sum Appropriation	\$ 0	\$ 201,600
Administrative Adjustments	0	0
TOTAL AGENCY	\$ 0	\$ 201,600
ARIZONA PIONEERS' HOME		
Operating Lump Sum Appropriation	\$ 0	\$ 3,112,700
opoleum g zamip dam / spropriation	-	Ψ 0,112,100
TOTAL AGENCY	\$ 0	\$ 3,112,700

SUPPLEMENTAL APPROPRIATIONS, MID-YEAR REVERSIONS AND ADJUSTMENTS	NET APPROPRIATIONS	EXPENDITURES	LAPSED APPROPRIATION AUTHORITY	JUNE 30, 2005 CONTINUING APPROPRIATION AUTHORITY
0	67,900	67,900	0	0
0	200,000	200,000	0	0
0	150,000	28,857	121,143	0
0	37,860	12,335	0	25,525
65,200	3,291,700	3,053,858	237,842	0
0	3,587,000	3,587,000	0	0
0	13,975,400	13,975,400	0	0
0	305,500	305,500	0	0
0	105,200	105,200	0	0
0	33,000	33,000	0	0
0	887,000	687,330	199,670	0
0	226,600	0	226,600	0
0	3,180,600	2,427,174	753,426	0
0	330,300	265,474	64,826	0
0	1,148,500	803,950	344,550	0
(56,500)	3,989,200	3,899,565	89,635	0
0	1,997,100	1,997,100	0	0
0	9,351,800	9,351,799	1	0
0	64,727,100	64,727,100	0	0
0	394,700	394,700	0	0
0	500,000	26,015	473,985	0
0	13,153,100	13,153,100	0	0
0	5,562,100	5,562,100	0	0
0	61,116,700	60,991,014	125,686	0
26,500	224,000	224,000	0	0
0	27,500,000	27,488,099	11,901	0
0	2,447,300	2,447,300	0	0
0	12,135,400	12,135,400	0	0
0	22,678,900	22,678,900	0	0
0	8,717,200	8,717,200	0	0
0	4,192,700	4,192,700	0	0
12,408,800	12,408,800	12,408,800	0	0
364,300	364,300	364,300	0	0
8,772,900	8,772,900	8,772,900	0	0
1,039,100	36,505,400	36,173,991	331,409	0
0	5,574,100	5,574,100	0	0
212,600	9,999,100	9,526,128	472,972	0
0	833,545	572,904	0	260,641
1,505,361	1,505,361	1,505,361	0	0
\$ 24,854,561	\$ 392,196,127	\$ 386,452,508	\$ 5,386,360	\$ 357,259
\$ 3,500	\$ 205,100	\$ 203,348	\$ 1,752	\$ 0
3,277	3,277	3,277	0	0
\$ 6,777	\$ 208,377	\$ 206,625	\$ 1,752	\$ 0
\$ (1,055,200)	\$ 2,057,500	\$ 2,057,500	\$ 0	\$ 0
\$ (1,055,200)	\$ 2.057.500	\$ 2,057,500	<u></u>	<u> </u>
ψ (1,000,200)	\$ 2,057,500	\$ 2,057,500	Ψ	Ψ

GENERAL FUND

ARIZONA RANGERS' PENSIONS S 0 \$ 12,600 TOTAL AGENCY \$ 0 \$ 12,600 DEPARTMENT OF VETERANS' SERVICES S 0 \$ 2,036,700 Operating Lump Sum Appropriation \$ 0 \$ 2,036,700 Southern Arizona Cemetery 0 129,000 Veterans' Organizations Contracts 0 2,200 Nursing Home Project Fr91 - 92 3,805 0 Nursing Home Project Fr91 - 92 18,834 0 Nursing Home Project Fr91 - 92 18,284 0 Administrative Adjustments 0 0 0 TOTAL AGENCY \$ 35,823 \$ 2,194,900 TOTAL HEALTH AND WELFARE \$ 2,107,227 \$ 1,846,937,800 NEXPECTION AND REGULATION ARIZONA DEPARTMENT OF AGRICULTURE Operating Lump Sum Appropriation \$ 0 23,300 Arimal Damage Control \$ 0 23,300 Administrative Adjustments 0 \$ 2,230,00 TOTAL AGENCY \$ 0		JULY 1, 2004 CONTINUING APPROPRIATION GENERAL AUTHORITY APPROPRIATIO					
Operating Lump Sum Appropriation \$ 0 \$ 12.600 TOTAL AGENCY \$ 0 \$ 12.000 DEPARTIMENT OF VETERANS' SERVICES Uperating Lump Sum Appropriation \$ 0 \$ 2.036,700 Southen Arizona Cemeleroy 0 129.000 Veterans' Organizations Contracts 0 29.200 Nursing Home Project FY91 - 92 3.605 0 0 Nursing Home Project FY91 - 92 18.934 0 0 Administrative Adjustments 0 0 0 TOTAL AGENCY \$ 35.823 \$ 2.194.900 INSPECTION AND REGULATION RIZONA DEPARTMENT OF AGRICULTURE \$ 0 0 23.000 Agricultural Employment Relations Board 0 0 23.000	ARIZONA RANGERS' PENSIONS						
DEPARTMENT OF VETERANS' SERVICES Operating Lump Sum Appropriation \$ 0 \$ 2,036,700 Southern Arizona Cemetery 0 22,200 Veterans Organizations Contracts 0 22,200 Nursing Home Project FY91 - 92 3,805 0 Nursing Home Project FY91 - 92 18,334 0 Nursing Home Project FY91 - 92 13,284 0 Administrative Adjustments 0 0 TOTAL AGENCY \$ 35,823 \$ 2,194,900 TOTAL HEALTH AND WELFARE \$ 2,107,227 \$ 1,846,937,800 INSPECTION AND REGULATION RIZONA DEPARTMENT OF AGRICULTURE Operating Lump Sum Appropriation \$ 0 10,005,500 Agricultural Employment Relations Board 0 23,300 Administrative Adjustments 0 23,200 TOTAL AGENCY \$ 0 \$ 10,117,000 STATE BANKING DEPARTMENT Operating Lump Sum Appropriation \$ 0 \$ 2,836,400 Administrative Adjustments 0 \$ 2,836,400 DEPARTMENT OF BUILDING AND FIRE SAFETY 0 \$ 2,836,400<		\$	0	\$	12,600		
Operating Lump Sum Appropriation \$ 0 12,036,700 Southern Arizona Cemetery 0 129,000 Veterans Organizations Contracts 0 29,200 Nursing Home Project FY91 - 92 3,605 0 Nursing Home Project FY91 - 92 18,934 0 Nursing Home Project FY91 - 92 13,284 0 Administrative Adjustments 0 0 0 TOTAL AGENCY \$ 35,823 \$ 2,194,900 TOTAL HEALTH AND WELFARE \$ 2,107,227 \$ 1,846,937,800 INSPECTION AND REGULATION RIZONA DEPARTMENT OF AGRICULTURE Operating Lump Sum Appropriation \$ 0 \$ 10,005,500 Agricultural Employment Relations Board 0 23,300 Administrative Adjustments 0 0 65,000 TOTAL AGENCY \$ 0 \$ 10,117,000 STATE BANKING DEPARTMENT Operating Lump Sum Appropriation \$ 0 2,836,400 TOTAL AGENCY \$ 0 \$ 2,836,400 DEPARTMENT OF BUILDING AND FIRE SAFETY Operating Lump Sum Appropriation \$ 0 3	TOTAL AGENCY	\$	0	\$	12,600		
Operating Lump Sum Appropriation \$ 0 \$ 2,036,700 Southern Arizona Cemetery 0 129,000 Veterans Organizations Contracts 0 29,200 Nursing Home Project FY91 - 92 3,605 0 Nursing Home Project FY91 - 92 18,934 0 Administrative Adjustments 0 0 0 TOTAL AGENCY \$ 35,823 \$ 2,194,900 TOTAL HEALTH AND WELFARE \$ 2,107,227 \$ 1,846,937,800 INSPECTION AND REGULATION RIZONA DEPARTMENT OF AGRICULTURE Operating Lump Sum Appropriation \$ 0 \$ 10,005,500 Agricultural Employment Relations Board 0 23,300 Administrative Adjustments 0 0 65,000 TOTAL AGENCY \$ 0 \$ 10,117,000 0 STATE BANKING DEPARTMENT Operating Lump Sum Appropriation \$ 0 \$ 2,836,400 Administrative Adjustments 0 \$ 2,836,400 DEPARTMENT OF BUILDING AND FIRE SAFETY \$ 0 \$ 3,221,000 TOTAL AGENCY \$ 0 \$ 3,221,000 Administrat	DEPARTMENT OF VETERANS' SERVICES						
Southern Arizona Cemetery		\$	0	\$	2.036.700		
Velerans' Organizations Contracts 0 29,200 Nursing Home Project FY91 - 92 3,605 0 Nursing Home Project FY91 - 92 18,934 0 Nursing Home Project FY91 - 92 13,284 0 Administrative Adjustments 0 0 TOTAL AGENCY \$ 35,823 \$ 2,194,900 TOTAL HEALTH AND WELFARE \$ 2,107,227 \$ 1,846,937,800 INSPECTION AND REGULATION RAIZONA DEPARTMENT OF AGRICULTURE Operating Lump Sum Appropriation \$ 0 \$ 10,005,500 Agricultural Employment Relations Board 0 23,300 Animal Damage Control 0 65,000 Red Imported Fire Ant 0 23,200 Administrative Adjustments 0 10,117,000 STATE BANKING DEPARTMENT Operating Lump Sum Appropriation \$ 0 2,836,400 Administrative Adjustments 0 2,836,400 DEPARTMENT OF BUILDING AND FIRE SAFETY 0 \$ 3,221,000 TOTAL AGENCY \$ 0 \$ 3,221,000 Administrative Adjustment	. •	•		·	, ,		
Nursing Home Project FY91 - 92	Veterans' Organizations Contracts		0				
Numary 13,284 0 0 0 0 0 0 0 0 0	Nursing Home Project FY91 - 92		3,605		0		
Administrative Adjustments 0 0 TOTAL AGENCY \$ 35,823 \$ 2,194,900 TOTAL HEALTH AND WELFARE \$ 2,107,227 \$ 1,846,937,800 INSPECTION AND REGULATION ARIZONA DEPARTMENT OF AGRICULTURE Operating Lump Sum Appropriation \$ 0 \$ 10,005,500 Agricultural Employment Relations Board 0 23,300 Animal Damage Control 0 65,000 Red Imported Fire Ant 0 23,200 Administrative Adjustments 0 23,200 TOTAL AGENCY \$ 0 \$ 10,117,000 STATE BANKING DEPARTMENT Operating Lump Sum Appropriation \$ 0 2,836,400 Administrative Adjustments 0 2,836,400 TOTAL AGENCY \$ 0 \$ 2,836,400 DEPARTMENT OF BUILDING AND FIRE SAFETY \$ 0 \$ 3,221,000 Administrative Adjustments 0 0 TOTAL AGENCY \$ 0 \$ 3,221,000 TOTAL AGENCY \$ 0 \$ 3,221,000 TOTAL AGENCY \$ 0 \$ 3,221,000							
TOTAL AGENCY							
TOTAL HEALTH AND WELFARE \$ 2,107,227 \$ 1,846,937,800 INSPECTION AND REGULATION	Administrative Adjustments		0		0		
National Department of Agriculture Support	TOTAL AGENCY	\$	35,823	\$	2,194,900		
ARIZONA DEPARTMENT OF AGRICULTURE Operating Lump Sum Appropriation \$ 0 \$ 10,005,500 Agricultural Employment Relations Board 0 23,300 Animal Damage Control 0 65,000 Red Imported Fire Ant 0 7 23,200 Administrative Adjustments 0 \$ 10,117,000 TOTAL AGENCY \$ 0 \$ 10,117,000 STATE BANKING DEPARTMENT Operating Lump Sum Appropriation \$ 0 \$ 2,836,400 Administrative Adjustments 0 \$ 2,836,400 TOTAL AGENCY \$ 0 \$ 2,836,400 DEPARTMENT OF BUILDING AND FIRE SAFETY Operating Lump Sum Appropriation \$ 0 \$ 3,221,000 Administrative Adjustments 0 \$ 3,221,000 TOTAL AGENCY \$ 0 \$ 3,221,000 CORPORATION COMMISSION \$ 0 \$ 3,221,000 Operating Lump Sum Appropriation \$ 0 \$ 4,849,500 Railroad Warning Systems FY00 - 01 88,586 0 Railroad Warning Systems FY99 - 00 102,000 0 Administrative Adjustments 0 0 0 0	TOTAL HEALTH AND WELFARE	\$	2,107,227	\$	1,846,937,800		
Operating Lump Sum Appropriation \$ 0 \$ 10,005,500 Agricultural Employment Relations Board 0 23,300 Animal Damage Control 0 65,000 Red Imported Fire Ant 0 23,200 Administrative Adjustments 0 0 TOTAL AGENCY \$ 0 \$ 10,117,000 STATE BANKING DEPARTMENT Operating Lump Sum Appropriation \$ 0 \$ 2,836,400 Administrative Adjustments 0 \$ 2,836,400 DEPARTMENT OF BUILDING AND FIRE SAFETY Operating Lump Sum Appropriation \$ 0 0 Administrative Adjustments 0 \$ 3,221,000 TOTAL AGENCY \$ 0 \$ 3,221,000 CORPORATION COMMISSION Operating Lump Sum Appropriation \$ 0 \$ 4,849,500 Railroad Warning Systems FY00 - 01 88,586 0 Railroad Warning Systems FY99 - 00 102,000 0	INSPECTION AND REGULATION						
Operating Lump Sum Appropriation \$ 0 \$ 10,005,500 Agricultural Employment Relations Board 0 23,300 Animal Damage Control 0 65,000 Red Imported Fire Ant 0 23,200 Administrative Adjustments 0 0 TOTAL AGENCY \$ 0 \$ 10,117,000 STATE BANKING DEPARTMENT Operating Lump Sum Appropriation \$ 0 \$ 2,836,400 Administrative Adjustments 0 \$ 2,836,400 DEPARTMENT OF BUILDING AND FIRE SAFETY Operating Lump Sum Appropriation \$ 0 0 Administrative Adjustments 0 \$ 3,221,000 TOTAL AGENCY \$ 0 \$ 3,221,000 CORPORATION COMMISSION Operating Lump Sum Appropriation \$ 0 \$ 4,849,500 Railroad Warning Systems FY00 - 01 88,586 0 Railroad Warning Systems FY99 - 00 102,000 0	ARIZONA DEPARTMENT OF AGRICUI TURE						
Agricultural Employment Relations Board 0 23,300 Animal Damage Control 0 65,000 Red Imported Fire Ant 0 23,200 Administrative Adjustments 0 \$ 10,117,000 TOTAL AGENCY \$ 0 \$ 2,836,400 STATE BANKING DEPARTMENT Operating Lump Sum Appropriation \$ 0 \$ 2,836,400 Administrative Adjustments 0 \$ 2,836,400 DEPARTMENT OF BUILDING AND FIRE SAFETY Operating Lump Sum Appropriation \$ 0 3,221,000 Administrative Adjustments 0 \$ 3,221,000 TOTAL AGENCY \$ 0 \$ 3,221,000 CORPORATION COMMISSION Operating Lump Sum Appropriation \$ 0 \$ 4,849,500 Railroad Warning Systems FY00 - 01 88,586 0 Railroad Warning Systems FY99 - 00 102,000 0 Administrative Adjustments 0 0 0		\$	0	\$	10.005.500		
Animal Damage Control 0 65,000 Red Imported Fire Ant 0 23,200 Administrative Adjustments 0 0 TOTAL AGENCY \$ 0 \$ 10,117,000 STATE BANKING DEPARTMENT Operating Lump Sum Appropriation \$ 0 \$ 2,836,400 Administrative Adjustments 0 \$ 2,836,400 TOTAL AGENCY \$ 0 \$ 2,836,400 DEPARTMENT OF BUILDING AND FIRE SAFETY \$ 0 \$ 3,221,000 Administrative Adjustments 0 \$ 3,221,000 TOTAL AGENCY \$ 0 \$ 3,221,000 CORPORATION COMMISSION \$ 3,221,000 CORPORATION COMMISSION \$ 4,849,500 Railroad Warning Systems FY90 - 01 88,586 0 Railroad Warning Systems FY99 - 00 102,000 0 Administrative Adjustments 0 0 0		*		*			
Administrative Adjustments 0 0 TOTAL AGENCY \$ 0 \$ 10,117,000 STATE BANKING DEPARTMENT Operating Lump Sum Appropriation \$ 0 \$ 2,836,400 Administrative Adjustments \$ 0 \$ 2,836,400 DEPARTMENT OF BUILDING AND FIRE SAFETY Operating Lump Sum Appropriation \$ 0 \$ 3,221,000 Administrative Adjustments \$ 0 \$ 3,221,000 TOTAL AGENCY \$ 0 \$ 3,221,000 CORPORATION COMMISSION \$ 3,221,000 CORPORATION COMMISSION \$ 4,849,500 Railroad Warning Systems FY90 - 01 8,586 0 Railroad Warning Systems FY99 - 00 102,000 0 Administrative Adjustments 0 0	•		0				
TOTAL AGENCY	Red Imported Fire Ant		0		23,200		
STATE BANKING DEPARTMENT Operating Lump Sum Appropriation \$ 0 \$ 2,836,400 Administrative Adjustments 0 \$ 2,836,400 TOTAL AGENCY \$ 0 \$ 2,836,400 DEPARTMENT OF BUILDING AND FIRE SAFETY Operating Lump Sum Appropriation \$ 0 \$ 3,221,000 Administrative Adjustments 0 \$ 3,221,000 TOTAL AGENCY \$ 0 \$ 3,221,000 CORPORATION COMMISSION \$ 0 \$ 4,849,500 Railroad Warning Systems FY00 - 01 88,586 0 Railroad Warning Systems FY99 - 00 102,000 0 Administrative Adjustments 0 0 0	Administrative Adjustments		0		0		
Operating Lump Sum Appropriation Administrative Adjustments \$ 0 0 0 0 2,836,400 0 TOTAL AGENCY \$ 0 \$ 2,836,400 DEPARTMENT OF BUILDING AND FIRE SAFETY S 0 \$ 3,221,000 Operating Lump Sum Appropriation Administrative Adjustments \$ 0 \$ 3,221,000 TOTAL AGENCY \$ 0 \$ 3,221,000 CORPORATION COMMISSION \$ 0 \$ 4,849,500 Railroad Warning Systems FY00 - 01 88,586 0 Railroad Warning Systems FY99 - 00 102,000 0 Administrative Adjustments 0 0	TOTAL AGENCY	\$	0	\$	10,117,000		
Operating Lump Sum Appropriation Administrative Adjustments \$ 0 0 0 0 2,836,400 0 TOTAL AGENCY \$ 0 \$ 2,836,400 DEPARTMENT OF BUILDING AND FIRE SAFETY S 0 \$ 3,221,000 Operating Lump Sum Appropriation Administrative Adjustments \$ 0 \$ 3,221,000 TOTAL AGENCY \$ 0 \$ 3,221,000 CORPORATION COMMISSION \$ 0 \$ 4,849,500 Railroad Warning Systems FY00 - 01 88,586 0 Railroad Warning Systems FY99 - 00 102,000 0 Administrative Adjustments 0 0	STATE BANKING DEPARTMENT						
TOTAL AGENCY \$ 0 \$ 2,836,400 DEPARTMENT OF BUILDING AND FIRE SAFETY Operating Lump Sum Appropriation \$ 0 \$ 3,221,000 Administrative Adjustments 0 \$ 3,221,000 TOTAL AGENCY \$ 0 \$ 3,221,000 CORPORATION COMMISSION \$ 0 \$ 4,849,500 Railroad Warning Systems FY00 - 01 88,586 0 Railroad Warning Systems FY99 - 00 102,000 0 Administrative Adjustments 0 0 0		\$	0	\$	2,836,400		
DEPARTMENT OF BUILDING AND FIRE SAFETY Operating Lump Sum Appropriation \$ 0 \$ 3,221,000 Administrative Adjustments 0 0 TOTAL AGENCY \$ 0 \$ 3,221,000 CORPORATION COMMISSION S 4,849,500 Operating Lump Sum Appropriation \$ 0 \$ 4,849,500 Railroad Warning Systems FY00 - 01 88,586 0 Railroad Warning Systems FY99 - 00 102,000 0 Administrative Adjustments 0 0 0	Administrative Adjustments		0		0		
Operating Lump Sum Appropriation Administrative Adjustments \$ 0 \$ 3,221,000 TOTAL AGENCY \$ 0 \$ 3,221,000 CORPORATION COMMISSION Operating Lump Sum Appropriation \$ 0 \$ 4,849,500 Railroad Warning Systems FY00 - 01 88,586 0 Railroad Warning Systems FY99 - 00 102,000 0 Administrative Adjustments 0 0	TOTAL AGENCY	\$	0	\$	2,836,400		
Operating Lump Sum Appropriation Administrative Adjustments \$ 0 \$ 3,221,000 TOTAL AGENCY \$ 0 \$ 3,221,000 CORPORATION COMMISSION Operating Lump Sum Appropriation \$ 0 \$ 4,849,500 Railroad Warning Systems FY00 - 01 88,586 0 Railroad Warning Systems FY99 - 00 102,000 0 Administrative Adjustments 0 0	DEDARTMENT OF DISSIPLING AND FIDE SAFETY		_		<u> </u>		
Administrative Adjustments 0 0 TOTAL AGENCY \$ 0 \$ 3,221,000 CORPORATION COMMISSION Operating Lump Sum Appropriation \$ 0 \$ 4,849,500 Railroad Warning Systems FY00 - 01 88,586 0 Railroad Warning Systems FY99 - 00 102,000 0 Administrative Adjustments 0 0		\$	0	\$	3 221 000		
CORPORATION COMMISSION Operating Lump Sum Appropriation \$ 0 \$ 4,849,500 Railroad Warning Systems FY00 - 01 88,586 0 Railroad Warning Systems FY99 - 00 102,000 0 Administrative Adjustments 0 0 0				<u> </u>	, ,		
CORPORATION COMMISSION Operating Lump Sum Appropriation \$ 0 \$ 4,849,500 Railroad Warning Systems FY00 - 01 88,586 0 Railroad Warning Systems FY99 - 00 102,000 0 Administrative Adjustments 0 0 0	TOTAL A OFNOV	•	0	•	2 224 222		
Operating Lump Sum Appropriation \$ 0 \$ 4,849,500 Railroad Warning Systems FY00 - 01 88,586 0 Railroad Warning Systems FY99 - 00 102,000 0 Administrative Adjustments 0 0	TOTAL AGENCY	\$	0	\$	3,221,000		
Railroad Warning Systems FY00 - 01 88,586 0 Railroad Warning Systems FY99 - 00 102,000 0 Administrative Adjustments 0 0	CORPORATION COMMISSION						
Railroad Warning Systems FY99 - 00 102,000 0 Administrative Adjustments 0 0		\$		\$	4,849,500		
Administrative Adjustments 0 0							
TOTAL AGENCY \$ 190,586 \$ 4,849,500	Administrative Adjustments		0		0		
	TOTAL AGENCY	\$	190,586	\$	4,849,500		

SUPPLEMENTAL APPROPRIATIONS, MID-YEAR REVERSIONS AND ADJUSTMENTS		NET APPROPRIATIONS		EXPENDITURES		LAPSED APPROPRIATION AUTHORITY		JUNE 30, 2005 CONTINUING APPROPRIATION AUTHORITY	
\$	0	\$	12,600	\$	12,600	\$ 0	\$	0	
\$	0	\$	12,600	\$	12,600	\$ 0	\$	0	
\$	61,100 5,700 0 0 0 0	\$	2,097,800 134,700 29,200 3,605 18,934 13,284	\$	2,095,932 134,700 29,200 0 0 0	\$ 1,868 0 0 0 0 0	\$	0 0 3,605 18,934 13,284	
\$	66,802	\$	2,297,525	\$	2,259,834	\$ 1,868	\$	35,823	
\$	88,627,066	\$	1,937,672,093	\$	1,884,240,666	\$ 52,755,826	\$	675,601	
\$	220,600 0 0 0 10,969	\$	10,226,100 23,300 65,000 23,200 10,969	\$	10,178,560 10,000 65,000 23,200 10,969	\$ 47,540 13,300 0 0	\$	0 0 0 0	
\$	231,569	\$	10,348,569	\$	10,287,729	\$ 60,840	\$	0	
\$	55,300 1,263	\$	2,891,700 1,263	\$	2,856,834 1,263	\$ 34,866 0	\$	0	
\$	56,563	\$	2,892,963	\$	2,858,097	\$ 34,866	\$	0	
\$	57,400 472	\$	3,278,400 472	\$	2,964,819 472	\$ 313,581 0	\$	0	
\$	57,872	\$	3,278,872	\$	2,965,291	\$ 313,581	\$	0	
\$	103,900 0 0 23,944	\$	4,953,400 88,586 102,000 23,944	\$	4,947,943 88,586 54,490 23,944	\$ 5,457 0 0 0	\$	0 0 47,510 0	
\$	127,844	\$	5,167,930	\$	5,114,963	\$ 5,457	\$	47,510	

GENERAL FUND

	JULY 1, 2004 CONTINUING APPROPRIATION GENERA AUTHORITY APPROPRIAT					
DEPARTMENT OF INSURANCE						
Operating Lump Sum Appropriation	\$	0	\$	5,758,900		
Managed Care and Dental Plan Oversight		0		517,000		
Administrative Adjustments		0		0		
TOTAL AGENCY	\$	0	\$	6,275,900		
DEPARTMENT OF LIQUOR LICENSES AND CONTROL						
Operating Lump Sum Appropriation	\$	0	\$	2,769,800		
TOTAL AGENCY	\$	0	\$	2,769,800		
STATE MINE INSPECTOR						
Operating Lump Sum Appropriation	\$	0	\$	1,096,600		
Administrative Adjustments		0	-	0		
TOTAL AGENCY	\$	0	\$	1,096,600		
STATE BOARD OF NURSING						
Operating Lump Sum Appropriation	\$	0	\$	135,200		
Fingerprinting Nursing Assistants		90,198		0		
TOTAL AGENCY	\$	90,198	\$	135,200		
OCCUPATIONAL SAFETY AND HEALTH REVIEW BOARD						
Operating Lump Sum Appropriation FY04 - 05	\$	0	\$	4,800		
Operating Lump Sum Appropriation FY03 - 04		4,800		0		
Operating Lump Sum Appropriation FY02 - 03		4,800		0		
Operating Lump Sum Appropriation FY01 - 02		6,947		0		
Operating Lump Sum Appropriation FY00 - 01 Operating Lump Sum Appropriation FY99 - 00		1,000 1,000		0		
Operating Lump Sum Appropriation FY98 - 99		8,051		0		
Personal Services FY91 - 92		53		0		
Employee Related Expenditures FY01 - 02		75		0		
TOTAL AGENCY	\$	26,726	\$	4,800		
ARIZONA DEPARTMENT OF RACING						
Operating Lump Sum Appropriation	\$	0	\$	2,458,500		
Administrative Adjustments	· 	0		0		
TOTAL AGENCY	\$	0	\$	2,458,500		
RADIATION REGULATORY AGENCY						
Operating Lump Sum Appropriation	\$	0	\$	1,078,000		
Off-Site Nuclear Emergency Response Plan	Ψ	0		0		
TOTAL AGENCY	\$	0	\$	1,078,000		
STATE REAL ESTATE DEPARTMENT						
Operating Lump Sum Appropriation	\$	0	\$	3,142,700		
TOTAL AGENCY	\$	0	\$	3,142,700		

APP MID-YE	PPLEMENTAL PROPRIATIONS, EAR REVERSIONS ADJUSTMENTS	API	NET PROPRIATIONS	E)	(PENDITURES	APP	LAPSED ROPRIATION UTHORITY	CC APPI	NE 30, 2005 DITINUING ROPRIATION JTHORITY
\$	108,300 9,400 21,233	\$	5,867,200 526,400 21,233	\$	5,848,242 497,651 21,233	\$	18,958 28,749 0	\$	0 0 0
\$	138,933	\$	6,414,833	\$	6,367,126	\$	47,707	\$	0
\$	43,900	\$	2,813,700	\$	2,813,559	\$	141_	\$	0
\$	43,900	\$	2,813,700	\$	2,813,559	\$	141	\$	0
\$	19,600 2,835	\$	1,116,200 2,835	\$	1,116,180 2,835	\$	20 0	\$	0 0
\$	22,435	\$	1,119,035	\$	1,119,015	\$	20	\$	0
\$	1,200 0	\$	136,400 90,198	\$	136,400 0	\$	0 0	\$	0 90,198
\$	1,200	\$	226,598	\$	136,400	\$	0	\$	90,198
\$	0 0 0 0 0 0 0	\$	4,800 4,800 4,800 6,947 1,000 1,000 8,051 53 75	\$	0 0 0 0 0 0 2,028 0	\$	0 0 0 0 0 0 0	\$	4,800 4,800 4,800 6,947 1,000 1,000 6,023 53 75
\$	0	\$	31,526	\$	2,028	\$	0	\$	29,498
\$	46,300 1,501	\$	2,504,800 1,501	\$	2,504,797 1,501	\$	3 0	\$	0 0
\$	47,801	\$	2,506,301	\$	2,506,298	\$	3	\$	0
\$	27,600 451,600	\$	1,105,600 451,600	\$	1,088,402 451,600	\$	17,198 0	\$	0
\$	479,200	\$	1,557,200	\$	1,540,002	\$	17,198	\$	0
\$	65,700	\$	3,208,400	\$	3,201,942	\$	6,458	\$	0
\$	65,700	\$	3,208,400	\$	3,201,942	\$	6,458	\$	0

GENERAL FUND

Department of Weight S And Measures Operating Lump Sum Appropriation 0 1,440,000 Administrative Adjustments 0 0 0 TOTAL AGENCY \$ 0 \$ 3,425,400 TOTAL INSPECTION AND REGULATION \$ 307,510 \$ 3,9425,400 EDUCATION ARZONA COMMISSION ON THE ARTS Operating Lump Sum Appropriation \$ 0 2,000,000 Arts Endowment Fund 0 \$ 3,800,000 Community Service Projects 0 0 1,233,100 Administrative Adjustments 0 \$ 3,800,000 TOTAL AGENCY \$ 0 \$ 691,200 Cerating Lump Sum Appropriation \$ 0 6 691,200 TOTAL AGENCY \$ 0 \$ 691,200 Cerating Lump Sum Appropriation - Properties \$ 0 6 691,200 ARIZONA STATE SCHOOLS FOR THE DEAF AND THE BLIND \$ 1,750,900 7,395,400 9 1,750,900 9 <th></th> <th></th> <th>JULY 1, 2004 CONTINUING APPROPRIATION AUTHORITY</th> <th>AP</th> <th>GENERAL PROPRIATIONS</th>			JULY 1, 2004 CONTINUING APPROPRIATION AUTHORITY	AP	GENERAL PROPRIATIONS
TOTAL INSPECTION AND REGULATION \$ 307,510 \$ 39,425,400	Operating Lump Sum Appropriation				
ARIZONA COMMISSION ON THE ARTS	TOTAL AGENCY	\$	0	\$	1,440,000
ARIZONA COMMISSION ON THE ARTS Operating Lump Sum Appropriation \$ 0 541,900 Arts Endowment Fund 0 2,000,000 Community Service Projects 0 1,268,100 Administrative Adjustments 0 0 1,268,100 TOTAL AGENCY \$ 0 \$ 3,805,000 STATE BOARD FOR CHARTER SCHOOLS Operating Lump Sum Appropriation \$ 0 \$ 691,200 Administrative Adjustments 0 0 \$ 691,200 Administrative Adjustments 0 0 \$ 691,200 TOTAL AGENCY \$ 0 \$ 691,200 Administrative Adjustments 0 0 0 0 0 0 TOTAL AGENCY \$ 0 \$ 691,200 ARIZONA STATE SCHOOLS FOR THE DEAF AND THE BLIND Operating Lump Sum Appropriation - Phoenix \$ 0 \$ 1,750,900 Operating Lump Sum Appropriation - Phoenix \$ 0 \$ 7,335,400 Operating Lump Sum Appropriation - Tusson 0 0 7,335,400 Operating Lump Sum Appropriation - Administrative Adjustments 0 0 \$ 13,987,900 TOTAL AGENCY \$ 0 \$ 13,987,900 DEPARTMENT OF EDUCATION STATE BOARD OF EDUCATION STATE BOARD OF EDUCATION Operating Lump Sum Appropriation - No Service School S	TOTAL INSPECTION AND REGULATION	\$	307,510	\$	39,425,400
Operating Lump Sum Appropriation \$ 541,000 Arts Endowment Fund 0 2,000,000 Community Service Projects 0 1,263,100 Administrative Adjustments 0 8 3,805,000 TOTAL AGENCY \$ 0 \$ 3,805,000 STATE BOARD FOR CHARTER SCHOOLS Operating Lump Sum Appropriation \$ 0 \$ 691,200 Administrative Adjustments 0 \$ 691,200 TOTAL AGENCY \$ 0 \$ 691,200 Administrative Adjustments 0 \$ 691,200 TOTAL AGENCY \$ 0 \$ 691,200 ARIZONA STATE SCHOOLS FOR THE DEAF AND THE BLIND 0 \$ 7,750,900 Operating Lump Sum Appropriation - Phoenix \$ 0 7,750,900 Operating Lump Sum Appropriation - Pucesin \$ 0 1,750,900 Administrative Adjustments \$ 0 \$ 3,897,900 Operating Lump Sum Appropriation - Tucson \$ 0 5,897,900 </td <td>EDUCATION</td> <td>_</td> <td></td> <td></td> <td></td>	EDUCATION	_			
Arts Endowment Fund 0 2,000,000 Community Service Projects 0 1,263,100 Administrative Adjustments 0 0 TOTAL AGENCY \$ 0 \$ STATE BOARD FOR CHARTER SCHOOLS S 691,200 Operating Lump Sum Appropriation \$ 0 0 Administrative Adjustments 0 \$ 691,200 TOTAL AGENCY \$ 0 \$ 691,200 ARIZONA STATE SCHOOLS FOR THE DEAF AND THE BLIND S 0 \$ 691,200 Operating Lump Sum Appropriation - Phoenix \$ 0 7,750,900 Operating Lump Sum Appropriation - Administrative Adjustments 0 7,750,900 Operating Lump Sum Appropriation - Administrative Adjustments 0 3 13,987,900 DEPARTMENT OF EDUCATION S 0 \$ 13,987,900 Deparating Lump Sum Appropriation \$ 0 5,961,48 GENERAL SERVICES ADMINISTRATION 0 2,564,481,700 Operating Lump Sum Appropriation 0 6,573,709					
Community Service Projects 0 1,263,100 Administrative Adjustments 0 1,263,100 TOTAL AGENCY \$ 0 3,805,000 STATE BOARD FOR CHARTER SCHOOLS Operating Lump Sum Appropriation \$ 0 691,200 Administrative Adjustments 0 691,200 TOTAL AGENCY \$ 0 691,200 ARIZONA STATE SCHOOLS FOR THE DEAF AND THE BLIND 0 691,200 Operating Lump Sum Appropriation - Phoenix \$ 0 7,990,200 Operating Lump Sum Appropriation - Administration 0 7,395,400 0 0 0 Operating Lump Sum Appropriation - Administration 0		\$		\$	*
Administrative Adjustments 0 0 TOTAL AGENCY \$ 0 \$,3805,000 STATE BOARD FOR CHARTER SCHOOLS Operating Lump Sum Appropriation \$ 0 691,200 Administrative Adjustments 0 \$ 691,200 TOTAL AGENCY \$ 0 \$ 691,200 Porating Lump Sum Appropriation - Phoenix \$ 0 \$ 691,200 Operating Lump Sum Appropriation - Phoenix \$ 0 \$ 1,750,900 Operating Lump Sum Appropriation - Administration 0 \$ 1,750,900 Operating Lump Sum Appropriation - Administration 0 4,841,800 Operating Lump Sum Appropriation - Administration 0 4,841,800 Administrative Adjustments 0 \$ 3,987,900 TOTAL AGENCY \$ 0 \$ 3,987,900 PEPARTMENT OF EDUCATION \$ \$ 0 \$ 5,961,148 SCATE BOARD OF EDUCATION \$ \$ 0 \$ 5,961,148 SCATE BOARD					
TOTAL AGENCY \$ 3,805,000 STATE BOARD FOR CHARTER SCHOOLS Operating Lump Sum Appropriation \$ 0 \$ 691,200 TOTAL AGENCY \$ 0 \$ 691,200 TOTAL AGENCY \$ 0 \$ 691,200 ARIZONA STATE SCHOOLS FOR THE DEAF AND THE BLIND Operating Lump Sum Appropriation - Phoenix \$ 0 \$ 1,750,900 Operating Lump Sum Appropriation - Tucson 0 \$ 7,395,400 Operating Lump Sum Appropriation - Administration 0 4,841,800 Administrative Adjustments 0 \$ 13,987,900 DEPARTMENT OF EDUCATION STATE BOARD OF EDUCATION Operating Lump Sum Appropriation \$ 0 6,573,709 Achievement Testing 0 \$ 5,96,148 SENERAL SERVICES ADMINISTRATION 0 6,573,709 Operating Lump Sum Appropriation 0 6,573,709 Achievement Testing 0 7,565,978 Achievement Testi					
STATE BOARD FOR CHARTER SCHOOLS Operating Lump Sum Appropriation \$ 0 691,200 Administrative Adjustments 0 691,200 TOTAL AGENCY \$ 0 691,200 ARIZONA STATE SCHOOLS FOR THE DEAF AND THE BLIND Operating Lump Sum Appropriation - Phoenix \$ 0 1,750,900 Operating Lump Sum Appropriation - Tucson 0 7,395,400 Operating Lump Sum Appropriation - Administration 0 4,841,600 Administrative Adjustments 0 0 0 TOTAL AGENCY \$ 0 \$ 13,987,900 DEPARTMENT OF EDUCATION STATE BOARD OF EDUCATION \$ 5 9 \$ 596,148 GENERAL SERVICES ADMINISTRATION 0 6,673,709 Achievement Testing 0 6,673,709 Achievement Testing - Proposition 301 0 2,340,300 9 1,123,200 Special Education Audit 0 2,254,300 9 1,123,200 Sasist Analy Entitlement 0 2,564,461,100	Autilitionative Aujustinents				
Operating Lump Sum Appropriation Administrative Adjustments \$ 0 691,200 Administrative Adjustments \$ 0 691,200 TOTAL AGENCY \$ 0 691,200 ARIZONA STATE SCHOOLS FOR THE DEAF AND THE BLIND S 0 \$ 1,750,900 Operating Lump Sum Appropriation - Phoenix \$ 0 7,395,400 Operating Lump Sum Appropriation - Tucson 0 4,841,600 Operating Lump Sum Appropriation - Administration 0 4,841,600 Administrative Adjustments 0 13,987,900 TOTAL AGENCY \$ 0 13,987,900 DEPARTMENT OF EDUCATION \$ 0 596,148 STATE BOARD OF EDUCATION \$ 0 596,148 GENERAL SERVICES ADMINISTRATION \$ 0 6,573,709 Operating Lump Sum Appropriation \$ 0 6,573,709 Achievement Testing 0 6,573,709 Achievement Testing - Proposition 301 0 2,566,978 Achievement Testing - Proposition 301 0 2,91,563	TOTAL AGENCY	\$	0	\$	3,805,000
Operating Lump Sum Appropriation Administrative Adjustments \$ 0 691,200 Administrative Adjustments \$ 0 691,200 TOTAL AGENCY \$ 0 691,200 ARIZONA STATE SCHOOLS FOR THE DEAF AND THE BLIND Operating Lump Sum Appropriation - Phoenix \$ 0 1,750,900 Operating Lump Sum Appropriation - Tucson 0 4,841,600 Operating Lump Sum Appropriation - Administration 0 4,841,600 Operating Lump Sum Appropriation - Administration 0 13,987,900 DEPARTMENT OF EDUCATION STATE BOARD OF EDUCATION 0 596,148 SEAPLY LEES ADMINISTRATION 0 596,148 GENERAL SERVICES ADMINISTRATION 0 6,573,709 Achievement Testing 0 6,573,709 Achievement Testing - Proposition 301 0 2,340,300 Arizona Teacher Evaluation 0 1,123,200 Special Education Audit 0 2,256,461,100 Basic State Aid Entitlement 0 2,2564,461,100 Basic State Aid Entitlement	STATE BOARD FOR CHARTER SCHOOLS				
Administrative Adjustments 0 0 TOTAL AGENCY \$ 0 691,200 ARIZONA STATE SCHOOLS FOR THE DEAF AND THE BLIND **** **** Operating Lump Sum Appropriation - Phoenix \$ 0 1,750,900 Operating Lump Sum Appropriation - Tucson 0 7,395,400 Operating Lump Sum Appropriation - Administration 0 4,841,600 Administrative Adjustments 0 0 0 TOTAL AGENCY \$ 0 \$ 3,987,900 DEPARTMENT OF EDUCATION *** 0 \$ 596,148 STATE BOARD OF EDUCATION *** 0 \$ 596,148 SENERAL SERVICES ADMINISTRATION *** 0 6,573,709 Achievement Testing 0 6,573,709 Achievement Testing - Proposition 301 0 2,340,300 Arziona Teacher Evaluation 0 1,23,200 Special Education Audit 0 1,23,200 Fasista Aid Entitlement 0 2,564,461,100 Basic State Aid Entitlement 0		\$	0	\$	691.200
ARIZONA STATE SCHOOLS FOR THE DEAF AND THE BLIND Operating Lump Sum Appropriation - Phoenix \$ 0 \$ 1,750,900 Operating Lump Sum Appropriation - Tucson 0 7,395,400 Operating Lump Sum Appropriation - Administration 0 4,841,600 Administrative Adjustments 0 0 0 TOTAL AGENCY \$ 0 \$ 3987,900 DEPARTMENT OF EDUCATION STATE BOARD OF EDUCATION S 596,148 GENERAL SERVICES ADMINISTRATION 0 6,573,709 Operating Lump Sum Appropriation 0 6,573,709 Achievement Testing 0 7,565,978 Achievement Testing - Proposition 301 0 2,340,300 Arizona Teacher Evaluation 0 193,700 Special Education Audit 0 291,563 Teacher Certification 0 1,123,200 ASSISTANCE TO SCHOOLS 0 2,564,461,100 Basic State Aid Entitlement 0 2,564,461,100 Basic State Aid Entitlement 0 2,564,461,100 Additional		•		•	
Operating Lump Sum Appropriation - Phoenix 0 1,750,900 Operating Lump Sum Appropriation - Tucson 0 7,395,400 Operating Lump Sum Appropriation - Administration 0 4,841,600 Administrative Adjustments 0 13,987,900 TOTAL AGENCY \$ 0 \$ 13,987,900 DEPARTMENT OF EDUCATION STATE BOARD OF EDUCATION Operating Lump Sum Appropriation \$ 0 596,148 GENERAL SERVICES ADMINISTRATION \$ 6,573,709 Operating Lump Sum Appropriation 0 6,573,709 Achievement Testing - Proposition 301 0 7,565,978 Achievement Testing - Proposition 301 0 193,700 Special Education Audit 0 193,700 Special Education Audit 0 291,563 Teacher Certification 0 2,564,461,100 Basic State Aid Entitlement 0 0 Basic State Aid Entitlement 0 0 Basic State Aid to Schoolo Districts for Children of State Employees 0 99,500 Cer	TOTAL AGENCY	\$	0	\$	691,200
Operating Lump Sum Appropriation - Phoenix 0 1,750,900 Operating Lump Sum Appropriation - Tucson 0 7,395,400 Operating Lump Sum Appropriation - Administration 0 4,841,600 Administrative Adjustments 0 13,987,900 TOTAL AGENCY \$ 0 \$ 13,987,900 DEPARTMENT OF EDUCATION STATE BOARD OF EDUCATION Operating Lump Sum Appropriation \$ 0 596,148 GENERAL SERVICES ADMINISTRATION \$ 6,573,709 Operating Lump Sum Appropriation 0 6,573,709 Achievement Testing - Proposition 301 0 7,565,978 Achievement Testing - Proposition 301 0 193,700 Special Education Audit 0 193,700 Special Education Audit 0 291,563 Teacher Certification 0 2,564,461,100 Basic State Aid Entitlement 0 0 Basic State Aid Entitlement 0 0 Basic State Aid to Schoolo Districts for Children of State Employees 0 99,500 Cer					
Operating Lump Sum Appropriation - Tucson 0 7,395,400 Operating Lump Sum Appropriation - Administration 0 4,841,600 Administrative Adjustments 0 0 TOTAL AGENCY \$ 0 \$ 13,987,900 DEPARTMENT OF EDUCATION STATE BOARD OF EDUCATION Operating Lump Sum Appropriation \$ 0 \$ 596,148 GENERAL SERVICES ADMINISTRATION 0 6,573,709 Operating Lump Sum Appropriation 0 6,573,709 Achievement Testing 0 7,568,978 Achievement Testing - Proposition 301 0 2,340,300 Arizona Teacher Evaluation 0 193,700 Special Education Audit 0 291,563 Teacher Certification 0 2,564,461,100 Basic State Aid Entitlement 0 2,564,461,100 Basic Ald and Additional State Aid Entitlement 0 2,564,461,100 Assistance to School Districts for Children of State Employees 0 99,500 Operial Education Fund 0 269,609,700 Assi		•	•	•	4 750 000
Operating Lump Sum Appropriation - Administration Administrative Adjustments 0 4,841,600 or 0 Administrative Adjustments 0 0 0 TOTAL AGENCY \$ 0 \$ 13,987,900 DEPARTMENT OF EDUCATION STATE BOARD OF EDUCATION Operating Lump Sum Appropriation \$ 0 \$ 596,148 GENERAL SERVICES ADMINISTRATION 0 6,573,709 Operating Lump Sum Appropriation 0 6,573,709 Achievement Testing 0 6,573,709 Achievement Testing - Proposition 301 0 2,340,300 Achievement Testing - Proposition 301 0 293,400 Achievement Testing - Proposition Audit 0 193,700 Special Education Audit 0 291,503 Teacher Certification 0 291,503 Teacher Certification 0 295,604 ASSISTANCE TO SCHOOLS 3 2,564,461,100 Basic State Aid Entitlement 0 2,564,461,100 Basic State Aid Entitlement for Children of State Employees 0 296,669,700		\$		\$	
Administrative Adjustments 0 0 TOTAL AGENCY \$ 0 \$ 13,987,900 DEPARTMENT OF EDUCATION STATE BOARD OF EDUCATION Operating Lump Sum Appropriation \$ 0 \$ 596,148 GENERAL SERVICES ADMINISTRATION 0 6,573,709 Operating Lump Sum Appropriation 0 6,573,709 Achievement Testing 0 7,566,978 Achievement Testing - Proposition 301 0 2,340,300 Arizona Teacher Evaluation 0 291,563 Special Education Audit 0 291,563 Teacher Certification 0 2,564,461,100 ASSISTANCE TO SCHOOLS 3 2,564,461,100 Basic State Aid Entitlement 0 2,564,461,100 Assistance to School Districts for Children of State Employees 0 99,500 Certificates of Educational Convenience 0 99,500 Special Education Fund 0 31,093,029 Adult Education Assistance 0 4,439,917 All Silvervention and Dropout Prevention Program					
DEPARTMENT OF EDUCATION S 0 \$ 13,987,900 STATE BOARD OF EDUCATION STATE BOARD OF EDUCATION S 0 \$ 596,148 GENERAL SERVICES ADMINISTRATION 0 6,573,709 Operating Lump Sum Appropriation 0 6,573,709 Achievement Testing - Proposition 301 0 7,565,978 Achievement Testling - Proposition 301 0 193,700 Aprizona Teacher Evaluation 0 193,700 Special Education Audit 0 291,563 Teacher Certification 0 2,564,461,100 ASSISTANCE TO SCHOOLS 0 2,564,461,100 Basic State Aid Entitlement 0 2,564,461,100 Basic Aid and Additional State Aid Entitlement 0 296,669,700 Assistance to School Districts for Children of State Employees 0 296,669,700 Certificates of Educational Convenience 0 31,093,029 Adult Education Assistance 0 4,439,917 All Mills Intervention and Dropout Prevention Program 0 550,000 Chemical Abuse 0 500,000					
DEPARTMENT OF EDUCATION STATE BOARD OF EDUCATION S 0 \$ 596,148 Operating Lump Sum Appropriation \$ 0 \$ 596,148 GENERAL SERVICES ADMINISTRATION 0 6,573,709 Operating Lump Sum Appropriation 0 6,573,709 Achievement Testing - Proposition 301 0 2,340,300 Arizona Teacher Evaluation 0 193,700 Special Education Audit 0 291,563 Teacher Certification 0 1,123,200 ASSISTANCE TO SCHOOLS 8 3 Basic State Aid Entitlement 0 2,564,461,100 Basic Aid and Additional State Aid Entitlement 0 296,669,700 Assistance to School Districts for Children of State Employees 0 296,669,700 Certificates of Educational Convenience 0 269,900 Special Education Fund 0 31,093,029 Adult Education Assistance 0 4,439,917 AlMS Intervention and Dropout Prevention Program 0 550,000 Chemical Abuse 0 797,578			<u> </u>		
STATE BOARD OF EDUCATION Operating Lump Sum Appropriation \$ 0 \$ 596,148 GENERAL SERVICES ADMINISTRATION 0 6,573,709 Operating Lump Sum Appropriation 0 6,573,709 Achievement Testing 0 7,565,978 Achievement Testing - Proposition 301 0 193,700 Achievement Testing - Proposition 301 0 193,700 Apecial Education Audit 0 291,563 Teacher Certification 0 291,563 Teacher Certification 0 295,644 ASSISTANCE TO SCHOOLS 0 2,564,461,100 Basic State Aid Entitlement 0 2,564,461,100 Basic Aid and Additional State Aid Entitlement 0 296,669,700 Assistance to School Districts for Children of State Employees 0 99,500 Certificates of Educational Convenience 0 269,900 Special Education Fund 0 31,093,029 AdlMS Intervention and Dropout Prevention Program 0 4,439,917 AlMS Intervention and Dropout Prevention Program 0 797	TOTAL AGENCY	\$	0	\$	13,987,900
Operating Lump Sum Appropriation \$ 0 \$ 596,148 GENERAL SERVICES ADMINISTRATION 0 6,573,709 Operating Lump Sum Appropriation 0 6,573,709 Achievement Testing 0 7,565,978 Achievement Testing - Proposition 301 0 2,340,300 Arizona Teacher Evaluation 0 193,700 Special Education Audit 0 291,563 Teacher Certification 0 291,563 Teacher Certification 0 2,564,461,100 ASSISTANCE TO SCHOOLS 8 2,564,461,100 Basic State Aid Entitlement 0 2,564,461,100 Basic Aid and Additional State Aid Entitlement 0 296,669,700 Assistance to School Districts for Children of State Employees 0 99,500 Certificates of Educational Convenience 0 31,093,029 Adult Education Fund 0 4,439,917 AlMS Intervention and Dropout Prevention Program 0 550,000 Chemical Abuse 0 797,578 Extended School Year 0 <t< td=""><td></td><td></td><td></td><td></td><td></td></t<>					
GENERAL SERVICES ADMINISTRATION Operating Lump Sum Appropriation 0 6,573,709 Achievement Testing 0 7,565,978 Achievement Testing - Proposition 301 0 2,340,300 Arizona Teacher Evaluation 0 193,700 Special Education Audit 0 291,563 Teacher Certification 0 1,123,200 ASSISTANCE TO SCHOOLS 0 2,564,461,100 Basic State Aid Entitlement 0 2,564,461,100 Basic Aid and Additional State Aid Entitlement 0 296,669,700 Assistance to School Districts for Children of State Employees 0 296,669,700 Assistance to School Districts for Children of State Employees 0 269,900 Special Education Fund 0 31,093,029 Adult Education Assistance 0 4,439,917 AlMS Intervention and Dropout Prevention Program 0 550,000 Chemical Abuse 0 797,578 Extended School Year 0 500,000 Family Literacy Program FY04 - 05 1,002,529		e	0	c	506 148
Operating Lump Sum Appropriation 0 6,573,709 Achievement Testing 0 7,565,978 Achievement Testing - Proposition 301 0 2,340,300 Arizona Teacher Evaluation 0 193,700 Special Education Audit 0 291,563 Teacher Certification 0 1,123,200 ASSISTANCE TO SCHOOLS **** Basic State Aid Entitlement 0 2,564,461,100 Basic Aid and Additional State Aid Entitlement 0 296,669,700 Additional State Aid to Schools 0 296,669,700 Assistance to School Districts for Children of State Employees 0 99,500 Certificates of Educational Convenience 0 31,093,029 Adult Education Fund 0 31,093,029 Adult Education Assistance 0 4,439,917 AlMS Intervention and Dropout Prevention Program 0 550,000 Chemical Abuse 0 797,578 Extended School Year 0 500,000 Family Literacy Program FY04 - 05 1,002,529		φ	U	φ	390,146
Achievement Testing 0 7,565,978 Achievement Testing - Proposition 301 0 2,340,300 Arizona Teacher Evaluation 0 193,700 Special Education Audit 0 291,563 Teacher Certification 0 1,123,200 ASSISTANCE TO SCHOOLS 8 8 Basic State Aid Entitlement 0 2,564,461,100 Basic Aid and Additional State Aid Entitlement 0 296,669,700 Additional State Aid to Schools 0 296,669,700 Assistance to School Districts for Children of State Employees 0 99,500 Certificates of Educational Convenience 0 269,900 Special Education Fund 0 31,093,029 Adult Education Assistance 0 4,439,917 AllMS Intervention and Dropout Prevention Program 0 550,000 Chemical Abuse 0 797,578 Extended School Year 0 500,000 Family Literacy Program FY04 - 05 1,002,529			0		6.573.709
Achievement Testing - Proposition 301 2,340,300 Arizona Teacher Evaluation 0 193,700 Special Education Audit 0 291,563 Teacher Certification 0 1,123,200 ASSISTANCE TO SCHOOLS Variational Entitlement 0 2,564,461,100 Basic Aid and Additional State Aid Entitlement 0 0 0 Additional State Aid to Schools 0 296,669,700 0 Assistance to School Districts for Children of State Employees 0 99,500 Certificates of Educational Convenience 0 269,900 Special Education Fund 0 31,093,029 Adult Education Assistance 0 4,439,917 AIMS Intervention and Dropout Prevention Program 0 550,000 Chemical Abuse 0 797,578 Extended School Year 0 500,000 Family Literacy Program FY04 - 05 1,002,529			0		
Special Education Audit 0 291,563 Teacher Certification 0 1,123,200 ASSISTANCE TO SCHOOLS Basic State Aid Entitlement 0 2,564,461,100 Basic Aid and Additional State Aid Entitlement 0 0 Additional State Aid to Schools 0 296,669,700 Assistance to School Districts for Children of State Employees 0 99,500 Certificates of Educational Convenience 0 269,900 Special Education Fund 0 31,093,029 Adult Education Assistance 0 4,439,917 AIMS Intervention and Dropout Prevention Program 0 550,000 Chemical Abuse 0 797,578 Extended School Year 0 500,000 Family Literacy Program FY04 - 05 1,002,529	· · · · · · · · · · · · · · · · · · ·		0		
Teacher Certification 0 1,123,200 ASSISTANCE TO SCHOOLS 0 2,564,461,100 Basic State Aid Entitlement 0 0 Basic Aid and Additional State Aid Entitlement 0 0 Additional State Aid to Schools 0 296,669,700 Assistance to School Districts for Children of State Employees 0 99,500 Certificates of Educational Convenience 0 269,900 Special Education Fund 0 31,093,029 Adult Education Assistance 0 4,439,917 AIMS Intervention and Dropout Prevention Program 0 550,000 Chemical Abuse 0 797,578 Extended School Year 0 500,000 Family Literacy Program FY04 - 05 1,002,529	Arizona Teacher Evaluation		0		193,700
ASSISTANCE TO SCHOOLS Basic State Aid Entitlement 0 2,564,461,100 Basic Aid and Additional State Aid Entitlement 0 0 Additional State Aid to Schools 0 296,669,700 Assistance to School Districts for Children of State Employees 0 99,500 Certificates of Educational Convenience 0 269,900 Special Education Fund 0 31,093,029 Adult Education Assistance 0 4,439,917 AIMS Intervention and Dropout Prevention Program 0 550,000 Chemical Abuse 0 797,578 Extended School Year 0 500,000 Family Literacy Program FY04 - 05 0 1,002,529	•				
Basic State Aid Entitlement 0 2,564,461,100 Basic Aid and Additional State Aid Entitlement 0 0 Additional State Aid to Schools 0 296,669,700 Assistance to School Districts for Children of State Employees 0 99,500 Certificates of Educational Convenience 0 269,900 Special Education Fund 0 31,093,029 Adult Education Assistance 0 4,439,917 AIMS Intervention and Dropout Prevention Program 0 550,000 Chemical Abuse 0 797,578 Extended School Year 0 500,000 Family Literacy Program FY04 - 05 0 1,002,529			0		1,123,200
Basic Aid and Additional State Aid Entitlement 0 0 Additional State Aid to Schools 0 296,669,700 Assistance to School Districts for Children of State Employees 0 99,500 Certificates of Educational Convenience 0 269,900 Special Education Fund 0 31,093,029 Adult Education Assistance 0 4,439,917 AIMS Intervention and Dropout Prevention Program 0 550,000 Chemical Abuse 0 797,578 Extended School Year 0 500,000 Family Literacy Program FY04 - 05 0 1,002,529			0		2 564 461 100
Additional State Aid to Schools 0 296,669,700 Assistance to School Districts for Children of State Employees 0 99,500 Certificates of Educational Convenience 0 269,900 Special Education Fund 0 31,093,029 Adult Education Assistance 0 4,439,917 AIMS Intervention and Dropout Prevention Program 0 550,000 Chemical Abuse 0 797,578 Extended School Year 0 500,000 Family Literacy Program FY04 - 05 0 1,002,529					2,304,401,100
Assistance to School Districts for Children of State Employees 0 99,500 Certificates of Educational Convenience 0 269,900 Special Education Fund 0 31,093,029 Adult Education Assistance 0 4,439,917 AIMS Intervention and Dropout Prevention Program 0 550,000 Chemical Abuse 0 797,578 Extended School Year 0 500,000 Family Literacy Program FY04 - 05 0 1,002,529					296.669.700
Special Education Fund 0 31,093,029 Adult Education Assistance 0 4,439,917 AIMS Intervention and Dropout Prevention Program 0 550,000 Chemical Abuse 0 797,578 Extended School Year 0 500,000 Family Literacy Program FY04 - 05 0 1,002,529	Assistance to School Districts for Children of State Employees				
Adult Education Assistance 0 4,439,917 AIMS Intervention and Dropout Prevention Program 0 550,000 Chemical Abuse 0 797,578 Extended School Year 0 500,000 Family Literacy Program FY04 - 05 0 1,002,529	Certificates of Educational Convenience		0		269,900
AIMS Intervention and Dropout Prevention Program 0 550,000 Chemical Abuse 0 797,578 Extended School Year 0 500,000 Family Literacy Program FY04 - 05 0 1,002,529	•				
Chemical Abuse 0 797,578 Extended School Year 0 500,000 Family Literacy Program FY04 - 05 0 1,002,529					
Extended School Year 0 500,000 Family Literacy Program FY04 - 05 0 1,002,529	·				
Family Literacy Program FY04 - 05 0 1,002,529					
· · · · · · · · · · · · · · · · · · ·					
	• •				

	SUPPLEMENTAL APPROPRIATIONS, MID-YEAR REVERSIONS AND ADJUSTMENTS	A	NET PPROPRIATIONS	E	EXPENDITURES	LAPSED PROPRIATION AUTHORITY	AP	UNE 30, 2005 CONTINUING PROPRIATION AUTHORITY
	26,900 6,504		1,466,900 6,504		1,450,991 6,504	 15,909 0		0
\$	33,404	\$	1,473,404	\$	1,457,495	\$ 15,909	\$	0
\$ <u>_</u>	1,306,421	\$	41,039,331	\$	40,369,945	\$ 502,180	\$	167,206
\$	13,200 0 0 2,000,000	\$	555,100 2,000,000 1,263,100 2,000,000	\$	555,100 2,000,000 1,263,100 2,000,000	\$ 0 0 0 0	\$	0 0 0 0
\$	2,013,200	\$	5,818,200	\$	5,818,200	\$ 0	\$	0
\$	11,500 2,298	\$	702,700 2,298	\$	691,512 2,298	\$ 11,188 0	\$	0
\$	13,798	\$	704,998	\$	693,810	\$ 11,188	\$	0
\$	191,900 324,200 132,200 796,056	\$	1,942,800 7,719,600 4,973,800 796,056	\$	1,593,878 7,315,471 4,767,710 796,056	\$ 348,922 404,129 206,090 0	\$	0 0 0 0
\$	1,444,356	\$	15,432,256	\$	14,473,115	\$ 959,141	\$	0
\$	7,000	\$	603,148	\$	586,958	\$ 16,190	\$	0
	97,400 10,002,900 0 2,000 2,400 24,100		6,671,109 17,568,878 2,340,300 195,700 293,963 1,147,300		6,625,417 12,267,583 0 183,041 154,246 1,147,300	45,692 0 0 12,659 139,717 0		5,301,295 2,340,300 0 0
	0 191,293,800 (10,395,370) 1,007 394,363 900 3,900 0 2,900		2,564,461,100 191,293,800 286,274,330 100,507 664,263 31,093,929 4,443,817 550,000 800,478 500,000		2,528,800,466 191,293,800 279,818,010 100,507 663,387 31,093,929 4,443,817 550,000 714,950 404,258	35,660,634 0 6,456,320 0 876 0 0 85,528 95,742		0 0 0 0 0 0 0
	900 0		1,003,429 1,373		993,323 0	10,106 0		0 1,373

GENERAL FUND

	JULY 1, 2004 CONTINUING APPROPRIATION AUTHORITY	GENERAL APPROPRIATIONS
Gifted Support	0	1,302,248
Optional Performance Incentive Programs	0	120,000
Parental Choice for Reading Success	0	1,000,000
Residential Placement	0	10,000
School Accountability FY04 - 05	0	18,400
School Accountability - Proposition 301 FY04 - 05	0	4,665,965
School Accountability - Proposition 301 FY03 - 04	2,890,910	0
School Accountability - Proposition 301 FY02 - 03	1,194,733	0
School Accountability - Proposition 301 FY01 - 02	649,488	0
School Accountability/School Safety - Proposition 301 FY04 - 05	0	0
School Accountability/School Safety - Proposition 301 FY03 - 04	2,128,129	0
School Accountability/School Safety - Proposition 301 FY02 - 03	13,165	0
School Report Cards	0	440,378
School Safety Program FY04 - 05	0	6,701,978
School Safety Program FY03 - 04	1,656,577	0
School Safety Program FY02 - 03	50,798	0
School Safety Program FY01 - 02	0	0
School Safety Program FY00 - 01	7,461	0
Additional School Days - Proposition 301 FY04 - 05	0	0
Additional School Days - Proposition 301 FY02 - 03	2,267,304	0
Additional School Days - Proposition 301 FY01 - 02	1,275,492	0
Small Pass-Through Programs	0	581,600
State Block Grant for Early Childhood Education	0	19,410,603
State Block Grant for Vocational Education	0	11,167,755
Vocational Education Extended Year	0	600,000
School Safety - Character Education for FY04 - 05	0	0
School Safety - Character Education for FY03 - 04	200,000	0
English Learner Classroom Bonus Fund FY04 - 05	0	0
English Learner FY04 - 05	0	0
English Learner FY03 - 04	159,073	0
English Learner FY02 - 03	202,272	0
English Learner Instruction FY04 - 05	0	0
English Learner Instruction FY03 - 04	1,015,107	0
English Learner Instruction FY02 - 03	272,588	0
English Learner Materials and Supplies FY04 - 05	0	0
English Learner Materials and Supplies FY03 - 04	385,436	0
English Learner Pilot FY04 - 05	0	0
English Learner Pilot FY03 - 04	202	0
English Learner Teacher FY04 - 05	0	0
English Learner Teacher FY03 - 04	4,453,299	0
English Learner Teacher FY02 - 03	4,500,000	0
Accountability Measures	50	0
Full-Day Kindergarten	0	0
Administrative Adjustments	0	0
TOTAL AGENCY	\$ 23,323,457	\$ 2,964,586,778
ARIZONA HISTORICAL SOCIETY	0	
Operating Lump Sum Appropriation	\$ 0	\$ 1,909,000
Papago Park Museum	0	1,407,600
Field Services and Grants	0	80,000
TOTAL AGENCY	\$ 0	\$ 3,396,600

SUPPLEMENTAL APPROPRIATIONS, MID-YEAR REVERSIONS AND ADJUSTMENTS	A	NET PPROPRIATIONS	ı	EXPENDITURES	A	LAPSED PPROPRIATION AUTHORITY		JUNE 30, 2005 CONTINUING PPROPRIATION AUTHORITY
2,000		1,304,248		1,180,359		123,889		0
0		120,000		0		120,000		0
0		1,000,000		938,333		61,667		0
0		10,000		10,000		0		0
0		18,400		72		0		18,328
13,295		4,679,260		3,078,295		0		1,600,965
0		2,890,910		6,943		0		2,883,967
0		1,194,733		0		0		1,194,733
0		649,488		0		0		649,488
7,800,000		7,800,000		6,750,550		0		1,049,450
0		2,128,129		2,120,650		0		7,479
0		13,165		13,165		0		0
2,900		443,278		287,827		155,451		0
2,900		6,704,878		4,416,442		0		2,288,436
2,300		1,656,577		1,571,410		0		85,167
0		50,798		(16,686)		0		67,484
0		0		•		0		
0		7,461		(2,810)		0		2,810 2,043
				5,418		0		
66,957,200		66,957,200		66,957,200				0
0		2,267,304		0		0		2,267,304
0		1,275,492		0		0		1,275,492
0		581,600		581,600		0		0
5,000		19,415,603		19,372,745		42,858		0
31,300		11,199,055		11,199,026		29		0
0		600,000		452,764		147,236		0
200,000		200,000		71,000		0		129,000
0		200,000		200,000		0		0
3,060,000		3,060,000		3,060,000		0		0
322,422		322,422		59,451		0		262,971
0		159,073		156,439		0		2,634
0		202,272		199,883		0		2,389
5,500,000		5,500,000		4,456,215		0		1,043,785
0		1,015,107		1,010,961		0		4,146
0		272,588		0		0		272,588
1,500,000		1,500,000		1,105,359		0		394,641
0		385,436		276,511		0		108,925
750,000		750,000		736,490		0		13,510
0		202		202		0		0
4,500,000		4,500,000		(291)		0		4,500,291
0		4,453,299		(46,411)		0		4,499,710
0		4,500,000		O O		0		4,500,000
0		50		0		0		50
21,000,000		21,000,000		21,000,000		0		0
5,504,049		5,504,049		5,504,049		0		0
308,589,266	\$	3,296,499,501	\$	3,216,554,153	\$	43,174,594	\$	36,770,754
49.000	æ	1 057 000	œ	1 056 000	¢	120	¢	^
48,000	\$	1,957,000	\$	1,956,880	\$	120	\$	0
17,500		1,425,100		1,425,096		4		0
0		80,000		79,398		602		0
65,500	\$	3,462,100	\$	3,461,374	\$	726	\$	0

GENERAL FUND

	JULY 1, 2004 CONTINUING APPROPRIATION AUTHORITY	l 	APF	GENERAL PROPRIATIONS
		0		
PRESCOTT HISTORICAL SOCIETY OF ARIZONA	•	0	•	
Operating Lump Sum Appropriation	\$	0	\$	620,700
Administrative Adjustments		0		0
TOTAL AGENCY	\$	0	\$	620,700
COMMISSION FOR POSTSECONDARY EDUCATION		0 0		
Leveraging Educational Assistance Partnership	\$	0	\$	1,220,800
Private Postsecondary Education Student Financial Assistance	·	0		170,500
TOTAL AGENCY	\$	0	\$	1,391,300
SCHOOL FACILITIES BOARD				
Operating Lump Sum Appropriation	\$	0	\$	1,585,800
New School Facilities Debt Service		0		43,009,600
Full-Day Kindergarten Capital Grants		0		0
General Fund Transfer to Building Renewal 1st Tier		0		30,000,000
General Fund Transfer to Building Renewal 2nd Tier		0		10,000,000
General Fund Transfer to Deficiencies Correction Fund 3rd Tier		0		25,000,000
General Fund Transfer to Deficiencies Correction Fund Senate Bill 1406		0		0
Administrative Adjustments		0		0
TOTAL AGENCY	\$	0	\$	109,595,400
ARIZONA BOARD OF REGENTS				
Operating Lump Sum Appropriation	\$	0	\$	2,103,100
Arizona Transfer Articulation Support System		0		213,700
Student Financial Aid Assistance		0		2,251,200
University Pay Plan		0		16,100,000
Western Interstate Commission Office		0		103,000
WICHE Student Subsidies		0		2,908,100
Administrative Adjustments		0		0
TOTAL AGENCY	\$	0	\$	23,679,100
ARIZONA STATE UNIVERSITY				
Main Campus - Operating Lump Sum Appropriation	\$	0	\$	276,040,500
East Campus - Operating Lump Sum Appropriation		0		12,729,900
West Campus - Operating Lump Sum Appropriation		0		39,575,400
TOTAL AGENCY	\$	0	\$	328,345,800
NORTHERN ARIZONA UNIVERSITY				
Main Campus - Operating Lump Sum Appropriation	\$	0	\$	113,034,100
Yuma Campus - Operating Lump Sum Appropriation		0		2,308,200
TOTAL AGENCY	\$	0	\$	115,342,300
	<u>*</u>	<u> </u>		

API MID-Y	JPPLEMENTAL PROPRIATIONS, EAR REVERSIONS ADJUSTMENTS	AF	NET PROPRIATIONS	E	EXPENDITURES	LAPSED PROPRIATION AUTHORITY	AP	UNE 30, 2005 CONTINUING PROPRIATION AUTHORITY
\$	18,400 131	\$	639,100 131	\$	628,864 131	\$ 10,236 0	\$	0 0
\$	18,531	\$	639,231	\$	628,995	\$ 10,236	\$	0
\$	0	\$	1,220,800 170,500	\$	1,220,800 170,500	\$ 0	\$	0 0
\$	0	\$	1,391,300	\$	1,391,300	\$ 0	\$	0
\$	20,700 0 4,000,000 0 0 75,000,000 1,456,708	\$	1,606,500 43,009,600 4,000,000 30,000,000 10,000,000 25,000,000 75,000,000 1,456,708	\$	1,606,491 43,009,600 2,684,648 30,000,000 10,000,000 25,000,000 75,000,000 1,456,708	\$ 9 0 0 0 0 0 0	\$	0 0 1,315,352 0 0 0 0
\$	80,477,408	\$	190,072,808	\$	188,757,447	\$ 9	\$	1,315,352
\$	31,900 0 0 (16,100,000) 2,000 (2,000) 862,829	\$	2,135,000 213,700 2,251,200 0 105,000 2,906,100 862,829	\$	885,102 213,700 2,251,200 0 105,000 2,871,119 862,829	\$ 1,249,898 0 0 0 0 0 34,981	\$	0 0 0 0 0
\$	(15,205,271)	\$	8,473,829	\$	7,188,950	\$ 1,284,879	\$	0
\$	6,470,000 310,300 747,700	\$	282,510,500 13,040,200 40,323,100	\$	282,510,500 13,040,200 40,323,100	\$ 0 0 0	\$	0 0 0
\$	7,528,000	\$	335,873,800	\$	335,873,800	\$ 0	\$	0
\$	2,098,200 0	\$	115,132,300 2,308,200	\$	115,132,300 2,308,200	\$ 0	\$	0 0
\$	2,098,200	\$	117,440,500	\$	117,440,500	\$ 0	\$	0

GENERAL FUND

		JULY 1, 2004 CONTINUING APPROPRIATION AUTHORITY		GENERAL PPROPRIATIONS
UNIVERSITY OF ARIZONA				
Main Campus - Operating Lump Sum Appropriation	\$	0	\$	231,328,800
Agriculture		0		39,536,800
Sierra Vista Campus		0		2,241,400
HEALTH SCIENCES CENTER Operating Lump Sum Appropriation		0		42,549,800
Clinical Rural Rotation		0		459,800
Clinical Teaching Support		0		9,473,200
Telemedicine Network		0		1,172,100
Liver Research Institute		0		488,300
TOTAL AGENCY	\$	0	\$	327,250,200
TOTAL EDUCATION	\$	23,323,457	\$	3,892,692,278
PROTECTION AND SAFETY				
STATE DEPARTMENT OF CORRECTIONS				
Operating Lump Sum Appropriation	\$	0	\$	617,703,800
Employee Compensatory Leave Payout		0		0
Administrative Adjustments		0		0
TOTAL AGENCY	\$	0	\$	617,703,800
ARIZONA CRIMINAL JUSTICE COMMISSION				
Operating Lump Sum Appropriation	\$	0	\$	994,200
Rural State Aid to County Attorneys		0		157,700
Rural State Aid to Indigent Defense		0		150,100
Administrative Adjustments		0		0
TOTAL AGENCY	\$	0	\$	1,302,000
DEPARTMENT OF EMERGENCY AND MILITARY AFFAIRS				
EMERGENCY MANAGEMENT	_	_	_	
Civil Air Patrol	\$	0	\$	56,700
Nuclear Emergency Management Fund - Maricopa Nuclear Emergency Management Fund - Buckeye		0		0
Nuclear Emergency Management Fund Nuclear Emergency Management Fund		0		0
GOVERNOR'S EMERGENCY PROCLAMATIONS FY05		0		0
Search and Rescue		0		0
Nuttall Complex and Willow Fire Emergency		0		0
Queen Valley Flash Flood Emergency		0		0
Mediterranean Fruit Fly Emergency		0		0
Northern Arizona Winter Storm Emergency		0		0
February 2005 Winter Storms and Flooding		0		0
Navajo County Severe Weather Emergency GOVERNOR'S EMERGENCY PROCLAMATIONS FY04		0		0
Search and Rescue		1,010		0
Aspen Fire Emergency		819,450		0
Forest Heath Emergency - Pine Bark Beetle		452,696		0
La Paz/Maricopa Counties Storm Emergency		119,373		0
Hazard Materials Contingency		49,014		0
Mitigation Projects 2004 Emergency Funds		1,636,179		0
Apache County River Reservoir Dam Emergency		394,816		0
Kinishba Fire Emergency		0		0

MIC	SUPPLEMENTAL APPROPRIATIONS, 0-YEAR REVERSIONS ND ADJUSTMENTS	A	NET PPROPRIATIONS	 EXPENDITURES	AF	LAPSED PPROPRIATION AUTHORITY	AF	IUNE 30, 2005 CONTINUING PROPRIATION AUTHORITY
\$	4,875,400 799,200 61,400	\$	236,204,200 40,336,000 2,302,800	\$ 236,204,200 40,336,000 2,302,800	\$	0 0 0	\$	0 0 0
	701,500 15,900 (38,700) 12,200 15,000		43,251,300 475,700 9,434,500 1,184,300 503,300	43,251,300 475,700 9,434,500 1,184,300 503,300		0 0 0 0		0 0 0 0
\$	6,441,900	\$	333,692,100	\$ 333,692,100	\$	0	\$	0
\$	393,484,888	\$	4,309,500,623	\$ 4,225,973,744	\$	45,440,773	\$	38,086,106
\$	11,410,100 7,500,000 2,098,302	\$	629,113,900 7,500,000 2,098,302	\$ 624,707,037 7,499,446 2,098,302	\$	4,406,863 554 0	\$	0 0 0
\$	21,008,402	\$	638,712,202	\$ 634,304,785	\$	4,407,417	\$	0
\$	0 0 0 234,727	\$	994,200 157,700 150,100 234,727	\$ 829,235 157,700 150,100 234,727	\$	164,965 0 0	\$	0 0 0 0
\$	234,727	\$	1,536,727	\$ 1,371,762	\$	164,965	\$	0
\$	0 258,628 31,551 294,306	\$	56,700 258,628 31,551 294,306	\$ 56,700 258,628 31,551 294,306	\$	0 0 0 0	\$	0 0 0
	200,000 560,000 200,000 200,000 950,000 1,820,000 70,000		200,000 560,000 200,000 200,000 950,000 1,820,000 70,000	149,004 207,969 100,895 196,459 485,729 760,067 58		0 0 0 0 0 0		50,996 352,031 99,105 3,541 464,271 1,059,933 69,942
	0 0 0 0 0 0 0 (3,810)		1,010 819,450 452,696 119,373 49,014 1,636,179 394,816 (3,810)	1,010 74,440 0 13,588 695 712,638 337,675 (3,810)		0 0 0 0 0 0 0		0 745,010 452,696 105,785 48,319 923,541 57,141

GENERAL FUND

STATEMENT OF EXPENDITURES - APPROPRIATION TO ACTUAL BUDGETARY (LEGAL) BASIS FOR THE YEAR ENDED JUNE 30, 2005

	CC APP	JLY 1, 2004 DINTINUING ROPRIATION UTHORITY	АР	GENERAL PROPRIATIONS
Gila County Flash Flood Emergency		0		0
GOVERNOR'S EMERGENCY PROCLAMATIONS FY03				
Search and Rescue		1		0
Forest Heath Emergency - Pine Bark Beetle		1,084,231		0
Navajo, Gila and Coconino Counties Rodeo Fire		326,430		0
GOVERNOR'S EMERGENCY PROCLAMATIONS FY02		40.000		0
Hazard Material Contingency Navajo, Gila and Coconino Counties Rodeo Fire		12,939 52		0
La Paz/Maricopa Counties Storm Emergency		1,797		0
September Terrorism Incident Emergency		0		0
GOVERNOR'S EMERGENCY PROCLAMATIONS FY01		v		v
La Paz/Maricopa Counties Storm Emergency		50		0
MILITARY AFFAIRS				
Operating Lump Sum Appropriation		0		2,673,500
Operating Lump Sum Appropriation - DEMA		0		842,000
Operating Lump Sum Appropriation - Administration		0		1,304,100
Service Contracts FY04 - 05		0		852,300
Service Contracts FY03 - 04		248,785		0
Project Challenge Program		0		1,560,300
TOTAL AGENCY	\$	5,146,823	\$	7,288,900
BOARD OF EXECUTIVE CLEMENCY				
Operating Lump Sum Appropriation	\$	0	\$	894,900
Operating Early Carry Appropriation	Ψ		Ψ	004,000
TOTAL AGENCY	\$	0	\$	894,900
DEPARTMENT OF JUVENILE CORRECTIONS				
Operating Lump Sum Appropriation	\$	0	\$	67,774,300
Adobe Mountain Campus Health Facility Upgrades		0		0
Administrative Adjustments		0		0
TOTAL 4.05NOV	•	•	•	0===1000
TOTAL AGENCY	\$	0	\$	67,774,300
LAW ENFORCEMENT MERIT SYSTEM COUNCIL				
Operating Lump Sum Appropriation	\$	0	\$	57,100
TOTAL AGENCY	\$	0	\$	57,100
DEDARTMENT OF BURLIO CAFETY		_		_
DEPARTMENT OF PUBLIC SAFETY	c	0	ď	20,920,300
Operating Lump Sum Appropriation GITEM	\$	0	\$	4,288,900
Statewide Interoperability Design		0		2,000,000
Statewide Interoperability - Phase II		0		3,000,000
Sworn Officer Salary Adjustments		0		1,414,900
Administrative Adjustments		0		0
TOTAL AGENCY	\$	0	\$	31,624,100
TOTAL PROTECTION AND SAFETY	\$	5,146,823	\$	726,645,100

SUPPLEMENTAL APPROPRIATIONS, MID-YEAR REVERSIONS AND ADJUSTMENTS	АР	NET PROPRIATIONS	E	EXPENDITURES		LAPSED PPROPRIATION AUTHORITY		JUNE 30, 2005 CONTINUING PPROPRIATION AUTHORITY
(261)		(261)		(261)		0		0
0		1		1		0		0
0		1,084,231		819,751		0		264,480
0		326,430		(6,823)		0		333,253
0		12,939		1,455		0		11,484
0		52		48		0		4
0		1,797		(59,797)		0		61,594
0		0		(107,024)		0		107,024
0		50		29		0		21
102,900		2,776,400		2,768,164		8,236		0
17,300		859,300		859,263		37		0
21,400		1,325,500		1,324,066		1,434		0
0		852,300		605,812		0		246,488
0		248,785		248,785		0		0
0		1,560,300		1,558,977		1,323		0
\$ 4,722,014	\$	17,157,737	\$	11,690,048	\$	11,030	\$	5,456,659
\$ 18,400	\$	913,300	\$	903,117	\$	10,183	\$	0
	•	0.40.000		222 4 4 7	_	40.400		
\$ 18,400	\$	913,300	\$	903,117	\$	10,183	\$	0
\$ 171,700	\$	67,946,000	\$	67,549,073	\$	396,927	\$	0
646,000		646,000		646,000		0		0
430,723		430,723		430,723		0		0
\$ 1,248,423	\$	69,022,723	\$	68,625,796	\$	396,927	\$	0
\$ 1,200	\$	58,300	\$	57,962	\$	338	\$	0
\$ 1,200	\$	58,300	\$	57,962	\$	338	\$	0
\$ 195,700	\$	21,116,000	\$	21,116,000	\$	0	\$	0
19,200	7	4,308,100	7	4,298,525	7	9,575	7	0
0		2,000,000		517,952		1,482,048		0
0		3,000,000		0		0		3,000,000
0		1,414,900		1,414,900		0		0
3,595		3,595		3,595		0		0
\$ 218,495	\$	31,842,595	\$	27,350,972	\$	1,491,623	\$	3,000,000
\$ 27,451,661	\$	759,243,584	\$	744,304,442	\$	6,482,483	\$	8,456,659

AP MID-Y	SUPPLEMENTAL APPROPRIATIONS, MID-YEAR REVERSIONS AND ADJUSTMENTS		NET PPROPRIATIONS	1	EXPENDITURES	AI	LAPSED PPROPRIATION AUTHORITY		JUNE 30, 2005 CONTINUING PPROPRIATION AUTHORITY
\$	2,300	\$	71,700	\$	71,699	\$	1_	\$	0_
\$	2,300	\$	71,700	\$	71,699	\$	1	\$	0
\$	2,300	\$	71,700	\$	71,699	\$	1	\$	0
\$	14,100	\$	796,700	\$	796,588	\$	112	<u>\$</u>	0
\$	14,100	\$	796,700	\$	796,588	\$	112	\$	0
\$	187,600 0 0 3,000,000 0	\$	12,548,500 1,026,400 125,000 3,000,000 790,200 110,000	\$	12,539,082 1,026,400 125,000 3,000,000 465,505 110,000	\$	9,418 0 0 0 0 324,695 0	\$	0 0 0 0 0
\$	3,187,600	\$	17,600,100	\$	17,265,987	\$	334,113	\$	0
\$	8,100	\$	658,400	\$	654,054	\$	4,346	\$	0
\$	8,100	\$	658,400	\$	654,054	\$	4,346	\$	0
\$	2,300 3,136	\$	160,700 3,136	\$	151,364 3,136	\$	9,336 0	\$	0 0
\$	5,436	\$	163,836	\$	154,500	\$	9,336	\$	0
\$	46,000 20,000,000 70,000	\$	2,380,500 20,000,000 70,000	\$	2,282,811 20,000,000 70,000	\$	97,689 0 0	\$	0 0 0
\$	20,116,000	\$	22,450,500	\$	22,352,811	\$	97,689	\$	0
\$	201,600 0 663,428	\$	13,698,900 500,000 663,428	\$	13,642,543 500,000 663,428	\$	56,357 0 0	\$	0 0 0
\$	865,028	\$	14,862,328	\$	14,805,971	\$	56,357	\$	0
\$	24,196,264	\$	56,531,864	\$	56,029,911	\$	501,953	\$	0
\$	551,652,250	\$	7,748,807,800	\$	7,577,690,334	\$	110,697,771	\$	60,419,695

GENERAL FUND

STATEMENT OF EXPENDITURES - APPROPRIATION TO ACTUAL BUDGETARY (LEGAL) BASIS FOR THE YEAR ENDED JUNE 30, 2005

	A	JULY 1, 2004 CONTINUING PPROPRIATION AUTHORITY	GENERAL APPROPRIATIONS		
TRANSPORTATION					
DEPARTMENT OF TRANSPORTATION Operating Lump Sum Appropriation	\$	0	\$	69,400	
TOTAL AGENCY	\$	0	\$	69,400	
TOTAL TRANSPORTATION	\$	0	\$	69,400	
NATURAL RESOURCES					
ARIZONA GEOLOGICAL SURVEY					
Operating Lump Sum Appropriation	\$	0	\$	782,600	
TOTAL AGENCY	\$	0	\$	782,600	
STATE LAND DEPARTMENT					
Operating Lump Sum Appropriation CAP User Fees	\$	0	\$	12,360,900	
Environmental County Grants		0		1,026,400 125,000	
Fire Suppression		0		0	
Inmate Fire Crews		0		790,200	
Natural Resource Conservation Districts		0		110,000	
TOTAL AGENCY	\$	0	\$	14,412,500	
DEPARTMENT OF MINES AND MINERAL RESOURCES					
Operating Lump Sum Appropriation	\$	0	\$	650,300	
TOTAL AGENCY	\$	0	\$	650,300	
ARIZONA NAVIGABLE STREAMS ADJUDICATION COMMISSION					
Operating Lump Sum Appropriation	\$	0	\$	158,400	
Administrative Adjustments		0		0	
TOTAL AGENCY	\$	0	\$	158,400	
ARIZONA STATE PARKS BOARD					
Operating Lump Sum Appropriation	\$	0	\$	2,334,500	
Growing Smarter Transfer to Land Conservation Fund Administrative Adjustments		0 0		0	
TOTAL AGENCY	\$	0	\$	2,334,500	
DEPARTMENT OF WATER RESOURCES					
Operating Lump Sum Appropriation	\$	0	\$	13,497,300	
Rural Water Studies		0		500,000	
Administrative Adjustments		0		0	
TOTAL AGENCY	\$	0	\$	13,997,300	
TOTAL NATURAL RESOURCES	\$	0	\$	32,335,600	
TOTAL GENERAL FUND	\$	40,691,172	\$	7,156,464,378	



CAPITAL OUTLAY

STATEMENT OF EXPENDITURES - APPROPRIATION TO ACTUAL **BUDGETARY (LEGAL) BASIS** FOR THE YEAR ENDED JUNE 30, 2005

	AP	JULY 1, 2004 CONTINUING PROPRIATION AUTHORITY	AP	GENERAL PROPRIATIONS	CAPITAL OUTLAY APPROPRIATIONS		
GENERAL GOVERNMENT							
DEPARTMENT OF ADMINISTRATION GENERAL FUND							
Building Renewal FY98 - 99	\$	6,848	\$	0	\$	0	
Building Renewal FY97 - 98		2,103		0		0	
TOTAL GENERAL FUND	\$	8,951	\$	0	\$	0	
CAPITAL OUTLAY STABILIZATION FUND							
Operating Lump Sum Appropriation	\$	0	\$	5,031,900	\$	0	
Utilities	Ψ	0	Ψ	5,733,800	Ψ	0	
Administrative Adjustments		0		0		0	
Relocation FY04 - 05		0		60,000		0	
Relocation FY03 - 04		54,569		0		0	
Relocation FY02 - 03		59,775		0		0	
Relocation FY01 - 02		59,866		0		0	
Relocation FY00 - 01		60,000		0		0	
Relocation FY99 - 00		46,526		0		0	
Building Renewal FY04 - 05		0		0		3,500,000	
Building Renewal FY03 - 04		2,302,183		0		0	
Building Renewal FY02 - 03		473,761		0		0	
Building Renewal FY01 - 02		2,154		0		0	
Building Renewal FY00 - 01		49,445		0		0	
Building Renewal FY98 - 99		5,906		0		0	
PLTO 1 Backfill Space Renovations FY02 - 03		336,702		0		0	
PLTO 1 Backfill Space Renovations FY01 - 02		847		0		0	
PLTO 1 Project Management		146,756		0		0	
TOTAL CAPITAL OUTLAY STABILIZATION FUND	\$	3,598,490	\$	10,825,700	\$	3,500,000	
TOTAL AGENCY	\$	3,607,441	\$	10,825,700	\$	3,500,000	
SUPREME COURT							
CAPITAL OUTLAY STABILIZATION FUND							
4th Floor Chiller	\$	2,528	\$	0	\$	0	
HVAC Storage Tank		1,211		0		0	
HVAC Piping and Pump - Courts Building		329		0		0	
Repair/Rehab Cooling Tower - Courts Building		0		0		0	
TOTAL AGENCY	\$	4,068	\$	0	\$	0	
LEGISLATIVE COUNCIL							
GENERAL FUND	•				•	_	
School Maintenance and Operations	\$	214,221	\$	0	\$	0	
TOTAL AGENCY	\$	214,221	\$	0	\$	0	

	SUPPLEMENTAL APPROPRIATIONS, MID-YEAR REVERSIONS AND ADJUSTMENTS	NET APPROPRIATIONS		E)	(PENDITURES	LAPSED APPROPRIATION AUTHORITY		AF	JUNE 30, 2005 CONTINUING PPROPRIATION AUTHORITY
\$	0	\$	6,848	\$	6,848	\$	0	\$	0
Φ.	0	Φ.	2,103	Φ.	0	Φ.	0	•	2,103
\$	0	\$	8,951	\$	6,848	\$	0	\$	2,103
\$	103,000	\$	5,134,900	\$	4,282,164	\$	0	\$	852,736
	0		5,733,800		5,274,228		0		459,572
	572,685		572,685		572,685		0		0
	0		60,000		0		0		60,000
	0		54,569		29,436		0		25,133
	0		59,775		0		0		59,775
	0		59,866		0		0		59,866
	0		60,000		0		0		60,000
	0		46,526		0		0		46,526
	(522,500)		2,977,500		1,414,041		0		1,563,459
	(126,510)		2,175,673		1,459,483		0		716,190
	93,174		566,935		558,632		0		8,303
	0		2,154		0		0		2,154
	17,254		66,699		28,655		0		38,044
	0		5,906		3,562		0		2,344
	0		336,702		(11,460)		0		348,162
	0		847		0		0		847
	0		146,756		2,061		0		144,695
\$	137,103	\$	18,061,293	\$	13,613,487	\$	0	\$	4,447,806
\$	137,103	\$	18,070,244	\$	13,620,335	\$	0	\$	4,449,909
Ψ	137,103	Ψ	10,010,244	<u> </u>	10,020,000	Ψ	<u> </u>	Ψ	4,440,000
\$	0	\$	2,528	\$	0	\$	0	\$	2,528
Ψ	0	Ψ	1,211	Ψ	0	Ψ	0	Ψ	1,211
	0		329		0		0		329
	320,000		320,000		124,922		0		195,078
	020,000	-	020,000		124,022				100,070
\$	320,000	\$	324,068	\$	124,922	\$	0	\$	199,146
\$	0	\$	214,221	\$	0	\$	214,221	\$	0
\$	0	\$	214,221	\$	0	\$	214,221	\$	0

CAPITAL OUTLAY

STATEMENT OF EXPENDITURES - APPROPRIATION TO ACTUAL BUDGETARY (LEGAL) BASIS FOR THE YEAR ENDED JUNE 30, 2005

	AP	JULY 1, 2004 CONTINUING PROPRIATION AUTHORITY	API	GENERAL PROPRIATIONS	CAPITAL OUTLAY APPROPRIATIONS		
STATE TREASURER							
CAPITAL OUTLAY STABILIZATION FUND							
	\$	0	æ	150,000	œ	0	
Operating Lump Sum Appropriation	φ	<u> </u>	\$	150,000	\$		
TOTAL AGENCY	\$	0	\$	150,000	\$	0	
TOTAL GENERAL GOVERNMENT	\$	3,825,730	\$	10,975,700	\$	3,500,000	
HEALTH AND WELFARE				_			
DEPARTMENT OF ECONOMIC SECURITY GENERAL FUND							
Statewide Building Renewal FY92 - 93	\$	20	\$	0	\$	0	
DACS Hopi Senior Center Kykotsmovi	Ψ	22,097	Ψ	0	Ψ	0	
DACS Navajo Senior Center Services		25,000		0		0	
DACS Tribal Senior Centers - Navajo		415,185		0		0	
DACS Navajo Senior Centers - Birdsprings		65,000		0		0	
DACS Navajo Senior Centers - Chilchenbento		45,000		0		0	
DACS Navajo Senior Centers - Chinle		10,000		0		0	
DACS Navajo Senior Centers - Dilcon		30,000		0		0	
DACS Navajo Senior Centers - Fort Defiance		65,000		0		0	
DACS Navajo Senior Centers - St Michael's		1,961		0		0	
DACS Navajo Senior Centers - White Cone		30,000		0		0	
Coolidge Environmental Impact Study		4,948		0		0	
TOTAL GENERAL FUND	\$	714,211	\$	0	\$	0	
CAPITAL OUTLAY STABILIZATION FUND							
Statewide Building Renewal FY04 - 05	\$	0	\$	0	\$	0	
Statewide Building Renewal FY03 - 04	•	37,015	*	0	*	0	
TOTAL CAPITAL OUTLAY STABILIZATION FUND	\$	37,015	\$	0	\$	0	
TOTAL AGENCY	\$	751,226	\$	0	\$	0	
DEPARTMENT OF HEALTH SERVICES		_		_		_	
GENERAL FUND							
Building Renewal FY96 - 97	\$	30	\$	0	\$	0	
Cholla - Sexual Predator		11,655		0		0	
ASH - Condensate Receiver		4,700		0		0	
TOTAL GENERAL FUND	\$	16,385	\$	0	\$	0	
CAPITAL OUTLAY STABILIZATION FUND							
Operating Lump Sum Appropriation	\$	0	\$	1,576,200	\$	0	
Building Renewal FY91 - 92		3,548		0		0	
TOTAL CAPITAL OUTLAY STABILIZATION FUND	\$	3,548	\$	1,576,200	\$	0	
TOTAL AGENCY	\$	19,933	\$	1,576,200	\$	0	
TOTAL HEALTH AND WELFARE	\$	771,159	\$	1,576,200	\$	0	

APPROP MID- REVERS	PRIATIONS, D-YEAR SIONS AND NET						LAPSED PROPRIATION UTHORITY	JUNE 30, 2005 CONTINUING APPROPRIATION AUTHORITY		
\$	0	\$	150,000	\$	150,000	\$	0	\$	0	
\$	0	\$	150,000	\$	150,000	\$	0	\$	0	
\$	457,103	\$	18,758,533	\$	13,895,257	\$	214,221	<u>\$</u>	4,649,055	
\$	0	\$	20	\$	0	\$	0	\$	20	
	0 0		22,097 25,000		0		0		22,097 25,000	
	0		415,185		415,185		0		0	
	0		65,000		0		0		65,000	
	0		45,000		0		0		45,000	
	0 0		10,000 30,000		0		0		10,000 30,000	
	0		65,000		55,993		0		9,007	
	0		1,961		0		0		1,961	
	0		30,000		0		0		30,000	
	0		4,948		0		0		4,948	
\$	0	\$	714,211	\$	471,178	\$	0	\$	243,033	
\$	94,000 111,000	\$	94,000 148,015	\$	94,000 148,015	\$	0	\$	0	
\$	205,000	\$	242,015	\$	242,015	\$	0	\$	0	
\$	205,000	\$	956,226	\$	713,193	\$	0	\$	243,033	
\$	0	\$	30	\$	0	\$	0	\$	30	
,	0	•	11,655	·	0	·	0	·	11,655	
	0		4,700		0		0		4,700	
\$	0	\$	16,385	\$	0	\$	0	\$	16,385	
\$	0	\$	1,576,200 3,548	\$	1,534,393 0	\$	0	\$	41,807 3,548	
\$	0	\$	1,579,748	\$	1,534,393	\$	0	\$	45,355	
\$	0	\$	1,596,133	\$	1,534,393	\$	0	\$	61,740	
\$	205,000	\$	2,552,359	\$	2,247,586	\$	0	\$	304,773	

CAPITAL OUTLAY

STATEMENT OF EXPENDITURES - APPROPRIATION TO ACTUAL BUDGETARY (LEGAL) BASIS FOR THE YEAR ENDED JUNE 30, 2005

	C APF	ULY 1, 2004 ONTINUING PROPRIATION AUTHORITY		GENERAL ROPRIATIONS	CAPITAL OUTLAY APPROPRIATIONS	
EDUCATION						
PRESCOTT HISTORICAL SOCIETY OF ARIZONA CAPITAL OUTLAY STABILIZATION FUND	\$	19	\$	0	\$	0
TOTAL AGENCY	\$	19	\$	0	\$	0
ARIZONA HISTORICAL SOCIETY CAPITAL OUTLAY STABILIZATION FUND						
Papago Park Museum	\$	0	\$	193,700	\$	0
TOTAL AGENCY	\$	0	\$	193,700	\$	0
TOTAL EDUCATION	\$	19	\$	193,700	\$	0
PROTECTION AND SAFETY						
STATE DEPARTMENT OF CORRECTIONS CAPITAL OUTLAY STABILIZATION FUND ASPC - Lewis Repair Shower FY00 - 01	\$	20,000	\$	0_	\$	0
TOTAL AGENCY	\$	20,000	\$	0	\$	0
DEPARTMENT OF EMERGENCY AND MILITARY AFFAIRS GENERAL FUND Project Challenge Construction FY01 - 02	\$	145,468	\$	0	\$	0
Mesa Armory Re-roofing TOTAL GENERAL FUND	\$	1,325 146,793	\$	0	\$	0
CAPITAL OUTLAY STABILIZATION FUND Nogales and 52nd Street Building Renewal Safford and Sunnyslope Building Renewal Prescott and Bellemont Armories TOTAL CAPITAL OUTLAY STABILIZATION FUND	\$	12,032 141 101,897 114,070	\$	0 0 0	\$	0 0 0
TOTAL AGENCY	\$	260,863	\$	0	\$	0
DEPARTMENT OF JUVENILE CORRECTIONS GENERAL FUND Building Renewal FY94 - 95 TOTAL GENERAL FUND	\$ \$	3,794 3,794	\$ \$	0	\$	0
CAPITAL OUTLAY STABILIZATION FUND Building Renewal FY91 - 92 DOA Building Renewal - Restore Fire Pump TOTAL CAPITAL OUTLAY STABILIZATION FUND	\$	39 0 39	\$	0 0 0	\$	0 0 0
TOTAL AGENCY	\$	3,833	\$	0	\$	0

SUPPLEMENTAL APPROPRIATIONS, MID-YEAR REVERSIONS AND ADJUSTMENTS	APP	NET ROPRIATIONS	EXF	PENDITURES	APPR	APSED OPRIATION THORITY	CO APPI	NE 30, 2005 NTINUING ROPRIATION JTHORITY
\$ 0 \$ 0	\$ \$	19 19	<u>\$</u> \$	0	<u>\$</u>	0	<u>\$</u>	19 19
\$ 0	\$	193,700	\$	193,700	\$	0	<u>\$</u>	0
\$ 0 \$ 0	\$	193,700 193,719	\$	193,700 193,700	\$	0	\$ \$	19
\$ (20,000) \$ (20,000)	\$	0	\$	0	\$ \$	0	\$	0
\$ 0 0 \$ 0	\$	145,468 1,325 146,793	\$	145,468 0 145,468	\$	0 0 0	\$	0 1,325 1,325
\$ 0 0 (93,174) \$ (93,174)	\$	12,032 141 8,723 20,896	\$	0 0 0	\$	0 0 0	\$	12,032 141 8,723 20,896
\$ (93,174) \$ 0 \$ 0	\$ \$ \$	3,794 3,794	\$ \$ \$	0 0	\$ \$ \$	0 0	\$ \$ \$	22,221 3,794 3,794
\$ 0 40,000 \$ 40,000	\$	39 40,000 40,039	\$	0 5,237 5,237	\$	0 0 0	\$	39 34,763 34,802
\$ 40,000	\$	43,833	\$	5,237	\$	0	\$	38,596

STATE OF ARIZONA CAPITAL OUTLAY

STATEMENT OF EXPENDITURES - APPROPRIATION TO ACTUAL

BUDGETARY (LEGAL) BASIS FOR THE YEAR ENDED JUNE 30, 2005

JULY 1, 2004 CONTINUING **APPROPRIATION GENERAL CAPITAL OUTLAY AUTHORITY APPROPRIATIONS APPROPRIATIONS DEPARTMENT OF PUBLIC SAFETY** CAPITAL OUTLAY STABILIZATION FUND Building Renewal - Project 91-1036 \$ 0 0 \$ 0 Building Renewal - Project 91-2060 4,242 0 0 Building Renewal - Project 91-4018 2,310 0 0 Building Renewal - Project 91-4019 2,654 0 0 Building Renewal - Project 91-4020 6,544 0 0 Building Renewal - Project 91-4048 0 0 0 Building Renewal - Project 91-5013 0 0 0 Building Renewal - Project 91-5014 0 0 **TOTAL AGENCY** 15,750 0 **TOTAL PROTECTION AND SAFETY** 0 0 300,446 **TOTAL GENERAL FUND** 0 1,104,355 0 TOTAL CAPITAL OUTLAY STABILIZATION FUND 3,792,999 12,745,600 \$ 3,500,000 \$

4,897,354

12,745,600

3,500,000

TOTAL CAPITAL OUTLAY

AF RE	SUPPLEMENTAL PPROPRIATIONS, MID-YEAR EVERSIONS AND ADJUSTMENTS	AP	NET PROPRIATIONS	<u>E)</u>	KPENDITURES	LAPSED PROPRIATION AUTHORITY	AP	UNE 30, 2005 CONTINUING PROPRIATION AUTHORITY
\$	2,746	\$	2,746	\$	2,746	\$ 0	\$	0
	0		4,242		4,165	0		77
	0		2,310		2,300	0		10
	9,532		12,186		11,965	0		221
	1,956		8,500		8,500	0		0
	4,022		4,022		4,022	0		0
	28,500		28,500		28,498	0		2
	40,000		40,000		39,076	0		924
\$	86,756	\$	102,506	\$	101,272	\$ 0	\$	1,234
\$	13,582	\$	314,028	\$	251,977	\$ 0	\$	62,051
\$	0	\$	1,104,355	\$	623,494	\$ 214,221	\$	266,640
\$	675,685	\$	20,714,284	\$	15,965,026	\$ 0	\$	4,749,258
\$	675,685	\$	21,818,639	\$	16,588,520	\$ 214,221	\$	5,015,898



JULY 1, 2004	
CONTINUING APPROPRIATION	GENERAL
AUTHORITY	APPROPRIATIONS

CAPITAL OUTLAY APPROPRIATIONS

DEPARTMENT OF ADMINISTRATION CORRECTIONS FUND S			AUTHORITY	AP	PROPRIATIONS		ROPRIATIONS
CORRECTIONS FUND S	GENERAL GOVERNMENT						
CORRECTIONS FUND S							
Operating Lump Sum Appropriation \$ 0 \$ 634,300 \$ 0 0 New Prison Complex FY99 - 00 280,698 0 0 0 0 0 0 0 0 0 0 0 0 0 0 0 0 0 0 0							
New Prison Complex FY99 - 00		•	•	•	004.000	•	0
Prison Planning and Siling		Ъ		\$	•	\$	
Department of Corrections Building Renewal FY01 - 02			·				
Department of Corrections Ford Grant Landfill Closure 43,123 0 0 0 0 0 0 0 0 0			•				
Department of Corrections Safely Improvements 122,110 0 0 0 0 0 0 0 0 0							
Department of Juvenile Corrections Building Renewal FY01 - 02	·		· ·				
Administrative Adjustments		2	·		0		0
S			0		0		0
DEPARTMENT OF ADMINISTRATION S	TOTAL DEPARTMENT OF ADMINISTRATION						
AIR QUALITY FUND Employee Bus Subsidy S	CORRECTIONS FUND	\$	434,956	\$	634,300	\$	0
AIR QUALITY FUND Employee Bus Subsidy S	DEDARTMENT OF ADMINISTRATION						
Employee Bus Subsidy							
TOTAL DEPARTMENT OF ADMINISTRATION		\$	0	\$	574.100	\$	0
AIR QUALITY FUND S	, . ,						
DEPARTMENT OF ADMINISTRATION RECORDS SERVICES FUND S							
RECORDS SERVICES FUND S	AIR QUALITY FUND	\$	0	\$	574,100	\$	0
RECORDS SERVICES FUND S	DEPARTMENT OF ADMINISTRATION						
TOTAL DEPARTMENT OF ADMINISTRATION S							
Name	State Archives and History Building	\$	0	\$	0	\$	400,000
RECORDS SERVICES FUND	TOTAL DEPARTMENT OF ADMINISTRATION						
DEPARTMENT OF ADMINISTRATION EMERGENCY TELECOM SERVICES REVOLVING FUND Government Building Defibrillators FY02 - 03 \$ 0 \$ 0 \$ 0 Government Building Defibrillators FY01 - 02 50,000 0 0 0 TOTAL DEPARTMENT OF ADMINISTRATION EMERGENCY TELECOM SERVICES REVOLVING FUND \$ 50,000 \$ 0 \$ 0 OFFICE OF ADMINISTRATIVE HEARINGS AHCCCS DONATIONS FUND Operating Lump Sum Appropriation \$ 0 \$ 13,900 \$ 0 TOTAL OFFICE OF ADMINISTRATIVE HEARINGS AHCCCS DONATION FUND \$ 0 \$ 13,900 \$ 0 GOVERNOR'S OFFICE OF HIGHWAY SAFETY MOTORCYCLE SAFETY FUND Reversion of Motorcycle Safety Fund per ARS 28-2010A \$ 0 \$ 0 \$ 0 TOTAL GOVERNOR'S OFFICE OF HIGHWAY SAFETY		\$	0	\$	0	\$	400 000
EMERGENCY TELECOM SERVICES REVOLVING FUND Government Building Defibrillators FY02 - 03 \$ 0 \$ 0 0 Government Building Defibrillators FY01 - 02 50,000 0 0 0 TOTAL DEPARTMENT OF ADMINISTRATION EMERGENCY TELECOM SERVICES REVOLVING FUND \$ 50,000 \$ 0 \$ 0 OFFICE OF ADMINISTRATIVE HEARINGS AHCCCS DONATIONS FUND Operating Lump Sum Appropriation \$ 0 \$ 13,900 \$ 0 TOTAL OFFICE OF ADMINISTRATIVE HEARINGS AHCCCS DONATION FUND \$ 0 \$ 13,900 \$ 0 GOVERNOR'S OFFICE OF HIGHWAY SAFETY MOTORCYCLE SAFETY FUND Reversion of Motorcycle Safety Fund per ARS 28-2010A \$ 0 \$ 0 \$ 0 TOTAL GOVERNOR'S OFFICE OF HIGHWAY SAFETY		Ť		<u> </u>		<u> </u>	,
EMERGENCY TELECOM SERVICES REVOLVING FUND Government Building Defibrillators FY02 - 03 \$ 0 \$ 0 0 Government Building Defibrillators FY01 - 02 50,000 0 0 0 TOTAL DEPARTMENT OF ADMINISTRATION EMERGENCY TELECOM SERVICES REVOLVING FUND \$ 50,000 \$ 0 \$ 0 OFFICE OF ADMINISTRATIVE HEARINGS AHCCCS DONATIONS FUND Operating Lump Sum Appropriation \$ 0 \$ 13,900 \$ 0 TOTAL OFFICE OF ADMINISTRATIVE HEARINGS AHCCCS DONATION FUND \$ 0 \$ 13,900 \$ 0 GOVERNOR'S OFFICE OF HIGHWAY SAFETY MOTORCYCLE SAFETY FUND Reversion of Motorcycle Safety Fund per ARS 28-2010A \$ 0 \$ 0 \$ 0 TOTAL GOVERNOR'S OFFICE OF HIGHWAY SAFETY	DEPARTMENT OF ADMINISTRATION						
Solution Comparison Compa							
TOTAL DEPARTMENT OF ADMINISTRATION EMERGENCY TELECOM SERVICES REVOLVING FUND \$ 50,000 \$ 0 \$ OFFICE OF ADMINISTRATIVE HEARINGS AHCCCS DONATIONS FUND Operating Lump Sum Appropriation \$ 0 \$ 13,900 \$ 0 TOTAL OFFICE OF ADMINISTRATIVE HEARINGS AHCCCS DONATION FUND \$ 0 \$ 13,900 \$ 0 GOVERNOR'S OFFICE OF HIGHWAY SAFETY MOTORCYCLE SAFETY FUND Reversion of Motorcycle Safety Fund per ARS 28-2010A \$ 0 \$ 0 \$ 0 TOTAL GOVERNOR'S OFFICE OF HIGHWAY SAFETY	Government Building Defibrillators FY02 - 03	\$	0	\$	0	\$	0
OFFICE OF ADMINISTRATIVE HEARINGS AHCCCS DONATIONS FUND Operating Lump Sum Appropriation TOTAL OFFICE OF ADMINISTRATIVE HEARINGS AHCCCS DONATION FUND S O S O S O S O S O S O S O S O TOTAL OFFICE OF ADMINISTRATIVE HEARINGS AHCCCS DONATION FUND S O GOVERNOR'S OFFICE OF HIGHWAY SAFETY MOTORCYCLE SAFETY FUND Reversion of Motorcycle Safety Fund per ARS 28-2010A TOTAL GOVERNOR'S OFFICE OF HIGHWAY SAFETY	Government Building Defibrillators FY01 - 02		50,000		0		0
OFFICE OF ADMINISTRATIVE HEARINGS AHCCCS DONATIONS FUND Operating Lump Sum Appropriation TOTAL OFFICE OF ADMINISTRATIVE HEARINGS AHCCCS DONATION FUND S O 13,900 13,900 0 GOVERNOR'S OFFICE OF HIGHWAY SAFETY MOTORCYCLE SAFETY FUND Reversion of Motorcycle Safety Fund per ARS 28-2010A TOTAL GOVERNOR'S OFFICE OF HIGHWAY SAFETY			_				_
OFFICE OF ADMINISTRATIVE HEARINGS AHCCCS DONATIONS FUND Operating Lump Sum Appropriation \$ 0 \$ 13,900 \$ 0 TOTAL OFFICE OF ADMINISTRATIVE HEARINGS AHCCCS DONATION FUND \$ 0 \$ 13,900 \$ 0 GOVERNOR'S OFFICE OF HIGHWAY SAFETY MOTORCYCLE SAFETY FUND Reversion of Motorcycle Safety Fund per ARS 28-2010A \$ 0 \$ 0 \$ 0 TOTAL GOVERNOR'S OFFICE OF HIGHWAY SAFETY		_		_	_	_	_
AHCCCS DONATIONS FUND Operating Lump Sum Appropriation \$ 0 \$ 13,900 \$ 0 TOTAL OFFICE OF ADMINISTRATIVE HEARINGS AHCCCS DONATION FUND \$ 0 \$ 13,900 \$ 0 GOVERNOR'S OFFICE OF HIGHWAY SAFETY MOTORCYCLE SAFETY FUND Reversion of Motorcycle Safety Fund per ARS 28-2010A \$ 0 \$ 0 \$ 0 TOTAL GOVERNOR'S OFFICE OF HIGHWAY SAFETY	EMERGENCY TELECOM SERVICES REVOLVING FUND	\$	50,000	\$	0	\$	0
Operating Lump Sum Appropriation \$ 0 \$ 13,900 \$ 0 TOTAL OFFICE OF ADMINISTRATIVE HEARINGS AHCCCS DONATION FUND \$ 0 \$ 13,900 \$ 0 GOVERNOR'S OFFICE OF HIGHWAY SAFETY MOTORCYCLE SAFETY FUND Reversion of Motorcycle Safety Fund per ARS 28-2010A \$ 0 \$ 0 \$ 0 TOTAL GOVERNOR'S OFFICE OF HIGHWAY SAFETY	OFFICE OF ADMINISTRATIVE HEARINGS						
TOTAL OFFICE OF ADMINISTRATIVE HEARINGS AHCCCS DONATION FUND \$ 0 \$ 13,900 \$ 0 GOVERNOR'S OFFICE OF HIGHWAY SAFETY MOTORCYCLE SAFETY FUND Reversion of Motorcycle Safety Fund per ARS 28-2010A \$ 0 \$ 0 TOTAL GOVERNOR'S OFFICE OF HIGHWAY SAFETY	AHCCCS DONATIONS FUND						
AHCCCS DONATION FUND \$ 0 \$ 13,900 \$ 0 GOVERNOR'S OFFICE OF HIGHWAY SAFETY MOTORCYCLE SAFETY FUND Reversion of Motorcycle Safety Fund per ARS 28-2010A \$ 0 \$ 0 \$ 0 TOTAL GOVERNOR'S OFFICE OF HIGHWAY SAFETY	Operating Lump Sum Appropriation	\$	0	\$	13,900	\$	0
AHCCCS DONATION FUND \$ 0 \$ 13,900 \$ 0 GOVERNOR'S OFFICE OF HIGHWAY SAFETY MOTORCYCLE SAFETY FUND Reversion of Motorcycle Safety Fund per ARS 28-2010A \$ 0 \$ 0 \$ 0 TOTAL GOVERNOR'S OFFICE OF HIGHWAY SAFETY	TOTAL OFFICE OF ADMINISTRATIVE HEADINGS						
GOVERNOR'S OFFICE OF HIGHWAY SAFETY MOTORCYCLE SAFETY FUND Reversion of Motorcycle Safety Fund per ARS 28-2010A \$ 0 \$ 0 TOTAL GOVERNOR'S OFFICE OF HIGHWAY SAFETY		Φ	0	e	13 000	c	0
MOTORCYCLE SAFETY FUND Reversion of Motorcycle Safety Fund per ARS 28-2010A \$ 0 \$ 0 TOTAL GOVERNOR'S OFFICE OF HIGHWAY SAFETY	, a loose believe end	φ		φ	13,900	φ	
MOTORCYCLE SAFETY FUND Reversion of Motorcycle Safety Fund per ARS 28-2010A \$ 0 \$ 0 TOTAL GOVERNOR'S OFFICE OF HIGHWAY SAFETY	GOVERNOR'S OFFICE OF HIGHWAY SAFETY						
Reversion of Motorcycle Safety Fund per ARS 28-2010A \$ 0 \$ 0 TOTAL GOVERNOR'S OFFICE OF HIGHWAY SAFETY							
TOTAL GOVERNOR'S OFFICE OF HIGHWAY SAFETY		\$	0	\$	0	\$	0
				<u> </u>		*	
MOTORCYCLE SAFETY FUND \$ 0 \$ 0							
	MOTORCYCLE SAFETY FUND	\$	0	\$	0	\$	0

API RE	SUPPLEMENTAL APPROPRIATIONS, MID-YEAR REVERSIONS AND ADJUSTMENTS		NET APPROPRIATIONS		EXPENDITURES		LAPSED ROPRIATION UTHORITY	JUNE 30, 2005 CONTINUING APPROPRIATION AUTHORITY		
\$	12,400 0 0 0 0 0 0 0 0 356	\$	646,700 260,698 1,426 7,136 43,123 122,110 463 356	\$	608,971 0 0 7,136 0 122,110 0 356	\$	37,729 0 0 0 0 0 0 0	\$	0 260,698 1,426 0 43,123 0 463 0	
\$	12,756	<u>\$</u>	1,082,012	\$	738,573	\$	37,729	\$	305,710	
\$	0	\$	574,100	\$	569,942	\$	4,158	\$	0	
\$	0	\$	574,100	\$	569,942	\$	4,158	\$	0	
\$	0_	\$	400,000	\$	400,000	\$	0	\$	0	
\$	0	\$	400,000	\$	400,000	\$	0	\$	0	
\$	50,000	\$	50,000 50,000	\$	49,707 49,984	\$	0	\$	293 16	
\$	50,000	\$	100,000	\$	99,691	\$	0	\$	309	
\$	0	\$	13,900	\$	13,900	\$	0	\$	0	
\$	0	\$	13,900	\$	13,900	\$	0	\$	0	
\$	43,028	\$	43,028	\$	43,028	\$	0	\$	0	
\$	43,028	\$	43,028	\$	43,028	\$	0	\$	0	

	_	JULY 1, 2004 CONTINUING APPROPRIATION AUTHORITY	API	GENERAL PROPRIATIONS		AL OUTLAY
ATTORNEY GENERAL			<u>-</u>			
VICTIMS' RIGHTS FUND	ď	0	œ	2 100 100	c	0
Victims' Rights Implementation Fund Victims' Rights/Non Revert HB2427	\$	0 303,770	\$	3,189,100 0	\$	0
Administrative Adjustments		0		0		0
•				_		
TOTAL ATTORNEY GENERAL						
VICTIMS' RIGHTS FUND	\$	303,770	\$	3,189,100	\$	0
ATTORNEY CENERAL						
ATTORNEY GENERAL CONSUMER FRAUD REVOLVING FUND						
Operating Lump Sum Appropriation	\$	0	\$	2,870,800	\$	0
Administrative Adjustments	•	0	•	0	•	0
•						
TOTAL ATTORNEY GENERAL CONSUMER FRAUD REVOLVING FUND			•			
CONSUMER FRAUD REVOLVING FUND	\$	0	\$	2,870,800	\$	0
ATTORNEY CENERAL						
ATTORNEY GENERAL ANTITRUST ENFORCEMENT REVOLVING FUND						
Operating Lump Sum Appropriation	\$	0	\$	299,800	\$	0
Administrative Adjustments		0	·	0	,	0
TOTAL 4-TODAYEV 05-1-5-1						
TOTAL ATTORNEY GENERAL ANTITRUST ENFORCEMENT REVOLVING FUND	•	0	•	000 000	•	0
ANTITIOST ENI ORCEMENT REVOLVINGTOND	\$	0	\$	299,800	\$	0
ATTORNEY GENERAL						
COLLECTION ENFORCEMENT REVOLVING FUND						
Operating Lump Sum Appropriation	\$	0	\$	4,003,800	\$	0
Administrative Adjustments		0		0		0
TOTAL ATTORNEY OFNERAL						
TOTAL ATTORNEY GENERAL COLLECTION ENFORCEMENT REVOLVING FUND	\$	0	\$	4,003,800	\$	0
OCCUPATION ENTO STOCKMENT NEVOLVINO FOND	φ	<u> </u>	φ	4,003,800	Φ	0
DEPARTMENT OF COMMERCE						
CEDC FUND						
Operating Lump Sum Appropriation	\$	0	\$	619,900	\$	0
Williams Gateway Airport Authority		4,000,000		0		0
Arizona Sonora Economic Development Study		10,000		0		0
Lottery 1989 Advertising and Promotion		5,001 0		0 659,200		0
Economic Development Matching Funds		0		104,000		0
International Trade Offices		0		966,800		0
Main Street		0		130,000		0
Minority and Women Owned Business		0		104,500		0
National Law Center/Free Trade		0		200,000		0
REDI Matching Grants		0		45,000 103,700		0
Small Business Advocate Administrative Adjustments		0		103,700 0		0
	-	<u> </u>				
TOTAL DEPARTMENT OF COMMERCE						
CEDC FUND	\$	4,015,001	\$	2,933,100	\$	0

APPR N REVE	SUPPLEMENTAL APPROPRIATIONS, MID-YEAR REVERSIONS AND ADJUSTMENTS APPROPRIATION			EX	(PENDITURES	LAPSED PROPRIATION LUTHORITY	C APF	JNE 30, 2005 ONTINUING PROPRIATION AUTHORITY
\$	10,200 0 164	\$	3,199,300 303,770 164	\$	2,704,414 81,320 164	\$ 494,886 0 0	\$	0 222,450 0
\$	10,364	\$	3,503,234	\$	2,785,898	\$ 494,886	\$	222,450
\$	35,700 1,315	\$	2,906,500 1,315	\$	2,605,070 1,315	\$ 301,430 0	\$	0
\$	37,015	\$	2,907,815	\$	2,606,385	\$ 301,430	\$	0
\$	10,200 151	\$	310,000 151	\$	218,479 151	\$ 91,521 0	\$	0
\$	10,351	\$	310,151	\$	218,630	\$ 91,521	\$	0
\$	67,000 47,010	\$	4,070,800 47,010	\$	3,605,607 47,010	\$ 465,193 0	\$	0
\$	114,010	\$	4,117,810	\$	3,652,617	\$ 465,193	\$	0
\$	5,700 0 0 0 0 0 0 0 3,500 0 3,500 52,278	\$	625,600 4,000,000 10,000 5,001 659,200 104,000 966,800 130,000 108,000 200,000 45,000 107,200 52,278	\$	595,475 0 0 0 608,476 103,753 942,739 123,234 100,448 200,000 44,514 103,439 52,278	\$ 30,125 0 0 0 50,724 247 24,061 6,766 7,552 0 486 3,761 0	\$	0 4,000,000 10,000 5,001 0 0 0 0 0 0
\$	64,978	\$	7,013,079	\$	2,874,356	\$ 123,722	\$	4,015,001

		JULY 1, 2004 CONTINUING APPROPRIATION AUTHORITY	АР	GENERAL PROPRIATIONS		AL OUTLAY PRIATIONS
DEPARTMENT OF COMMERCE	_					
LOTTERY FUND CEDC Commission	\$	0	\$	249,700	\$	0
			<u>+</u>		<u> </u>	
TOTAL DEPARTMENT OF COMMERCE LOTTERY FUND	\$	0	\$	249,700	\$	0
DEPARTMENT OF COMMERCE						
OIL OVERCHARGE FUND	•		•	4== 000		•
Oil Overcharge Administration	\$	0	\$	157,200	\$	0
TOTAL DEPARTMENT OF COMMERCE OIL OVERCHARGE FUND	\$	0	\$	157,200	\$	0
SUPREME COURT						
CORRECTIONS FUND						
Drug Study	\$	38,514	\$	0	\$	0
TOTAL SUPREME COURT						
CORRECTIONS FUND	\$	38,514	\$	0	\$	0
SUPREME COURT CONFIDENTIAL INTERMEDIARY AND PRIVATE FIDUCIARY FUND Operating Lump Sum Appropriation Confidential Intermediary FY02 - 03 Confidential Intermediary FY01 - 02 Administrative Adjustments	\$	0 297,076 52,813 0	\$	429,600 0 0 0	\$	0 0 0 0
TOTAL SUPREME COURT CONFIDENTIAL INTERMEDIARY AND PRIVATE FIDUCIARY FUND	\$	349,889	\$	429,600	\$	0
SUPREME COURT COURT APPOINTED SPECIAL ADVOCATE FUND Court Appointed Special Advocate Foster Care Review Board Model Court	\$	0 0 0	\$	2,666,700 235,700 514,300	\$	0 0 0
TOTAL SUPREME COURT COURT APPOINTED SPECIAL ADVOCATE FUND	\$	0	\$	3,416,700	\$	0
SUPREME COURT CRIMINAL JUSTICE ENHANCEMENT FUND Community Punishment Juvenile Crime Reduction Case Processing - State Aid	\$	0 0 0	\$	1,830,400 5,138,200 3,032,400	\$	0 0 0
TOTAL SUPREME COURT CRIMINAL JUSTICE ENHANCEMENT FUND	œ	0	œ	10 001 000	¢	0
CHAMBLE GOOTIGE ENGRANGEMENT I OND	Φ	0	\$	10,001,000	\$	0

SUPPLEMENTAL APPROPRIATIONS, MID-YEAR REVERSIONS AND ADJUSTMENTS		NET APPROPRIATIONS		EX	PENDITURES	LAPSED PROPRIATION AUTHORITY	JUNE 30, 2005 CONTINUING APPROPRIATION AUTHORITY		
\$	4,000	\$	253,700	\$	245,211	\$ 8,489	\$	0_	
\$	4,000	\$	253,700	\$	245,211	\$ 8,489	\$	0	
\$	2,300	\$	159,500	\$	117,443	\$ 42,057	\$	0	
\$	2,300	\$	159,500	\$	117,443	\$ 42,057	\$	0	
\$	0	\$	38,514	\$	0	\$ 0	\$	38,514	
\$	0	<u>\$</u>	38,514	\$	0	\$ 0	\$	38,514	
\$	4,000 0 0 94	\$	433,600 297,076 52,813 94	\$	116,442 121,332 52,813 94	\$ 317,158 0 0 0	\$	0 175,744 0 0	
\$	4,094	\$	783,583	\$	290,681	\$ 317,158	\$	175,744	
\$ 3	37,900 0 0	\$	2,704,600 235,700 514,300	\$	2,431,633 232,866 463,936	\$ 272,967 2,834 50,364	\$	0 0 0	
\$ 3	37,900	\$	3,454,600	\$	3,128,435	\$ 326,165	\$	0	
	0 5,800 3,400	\$	1,830,400 5,144,000 3,035,800	\$	600,000 3,167,194 1,420,039	\$ 1,230,400 1,976,806 1,615,761	\$	0 0 0	
\$	9,200	\$	10,010,200	\$	5,187,233	\$ 4,822,967	\$	0	

STATE OF ARIZONA SPECIAL REVENUE FUNDS STATEMENT OF EXPENDITURES - APPROPRIATIONS BUDGETARY (LEGAL) BASIS

FOR THE YEAR ENDED JUNE 30, 2005

	CON APPR	LY 1, 2004 NTINUING OPRIATION THORITY	API	GENERAL PROPRIATIONS		AL OUTLAY PRIATIONS
SUPREME COURT		_				
STATE AID TO THE COURTS FUND						
State Aid to the Courts	\$	0	\$	1,840,200	\$	0
Administrative Adjustments		0		0		0
TOTAL SUPREME COURT						
STATE AID TO THE COURTS FUND	\$	0	\$	1,840,200	\$	0
SUPREME COURT						
JUDICIAL COLLECTION ENHANCEMENT FUND						
Operating Lump Sum Appropriation	\$	0	\$	4,807,700	\$	0
Automation Administrative Adjustments		0 0		9,886,100 0		0 0
Administrative Adjustments						
TOTAL SUPREME COURT						
JUDICIAL COLLECTION ENHANCEMENT FUND	\$	0	\$	14,693,800	\$	0
SUPREME COURT						
DEFENSIVE DRIVING SCHOOL FUND Operating Lump Sum Appropriation	\$	0	\$	624,900	\$	0
Automation	Φ	0	φ	4,613,000	Φ	0
, 1000				.,0.0,000		
TOTAL SUPREME COURT						
DEFENSIVE DRIVING SCHOOL FUND	\$	0	\$	5,237,900	\$	0
DEPARTMENT OF REVENUE TOBACCO TAX AND HEALTH CARE FUND						
Operating Lump Sum Appropriation	\$	0	\$	440,500	\$	0
Administrative Adjustments	Ψ	0	Ψ	0	Ψ	0
TOTAL DEPARTMENT OF REVENUE TOBACCO TAX AND HEALTH CARE FUND	•		•	=	•	•
TOBACCO TAX AND REALTH CARE FUND	\$	0	\$	440,500	\$	0
DEDARTMENT OF HOUSING DEVELOPMENT						
DEPARTMENT OF HOUSING DEVELOPMENT HOUSING TRUST FUND						
Operating Lump Sum Appropriation	\$	0	\$	435,000	\$	0
TOTAL DEPARTMENT OF HOUSING DEVELOPMENT HOUSING TRUST FUND	C	0	œ.	425.000	c	0
HOOSING HOOT FOND	\$	0	\$	435,000	\$	0
DEPARTMENT OF STATE - SECRETARY OF STATE						
ELECTION SYSTEMS IMPROVEMENT FUND						
Help America Vote Act - Federal Funds	\$	0	\$	27,000,000	\$	0
TOTAL DEPARTMENT OF STATE - SECRETARY OF						
STATE ELECTION SYSTEMS IMPROVEMENT FUND	¢	0	¢	27,000,000	\$	0
ELECTION OF CIENCE IIII NOVEMENT ONE	Ψ		\$	27,000,000	φ	0
STATE TREASURER						
BUDGET STABILIZATION FUND						
General Fund Transfer 2nd Regular Session Chapter 275	\$	0	\$	8,000,000	\$	0
TOTAL OTATE TREASURES						
TOTAL STATE TREASURER BUDGET STABILIZATION FUND	c	0	¢	8 000 000	¢	0
SOS OF OTABLES (TORT OND	φ	0	\$	8,000,000	\$	0

SUPPLEMENTAL APPROPRIATIONS, MID-YEAR REVERSIONS AND ADJUSTMENTS	IS, ID NET		EX	EXPENDITURES		LAPSED PROPRIATION AUTHORITY	JUNE 30, 2005 CONTINUING APPROPRIATION AUTHORITY		
\$ 200 39,991	\$	1,840,400 39,991	\$	1,840,399 39,991	\$	1 0	\$	0	
\$ 40,191	\$	1,880,391	\$	1,880,390	\$	1	\$	0	
\$ 4,600 0 8,671	\$	4,812,300 9,886,100 8,671	\$	4,245,051 8,499,690 8,671	\$	567,249 1,386,410 0	\$	0 0 0	
\$ 13,271	\$	14,707,071	\$	12,753,412	\$	1,953,659	\$	0	
\$ 9,000 23,800	\$	633,900 4,636,800	\$	364,420 2,317,943	\$	269,480 2,318,857	\$	0	
\$ 32,800	\$	5,270,700	\$	2,682,363	\$	2,588,337	\$	0	
\$ 8,000 78	\$	448,500 78	\$	445,507 78	\$	2,993 0	\$	0 0	
\$ 8,078	\$	448,578	\$	445,585	\$	2,993	\$	0	
\$ 7,500	\$	442,500	\$	442,500	\$	0	\$	0	
\$ 7,500	\$	442,500	\$	442,500	\$	0	\$	0	
\$ 0	\$	27,000,000	\$	47,125	\$	26,952,875	\$	0	
\$ 0	\$	27,000,000	\$	47,125	\$	26,952,875	\$	0	
\$ 0	\$	8,000,000	\$	8,000,000	\$	0	\$	0	
\$ 0	\$	8,000,000	\$	8,000,000	\$	0	\$	0	

		JULY 1, 2004 CONTINUING APPROPRIATION AUTHORITY	AP	GENERAL PROPRIATIONS	PITAL OUTLAY ROPRIATIONS
DEPARTMENT OF TOURISM TOURISM FUND Media Advertising International and Domestic Marketing Administrative Adjustments	\$	4,500 18,095 0	\$	0 0 0	\$ 0 0 0
TOTAL DEPARTMENT OF TOURISM TOURISM FUND	\$	22,595	\$	0	\$ 0
TOTAL GENERAL GOVERNMENT	\$	5,214,725	\$	86,420,500	\$ 400,000
HEALTH AND WELFARE	_				
ARIZONA HEALTH CARE COST CONTAINMENT SYSTEM CHILDREN'S HEALTH INSURANCE PROGRAM FUND Children's Health Insurance Program - Parents Children's Health Insurance Program - Children Kidscare Administration Administrative Adjustments	\$	0 0 0 0	\$	23,144,600 53,401,000 6,243,000 0	\$ 0 0 0 0
TOTAL ARIZONA HEALTH CARE COST CONTAINMENT SYSTEM CHILDREN'S HEALTH INSURANCE PROGRAM FUND	\$	0	\$	82,788,600	\$ 0
ARIZONA HEALTH CARE COST CONTAINMENT SYSTEM TOBACCO PRODUCTS TAX FUND Proposition 204 - Capitation Proposition 204 - County Hold Harmless Proposition 204 - Medicare	\$	0 0 0	\$	17,192,200 4,825,600 3,811,700	\$ 0 0 0
TOTAL ARIZONA HEALTH CARE COST CONTAINMENT SYSTEM TOBACCO PRODUCTS TAX FUND	\$	0	\$	25,829,500	\$ 0
ARIZONA HEALTH CARE COST CONTAINMENT SYSTEM TOBACCO TAX AND HEALTH CARE FUND Capitation Proposition 204 - Capitation	\$	0	\$	57,991,500 20,541,100	\$ 0
TOTAL ARIZONA HEALTH CARE COST CONTAINMENT SYSTEM TOBACCO TAX AND HEALTH CARE FUND	\$	0	\$	78,532,600	\$ 0
ARIZONA HEALTH CARE COST CONTAINMENT SYSTEM COUNTY CONTRIBUTION FUND Long Term Care Program Lump Sum Appropriation	\$	0	\$	7,446,500	\$ 0
TOTAL ARIZONA HEALTH CARE COST CONTAINMENT SYSTEM COUNTY CONTRIBUTION FUND	\$	0	\$	7,446,500	\$ 0

AP RE	UPPLEMENTAL PROPRIATIONS, MID-YEAR VERSIONS AND DJUSTMENTS	PRIATIONS, -YEAR SIONS AND NET						JUNE 30, 2005 CONTINUING APPROPRIATION AUTHORITY		
\$	0 0 20,403	\$	4,500 18,095 20,403	\$	4,500 18,095 20,403	\$	0 0 0	\$	0 0 0	
\$	20,403	\$	42,998	\$	42,998	\$	0	\$	0	
\$	522,239	\$	92,557,464	\$	49,266,396	\$	38,533,340	\$	4,757,728	
\$	2,987,700 6,364,600 163,300 25,576	\$	26,132,300 59,765,600 6,406,300 25,576	\$	25,952,660 59,216,096 6,401,675 25,576	\$	179,640 549,504 4,625 0	\$	0 0 0 0	
\$	9,541,176	\$	92,329,776	\$	91,596,007	\$	733,769	\$	0	
\$	1,370,400 0 2,300,000	\$	18,562,600 4,825,600 6,111,700	\$	18,120,031 4,825,600 5,939,994	\$	442,569 0 171,706	\$	0 0 0	
\$	3,670,400	\$	29,499,900	\$	28,885,625	\$	614,275	\$	0	
\$	2,078,300	\$	60,069,800 20,541,100	\$	60,069,800 20,541,100	\$	0	\$	0	
\$	2,078,300	\$	80,610,900	\$	80,610,900	\$	0	\$	0	
\$	0_	\$	7,446,500	\$	7,446,500	\$	0_	\$	0	
\$	0	\$	7,446,500	\$	7,446,500	\$	0	\$	0	

JULY 1, 2004

		CONTINUING APPROPRIATION AUTHORITY	AP	GENERAL PROPRIATIONS		AL OUTLAY PRIATIONS
COMMISSION FOR THE DEAF AND THE HARD OF HEARIN	IG					
TELECOMMUNICATION FUND FOR THE DEAF						
Operating Lump Sum Appropriation	\$	0	\$	5,185,500	\$	0
Interpreters for Certification and Licensure		0		0		0
TOTAL COMMISSION FOR THE DEAF AND THE HARD OF HEARING						
TELECOMMUNICATION FUND FOR THE DEAF	\$	0	\$	5,185,500	\$	0
DEPARTMENT OF ECONOMIC SECURITY						
PUBLIC ASSISTANCE COLLECTIONS						
ADM Operating Lump Sum Appropriation	\$	0	\$	130,000	\$	0
ADM Attorney General Legal Services		0		87,800		0
ADM Public Assistance Collections		0		232,500		0
Administrative Adjustments		0		0		0
TOTAL DEPARTMENT OF ECONOMIC SECURITY						
PUBLIC ASSISTANCE COLLECTIONS	\$	0	\$	450,300	\$	0
DEPARTMENT OF ECONOMIC SECURITY CHILD ABUSE PREVENTION FUND						
DCYF Child Abuse Prevention	\$	0	\$	816,300	\$	0
DCYF Children Services	Ψ	0	Ψ	750,000	Ψ	0
Administrative Adjustments		0		0		0
TOTAL DEPARTMENT OF ECONOMIC SECURITY						
CHILD ABUSE PREVENTION FUND	\$	0	\$	1,566,300	\$	0
				<u> </u>	·	
DEPARTMENT OF ECONOMIC SECURITY CHILDREN AND FAMILY SERVICES TRAINING PROGRAM FUND						
DCYF Operating Lump Sum Appropriation	\$	0	\$	209,600	\$	0
Administrative Adjustments		0		0		0
TOTAL DEPARTMENT OF ECONOMIC SECURITY CHILDREN AND FAMILY SERVICES TRAINING						
PROGRAM FUND	\$	0	\$	209,600	\$	0
	-					
DEPARTMENT OF ECONOMIC SECURITY DOMESTIC VIOLENCE SHELTER FUND						
DACS Domestic Violence Prevention	\$	0	\$	1,700,000	\$	0
TOTAL DEPARTMENT OF ECONOMIC SECURITY						
DOMESTIC VIOLENCE SHELTER FUND	\$	0	\$	1,700,000	\$	0
DEPARTMENT OF ECONOMIC SECURITY SPINAL AND HEAD INJURIES TRUST FUND						
	æ	0	\$	86,900	\$	0
ADM Operating Lump Sum Appropriation DERS Operating Lump Sum Appropriation	\$	0	Ф	483,200	Ф	0
DERS Independent Living Rehabilitation Services		0		1,707,700		0
DERS Vocational Rehabilitation Services		0		204,700		0
Administrative Adjustments		0		0		0
TOTAL DEPARTMENT OF ECONOMIC SECURITY						
SPINAL AND HEAD INJURIES TRUST FUND	\$	0	\$	2,482,500	\$	0
	<u> </u>		-	-,,000	•	

SUPPLEMENTAL APPROPRIATIONS, MID-YEAR REVERSIONS AND ADJUSTMENTS	APF	NET PROPRIATIONS	EX	PENDITURES	LAPSED PROPRIATION UTHORITY	C(APP	INE 30, 2005 ONTINUING PROPRIATION UTHORITY
\$ 16,100 750,000	\$	5,201,600 750,000	\$	4,657,291 125,753	\$ 544,309 0	\$	0 624,247
\$ 766,100	\$	5,951,600	\$	4,783,044	\$ 544,309	\$	624,247
\$ 0 2,300 5,100 51,003	\$	130,000 90,100 237,600 51,003	\$	8,524 32,737 148,844 51,003	\$ 121,476 57,363 88,756 0	\$	0 0 0 0
\$ 58,403	\$	508,703	\$	241,108	\$ 267,595	\$	0
\$ 1,200 0 355,476	\$	817,500 750,000 355,476	\$	593,765 0 355,476	\$ 223,735 750,000 0	\$	0 0 0
\$ 356,676	\$	1,922,976	\$	949,241	\$ 973,735	\$	0
\$ 0 32,138	\$	209,600 32,138	\$	51,143 32,138	\$ 158,457 0	\$	0
\$ 32,138	\$	241,738	\$	83,281	\$ 158,457	\$	0
\$ 0	\$	1,700,000	\$	1,571,000	\$ 129,000	\$	0_
\$ 0	\$	1,700,000	\$	1,571,000	\$ 129,000	\$	0
\$ 0 9,200 0 0 0 170,122	\$	86,900 492,400 1,707,700 204,700 170,122	\$	86,900 318,082 1,600,814 172,048 170,122	\$ 0 174,318 106,886 32,652 0	\$	0 0 0 0
\$ 179,322	\$	2,661,822	\$	2,347,966	\$ 313,856	\$	0

JULY 1, 2004

	<u>-</u>	CONTINUING APPROPRIATION AUTHORITY	A	GENERAL PPROPRIATIONS		TAL OUTLAY OPRIATIONS
DEPARTMENT OF ECONOMIC SECURITY SPECIAL ADMINISTRATION FUND DEPS Operating Lymp Sym Appropriation	¢	0	¢	95.000	œ	0
DERS Operating Lump Sum Appropriation	\$	0	\$	85,000	\$	0
ADM Operating Lump Sum Appropriation DERS Jobs		0		548,600 1,500,000		0
		0		1,500,000		0
Administrative Adjustments		<u> </u>		<u> </u>	-	0
TOTAL DEPARTMENT OF ECONOMIC SECURITY SPECIAL ADMINISTRATION FUND	\$	0	\$	2,133,600	\$	0
DEPARTMENT OF ECONOMIC SECURITY UTILITY ASSISTANCE FUND						
DACS Community and Emergency Services Administrative Adjustments	\$	0	\$	500,000 0	\$	0
TOTAL DEPARTMENT OF ECONOMIC SECURITY						
UTILITY ASSISTANCE FUND	\$	0	\$	500,000	\$	0
DEPARTMENT OF ENVIRONMENTAL QUALITY AIR QUALITY FUND						
Operating Lump Sum Appropriation	\$	0	\$	500,000	\$	0
Department of Administration Travel Reduction Transfer		0		0		0
Air Quality Program		0		5,085,300		0
Fuel Formulation		0		0		0
General Fund Transfer 1st Regular Session Chapter 263		0		0		0
General Fund Transfer 2nd Regular Session Chapter 275		0		3,000,000		0
Pima County Air Quality Program		0		165,000		0
Air Quality Program - Continuing FY02 - 03		182,451		0		0
Air Quality Program - Continuing FY01 - 02		214,052		0		0
Emissions Cap & Trading Program FY02 - 03		266,582		0		0
Emissions Cap & Trading Program FY01 - 02		70,576		0		0
Roadside Diesel Emissions Testing Program FY02 - 03 Roadside Diesel Emissions Testing Program FY01 - 02		200,000 200,000		0		0
Visibility Index Development FY02 - 03		121,124		0		0
Visibility Index Development FY01 - 02		80,589		0		0
Political Subdivisions Assistance FY01 - 02		18,500		0		0
Administrative Adjustments		0		0		0
TOTAL DEPARTMENT OF ENVIRONMENTAL QUALITY						
AIR QUALITY FUND	\$	1,353,874	\$	8,750,300	\$	0
DEPARTMENT OF ENVIRONMENTAL QUALITY RECYCLING FUND						
Solid Waste Program	\$	0	\$	2,095,500	\$	0
Administrative Adjustments	_	0		0		0
TOTAL DEPARTMENT OF ENVIRONMENTAL QUALITY						
RECYCLING FUND	\$	0	\$	2,095,500	\$	0

SUPPLEMENTAL APPROPRIATIONS, MID-YEAR REVERSIONS AND ADJUSTMENTS		AP	NET APPROPRIATIONS		(PENDITURES	LAPSED PROPRIATION AUTHORITY	JUNE 30, 2005 CONTINUING APPROPRIATION AUTHORITY		
\$	0 8,600 0 1,137,319	\$	85,000 557,200 1,500,000 1,137,319	\$	3,224 0 192,738 1,137,319	\$ 81,776 557,200 1,307,262 0	\$	0 0 0 0	
\$	1,145,919	\$	3,279,519	\$	1,333,281	\$ 1,946,238	\$	0	
\$	0 134,115	\$	500,000 134,115	\$	287,527 134,115	\$ 212,473 0	\$	0	
\$	134,115	\$	634,115	\$	421,642	\$ 212,473	\$	0	
\$	0 400,000 34,300 135,000 11,700,000 0 0 0 0 0 0 0 0 0 0 0 0	\$	500,000 400,000 5,119,600 135,000 11,700,000 3,000,000 165,000 182,451 214,052 266,582 70,576 200,000 200,000 121,124 80,589 18,500 419,331	\$	445,843 400,000 3,593,473 122,728 11,700,000 3,000,000 165,000 0 28,017 0 0 0 111,025 0 0 419,331	\$ 54,157 0 1,526,127 0 0 0 0 0 0 0 0 0 0 0	\$	0 0 0 12,272 0 0 0 182,451 186,035 266,582 70,576 200,000 200,000 10,099 80,589 18,500 0	
\$	12,688,631	\$	22,792,805	\$	19,985,417	\$ 1,580,284	\$	1,227,104	
\$	9,700 165,731	\$	2,105,200 165,731	\$	963,870 165,731	\$ 1,141,330 0	\$	0	
\$	175,431	\$	2,270,931	\$	1,129,601	\$ 1,141,330	\$	0	

		JULY 1, 2004 CONTINUING APPROPRIATION AUTHORITY	AI	GENERAL PPROPRIATIONS		L OUTLAY
DEPARTMENT OF ENVIRONMENTAL QUALITY						
SOLID WASTE FEE FUND	•	•	•	4 000 500	•	•
Solid Waste Program Waste Tire Program	\$	0	\$	1,096,500 206,600	\$	0
Administrative Adjustments		0		200,000		0
, id-miles at 10 / id-justino id-	-	<u> </u>				
TOTAL DEPARTMENT OF ENVIRONMENTAL QUALITY						
SOLID WASTE FEE FUND	\$	0	\$	1,303,100	\$	0
DEPARTMENT OF ENVIRONMENTAL QUALITY						
EMISSIONS INSPECTION FUND						
Emissions Control Contractor Payment	\$	0	\$	31,739,600	\$	0
Emissions Control Program - Administration		0		3,974,000		0
Administrative Adjustments		0		0		0
TOTAL DEPARTMENT OF ENVIRONMENTAL QUALITY						
EMISSIONS INSPECTION FUND	\$	0	\$	35,713,600	\$	0
DEPARTMENT OF ENVIRONMENTAL QUALITY						
HAZARDOUS WASTE MANAGEMENT FUND	•	•	•	704.000	•	•
Hazardous Waste Program Hazardous Waste Reserve FY95 - 96	\$	0	\$	701,800	\$	0
Hazardous Waste Reserve FY94 - 95		29,273 64,000		0		0
Tideat data vidata ricost va i i a i		01,000				
TOTAL DEPARTMENT OF ENVIRONMENTAL QUALITY						
HAZARDOUS WASTE MANAGEMENT FUND	\$	93,273	\$	701,800	\$	0
DEPARTMENT OF ENVIRONMENTAL QUALITY						
USED OIL FUND						
Solid Waste Program	\$	0	\$	131,400	\$	0
TOTAL DEPARTMENT OF ENVIRONMENTAL QUALITY USED OIL FUND	\$	0	\$	131,400	\$	0
00_2 0.2 : 0.12	Ψ		Ψ	131,400	Ψ	
DEPARTMENT OF ENVIRONMENTAL QUALITY						
UNDERGROUND STORAGE TANK REVOLVING FUND						
Underground Storage Tank Program	\$	0	\$	22,000	\$	0
Underground Storage Tank Policy Comm FY00 - 01		1		0		0
Underground Storage Tank Policy Comm FY99 - 00 Underground Storage Tank Technical Appeals FY00 - 01		18,857		0		0
Administrative Adjustments		7,500 0		0		0
7 diffinition and 7 digotherite						
TOTAL DEPARTMENT OF ENVIRONMENTAL QUALITY						
UNDERGROUND STORAGE TANK REVOLVING FUND	\$	26,358	\$	22,000	\$	0
DEPARTMENT OF ENVIRONMENTAL QUALITY						
WATER QUALITY FEE FUND						
Water Quality Program	\$	0	\$	3,752,500	\$	0
TOTAL DEPARTMENT OF ENVIRONMENTAL QUALITY						
WATER QUALITY FEE FUND	\$	0	\$	3,752,500	\$	0
				<u> </u>		

API RE	UPPLEMENTAL PROPRIATIONS, MID-YEAR VERSIONS AND NET DJUSTMENTS APPROPRIATIONS		E)	(PENDITURES	LAPSED PROPRIATION AUTHORITY	JUNE 30, 2005 CONTINUING APPROPRIATION AUTHORITY		
\$	18,200 0 561	\$	1,114,700 206,600 561	\$	730,768 39,457 561	\$ 383,932 167,143 0	\$	0 0 0
\$	18,761	\$	1,321,861	\$	770,786	\$ 551,075	\$	0
\$	0 44,900 14,669	\$	31,739,600 4,018,900 14,669	\$	29,622,038 2,263,153 14,669	\$ 2,117,562 1,755,747 0	\$	0 0 0
\$	59,569	\$	35,773,169	\$	31,899,860	\$ 3,873,309	\$	0
\$	13,200 0 0	\$	715,000 29,273 64,000	\$	33,135 0 0	\$ 681,865 0 0	\$	0 29,273 64,000
\$	13,200	\$	808,273	\$	33,135	\$ 681,865	\$	93,273
\$	1,100	\$	132,500	\$	693	\$ 131,807	\$	0
\$	1,100	\$	132,500	\$	693	\$ 131,807	\$	0
\$	0 0 0 0 262	\$	22,000 1 18,857 7,500 262	\$	4,598 0 0 0 262	\$ 17,402 0 0 0 0	\$	0 1 18,857 7,500 0
\$	262	\$	48,620	\$	4,860	\$ 17,402	\$	26,358
\$	34,000	\$	3,786,500	\$	1,863,214	\$ 1,923,286	\$	0
\$	34,000	\$	3,786,500	\$	1,863,214	\$ 1,923,286	\$	0

STATE OF ARIZONA SPECIAL REVENUE FUNDS JT OF EXPENDITURES - APPROPR

STATEMENT OF EXPENDITURES - APPROPRIATIONS BUDGETARY (LEGAL) BASIS FOR THE YEAR ENDED JUNE 30, 2005

		JULY 1, 2004 CONTINUING APPROPRIATION AUTHORITY	AP	GENERAL PROPRIATIONS	CAPITAL OUTLAY APPROPRIATIONS	
DEPARTMENT OF ENVIRONMENTAL QUALITY	•					
PERMIT ADMINISTRATION FUND Air Permits Administration Program Administrative Adjustments	\$	0	\$	5,416,500 0	\$	0
Administrative Adjustments		<u> </u>				
TOTAL DEPARTMENT OF ENVIRONMENTAL QUALITY PERMIT ADMINISTRATION FUND	\$	0	\$	5,416,500	\$	0
DEPARTMENT OF ENVIRONMENTAL QUALITY INDIRECT COST FUND						
Operating Lump Sum Appropriation Administrative Adjustments	\$	0	\$	11,724,500 0	\$	0
TOTAL DEPARTMENT OF ENVIRONMENTAL QUALITY INDIRECT COST FUND	\$	0	\$	11,724,500	\$	0
DEPARTMENT OF HEALTH SERVICES EMERGENCY MEDICAL SERVICES OPERATING FUND ADMINISTRATION						
Operating Lump Sum Appropriation	\$	0	\$	176,600	\$	0
Attorney General Legal Services		0		50,000		0
General Fund Transfer 2nd Regular Session Chapter 275		0		500,000		0
PUBLIC HEALTH SERVICES Emergency Medical Services		0		2,929,800		0
Scorpion Antivenom		0		150,000		0
Trauma Advisory Board		0		251,700		0
Statewide Emergency Medical Trauma System		0		0		0
Rural Medical Services FY01 - 02		71,377		0		0
Central Medical Direction - EMS FY00 - 01 Automated External Defibrillators FY02 - 03		100,000 0		0		0
Automated External Defibrillators FY01 - 02		0		0		0
COMMUNITY AND FAMILY HEALTH SERVICES						
High Risk Perinatal Services		0		450,000		0
Administrative Adjustments		0		0		0
TOTAL DEPARTMENT OF HEALTH SERVICES EMERGENCY MEDICAL SERVICES OPERATING FUND	\$	171,377	\$	4,508,100	\$	0
DEPARTMENT OF HEALTH SERVICES CHILD FATALITY REVIEW FUND						
Child Fatality Review Team	\$	0	\$	100,000	\$	0
Administrative Adjustments		0		0		0
TOTAL DEPARTMENT OF HEALTH SERVICES CHILD FATALITY REVIEW FUND	\$	0	\$	100,000	\$	0
						_
DEPARTMENT OF HEALTH SERVICES						
NEWBORN SCREENING PROGRAM FUND Newborn Screening Fund - Indirect Costs	\$	0	\$	478,600	\$	0
Newborn Screening Program	Ψ	0	Ψ	3,244,800	Ψ	0
Relief Bill		0		0		0
Administrative Adjustments		0		0		0
TOTAL DEPARTMENT OF HEALTH SERVICES	_	-	•	0.700.406	•	•
NEWBORN SCREENING PROGRAM FUND	\$	0	\$	3,723,400	\$	0

SUPPLEMENTAL APPROPRIATIONS, MID-YEAR REVERSIONS AND ADJUSTMENTS		AP	NET PROPRIATIONS	EX	(PENDITURES	LAPSED PROPRIATION AUTHORITY	JUNE 30, 2005 CONTINUING APPROPRIATION AUTHORITY		
\$	70,600 35,582	\$	5,487,100 35,582	\$	4,861,973 35,582	\$ 625,127 0	\$	0	
\$	106,182	\$	5,522,682	\$	4,897,555	\$ 625,127	\$	0	
\$	128,200 141,515	\$	11,852,700 141,515	\$	1,942,737 141,515	\$ 9,909,963	\$	0	
\$	269,715	\$	11,994,215	\$	2,084,252	\$ 9,909,963	\$	0	
\$	0 0 0	\$	176,600 50,000 500,000	\$	159,500 50,000 500,000	\$ 17,100 0 0	\$	0 0 0	
	40,200 0 3,500 100,000 0 0 50,000 50,000		2,970,000 150,000 255,200 100,000 71,377 100,000 50,000		2,664,476 78,930 125,714 0 0 100,000 50,000 50,000	305,524 71,070 129,486 0 0 0		0 0 100,000 71,377 0 0	
	0 187,796		450,000 187,796		379,708 187,796	70,292 0		0	
\$	431,496	\$	5,110,973	\$	4,346,124	\$ 593,472	\$	171,377	
\$	0 14,542	\$	100,000 14,542	\$	97,388 14,542	\$ 2,612	\$	0	
\$	14,542	\$	114,542	\$	111,930	\$ 2,612	\$	0	
\$	0 13,200 4,134 28,749	\$	478,600 3,258,000 4,134 28,749	\$	0 2,938,618 4,134 28,749	\$ 478,600 319,382 0	\$	0 0 0 0	
\$	46,083	\$	3,769,483	\$	2,971,501	\$ 797,982	\$	0	

	JULY 1, 2004 CONTINUING APPROPRIATION AUTHORITY	AP	GENERAL PROPRIATIONS	TAL OUTLAY OPRIATIONS
DEPARTMENT OF HEALTH SERVICES POISON CONTROL FUND County Poison Control Center Poison Control Center Funding University of Arizona Poison Control Center University of Arizona Poison Center	\$ 0 0 0 0	\$	0 800,000 0 1,050,000	\$ 0 0 0 0
Administrative Adjustments TOTAL DEPARTMENT OF HEALTH SERVICES POISON CONTROL FUND	\$ 0	\$	1,850,000	\$ 0
DEPARTMENT OF HEALTH SERVICES SUBSTANCE ABUSE SERVICES FUND Substance Abuse - Non-Title XIX TOTAL DEPARTMENT OF HEALTH SERVICES	\$ 0	\$	2,500,000	\$ 0
SUBSTANCE ABUSE SERVICES FUND DEPARTMENT OF HEALTH SERVICES MEDICALLY NEEDY AND MEDICALLY INDIGENT FUND Mental Health Research Institute Grant	\$ 1,484,318	\$	2,500,000	\$ 0
TOTAL DEPARTMENT OF HEALTH SERVICES MEDICALLY NEEDY AND MEDICALLY INDIGENT FUND DEPARTMENT OF HEALTH SERVICES	\$ 1,484,318	\$	0	\$ 0
NURSING CARE INSTITUTION RESIDENT PROTECTION REVOLVING FUND Assurance and Licensure Nursing Care Institution Incentive Grant	\$ 0	\$	38,000 600,000	\$ 0 0
TOTAL DEPARTMENT OF HEALTH SERVICES NURSING CARE INSTITUTION RESIDENT PROTECTION REVOLVING FUND	\$ 0	\$	638,000	\$ 0
TOTAL DEPARTMENT OF HEALTH SERVICES TOBACCO TAX AND HEALTH CARE FUND Seriously Mentally III State Match for Title XIX	\$ 0	\$	29,424,800	\$ 0_
TOTAL DEPARTMENT OF HEALTH SERVICES TOBACCO TAX AND HEALTH CARE FUND DEPARTMENT OF HEALTH SERVICES	\$ 0	\$	29,424,800	\$ 0
HEALTH RESEARCH FUND Alzheimer Disease Research TOTAL DEPARTMENT OF HEALTH SERVICES	\$ 0_	\$	1,000,000	\$ 0_
HEALTH RESEARCH FUND	\$ 0	\$	1,000,000	\$ 0

APP REV	PPLEMENTAL ROPRIATIONS, MID-YEAR ERSIONS AND JUSTMENTS	API	NET PROPRIATIONS	EX	PENDITURES	LAPSED PROPRIATION UTHORITY	C: APF	INE 30, 2005 ONTINUING PROPRIATION UTHORITY
\$	125,000 0 225,000 0 462,500	\$	125,000 800,000 225,000 1,050,000 462,500	\$	93,750 600,000 168,750 787,500 462,500	\$ 0 200,000 0 262,500 0	\$	31,250 0 56,250 0
\$	812,500	<u>\$</u>	2,662,500	\$	2,112,500	\$ 462,500	\$	87,500
\$	0	\$	2,500,000	\$	2,500,000	\$ 0	\$	0
\$	0	\$	2,500,000	\$	2,500,000	\$ 0	\$	0
\$	0	\$	1,484,318	\$	845,542	\$ 0	\$	638,776
\$	0	\$	1,484,318	\$	845,542	\$ 0	\$	638,776
\$	0	\$	38,000 600,000	\$	24,485 471,526	\$ 13,515 128,474	\$	0
\$	0	\$	638,000	\$	496,011	\$ 141,989	\$	0
\$	0	\$	29,424,800	\$	29,424,800	\$ 0	\$	0
\$	0	\$	29,424,800	\$	29,424,800	\$ 0	\$	0
\$	0	\$	1,000,000	\$	1,000,000	\$ 0	\$	0
\$	0	\$	1,000,000	\$	1,000,000	\$ 0	\$	0

JULY 1, 2004

		CONTINUING APPROPRIATION AUTHORITY	AF	GENERAL PPROPRIATIONS	AL OUTLAY
DEPARTMENT OF HEALTH SERVICES ENVIRONMENTAL LABORATORY LICENSURE REVOLVING FUND	•				
Laboratory Services Administrative Adjustments	\$	0	\$	829,200 0	\$ 0
TOTAL DEPARTMENT OF HEALTH SERVICES ENVIRONMENTAL LABORATORY LICENSURE					
REVOLVING FUND	\$	0	\$	829,200	\$ 0
DEPARTMENT OF HEALTH SERVICES ARIZONA MEDICAL BOARD FUND					
Loan Repayment Services Administrative Adjustments	\$	0 0	\$	100,000 0	\$ 0 0
TOTAL DEPARTMENT OF HEALTH SERVICES ARIZONA MEDICAL BOARD FUND	\$	0	\$	100,000	\$ 0
DEPARTMENT OF HEALTH SERVICES					
INTERAGENCY SERVICE AGREEMENT FUND ADMINISTRATION					
Operating Lump Sum Appropriation Assurance and Licensure FAMILY HEALTH	\$	0	\$	1,910,500 772,200	\$ 0
AHCCCS - Children's Rehabilitative Services Medicaid Special Exemption Payments		0 0		28,897,200 631,700	0 0
BEHAVIORAL HEALTH Operating Lump Sum Appropriation		0		4,263,200	0
Proposition 204 - Administration Title XIX Match		0		4,129,400	0
Children's Behavioral Health State Match for Title XIX		0		139,169,100	0
CBH State Match Title XIX Supplemental		0		0	0
Proposition 204 - CBH Title XIX Match		0		2,037,400	0
Seriously Mentally III State Match for Title XIX Proposition 204 - SMI Title XIX Match		0		88,043,100	0
Mental Health and Substance Abuse State Match Title XIX		0		118,912,600 46,893,800	0 0
SMI/MH/SA Title XIX Proposition 201		0		40,093,000	0
Medicaid Special Exemption Payments		0		0	0
Proposition 204 - MH/SA Title XIX Match		0		52,992,800	0
Medicaid Special Exemption Payments		0		8,669,300	0
Arnold v. Sarn		0		10,338,700	 0
TOTAL DEPARTMENT OF HEALTH SERVICES					
INTERAGENCY SERVICE AGREEMENT FUND	\$	0	\$	507,661,000	\$ 0
DEPARTMENT OF HEALTH SERVICES HEARING AND SPEECH PROFESSIONALS FUND					
Hearing and Speech Professionals	\$	0	\$	0	\$ 0
TOTAL DEPARTMENT OF HEALTH SERVICES HEARING AND SPEECH PROFESSIONALS FUND	\$	0	\$	0	\$ 0

AP RE	UPPLEMENTAL PROPRIATIONS, MID-YEAR VERSIONS AND	AI	NET PPROPRIATIONS	EXF	PENDITURES	A	LAPSED PPROPRIATION AUTHORITY	CC APPI	NE 30, 2005 INTINUING ROPRIATION JTHORITY
\$	16,100 28,588	\$	845,300 28,588	\$	823,349 28,588	\$	21,951 0	\$	0 0
\$	44,688	\$	873,888	\$	851,937	\$	21,951	\$	0
\$	0	\$	100,000	\$	62,617	\$	37,383	\$	0
	24,212		24,212		24,212		0		0
\$	24,212	\$	124,212	\$	86,829	\$	37,383	\$	0
\$	0 0	\$	1,910,500 772,200	\$	0 0	\$	1,910,500 772,200	\$	0 0
	0		28,897,200		0		28,897,200		0
	0		631,700		0		631,700		0
	0		4,263,200		0		4,263,200		0
	0		4,129,400		0		4,129,400		0
	0		139,169,100		0		139,169,100		0
	32,735,100		32,735,100		0		32,735,100		0
	0		2,037,400		0		2,037,400		0
	0		88,043,100		0		88,043,100		0
	0		118,912,600		0		118,912,600		0
	0		46,893,800		0		46,893,800		0
	34,138,800 1,117,800		34,138,800 1,117,800		0		34,138,800 1,117,800		0
	1,117,800		52,992,800		0		52,992,800		0 0
	0		8,669,300		0		8,669,300		0
	0		10,338,700		0		10,338,700		0
\$	67,991,700	\$	575,652,700	\$	0	\$	575,652,700	\$	0
*	2.,007,100	<u>*</u>	2. 0,002,100	<u>*</u>	<u>_</u>	<u>*</u>	0,002,100	<u>+</u>	
\$	260,000	\$	260,000	\$	114,994	\$	145,006	\$	0
\$	260,000	\$	260,000	\$	114,994	\$	145,006_	\$	0_

	Α	JULY 1, 2004 CONTINUING PPROPRIATION AUTHORITY	AP	GENERAL PROPRIATIONS	AL OUTLAY
DEPARTMENT OF VETERANS' SERVICES STATE VETERANS' CONSERVATORSHIP FUND Operating Lump Sum Appropriation Administrative Adjustments	\$	0	\$	613,100 0	\$ 0 0
TOTAL DEPARTMENT OF VETERANS' SERVICES STATE VETERANS' CONSERVATORSHIP FUND	\$	0	\$	613,100	\$ 0
TOTAL HEALTH AND WELFARE	\$	3,129,200	\$	831,383,800	\$ 0
INSPECTION AND REGULATION	_				
STATE BOARD OF ACCOUNTANCY BOARD OF ACCOUNTANCY FUND Operating Lump Sum Appropriation FY04 - 05 Operating Lump Sum Appropriation FY03 - 04	\$	0 471,690	\$	2,132,800 0	\$ 0 0
TOTAL STATE BOARD OF ACCOUNTANCY BOARD OF ACCOUNTANCY FUND	\$	471,690	\$	2,132,800	\$ 0
ACUPUNCTURE BOARD OF EXAMINERS ACUPUNCTURE BOARD OF EXAMINERS FUND Operating Lump Sum Appropriation FY04 - 05 Operating Lump Sum Appropriation FY03 - 04	\$	0 23,554	\$	85,000 0	\$ 0
TOTAL ACUPUNCTURE BOARD OF EXAMINERS ACUPUNCTURE BOARD OF EXAMINERS FUND	\$	23,554	\$	85,000	\$ 0
ARIZONA DEPARTMENT OF AGRICULTURE AGRICULTURE CONSULTING AND TRAINING FUND Operating Lump Sum Appropriation	\$	0	\$	64,400	\$ 0
TOTAL ARIZONA DEPARTMENT OF AGRICULTURE AGRICULTURE CONSULTING AND TRAINING FUND	\$	0	\$	64,400	\$ 0
ARIZONA DEPARTMENT OF AGRICULTURE AQUACULTURE FUND					
Operating Lump Sum Appropriation	\$	0	\$	9,200	\$ 0
TOTAL ARIZONA DEPARTMENT OF AGRICULTURE AQUACULTURE FUND	\$	0	\$	9,200	\$ 0
ARIZONA DEPARTMENT OF AGRICULTURE CITRUS, FRUIT AND VEGETABLE REVOLVING FUND Operating Lump Sum Appropriation Administrative Adjustments	\$	0	\$	1,023,300	\$ 0 0
TOTAL ARIZONA DEPARTMENT OF AGRICULTURE CITRUS, FRUIT AND VEGETABLE REVOLVING FUND	\$	0	\$	1,023,300	\$ 0

A R	SUPPLEMENTAL PPROPRIATIONS, MID-YEAR EVERSIONS AND ADJUSTMENTS	AF	NET PPROPRIATIONS	E	XPENDITURES	AI	LAPSED PPROPRIATION AUTHORITY	AP	UNE 30, 2005 CONTINUING PROPRIATION AUTHORITY
\$	12,700 161	\$	625,800 161	\$	589,723 161	\$	36,077 0	\$	0
\$	12,861	\$	625,961	\$	589,884	\$	36,077	\$	0
\$	100,967,482	\$	935,480,482	\$	328,391,020	\$	604,220,827	\$	2,868,635
\$	17,700 0	\$	2,150,500 471,690	\$	1,458,019 166,503	\$	692,481 305,187	\$	0
\$	17,700	\$	2,622,190	\$	1,624,522	\$	997,668	\$	0
\$	1,200 0	\$	86,200 23,554	\$	81,464 8,607	\$	4,736 14,947	\$	0
\$	1,200	\$	109,754	\$	90,071	\$	19,683	\$	0
\$	1,200	\$	65,600	\$	46,419	\$	19,181	\$	0
\$	1,200	\$	65,600	\$	46,419	\$	19,181	\$	0
\$	0	\$	9,200	\$	7,405	\$	1,795	\$	0_
\$	0	\$	9,200	\$	7,405	\$	1,795	\$	0
\$	24,200 73	\$	1,047,500 73	\$	798,059 73	\$	249,441 0	\$	0
\$	24,273	\$	1,047,573	\$	798,132	\$	249,441	\$	0

	А	JULY 1, 2004 CONTINUING PPROPRIATION AUTHORITY		GENERAL ROPRIATIONS		AL OUTLAY PRIATIONS
ARIZONA DEPARTMENT OF AGRICULTURE COMMERCIAL FEED FUND						
Operating Lump Sum Appropriation	\$	0	\$	407,200	\$	0
TOTAL ARIZONA DEPARTMENT OF AGRICULTURE COMMERCIAL FEED FUND	\$	0	\$	407,200	\$	0
ARIZONA DEPARTMENT OF AGRICULTURE DANGEROUS PLANTS, PESTS AND DISEASES FUND Operating Lump Sum Appropriation	\$	0_	\$	21,400	\$	0
TOTAL ARIZONA DEPARTMENT OF AGRICULTURE DANGEROUS PLANTS, PESTS AND DISEASES FUND	\$	0	\$	21,400	\$	0
ARIZONA DEPARTMENT OF AGRICULTURE						
EGG INSPECTION FUND Operating Lump Sum Appropriation Administrative Adjustments	\$	0 0	\$	642,500 0	\$	0 0
TOTAL ARIZONA DEPARTMENT OF AGRICULTURE EGG INSPECTION FUND	\$	0	\$	642,500	\$	0
ARIZONA DEPARTMENT OF AGRICULTURE						
FERTILIZER MATERIALS FUND Operating Lump Sum Appropriation Administrative Adjustments	\$	0 0	\$	259,400 0	\$	0 0
TOTAL ARIZONA DEPARTMENT OF AGRICULTURE FERTILIZER MATERIALS FUND	\$	0	\$	259,400	\$	0
ARIZONA DEPARTMENT OF AGRICULTURE						
LIVESTOCK CUSTODY FUND Operating Lump Sum Appropriation Administrative Adjustments	\$	0 0	\$	79,400 0	\$	0 0
TOTAL ARIZONA DEPARTMENT OF AGRICULTURE LIVESTOCK CUSTODY FUND	\$	0	\$	79,400	\$	0
ARIZONA DEPARTMENT OF AGRICULTURE						
ARIZONA PROTECTED NATIVE PLANT FUND Operating Lump Sum Appropriation Administrative Adjustments	\$	0 0	\$	252,900 0	\$	0 0
TOTAL ARIZONA DEPARTMENT OF AGRICULTURE ARIZONA PROTECTED NATIVE PLANT FUND	\$	0	\$	252,900	\$	0
ARIZONA DEPARTMENT OF AGRICULTURE						
PESTICIDE FUND Operating Lump Sum Appropriation Administrative Adjustments	\$	0	\$	242,300 0	\$	0 0
TOTAL ARIZONA DEPARTMENT OF AGRICULTURE PESTICIDE FUND	œ	0	¢	242 200	¢	0
I LOTIOIDE I OND	φ	0	Ф	242,300	Ф	0

SUPPLEMEI APPROPRIAT MID-YEA REVERSIONS ADJUSTME	TIONS, R S AND	APP	NET ROPRIATIONS	EXF	PENDITURES	APP	LAPSED ROPRIATION UTHORITY	CON APPR	E 30, 2005 ITINUING OPRIATION THORITY
\$	3,800	\$	411,000	\$	342,567	\$	68,433	\$	0
\$	3,800	\$	411,000	\$	342,567	\$	68,433	\$	0
\$	0	\$	21,400	\$	1,400	\$	20,000	\$	0
\$	0	\$	21,400	\$	1,400	\$	20,000	\$	0
\$ 1	3,800 51	\$	656,300 51	\$	524,818 51	\$	131,482 0	\$	0
\$ 1	3,851	\$	656,351	\$	524,869	\$	131,482	\$	0
\$	4,000 64	\$	263,400 64	\$	263,087 64	\$	313 0	\$	0
\$	4,064	\$	263,464	\$	263,151	\$	313	\$	0
\$	0 689	\$	79,400 689	\$	69,189 689	\$	10,211 0	\$	0
\$	689	\$	80,089	\$	69,878	\$	10,211	\$	0
	5,700 1,000	\$	258,600 1,000	\$	141,229 1,000	\$	117,371 0	\$	0
\$	6,700	\$	259,600	\$	142,229	\$	117,371	\$	0
\$	4,800 811	\$	247,100 811	\$	247,065 811	\$	35 0	\$	0
\$	5,611	\$	247,911	\$	247,876	\$	35	\$	0

		JULY 1, 2004 CONTINUING APPROPRIATION AUTHORITY	APF	GENERAL PROPRIATIONS		AL OUTLAY
ARIZONA DEPARTMENT OF AGRICULTURE	•				-	
SEED LAW FUND Operating Lump Sum Appropriation	\$	0	\$	51,200	\$	0
TOTAL ARIZONA DEPARTMENT OF AGRICULTURE SEED LAW FUND	\$	0	\$	51,200	\$	0
ARIZONA DEPARTMENT OF AGRICULTURE WINE COMMISSION FUND Wine Promotion	\$	54,858	\$	0_	<u>\$</u>	0
TOTAL ARIZONA DEPARTMENT OF AGRICULTURE WINE COMMISSION FUND	\$	54,858	\$	0	\$	0
STATE BOARD OF APPRAISAL BOARD OF APPRAISAL FUND Operating Lump Sum Appropriation FY04 - 05 Operating Lump Sum Appropriation FY03 - 04	\$	0 37,516	\$	485,700 0	\$	0
TOTAL STATE BOARD OF APPRAISAL BOARD OF APPRAISAL FUND	\$	37,516	\$	485,700	\$	0
BOARD OF BARBERS BOARD OF BARBERS FUND Operating Lump Sum Appropriation FY04 - 05 Operating Lump Sum Appropriation FY03 - 04	\$	0 17,939	\$	229,800	\$	0
TOTAL BOARD OF BARBERS BOARD OF BARBERS FUND	\$	17,939	\$	229,800	\$	0
BOARD OF BEHAVIORAL HEALTH EXAMINERS BOARD OF BEHAVIORAL HEALTH EXAMINERS FUND Operating Lump Sum Appropriation FY04 - 05 Operating Lump Sum Appropriation FY03 - 04	\$	0 30,271	\$	824,800 0	\$	0
TOTAL BOARD OF BEHAVIORAL HEALTH EXAMINERS BOARD OF BEHAVIORAL HEALTH EXAMINERS FUND	\$	30,271	\$	824,800	\$	0
STATE BOARD OF CHIROPRACTIC EXAMINERS BOARD OF CHIROPRACTIC EXAMINERS FUND Operating Lump Sum Appropriation FY04 - 05 Operating Lump Sum Appropriation FY03 - 04	\$	0 57,751	\$	457,800 0	\$	0
TOTAL STATE BOARD OF CHIROPRACTIC EXAMINERS BOARD OF CHIROPRACTIC EXAMINERS FUND	\$	57,751	\$	457,800	\$	0
REGISTRAR OF CONTRACTORS REGISTRAR OF CONTRACTORS FUND Operating Lump Sum Appropriation FY04 - 05 Operating Lump Sum Appropriation FY03 - 04	\$	0 497,420	\$	8,403,900 0	\$	0

APPI REV	PPLEMENTAL ROPRIATIONS, MID-YEAR ERSIONS AND JUSTMENTS	APF	NET PROPRIATIONS	EX	PENDITURES	APP	LAPSED ROPRIATION UTHORITY	CC APPI	NE 30, 2005 INTINUING ROPRIATION JTHORITY
\$	600	\$	51,800	\$	34,195	\$	17,605	\$	0
\$	600	\$	51,800	\$	34,195	\$	17,605	\$	0
\$	0	<u></u> \$	54,858	\$	0	\$	0	\$	54,858
\$	0	\$	54,858	\$	0	\$	0	\$	54,858
\$	5,500 0	\$	491,200 37,516	\$	486,278 37,509	\$	0 7	\$	4,922 0
\$	5,500	\$	528,716	\$	523,787	\$	7	\$	4,922
\$	4,600 0	\$	234,400 17,939	\$	218,697 6,563	\$	15,703 11,376	\$	0
\$	4,600	\$	252,339	\$	225,260	\$	27,079	\$	0
\$	15,600 0	\$	840,400 30,271	\$	795,540 270	\$	44,860 30,001	\$	0 0
\$	15,600	\$	870,671	\$	795,810	\$	74,861	\$	0
\$	6,400 0	\$	464,200 57,751	\$	441,328 41,912	\$	22,872 15,839	\$	0 0
\$	6,400	\$	521,951	\$	483,240	\$	38,711	\$	0
\$	160,200 0	\$	8,564,100 497,420	\$	8,492,132 495,479	\$	71,968 0	\$	0 1,941

STATE OF ARIZONA SPECIAL REVENUE FUNDS

STATEMENT OF EXPENDITURES - APPROPRIATIONS BUDGETARY (LEGAL) BASIS FOR THE YEAR ENDED JUNE 30, 2005

		JULY 1, 2004 CONTINUING APPROPRIATION AUTHORITY	AP	GENERAL PROPRIATIONS		AL OUTLAY
Incentive Pay		0		113,500		0
Office of Administrative Hearings		0		869,500		0
TOTAL REGISTRAR OF CONTRACTORS REGISTRAR OF CONTRACTORS FUND	\$	497,420	\$	9,386,900	\$	0
CORPORATION COMMISSION						
UTILITY REGULATION REVOLVING FUND Operating Lump Sum Appropriation Utility Audits, Studies, Investigations and Rate Hearing FY04 - 05	\$	0	\$	11,132,900 380,000	\$	0 0
Utility Audits, Studies, Investigations and Rate Hearing FY03 - 04 Utility Audits, Studies, Investigations and Rate Hearing FY02 - 03		380,000 380,000		0 0		0 0
Utility Audits, Studies, Investigations and Rate Hearing FY01 - 02		380,000		0		0
Utility Audits, Studies, Investigations and Rate Hearing FY00 - 01 Utility Audits, Studies, Investigations and Rate Hearing FY00 - 01		17,890 249,375		0 0		0
Administrative Adjustments		0		0		0
TOTAL CORPORATION COMMISSION						
UTILITY REGULATION REVOLVING FUND	\$	1,407,265	\$	11,512,900	\$	0
CORPORATION COMMISSION INVESTMENT MANAGEMENT REGULATORY AND ENFORCEMENT FUND						
Operating Lump Sum Appropriation	\$	0	\$	778,400	\$	0
Annual Reversion per ARS 44-3298		0		0		0
TOTAL CORPORATION COMMISSION INVESTMENT MANAGEMENT REGULATORY AND						
ENFORCEMENT FUND	\$	0	\$	778,400	\$	0
CORPORATION COMMISSION						
PUBLIC ACCESS FUND Operating Lump Sum Appropriation	\$	0	\$	2,043,500	\$	0
Annual Reversion per ARS 10-122		0		0		0
Corporations Division Staffing Costs Administrative Adjustments		0		0		0 0
•						
TOTAL CORPORATION COMMISSION PUBLIC ACCESS FUND	•	0	\$	2,043,500	\$	0
	Ψ		Ψ	2,040,000	Ψ	
CORPORATION COMMISSION SECURITY REGULATORY AND ENFORCEMENT FUND						
Operating Lump Sum Appropriation	\$	0	\$	3,444,600	\$	0
Investigation and Prosecution of Security Fraud Administrative Adjustments		165,599 0		0		0
TOTAL CORPORATION COMMISSION SECURITY REGULATORY AND ENFORCEMENT FUND	\$	165,599	\$	3,444,600	\$	0
CORPORATION COMMISSION						
PIPELINE SAFETY REVOLVING FUND						
Operating Lump Sum Appropriation	\$	0	\$	62,600	\$	0
TOTAL CORPORATION COMMISSION PIPELINE SAFETY REVOLVING FUND	\$	0	\$	62,600	\$	0
	Ψ	U	Ψ	02,000	Ψ	U

APP REV	PPLEMENTAL PROPRIATIONS, MID-YEAR PERSIONS AND DJUSTMENTS	AP	NET PROPRIATIONS	E)	(PENDITURES		LAPSED PROPRIATION AUTHORITY	API	UNE 30, 2005 CONTINUING PROPRIATION AUTHORITY
	0		113,500 869,500		113,500 869,500		0		0
-			000,000	-	000,000	-	<u> </u>		
\$	160,200	\$	10,044,520	\$	9,970,611	\$	71,968	\$	1,941
\$	153,500 0 0	\$	11,286,400 380,000 380,000	\$	11,122,355 0 0	\$	164,045 0 0	\$	0 380,000 380,000
	0 0 0 0 112,424		380,000 380,000 17,890 249,375 112,424		0 10,380 17,890 147,601 112,424		0 0 0 0		380,000 369,620 0 101,774
\$	265,924	\$	13,186,089	\$	11,410,650	\$	164,045	\$	1,611,394
\$	16,100 702,614	\$	794,500 702,614	\$	793,057 702,614	\$	1,443 0	\$	0
\$	718,714	\$	1,497,114	\$	1,495,671	\$	1,443	\$	0
\$	20,700 852,138 456,206 8,498	\$	2,064,200 852,138 456,206 8,498	\$	2,050,756 852,138 298,740 8,498	\$	13,444 0 0	\$	0 0 157,466 0
\$	1,337,542	\$	3,381,042	\$	3,210,132	\$	13,444	\$	157,466
\$	43,700 0 9,715	\$	3,488,300 165,599 9,715	\$	3,115,643 0 9,715	\$	372,657 0 0	\$	0 165,599 0
\$	53,415	\$	3,663,614	\$	3,125,358	\$	372,657	\$	165,599
\$	0_	\$	62,600	\$	54,240	\$	8,360	\$	0_
\$	0	\$	62,600	\$	54,240	\$	8,360	\$	0

	JULY 1, 2004 CONTINUING APPROPRIATION AUTHORITY	AP	GENERAL PROPRIATIONS	L OUTLAY PRIATIONS
BOARD OF COSMETOLOGY BOARD OF COSMETOLOGY FUND Operating Lump Sum Appropriation FY04 - 05 Operating Lump Sum Appropriation FY03 - 04	\$ 0 123,537	\$	1,541,000 0	\$ 0
TOTAL BOARD OF COSMETOLOGY BOARD OF COSMETOLOGY FUND	\$ 123,537	\$	1,541,000	\$ 0
STATE BOARD OF DENTAL EXAMINERS DENTAL BOARD FUND Operating Lump Sum Appropriation	\$ 0_	\$	911,400	\$ 0
TOTAL STATE BOARD OF DENTAL EXAMINERS DENTAL BOARD FUND	\$ 0	\$	911,400	\$ 0
STATE BOARD OF FUNERAL DIRECTORS AND EMBALME BOARD OF FUNERAL DIRECTORS AND EMBALMERS FUN Operating Lump Sum Appropriation FY04 - 05 Operating Lump Sum Appropriation FY03 - 04	0 9,664	\$	280,700 0	\$ 0
TOTAL STATE BOARD OF FUNERAL DIRECTORS AND EMBALMERS BOARD OF FUNERAL DIRECTORS AND EMBALMERS FUND	\$ 9,664	\$	280,700	\$ 0
DEPARTMENT OF GAMING ARIZONA BENEFIT FUND Operating Lump Sum Appropriation Problem Gambling Joint Monitoring System FY03 - 04 Administrative Adjustments	\$ 0 0 1,291,500 0	\$	8,000,000 1,512,800 0 0	\$ 0 0 0 0
TOTAL DEPARTMENT OF GAMING ARIZONA BENEFIT FUND	\$ 1,291,500	\$	9,512,800	\$ 0
DEPARTMENT OF GAMING TRIBAL STATE COMPACT FUND Operating Lump Sum Appropriation Administrative Adjustments	\$ 0	\$	1,564,300 0	\$ 0 0
TOTAL DEPARTMENT OF GAMING TRIBAL STATE COMPACT FUND	\$ 0	\$	1,564,300	\$ 0
DEPARTMENT OF GAMING LOTTERY FUND Problem Gambling	\$ 0	\$	300,000	\$ 0
TOTAL DEPARTMENT OF GAMING LOTTERY FUND	\$ 0	\$	300,000	\$ 0

APPR N REVE	PLEMENTAL COPRIATIONS, MID-YEAR ERSIONS AND JUSTMENTS	AP	NET PROPRIATIONS	EX	PENDITURES	LAPSED PROPRIATION AUTHORITY	CON APPR	E 30, 2005 NTINUING OPRIATION THORITY
\$	29,100	\$	1,570,100 123,537	\$	1,555,130 123,537	\$ 14,970 0	\$	0 0
\$	29,100	\$	1,693,637	\$	1,678,667	\$ 14,970	\$	0
\$	12,400	\$	923,800	<u></u> \$	917,666	\$ 6,134	\$	0
\$	12,400	\$	923,800	\$	917,666	\$ 6,134	\$	0
\$	4,600 0	\$	285,300 9,664	\$	264,647 7,580	\$ 20,653 2,084	\$	0 0
\$	4,600	\$	294,964	\$	272,227	\$ 22,737	\$	0
\$	0 0 0 25,773	\$	8,000,000 1,512,800 1,291,500 25,773	\$	6,749,114 1,510,488 131,149 25,773	\$ 1,250,886 2,312 1,160,351 0	\$	0 0 0
\$	25,773	\$	10,830,073	\$	8,416,524	\$ 2,413,549	\$	0
\$	30,200 654	\$	1,594,500 654	\$	1,577,386 654	\$ 17,114 0	\$	0 0
\$	30,854	\$	1,595,154	\$	1,578,040	\$ 17,114	\$	0
\$		\$	300,000	\$	299,618	\$ 382	\$	0
\$	0	\$	300,000	\$	299,618	\$ 382	\$	0

JULY 1, 2004 CONTINUING APPROPRIATION GENERAL CAPITAL OUTLAY AUTHORITY APPROPRIATIONS APPROPRIATIONS BOARD OF HOMEOPATHIC MEDICAL EXAMINERS BOARD OF HOMEOPATHIC MEDICAL EXAMINERS FUND Operating Lump Sum Appropriation FY04 - 05 \$ n 76,100 \$ 0 Operating Lump Sum Appropriation FY03 - 04 12,685 0 0 TOTAL BOARD OF HOMEOPATHIC MEDICAL **EXAMINERS** BOARD OF HOMEOPATHIC MEDICAL EXAMINERS FUND \$ 12,685 76,100 **INDUSTRIAL COMMISSION OF ARIZONA** ADMINISTRATIVE FUND Operating Lump Sum Appropriation \$ 0 \$ 16.625.600 \$ 0 General Fund Transfer 2nd Regular Session Chapter 275 0 2,000,000 0 Administrative Adjustments 0 0 0 TOTAL INDUSTRIAL COMMISSION OF ARIZONA ADMINISTRATIVE FUND 0 18,625,600 0 **BOARD OF MEDICAL EXAMINERS** BOARD OF MEDICAL EXAMINERS FUND 0 0 Operating Lump Sum Appropriation \$ \$ 4,859,100 \$ Performance Based Incentive Program 0 0 170,960 Operating Lump Sum Appropriation FY03 - 04 327,423 0 0 TOTAL BOARD OF MEDICAL EXAMINERS BOARD OF MEDICAL EXAMINERS FUND 327,423 5,030,060 0 \$ NATUROPATHIC PHYSICIANS BOARD OF MEDICAL **EXAMINERS** NATUROPATHIC PHYSICIANS BOARD OF MEDICAL EXAMINERS FUND Operating Lump Sum Appropriation FY04 - 05 \$ n \$ 388,400 0 \$ Operating Lump Sum Appropriation FY03 - 04 2,271 0 0 Inspections and Evaluation 19,600 0 0 BOARD OF MASSAGE THERAPY Operating Lump Sum Appropriation FY03 - 04 9,947 0 0 TOTAL NATUROPATHIC PHYSICIANS BOARD OF MEDICAL EXAMINERS NATUROPATHIC PHYSICIANS BOARD OF MEDICAL EXAMINERS FUND 408,000 12,218 0 STATE BOARD OF NURSING **BOARD OF NURSING FUND** Operating Lump Sum Appropriation FY04 - 05 0 2,854,200 0 \$ \$ Operating Lump Sum Appropriation FY03 - 04 146,322 0 0 TOTAL STATE BOARD OF NURSING **BOARD OF NURSING FUND** 146,322 2,854,200 0

APP REV	SUPPLEMENTAL APPROPRIATIONS, MID-YEAR REVERSIONS AND ADJUSTMENTS APPL		NET PROPRIATIONS	TIONS EXPENDITURES			LAPSED PROPRIATION UTHORITY	JUNE 30, 2005 CONTINUING APPROPRIATION AUTHORITY		
\$	1,200	\$	77,300 12,685	\$	71,383 5,877	\$	5,917 6,808	\$	0	
\$	1,200	\$	89,985	\$	77,260	\$	12,725	\$	0	
\$	324,300 0 12,233	\$	16,949,900 2,000,000 12,233	\$	16,242,419 2,000,000 12,233	\$	707,481 0 0	\$	0 0 0	
\$	336,533	\$	18,962,133	\$	18,254,652	\$	707,481	\$	0	
\$	74,500 0 0	\$	4,933,600 170,960 327,423	\$	4,719,252 106,626 67,468	\$	214,348 64,334 259,955	\$	0 0 0	
\$	74,500	\$	5,431,983	\$	4,893,346	\$	538,637	\$	0	
\$	6,900 0 0	\$	395,300 2,271 19,600 9,947	\$	366,706 1,773 19,196 9,947	\$	28,594 498 404	\$	0 0 0	
\$	6,900	\$	427,118	\$	397,622	\$	29,496	\$	0	
\$	55,500 0	\$	2,909,700 146,322	\$	2,909,629 146,322	\$	71 0	\$	0	
\$	55,500	\$	3,056,022	\$	3,055,951	\$	71	\$	0	

JULY 1, 2004 CONTINUING

		CONTINUING APPROPRIATION AUTHORITY	A	GENERAL APPROPRIATIONS		TAL OUTLAY OPRIATIONS
BOARD OF EXAMINERS OF NURSING CARE INSTITUTION ADMINISTRATORS' AND ASSISTED LIVING FACILITY MANAGERS'	•					
NURSING CARE INSTITUTION ADMINISTRATORS LICENSING AND ASSISTED LIVING FACILITY MANAGERS CERTIFICATION FUND						
Operating Lump Sum Appropriation FY04 - 05 Operating Lump Sum Appropriation FY03 - 04	\$	0 13,670	\$	364,200 0	\$	0
TOTAL NURSING CARE INSTITUTION ADMINISTRATORS' LICENSING AND ASSISTED LIVING FACILITY MANAGERS' CERTIFICATION FUND	\$	13,670	\$	364,200	\$	0
BOARD OF OCCUPATIONAL THERAPY EXAMINERS OCCUPATIONAL THERAPY FUND						
Operating Lump Sum Appropriation FY04 - 05 Operating Lump Sum Appropriation FY03 - 04	\$	0 32,072	\$	215,800 0	\$	0
TOTAL BOARD OF OCCUPATIONAL THERAPY EXAMINERS						
OCCUPATIONAL THERAPY FUND	\$	32,072	\$	215,800	\$	0
STATE BOARD OF DISPENSING OPTICIANS BOARD OF DISPENSING OPTICIANS FUND						
Operating Lump Sum Appropriation FY04 - 05 Operating Lump Sum Appropriation FY03 - 04	\$	0 20,325	\$	105,500 0	\$	0
TOTAL STATE BOARD OF DISPENSING OPTICIANS BOARD OF DISPENSING OPTICIANS FUND	\$	20,325	\$	105,500	\$	0
STATE BOARD OF OPTOMETRY						
BOARD OF OPTOMETRY FUND Operating Lump Sum Appropriation FY04 - 05 Operating Lump Sum Appropriation FY03 - 04	\$	0 7,050	\$	173,700 0	\$	0 0
TOTAL STATE BOARD OF OPTOMETRY BOARD OF OPTOMETRY FUND	\$	7,050	\$	173,700	\$	0
ARIZONA BOARD OF OSTEOPATHIC EXAMINERS BOARD						
BOARD OF OSTEOPATHIC EXAMINERS FUND Operating Lump Sum Appropriation FY04 - 05 Operating Lump Sum Appropriation FY03 - 04	\$	0 44,821	\$	489,600 0	\$	0
TOTAL ARIZONA BOARD OF OSTEOPATHIC EXAMINERS BOARD BOARD OF OSTEOPATHIC EXAMINERS FUND	\$	44,821	\$	489,600	\$	0
	<u> </u>	,	<u>*</u>		<u>*</u>	
ARIZONA STATE BOARD OF PHARMACY ARIZONA STATE BOARD OF PHARMACY FUND						
Operating Lump Sum Appropriation FY04 - 05 Operating Lump Sum Appropriation FY03 - 04	\$	88,052	\$	1,358,600 0	\$	0
TOTAL ARIZONA STATE BOARD OF PHARMACY ARIZONA STATE BOARD OF PHARMACY FUND	\$	88,052	\$	1,358,600	\$	0

APP REV	SUPPLEMENTAL APPROPRIATIONS, MID-YEAR REVERSIONS AND ADJUSTMENTS		NET APPROPRIATIONS		EXPENDITURES		LAPSED ROPRIATION UTHORITY	JUNE 30, 2005 CONTINUING APPROPRIATION AUTHORITY		
\$	5,800 0	\$	370,000 13,670	\$	332,744 303	\$	37,256 13,367	\$	0	
\$	5,800	\$	383,670	\$	333,047	\$	50,623	\$	0	
\$	3,500 0	\$	219,300 32,072	\$	176,096 1,512	\$	43,204 30,560	\$	0	
\$	3,500	\$	251,372	\$	177,608	\$	73,764	\$	0	
\$	1,200	\$	106,700 20,325	\$	84,934 481	\$	21,766 19,844	\$	0	
\$	1,200	\$	127,025	\$	85,415	\$	41,610	\$	0	
\$	2,300	\$	176,000 7,050	\$	174,509 6,999	\$	1,491 51	\$	0	
\$	2,300	\$	183,050	\$	181,508	\$	1,542	\$	0	
\$	6,900	\$	496,500 44,821	\$	476,231 35,337	\$	20,269 9,484	\$	0	
\$	6,900	\$	541,321	\$	511,568	\$	29,753	\$	0	
\$	20,200	\$	1,378,800 88,052	\$	1,323,813 87,753	\$	54,987 299	\$	0	
\$	20,200	\$	1,466,852	\$	1,411,566	\$	55,286	\$	0	

		JULY 1, 2004 CONTINUING APPROPRIATION AUTHORITY	APF	GENERAL PROPRIATIONS	AL OUTLAY
BOARD OF PHYSICAL THERAPY EXAMINERS		_	'	_	
BOARD OF PHYSICAL THERAPY FUND Operating Lump Sum Appropriation FY04 - 05 Operating Lump Sum Appropriation FY03 - 04	\$	0 12,046	\$	261,100 0	\$ 0 0
TOTAL BOARD OF PHYSICAL THERAPY EXAMINERS BOARD OF PHYSICAL THERAPY FUND	\$	12,046	\$	261,100	\$ 0
STATE BOARD OF PODIATRY EXAMINERS PODIATRY FUND					
Operating Lump Sum Appropriation FY04 - 05 Operating Lump Sum Appropriation FY03 - 04	\$	0 13,958	\$	105,800 0	\$ 0 0
TOTAL STATE BOARD OF PODIATRY EXAMINERS PODIATRY FUND	\$	13,958	\$	105,800	\$ 0
STATE BOARD FOR PRIVATE POSTSECONDARY EDUCATION					
BOARD FOR PRIVATE POSTSECONDARY EDUCATION FUND					
Operating Lump Sum Appropriation FY04 - 05 Operating Lump Sum Appropriation FY03 - 04	\$	0 10,068	\$	258,900 0	\$ 0
TOTAL STATE BOARD FOR POSTSECONDARY EDUCATION BOARD FOR PRIVATE POSTSECONDARY EDUCATION FUND	\$	10,068	\$	258,900	\$ 0
STATE BOARD OF POVOLIDI COIST EXAMINEDS					
STATE BOARD OF PSYCHOLOGIST EXAMINERS BOARD OF PSYCHOLOGIST EXAMINERS FUND					
Operating Lump Sum Appropriation FY04 - 05 Operating Lump Sum Appropriation FY03 - 04	\$	0 51,703	\$	321,500 0	\$ 0
TOTAL STATE BOARD OF PSYCHOLOGIST EXAMINERS BOARD OF PSYCHOLOGIST EXAMINERS FUND	\$	51,703	\$	321,500	\$ 0
ARIZONA DEPARTMENT OF RACING		_			
RACING ADMINISTRATION FUND					
Operating Lump Sum Appropriation	\$	0	\$	76,400	\$ 0
TOTAL ARIZONA DEPARTMENT OF RACING RACING ADMINISTRATION FUND	\$	0	\$	76,400	\$ 0
ARIZONA DEPARTMENT OF RACING					
COUNTY FAIR RACING FUND					
Operating Lump Sum Appropriation	\$	0	\$	365,100	\$ 0
TOTAL ARIZONA DEPARTMENT OF RACING COUNTY FAIR RACING FUND	\$	0	\$	365,100	\$ 0
	_				

SUPPLEMENTAL APPROPRIATIONS, MID-YEAR REVERSIONS AND ADJUSTMENTS		APP	NET ROPRIATIONS	EXI	PENDITURES	LAPSED ROPRIATION UTHORITY	JUNE 30, 2005 CONTINUING APPROPRIATION AUTHORITY		
\$	3,500	\$	264,600 12,046	\$	262,348 10,226	\$ 2,252 1,820	\$	0	
\$	3,500	\$	276,646	\$	272,574	\$ 4,072	\$	0	
\$	1,200 0	\$	107,000 13,958	\$	93,939 3,063	\$ 13,061 7,895	\$	0 3,000	
\$	1,200	\$	120,958	\$	97,002	\$ 20,956	\$	3,000	
\$	4,600 0	\$	263,500 10,068	\$	246,022 6,619	\$ 17,478 3,449	\$	0	
\$	4,600	\$	273,568	\$	252,641	\$ 20,927	\$	0	
\$	4,600 0	\$	326,100 51,703	\$	265,406 1,300	\$ 60,694 50,403	\$	0	
\$	4,600	\$	377,803	\$	266,706	\$ 111,097	\$	0	
\$	800	\$	77,200	\$	77,135	\$ 65	\$	0	
\$	800	\$	77,200	\$	77,135	\$ 65	\$	0	
\$	6,300	\$	371,400	\$	371,372	\$ 28	\$	0	
\$	6,300	\$	371,400	\$	371,372	\$ 28	\$	0	

STATE OF ARIZONA SPECIAL REVENUE FUNDS STATEMENT OF EXPENDITURES - APPROPRIATIONS BUDGETARY (LEGAL) BASIS

FOR THE YEAR ENDED JUNE 30, 2005

		JULY 1, 2004 CONTINUING APPROPRIATION AUTHORITY		GENERAL APPROPRIATIONS		ITAL OUTLAY
RADIATION REGULATORY AGENCY	-					
STATE RADIOLOGIC TECHNOLOGIST CERTIFICATION FUND						
Operating Lump Sum Appropriation	\$	0	\$	241,900	\$	0
MRTB Assistant		11,375		0		0
Administrative Adjustments		0		0		0
TOTAL RADIATION REGULATORY AGENCY STATE RADIOLOGIC TECHNOLOGIST						
CERTIFICATION FUND :	\$	11,375	\$	241,900	\$	0
RESIDENTIAL UTILITY CONSUMER OFFICE RESIDENTIAL UTILITY CONSUMER OFFICE REVOLVING FUND						
Operating Lump Sum Appropriation	\$	0	\$	1,009,400	\$	0
Professional Witnesses FY04 - 05		0		145,000		0
Professional Witnesses FY03 - 04		100,694		0		0
Professional Witnesses FY02 - 03		17,047		0		0
Professional Witnesses FY01 - 02		62,996		0		0
Professional Witnesses FY00 - 01 Professional Witnesses FY99 - 00		2,270 49,324		0		0
Professional Witnesses FY98 - 99		49,324 11,977		0		0
Professional Witnesses FY97 - 98		10,604		0		0
1 101653101101 WILLIESSES 1 197 - 90		10,004			-	
TOTAL RESIDENTIAL UTILITY CONSUMER OFFICE RESIDENTIAL UTILITY CONSUMER OFFICE REVOLVING FUND	•	054.040	•	4.454.400	•	٥
REVOLVING FOND	\$	254,912	\$	1,154,400	\$	0
BOARD OF RESPIRATORY CARE EXAMINERS						
BOARD OF RESPIRATORY CARE EXAMINERS FUND	Φ.	0	•	400,000	Φ.	0
Operating Lump Sum Appropriation Respiratory Care Examiners Appropriation	\$	0 28,224	\$	198,900 0	\$	0
Respiratory Care Examiners Appropriation		20,224		<u> </u>	-	
TOTAL BOARD OF RESPIRATORY CARE EXAMINERS						
BOARD OF RESPIRATORY CARE EXAMINERS FUND	\$	28,224	\$	198,900	\$	0
•						
STRUCTURAL PEST CONTROL BOARD COMMISSION						
STRUCTURAL PEST CONTROL BOARD COMMISSION FUND						
Operating Lump Sum Appropriation FY04 - 05	\$	0	\$	1,893,100	\$	0
Operating Lump Sum Appropriation FY03 - 04		1,480		0		0
TOTAL STRUCTURAL PEST CONTROL BOARD COMMISSION						
STRUCTURAL PEST CONTROL BOARD						
COMMISSION FUND	\$	1,480	\$	1,893,100	\$	0
STATE BOARD OF TECHNICAL REGISTRATION						
TECHNICAL REGISTRATION TECHNICAL REGISTRATION						
Operating Lump Sum Appropriation FY04 - 05	\$	0	\$	1,346,900	\$	0
Operating Lump Sum Appropriation FY03 - 04	7	57,548	7	0	7	0
· · · · · · · · · · · · · · · · · · ·		,		<u>-</u> _		
TOTAL STATE BOARD OF TECHNICAL REGISTRATION						
TECHNICAL REGISTRATION FUND	\$	57,548	\$	1,346,900	\$	0

SUPPLEMENTAL APPROPRIATIONS, MID-YEAR REVERSIONS AND ADJUSTMENTS		APF	NET PROPRIATIONS	EX	PENDITURES	LAPSED ROPRIATION UTHORITY	JUNE 30, 2005 CONTINUING APPROPRIATION AUTHORITY		
\$	5,800 0 433	\$	247,700 11,375 433	\$	228,424 0 433	\$ 19,276 0 0	\$	0 11,375 0	
\$	6,233	\$	259,508	\$	228,857	\$ 19,276	\$	11,375	
\$	13,800 0 0 0 0 0 0	\$	1,023,200 145,000 100,694 17,047 62,996 2,270 49,324 11,977 10,604	\$	984,279 7,909 60,130 7,104 30,704 0 0	\$ 38,921 0 0 0 0 0 0 0	\$	0 137,091 40,564 9,943 32,292 2,270 49,324 11,977 10,604	
\$	13,800	\$	1,423,112	\$	1,090,126	\$ 38,921	\$	294,065	
\$	4,600 0	\$	203,500 28,224	\$	189,514 2,589	\$ 13,986 25,635	\$	0	
\$	4,600	\$	231,724	\$	192,103	\$ 39,621	\$	0	
\$	38,000	\$	1,931,100 1,480	\$	1,905,651 315	\$ 25,449 1,165	\$	0	
\$	38,000	<u>\$</u>	1,932,580	\$	1,905,966	\$ 26,614	\$	0	
\$	23,100	\$	1,370,000 57,548	\$	1,255,369 34,647	\$ 114,631 22,901	\$	0	
\$	23,100	\$	1,427,548	\$	1,290,016	\$ 137,532	\$	0	

STATE OF ARIZONA SPECIAL REVENUE FUNDS STATEMENT OF EXPENDITURES - APPROPRIATIONS BUDGETARY (LEGAL) BASIS

FOR THE YEAR ENDED JUNE 30, 2005

JULY 1, 2004	

		CONTINUING APPROPRIATION AUTHORITY	AP	GENERAL PROPRIATIONS		AL OUTLAY PRIATIONS
ARIZONA STATE VETERINARY MEDICAL EXAMINING BOARD	-					
VETERINARY MEDICAL EXAMINING BOARD FUND						
Operating Lump Sum Appropriation FY04 - 05	\$	0	\$	394,300	\$	0
Operating Lump Sum Appropriation FY03 - 04		24,862		0		0
TOTAL ARIZONA STATE VETERINARY MEDICAL						
EXAMINING BOARD						
VETERINARY MEDICAL EXAMINING BOARD FUND	\$	24,862	\$	394,300	\$	0
DEPARTMENT OF WEIGHTS AND MEASURES						
AIR QUALITY FUND Oxygenated Fuel - Operating Lump Sum Appropriation	\$	0	\$	773,389	\$	0
Vapor Recovery - Operating Lump Sum Appropriation	Φ	0	φ	491,211	Φ	0
Administrative Adjustments		0		0		0
		_		_		
TOTAL DEPARTMENT OF WEIGHTS AND MEASURES AIR QUALITY FUND	¢	0	œ	1,264,600	¢	0
AIR GOALITTOND	\$		\$	1,204,000	\$	0
TOTAL INSPECTION AND REGULATION	\$	5,359,378	\$	86,192,460	\$	0
EDUCATION	_					
COMMISSION FOR POSTSECONDARY EDUCATION POSTSECONDARY EDUCATION FUND						
Operating Lump Sum Appropriation	\$	0	\$	338,000	\$	0
Arizona College and Career Guide Arizona Minority Educational Policy Analysis Center		0		21,200 150,000		0
Family College Savings Program		0		86,900		0
Leveraging Educational Assistance Partnership		0		2,143,700		0
Twelve Plus Partnership		0		119,600		0
TOTAL COMMISSION FOR POSTSECONDARY EDUCATION						
POSTSECONDARY EDUCATION FUND	\$	0	\$	2,859,400	\$	0
						
ARIZONA STATE SCHOOLS FOR THE DEAF AND THE BLI TELECOMMUNICATIONS EXCISE TAX FUND	ND					
Operating Lump Sum Appropriation - Phoenix	\$	0	\$	261,200	\$	0
Operating Lump Sum Appropriation - Administration	Ψ	0	•	671,800	•	0
Operating Lump Sum Appropriation - Tucson		0		1,040,000		0
Administrative Adjustments		0		0		0
TOTAL ARIZONA STATE SCHOOLS FOR THE DEAF AND THE BLIND						
TELECOMMUNICATIONS EXCISE TAX FUND	\$	0	\$	1,973,000	\$	0
DEPARTMENT OF EDUCATION FAILING SCHOOLS TUTORING FUND						
Failing School Tutoring Fund FY04 - 05	\$	0	\$	0	\$	0
Failing School Tutoring Fund FY03 - 04		1,495,780		0		0
TOTAL DEPARTMENT OF EDUCATION						
FAILING SCHOOLS TUTORING FUND	\$	1,495,780	\$	0	\$	0

APPRO M REVE	PLEMENTAL OPRIATIONS, ID-YEAR RSIONS AND USTMENTS	,		LAPSED APPROPRIATION AUTHORITY		JUNE 30, 2005 CONTINUING APPROPRIATION AUTHORITY		
\$	6,600 0	\$	400,900 24,862	\$ 384,169 10,418	\$	16,731 14,444	\$	0
\$	6,600	\$	425,762	\$ 394,587	\$	31,175	\$	0
\$	10,150 5,350 22,045	\$	783,539 496,561 22,045	\$ 780,600 485,570 22,045	\$	2,939 10,991 0	\$	0 0 0
\$	37,545	\$	1,302,145	\$ 1,288,215	\$	13,930	\$	0
\$	3,415,721	\$	94,967,559	\$ 85,757,058	\$	6,905,881	\$	2,304,620
\$	4,600 0 0 0 0	\$	342,600 21,200 150,000 86,900 2,143,700 119,600	\$ 335,394 13,882 32,692 18,371 1,625,117 99,664	\$	7,206 7,318 117,308 68,529 518,583 19,936	\$	0 0 0 0 0
\$	4,600	\$	2,864,000	\$ 2,125,120	\$	738,880	\$	0
\$	2,500 5,500 7,500 131,735	\$	263,700 677,300 1,047,500 131,735	\$ 177,385 430,791 658,857 131,735	\$	86,315 246,509 388,643 0	\$	0 0 0 0
\$	147,235	\$	2,120,235	\$ 1,398,768	\$	721,467	\$	0
\$	1,500,000 0	\$	1,500,000 1,495,780	\$ 120,750 102,085	\$	0 0	\$	1,379,250 1,393,695
\$	1,500,000	\$	2,995,780	\$ 222,835	\$	0	\$	2,772,945

		JULY 1, 2004 CONTINUING APPROPRIATION AUTHORITY	AP	GENERAL PROPRIATIONS	CAPITAL OUTLAY APPROPRIATIONS	
DEPARTMENT OF EDUCATION						
CERTIFICATES OF PARTICIPATION FUND						
Unorganized Territories Transportation	\$	0	\$	0	\$	0
TOTAL DEPARTMENT OF EDUCATION CERTIFICATES OF PARTICIPATION FUND	\$	0	\$	0	\$	0
DEPARTMENT OF EDUCATION						
HAYDEN-WINKELMAN FUND Hayden-Winkelman Bond Redemption	\$	0	\$	0	\$	0
nayuen-winkelman bonu Redemption	φ	<u> </u>	Φ	<u> </u>	Φ	<u> </u>
TOTAL DEPARTMENT OF EDUCATION HAYDEN-WINKELMAN FUND	\$	0	\$	0	\$	0
SCHOOL FACILITIES BOARD SCHOOL IMPROVEMENT REVENUE BOND DEBT SERVICE FUND	E					
General Fund Transfer 2nd Regular Session Chapter 275	\$	0	\$	1,756,500	\$	0
SCHOOL FACILITIES BOARD SCHOOL IMPROVEMENT REVENUE BOND DEBT SERVICE FUND	\$	0	\$	1,756,500	\$	0
BOARD OF MEDICAL STUDENT LOANS						
ARIZONA MEDICAL BOARD FUND Medical Student Loans	\$	0	\$	283,400	\$	0
TOTAL BOARD OF MEDICAL STUDENT LOANS ARIZONA MEDICAL BOARD FUND	\$	0	\$	283,400	\$	0
TOTAL EDUCATION	\$	1,495,780	\$	6,872,300	\$	0
PROTECTION AND SAFETY	_					
AUTOMOBILE THEFT AUTHORITY AUTOMOBILE THEFT AUTHORITY FUND						
Operating Lump Sum Appropriation Auto Theft Authority Grants	\$	0	\$	542,300 4,002,000	\$	0
Administrative Adjustments		0	-	0		0
TOTAL AUTOMOBILE THEFT AUTHORITY AUTOMOBILE THEFT AUTHORITY FUND	\$	0	\$	4,544,300	\$	0
STATE DEPARTMENT OF CORRECTIONS CORRECTIONS FUND						
Operating Lump Sum Appropriation	\$	0	\$	28,648,700	\$	0
Operating Expenses Supplemental		0		0		0
Prison Expansion and Additional Beds Administrative Adjustments		699,880 0		0		0 0
TOTAL STATE DEPARTMENT OF CORRECTIONS						
CORRECTIONS FUND	\$	699,880	\$	28,648,700	\$	0

APF RE\	IPPLEMENTAL PROPRIATIONS, MID-YEAR /ERSIONS AND DJUSTMENTS	AP	NET PROPRIATIONS	EX	(PENDITURES	LAPSED PROPRIATION AUTHORITY	API	UNE 30, 2005 CONTINUING PROPRIATION AUTHORITY
\$	600,000	\$	600,000	\$	600,000	\$ 0	\$	0_
\$	600,000	\$	600,000	\$	600,000	\$ 0	\$	0
\$	3,215,000	\$	3,215,000	\$	3,215,000	\$ 0	\$	0_
\$	3,215,000	\$	3,215,000	\$	3,215,000	\$ 0	\$	0
\$	0	\$	1,756,500	\$	1,756,500	\$ 0	\$	0
\$	0	\$	1,756,500	\$	1,756,500	\$ 0	\$	0
\$	0	\$	283,400	\$	283,400	\$ 0	\$	0_
\$	0	\$	283,400	\$	283,400	\$ 0	\$	0
\$	5,466,835	\$	13,834,915	\$	9,601,623	\$ 1,460,347	\$	2,772,945
\$	5,800 0 1,007	\$	548,100 4,002,000 1,007	\$	548,097 3,999,358 1,007	\$ 3 2,642 0	\$	0 0 0
\$	6,807	\$	4,551,107	\$	4,548,462	\$ 2,645	\$	0
\$	25,600 2,500,000 0 299,490	\$	28,674,300 2,500,000 699,880 299,490	\$	28,621,798 2,500,000 699,880 299,490	\$ 52,502 0 0 0	\$	0 0 0 0
\$	2,825,090	\$	32,173,670	\$	32,121,168	\$ 52,502	\$	0

	-	JULY 1, 2004 CONTINUING APPROPRIATION AUTHORITY	AF	GENERAL PPROPRIATIONS	CAPITAL OUTLAY APPROPRIATIONS	
STATE DEPARTMENT OF CORRECTIONS						
ALCOHOL ABUSE TREATMENT FUND Operating Lump Sum Appropriation	\$	0	\$	449,300	\$	0
TOTAL STATE DEPARTMENT OF CORRECTIONS ALCOHOL ABUSE TREATMENT FUND	\$	0	\$	449,300	\$	0
STATE DEPARTMENT OF CORRECTIONS PRISON CONSTRUCTION AND OPERATIONS FUND Operating Lump Sum Appropriation Drug Treatment Pilot Program	\$	0 250,000	\$	10,250,000 0	\$	0
TOTAL STATE DEPARTMENT OF CORRECTIONS PRISON CONSTRUCTION AND OPERATIONS FUND	\$	250,000	\$	10,250,000	\$	0
ARIZONA CRIMINAL JUSTICE COMMISSION VICTIM COMPENSATION AND ASSISTANCE FUND Victim Compensation and Assistance	\$	0	\$	3,900,000	\$	0
Crime Victim Compensation Special AG Transfer FY00 - 01 TOTAL ARIZONA CRIMINAL JUSTICE COMMISSION		8,202		0		0
VICTIM COMPENSATION AND ASSISTANCE FUND	\$	8,202	\$	3,900,000	\$	0
ARIZONA CRIMINAL JUSTICE COMMISSION DRUG AND GANG PREVENTION RESOURCE CENTER FUN				000.400	•	2
Drug and Gang Prevention Resource Center TOTAL ARIZONA CRIMINAL JUSTICE COMMISSION	_\$_	0_	\$	263,400	\$	0
DRUG AND GANG PREVENTION RESOURCE CENTER FUND	\$	0	\$	263,400	\$	0
ARIZONA CRIMINAL JUSTICE COMMISSION						
CRIMINAL JUSTICE ENHANCEMENT FUND Operating Lump Sum Appropriation	\$	0	\$	548,700	\$	0
TOTAL ARIZONA CRIMINAL JUSTICE COMMISSION CRIMINAL JUSTICE ENHANCEMENT FUND	\$	0	\$	548,700	\$	0
ARIZONA CRIMINAL JUSTICE COMMISSION						
STATE AID TO COUNTY ATTORNEYS FUND State Aid to County Attorneys	\$	0	\$	706,500	\$	0
TOTAL ARIZONA CRIMINAL JUSTICE COMMISSION STATE AID TO COUNTY ATTORNEYS FUND	\$	0	\$	706,500	\$	0
ARIZONA CRIMINAL JUSTICE COMMISSION						
STATE AID TO INDIGENT DEFENSE FUND State Aid to Indigent Defense	\$	0	\$	670,800	\$	0
TOTAL ARIZONA CRIMINAL JUSTICE COMMISSION STATE AID TO INDIGENT DEFENSE FUND	\$	0_	\$	670,800	\$	0

 SUPPLEMENTAL APPROPRIATIONS, MID-YEAR REVERSIONS AND ADJUSTMENTS	NET APPROPRIATIONS				LAPSED APPROPRIATION AUTHORITY		JUNE 30, 2005 CONTINUING APPROPRIATION AUTHORITY		
\$ 0	<u></u> \$	449,300	\$	444,077	\$	5,223	\$	0	
\$ 0	\$	449,300	\$	444,077	\$	5,223	\$	0	
\$ (4,000,000)	\$	6,250,000 250,000	\$	4,160,855 20,628	\$	2,089,145 0	\$	0 229,372	
\$ (4,000,000)	\$	6,500,000	\$	4,181,483	\$	2,089,145	\$	229,372	
\$ 0	\$	3,900,000 8,202	\$	3,593,569 0	\$	306,431 0	\$	0 8,202	
\$ 0	\$	3,908,202	\$	3,593,569	\$	306,431	\$	8,202	
\$ 3,200	\$	266,600	\$	266,600	\$	0	\$	0	
\$ 3,200	\$	266,600	\$	266,600	\$	0	\$	0	
\$ 8,100	\$	556,800	\$	554,575	\$	2,225	\$	0_	
\$ 8,100	\$	556,800	\$	554,575	\$	2,225	\$	0	
\$ 0	<u></u> \$	706,500	\$	706,500	\$	0	\$	0	
\$ 0	\$	706,500	\$	706,500	\$	0	\$	0	
\$ 0	<u></u> \$	670,800	\$	670,800	\$	0	\$	0	
\$ 0	\$	670,800	\$	670,800	\$	0	\$	0	

	JULY 1, 2004 CONTINUING APPROPRIATION AUTHORITY		API	GENERAL PROPRIATIONS	CAPITAL OUTLAY APPROPRIATIONS	
DEPARTMENT OF EMERGENCY AND MILITARY AFFAIRS EMERGENCY RESPONSE FUND						
Operating Lump Sum Appropriation	\$	0	\$	132,700	\$	0
TOTAL DEPARTMENT OF EMERGENCY AND MILITARY AFFAIRS						
EMERGENCY RESPONSE FUND	\$	0	\$	132,700	\$	0
DEPARTMENT OF EMERGENCY AND MILITARY AFFAIRS NUCLEAR EMERGENCY MANAGEMENT FUND						
Off Site Nuclear Emergency FY89 - 90	\$	1,708	\$	0	\$	0
TOTAL DEPARTMENT OF EMERGENCY AND MILITARY AFFAIRS						
NUCLEAR EMERGENCY MANAGEMENT FUND	\$	1,708	\$	0	\$	0
DEPARTMENT OF JUVENILE CORRECTIONS CRIMINAL JUSTICE ENHANCEMENT FUND						
Operating Lump Sum Appropriation	\$	0	\$	585,300	\$	0
TOTAL DEPARTMENT OF JUVENILE CORRECTIONS CRIMINAL JUSTICE ENHANCEMENT FUND	\$	0	\$	585,300	\$	0
DEPARTMENT OF JUVENILE CORRECTIONS						
STATE EDUCATION FUND FOR COMMITTED YOUTH Operating Lump Sum Appropriation	\$	0	\$	2,683,700	\$	0
TOTAL DEPARTMENT OF JUVENILE CORRECTIONS STATE EDUCATION FUND FOR COMMITTED YOUTH	\$	0	\$	2,683,700	\$	0
DEPARTMENT OF PUBLIC SAFETY ARIZONA AUTOMATED FINGERPRINT IDENTIFICATION SYSTEM FUND						
Operating Lump Sum Appropriation Administrative Adjustments	\$	0	\$	2,196,900 0	\$	0 0
TOTAL DEPARTMENT OF PUBLIC SAFETY ARIZONA AUTOMATED FINGERPRINT IDENTIFICATION SYSTEM FUND	\$	0	\$	2,196,900	\$	0
DEPARTMENT OF PUBLIC SAFETY						
ARIZONA DNA IDENTIFICATION SYSTEM FUND Operating Lump Sum Appropriation	\$	0	\$	2,530,100	\$	0
DNA Testing FY03 - 04 DNA Testing FY02 - 03		995,081 1,437,087		0		0 0
TOTAL DEPARTMENT OF PUBLIC SAFETY ARIZONA DNA IDENTIFICATION SYSTEM FUND	\$	2,432,168	\$	2,530,100	\$	0

SUPPLEMENTAL APPROPRIATIONS, MID-YEAR REVERSIONS AND ADJUSTMENTS	API	NET PROPRIATIONS	EX	PENDITURES	APP	LAPSED ROPRIATION UTHORITY	AP	UNE 30, 2005 CONTINUING PROPRIATION AUTHORITY
\$ 0	\$	132,700	\$	125,987	\$	6,713	\$	0
\$ 0	\$	132,700	\$	125,987	\$	6,713	\$	0
\$ 0	\$	1,708	\$	0	\$	0	\$	1,708
<u>\$</u> 0	\$	1,708	\$	0	\$	0	\$	1,708
<u>\$</u> 0	\$	585,300	\$	585,300	\$	0	<u></u> \$	0
\$ 0	\$	585,300	\$	585,300	\$	0	\$	0
\$ 52,900	\$	2,736,600	\$	2,716,215	\$	20,385	\$	0
\$ 52,900	\$	2,736,600	\$	2,716,215	\$	20,385	\$	0
\$ 7,300 28	\$	2,204,200	\$	2,186,909 28	\$	17,291 0	\$	0
\$ 7,328	\$	2,204,228	\$	2,186,937	\$	17,291	\$	0
\$ 20,600 0 0	\$	2,550,700 995,081 1,437,087	\$	2,550,700 962 13,569	\$	0 0 0	\$	0 994,119 1,423,518
\$ 20,600	\$	4,982,868	\$	2,565,231	\$	0	\$	2,417,637

	AF	JULY 1, 2004 CONTINUING PROPRIATION AUTHORITY	AP	GENERAL PROPRIATIONS	CAPITAL OUTLAY APPROPRIATIONS		
DEPARTMENT OF PUBLIC SAFETY CRIMINAL JUSTICE ENHANCEMENT FUND Operating Lump Sum Appropriation	\$	0	\$	2,314,000	\$	0	
TOTAL DEPARTMENT OF PUBLIC SAFETY CRIMINAL JUSTICE ENHANCEMENT FUND	\$	0	\$	2,314,000	\$	0	
DEPARTMENT OF PUBLIC SAFETY ARIZONA HIGHWAY PATROL FUND Operating Lump Sum Appropriation Remote Officer Housing Sworn Officer Salary Adjustments Administrative Adjustments	\$	0 0 0	\$	20,274,300 0 141,500 0	\$	0 360,000 0 0	
TOTAL DEPARTMENT OF PUBLIC SAFETY ARIZONA HIGHWAY PATROL FUND	\$	0	\$	20,415,800	\$	360,000	
DEPARTMENT OF PUBLIC SAFETY SAFETY ENFORCEMENT AND TRANSPORTATION INFRASTRUCTURE FUND							
Operating Lump Sum Appropriation Sworn Officer Salary Adjustments	\$	0	\$	1,203,200 15,000	\$	0	
TOTAL DEPARTMENT OF PUBLIC SAFETY SAFETY ENFORCEMENT AND TRANSPORTATION INFRASTRUCTURE FUND	\$	0	\$	1,218,200	\$	0	
DEPARTMENT OF PUBLIC SAFETY STATE HIGHWAY FUND Operating Lump Sum Appropriation Sworn Officer Salary Adjustments	\$	0 0	\$	30,403,700 2,136,900	\$	0	
TOTAL DEPARTMENT OF PUBLIC SAFETY STATE HIGHWAY FUND	\$	0	\$	32,540,600	\$	0	
DEPARTMENT OF PUBLIC SAFETY ARIZONA HIGHWAY USER REVENUE FUND Operating Lump Sum Appropriation Sworn Officer Salary Adjustments Patrol Officers FY02 - 03	\$	0 0 41,570	\$	51,273,600 615,900 0	\$	0 0 0	
TOTAL DEPARTMENT OF PUBLIC SAFETY ARIZONA HIGHWAY USER REVENUE FUND	\$	41,570	\$	51,889,500	\$	0	
DEPARTMENT OF PUBLIC SAFETY MOTORCYCLE SAFETY FUND Operating Lump Sum Appropriation Administrative Adjustments	\$	0 0	\$	205,000	\$	0 0	
TOTAL DEPARTMENT OF PUBLIC SAFETY MOTORCYCLE SAFETY FUND	\$	0	\$	205,000	\$	0	

SUPPLEMENTAL APPROPRIATIONS, MID-YEAR REVERSIONS AND ADJUSTMENTS		AP	NET PROPRIATIONS	E)	EXPENDITURES		LAPSED APPROPRIATION AUTHORITY		JUNE 30, 2005 CONTINUING APPROPRIATION AUTHORITY		
\$	51,800	\$	2,365,800	\$	2,365,800	\$	0	\$	0		
\$	51,800	\$	2,365,800	\$	2,365,800	\$	0	\$	0		
\$	31,200 0 0 24	\$	20,305,500 360,000 141,500 24	\$	20,253,174 88,842 141,500 24	\$	52,326 0 0 0	\$	0 271,158 0 0		
\$	31,224	\$	20,807,024	\$	20,483,540	\$	52,326	\$	271,158		
\$	8,600 0	\$	1,211,800 15,000	\$	1,211,800 15,000	\$	0	\$	0		
\$	8,600	\$	1,226,800	\$	1,226,800	\$	0	\$	0		
\$	139,500 0	\$	30,543,200 2,136,900	\$	30,543,200 2,136,900	\$	0	\$	0		
\$	139,500	\$	32,680,100	\$	32,680,100	\$	0	\$	0		
\$	326,800 0 0	\$	51,600,400 615,900 41,570	\$	51,600,400 615,900 0	\$	0 0 0	\$	0 0 41,570		
\$	326,800	\$	52,257,870	\$	52,216,300	\$	0	\$	41,570		
\$	0 5,242	\$	205,000 5,242	\$	205,000 5,242	\$	0	\$	0		
\$	5,242	\$	210,242	\$	210,242	\$	0	\$	0		

STATE OF ARIZONA SPECIAL REVENUE FUNDS STATEMENT OF EXPENDITURES - APPROPRIATIONS BUDGETARY (LEGAL) BASIS

FOR THE YEAR ENDED JUNE 30, 2005

		JULY 1, 2004 CONTINUING APPROPRIATION AUTHORITY	AI	GENERAL PPROPRIATIONS		APITAL OUTLAY
DEPARTMENT OF PUBLIC SAFETY			1			
CRIME LABORATORY ASSESSMENT FUND						
Operating Lump Sum Appropriation	\$	0	\$	3,884,400	\$	0
Sworn Officer Salary Adjustments		0		1,200		0
, ,				<u> </u>		
TOTAL DEPARTMENT OF PUBLIC SAFETY						
CRIME LABORTORY ASSESSMENT FUND	\$	0	\$	3,885,600	\$	0
TOTAL PROTECTION AND SAFETY	\$	3,433,528	\$	170,579,100	\$	360,000
TO THE PROTECTION AND CALETT	Ψ	0,400,020	Ψ	170,070,100	Ψ	000,000
TRANSPORTATION						
DEPARTMENT OF TRANSPORTATION						
STATE AVIATION FUND						
Operating Lump Sum Appropriation	\$	0	\$	1,929,200	\$	0
Airport Planning and Development FY04 - 05		0	·	0	·	13,540,000
Airport Planning and Development FY03 - 04		4,706,554		0		0
Building Renewal FY04 - 05		0		0		65,900
Building Renewal FY03 - 04		32,000		0		00,000
Administrative Adjustments		02,000		0		0
7 diffilliotative 7 djustificities			-			
TOTAL DEPARTMENT OF TRANSPORTATION						
STATE AVIATION FUND	\$	4,738,554	\$	1,929,200	\$	13,605,900
	<u> </u>	,,	<u> </u>	, ,	<u> </u>	,,,,,,,,,,,,,,,,,,,,,,,,,,,,,,,,,,,,,,,
DEDARTMENT OF TRANSPORTATION						
DEPARTMENT OF TRANSPORTATION AIR QUALITY FUND						
	•	0	œ.	FC 000	Φ.	0
Operating Lump Sum Appropriation	\$	0	\$	56,800	\$	0
TOTAL DEPARTMENT OF TRANSPORTATION						
AIR QUALITY FUND	\$	0	\$	56,800	\$	0
	<u> </u>		<u> </u>	00,000	=	
DEDARTMENT OF TRANSPORTATION						
DEPARTMENT OF TRANSPORTATION						
STATE HIGHWAY FUND	•	•	•	00 000 000	•	•
Administration - Operating Lump Sum Appropriation	\$	0	\$	38,333,600	\$	0
Highway - Operating Lump Sum Appropriation		0		115,466,700		0
Highway Maintenance Lump Sum Appropriation FY04 - 05		0		105,048,800		0
Highway Maintenance Lump Sum Appropriation FY03 - 04		2,670,844		0		0
Motor Vehicle - Operating Lump Sum Appropriation		0		83,603,700		0
Transfer to Department of Public Safety		0		32,540,600		0
Special Projects FY98 - 99		30,868		0		0
Douglas Maintenance Yard Admin Adjustment FY90 - 91		2,000		0		0
Building Renewal FY04 - 05		0		0		500,000
Building Renewal FY04 - 05		0		0		2,715,000
Building Renewal FY03 - 04		914,242		0		0
Building Renewal FY02 - 03		634,894		0		0
Building Renewal FY01 - 02		12,600		0		0
Building Renewal FY00 - 01		2,463		0		0
Highway Construction FY04 - 05		0		0		218,155,000
Highway Construction FY03 - 04		69,900,759		0		0
License Plate Credits and Refunds		0		0		0
Motor Carrier Towing Regulation		0		0		0
Vehicle Registration Enforcement		0		383,300		0

SUPPLEMENTAL APPROPRIATIONS, MID-YEAR REVERSIONS AND ADJUSTMENTS		AP	NET PROPRIATIONS	EXPENDITURES		LAPSED APPROPRIATION AUTHORITY		JUNE 30, 2005 CONTINUING APPROPRIATION AUTHORITY		
\$	66,400 0	\$	3,950,800 1,200	\$	3,950,800 1,200	\$ 0	\$	0		
\$	66,400	\$	3,952,000	\$	3,952,000	\$ 0	\$	0		
\$	(446,409)	\$	173,926,219	\$	168,401,686	\$ 2,554,886	\$	2,969,647		
\$	37,800 0 0 0 0 0 350	\$	1,967,000 13,540,000 4,706,554 65,900 32,000 350	\$	1,797,760 6,318,147 4,706,554 0 32,000 350	\$ 169,240 0 0 0 0	\$	0 7,221,853 0 65,900 0		
\$	38,150	\$	20,311,804	\$	12,854,811	\$ 169,240	\$	7,287,753		
\$	1,800	\$	58,600	\$	58,600	\$ 0	\$	0		
\$	1,800	\$	58,600	\$	58,600	\$ 0	\$	0		
\$	468,200 1,558,000 1,063,200 0 1,845,700 139,500 0 0 0 0 0 0 0 0 0 0 0 0 0 0 0 0 0 0	\$	38,801,800 117,024,700 106,112,000 2,670,844 85,449,400 32,680,100 30,868 2,000 500,000 2,715,000 914,242 634,894 12,600 2,463 218,155,000 69,900,759 322,000	\$	38,795,649 117,011,487 102,897,488 2,670,315 85,341,012 32,680,100 0 495,031 945,204 887,741 634,894 12,600 2,463 151,844,063 69,900,759 245,181	\$ 6,151 13,213 0 529 108,388 0 0 0 0 0 0 0 0	\$	0 0 3,214,512 0 0 0 30,868 2,000 4,969 1,769,796 26,501 0 0 0 66,310,937		
	168,500 0		168,500 383,300		157,393 378,128	70,619 0 5,172		11,107 0		

STATE OF ARIZONA SPECIAL REVENUE FUNDS STATEMENT OF EXPENDITURES - APPROPRIATIONS

BUDGETARY (LEGAL) BASIS FOR THE YEAR ENDED JUNE 30, 2005

JULY	1, 2004
CONT	INUING

	CONTINUING APPROPRIATION AUTHORITY	АР	GENERAL PROPRIATIONS		APITAL OUTLAY PROPRIATIONS
De-Icer Building FY02 - 03	14,822		0		0
East Valley Maintenance Yard FY02 - 03	1,026,761		0		0
Motor Vehicle - Electronic Certificate of Title System FY02 - 03	13,488		0		0
Motor Vehicle - Electronic Certificate of Title System FY01 - 02	4,852		0		0
Motor Vehicle - Security Enhancement Issues FY02 - 03	2,168,504		0		0
Motor Vehicle - Security Enhancement Issues FY01 - 02	174,917		0		0
Motor Vehicle - One-Time Trailer Fees Implementation	43,724		0		0
West Phoenix Motor Vehicle Service Center	1,347		0		0
Fee Accounting and Revenue Management System	156,083		0		0
Fire System Upgrades	46,187		0		0
Integrated Inventory System	99,244		0		0
Liquid De-Icer Storage Tanks	1,436		0		0
On-Line Verification of Social Security Numbers	797		0		0
Methane Extraction Unit	65,436		0		0
North Phoenix Maintenance Yard	27,217		0		0
Asbestos and Lead Inspections FY02 - 03	598,039		0		0
Asbestos and Lead Inspections FY01 - 02	401,770		0		0
Administrative Adjustments	 0		0		0
TOTAL DEPARTMENT OF TRANSPORTATION					
STATE HIGHWAY FUND	\$ 79,013,294	\$	375,376,700	\$	221,370,000
DEPARTMENT OF TRANSPORTATION SAFETY ENFORCEMENT AND TRANSPORTATION INFRASTRUCTURE FUND Motor Vehicle - Operating Lump Sum Appropriation Highway Maintenance Lump Sum Appropriation FY04 - 05 Highway Maintenance Lump Sum Appropriation FY03 - 04 Nogales Port of Entry FY98 - 99 Arizona-Mexico Border Points FY97 - 98 Transfer to Department of Public Safety Alternate Truck Route - Douglas Chino Road Douglas Weigh Station Nogales Cyber Port Study Safety, Security, Traffic Management and Control San Luis Poe Connector Road Site Improvement - Nogales Inspection Station Southern Border Ports Administration Office Annex Modular Trailer Operating Expenses Motor Vehicle - Nogales Port Facility FY00 - 01 Motor Vehicle - Nogales Port Facility FY99 - 00	\$ 0 0 100 2 569 0 250,000 178,000 300,000 18,000 200,000 54,000 42,600 18,882 5,481 20,347	\$	2,139,000 558,700 0 0 0 1,218,200 0 0 0 0 0	\$	0 0 0 0 0 0 0 0 0
TOTAL DEPARTMENT OF TRANSPORTATION SAFETY ENFORCEMENT AND TRANSPORTATION INFRASTRUCTURE FUND DEPARTMENT OF TRANSPORTATION	\$ 1,087,981	\$	3,915,900	<u>\$</u>	0
VEHICLE INSPECTION AND TITLE ENFORCEMENT FUND Motor Vehicle - Operating Lump Sum Appropriation	\$ 0	\$	1,130,400	\$	0
TOTAL DEPARTMENT OF TRANSPORTATION VEHICLE INSPECTION AND TITLE ENFORCEMENT FUND	\$ 0	\$	1,130,400	\$	0

APP REV	PPLEMENTAL PROPRIATIONS, MID-YEAR PERSIONS AND DJUSTMENTS	AP	NET PROPRIATIONS	E	XPENDITURES		LAPSED PROPRIATION AUTHORITY	AP	UNE 30, 2005 CONTINUING PROPRIATION AUTHORITY										
	(14,822)		0		0		0		0										
	0		1,026,761		675,304		0		351,457										
	0		13,488		0		0		13,488										
	0		4,852		0		0		4,852										
	0		2,168,504		628,920		0		1,539,584										
	0		174,917		173,766		0		1,151										
	0		43,724		0		0		43,724										
	(6)		1,341		1,341		0		0										
0 (46,187) 0		156,083 0 99,244		153,181 0 99,194		0 0 0		2,902 0 50											
											(1,436)		0		0		0		0
											0		797		0		0		797
	(65,436)		0		0		0		0										
	0		27,217		27,217		0		0										
	0		598,039		0		0		598,039										
0		401,770		190,596		0		211,174											
	14,485		14,485		14,485		0		0										
\$	5,451,698	\$	681,211,692	\$	606,863,512	\$	210,272	\$	74,137,908										
\$	35,500 0 0 0 0 8,600 0 0 0 0 0	\$	2,174,500 558,700 100 2 569 1,226,800 250,000 178,000 300,000 18,000 200,000 54,000 42,600 18,882 5,481 20,347	\$	1,420,293 558,699 0 0 0 1,226,800 0 0 0 42,600 11,363 0 17,009	\$	754,207 0 100 0 0 0 0 0 0 0 0 0	\$	0 1 0 2 569 0 250,000 178,000 300,000 18,000 200,000 54,000 0 7,519 5,481 3,338										
\$	44,100	\$	5,047,981	<u>\$</u>	3,276,764	<u>\$</u>	754,307	<u>\$</u>	1,016,910										
\$	19,500	\$	1,149,900	\$	1,112,638	\$	37,262	\$	0										
\$	19,500	\$	1,149,900	\$	1,112,638	\$	37,262	\$	0										

		JULY 1, 2004 CONTINUING APPROPRIATION AUTHORITY	AF	GENERAL PPROPRIATIONS	APITAL OUTLAY
DEPARTMENT OF TRANSPORTATION	•				
MOTOR VEHICLE LIABILITY INSURANCE ENFORCEMENT FUND					
Motor Vehicle - Operating Lump Sum Appropriation	\$	0	\$	1,157,200	\$ 0
TOTAL DEPARTMENT OF TRANSPORTATION MOTOR VEHICLE LIABILITY INSURANCE ENFORCEMENT FUND	\$	0	\$	1,157,200	\$ 0
DEPARTMENT OF TRANSPORTATION ARIZONA HIGHWAY USER REVENUE FUND Transfer to Department of Public Safety Increase to Vehicle Registration Enforcement Vehicle Registration Enforcement	\$	0 0 0	\$	51,889,500 0 383,300	\$ 0 0 0
TOTAL DEPARTMENT OF TRANSPORTATION ARIZONA HIGHWAY USER REVENUE FUND	\$	0	\$	52,272,800	\$ 0
TOTAL TRANSPORTATION	\$	84,839,829	\$	435,839,000	\$ 234,975,900
NATURAL RESOURCES					
ARIZONA GAME AND FISH DEPARTMENT GAME AND FISH FUND					
Operating Lump Sum Appropriation	\$	0	\$	20,289,800	\$ 0
Building Renewal FY04 - 05 Building Renewal FY03 - 04		0 297,577		0	343,000
Building Renewal FY02 - 03		297,577 44,885		0	0 0
Performance Incentive Pay Program		0		300,000	0
Pittman - Robertson/Dingell - Johnson Act		0		2,808,000	0
Statewide Preventive Maintenance		0		0	30,000
Tonto Creek Hatchery Improvements		0		0	200,000
Canyon Creek Hatchery Improvements		355,486		0	0
Performance Based Incentives Program FY00 - 01		13		0	0
Performance Based Incentives Program FY97 - 98		6,571		0	0
Shooting Range Development/Grants Program FY04 - 05 Shooting Range Development/Grants Program FY03 - 04		0 80,638		100,000 0	0 0
Shooting Range Development FY02 - 03		13,783		0	0
Shooting Range Development FY01 - 02		39,559		0	0
Shooting Range Development FY99 - 00		2,058		0	0
Flagstaff Shooting Range Development FY00 - 01		73,859		0	0
Flagstaff Shooting Range Development FY99 - 00		11,584		0	0
Flagstaff Shooting Range Planning FY98 - 99		1		0	0
Facility Improvements FY02 - 03		145,982		0	0
Facility Improvements FY01 - 02		71,559		0	0
Facility Improvements FY00 - 01		2,453 1		0	0
Facility Improvements FY99 - 00 Administrative Adjustments		0		0	 0 0
TOTAL ARIZONA GAME AND FISH DEPARTMENT					
GAME AND FISH FUND	\$	1,146,009	\$	23,497,800	\$ 573,000

SUPPLEMENTAL APPROPRIATIONS, MID-YEAR REVERSIONS AND ADJUSTMENTS A		AF	NET PROPRIATIONS	E	XPENDITURES	LAPSED PROPRIATION AUTHORITY	JUNE 30, 2005 CONTINUING APPROPRIATION AUTHORITY		
\$	18,300	\$	1,175,500	\$	971,919	\$ 203,581	\$	0	
\$	18,300	\$	1,175,500	\$	971,919	\$ 203,581	\$	0	
\$	326,800 37,000 0	\$	52,216,300 37,000 383,300	\$	52,216,300 37,000 383,219	\$ 0 0 81	\$	0 0 0	
\$	363,800	\$	52,636,600	\$	52,636,519	\$ 81	\$	0	
\$	5,937,348	\$	761,592,077	\$	677,774,763	\$ 1,374,743	\$	82,442,571	
\$	281,200 0 0 0 0 0 0 0	\$	20,571,000 343,000 297,577 44,885 300,000 2,808,000 30,000 200,000 355,486	\$	16,128,775 14,442 218,745 42,396 300,000 1,808,000 29,641 73 207,419	\$ 4,442,225 0 0 0 0 1,000,000 0 0	\$	0 328,558 78,832 2,489 0 0 359 199,927 148,067	
	0 0 0 0 0 0 0		13 6,571 100,000 80,638 13,783 39,559 2,058 73,859 11,584		0 0 2,081 64,550 0 13,099 2,058 0 0	0 0 0 0 0 0 0 0		13 6,571 97,919 16,088 13,783 26,460 0 73,859 11,584	
	0 0 0 0 42,819		145,982 71,559 2,453 1 42,819		0 667 0 0 42,819	0 0 0 0		145,982 70,892 2,453 1	
\$	324,019	\$	25,540,828	\$	18,874,765	\$ 5,442,226	\$	1,223,837	

		JULY 1, 2004 CONTINUING APPROPRIATION AUTHORITY	AP	GENERAL PROPRIATIONS		APITAL OUTLAY PROPRIATIONS
ARIZONA GAME AND FISH DEPARTMENT						
GAME AND FISH CAPITAL IMPROVEMENT FUND						
Headquarters Paving	\$	0	\$	0	\$	50,000
Headquarters Security System FY03 - 04		186,720		0		0
Headquarters Expansion and Renovation FY02 - 03		800,000		0		0
Mesa Office Security System		0		0		30,000
Shade Canopies		0		0		150,000
Pinetop Warehouse and Paving FY03 - 04		304,502		0		0
Silver Creek Hatchery Improvement		0		0		80,000
Tri-state Shooting Range Development		0		0		300,000
Sierra Vista Shooting Range Improvement		0		0		55,000
Bellemont Shooting Range Improvement		0		0		800,000
Lake Havasu Shooting Range Development FY03 - 04		299,945		0		0
Flagstaff Shooting Range Planning FY02 - 03		499,900		0		0
Flagstaff Shooting Range Planning FY01 - 02		460,711		0		0
TOTAL ARIZONA GAME AND FISH DEPARTMENT GAME AND FISH CAPITAL IMPROVEMENT FUND			_	_		
GAME AND FISH CAPITAL IMPROVEMENT FUND	\$	2,551,778	\$	0	\$	1,465,000
ARIZONA GAME AND FISH DEPARTMENT						
WATERFOWL CONSERVATION FUND						
Operating Lump Sum Appropriation	\$	0	\$	43,400	\$	0
Migratory Waterfowl Development FY03 - 04		97,486		0		0
Migratory Waterfowl Development FY02 - 03		87,378		0		0
Migratory Waterfowl Development FY01 - 02		100,000		0		0
Migratory Waterfowl Development FY00 - 01		99,025		0		0
Migratory Waterfowl Development FY99 - 00		76,900		0		0
Migration Waterfowl Development FY98 - 99		6,480		0		0
Migratory Waterfowl Habitat FY93 - 94		1,302		0		0
TOTAL ARIZONA GAME AND FISH DEPARTMENT WATERFOWL CONSERVATION FUND	•	400 574	•	40.400	•	•
WATERFOWL CONSERVATION FUND	\$	468,571	\$	43,400	\$	0
ARIZONA GAME AND FISH DEPARTMENT						
WATERCRAFT LICENSING FUND						
Operating Lump Sum Appropriation	\$	0	\$	2,110,700	\$	0
Performance Incentive Pay Program FY04 - 05		0		46,800		0
Performance Incentive Pay Program FY03 - 04		1,076		0		0
Performance Based Incentives Program FY02 - 03		322		0		0
Performance Based Incentives Program FY01 - 02		2		0		0
Administrative Adjustments		0		0		0
TOTAL ARIZONA GAME AND FISH DEPARTMENT						
WATERCRAFT LICENSING FUND	\$	1,400	\$	2,157,500	\$	0
ARIZONA GAME AND FISH DEPARTMENT						
WILDLIFE ENDOWMENT FUND						
Operating Lump Sum Appropriation	\$	0	\$	16,000	\$	0
TOTAL ARIZONA GAME AND FISH DEPARTMENT						

16,000

WILDLIFE ENDOWMENT FUND

SUPPLEMENTAL APPROPRIATIONS, MID-YEAR REVERSIONS AND ADJUSTMENTS		APF	NET PROPRIATIONS	EX	PENDITURES	LAPSED PROPRIATION UTHORITY	UNE 30, 2005 CONTINUING PROPRIATION AUTHORITY	
\$	0 0 0 0 0 0 0 0 0	\$	50,000 186,720 800,000 30,000 150,000 304,502 80,000 300,000 55,000 800,000 299,945 499,900 460,711	\$	746 653 0 102 510 9,841 272 0 23,117 0 1,481	\$ 0 0 0 0 0 0 0 0 0	\$	49,254 186,067 800,000 29,898 149,490 294,661 79,728 300,000 31,883 800,000 298,464 499,900 460,711
\$	0	\$	4,016,778	\$	36,722	\$ 0	\$	3,980,056
\$	0 0 0 0 0 0 0	\$	43,400 97,486 87,378 100,000 99,025 76,900 6,480 1,302	\$	17,479 0 0 20,000 0 34,207 6,480 0	\$ 25,921 0 0 0 0 0 0 0	\$	0 97,486 87,378 80,000 99,025 42,693 0 1,302
\$	0	\$	511,971	\$	78,166	\$ 25,921	\$	407,884
\$	29,900 0 0 0 0 483	\$	2,140,600 46,800 1,076 322 2 483	\$	1,923,490 46,800 0 0 0 483	\$ 217,110 0 0 0 0 0	\$	0 0 1,076 322 2 0
\$	30,383	\$	2,189,283	\$	1,970,773	\$ 217,110	\$	1,400
\$	0	\$	16,000	\$	11,702	\$ 4,298	\$	0
\$	0	\$	16,000	\$	11,702	\$ 4,298	\$	0

		JULY 1, 2004 CONTINUING APPROPRIATION AUTHORITY	API	GENERAL PROPRIATIONS		AL OUTLAY PRIATIONS
ARIZONA GAME AND FISH DEPARTMENT	•					
GAME, NON-GAME, FISH AND ENDANGERED SPECIES FUI Operating Lump Sum Appropriation	ND \$	0	\$	295,600	\$	0
TOTAL ARIZONA GAME AND FISH DEPARTMENT GAME, NON-GAME, FISH AND ENDANGERED SPECIES						
FUND	\$	0	\$	295,600	\$	0
STATE LAND DEPARTMENT ENVIRONMENTAL SPECIAL PLATE FUND						
Natural Resource Conservation Districts	\$	0	\$	320,000	\$	0
		<u> </u>	<u>*</u>	020,000		
TOTAL STATE LAND DEPARTMENT						
ENVIRONMENTAL SPECIAL PLATE FUND	\$	0	\$	320,000	\$	0
ARIZONA STATE PARKS BOARD						
STATE PARKS ENHANCEMENT FUND						
Operating Lump Sum Appropriation	\$	0	\$	8,679,700	\$	0
Kartchner Caverns		0		1,595,700		0
Acquisition and Development		114,360		0		0
TOTAL ARIZONA STATE PARKS BOARD						
STATE PARKS ENHANCEMENT FUND	\$	114,360	\$	10,275,400	\$	0
ARIZONA STATE PARKS BOARD						
LAW ENFORCEMENT AND BOATING SAFETY FUND						
Operating Lump Sum Appropriation	\$	0	\$	1,250,000	\$	0
TOTAL ADIZONA OTATE DADICO DO ADD		_			_	
TOTAL ARIZONA STATE PARKS BOARD LAW ENFORCEMENT AND BOATING SAFETY FUND	ď	0	æ	1 250 000	¢.	0
EW EW GROENEW / WAS BONNING ON ETT FORB	\$	0	\$	1,250,000	\$	0
ARIZONA STATE PARKS BOARD						
RESERVATION SURCHARGE REVOLVING FUND						
Operating Lump Sum Appropriation	\$	0	\$	453,400	\$	0
TOTAL ARIZONA STATE PARKS BOARD						
RESERVATION SURCHARGE REVOLVING FUND	\$	0	\$	453,400	\$	0
ARIZONA STATE PARKS BOARD						
STATE LAKES IMPROVEMENT FUND						
FY90 - 91 Pass Thru Grants	\$	2,067,639	\$	0	\$	0
FY89 - 90 Pass Thru Grants	Ψ.	40,191	•	0	•	0
FY88 - 89 Pass Thru Grants		10,436		0		0
Land, Buildings and Improvement Control FY90 - 91		1,500		0		0
Land, Buildings and Improvement Control FY90 - 91		19,258		0		0
Land, Buildings and Improvement Control FY90 - 91		32,684		0		0
Land, Buildings and Improvement Control FY89 - 90		4,388		0		0
Land, Buildings and Improvement Control FY89 - 90		258,697		0		0
TOTAL ARIZONA STATE PARKS BOARD		-				
STATE LAKES IMPROVEMENT FUND	\$	2,434,793	\$	0	\$	0

SUPPLEMENTAL APPROPRIATIONS, MID-YEAR REVERSIONS AND ADJUSTMENTS	<u> </u>	NET PROPRIATIONS	EX	PENDITURES	LAPSED PROPRIATION UTHORITY	AP	UNE 30, 2005 CONTINUING PROPRIATION AUTHORITY
\$ 4,600	\$	300,200	\$	154,879	\$ 145,321	\$	0_
\$ 4,600	\$	300,200	\$	154,879	\$ 145,321	\$	0
\$ 0	\$	320,000	\$	319,999	\$ 1	\$	0_
\$ 0	\$	320,000	\$	319,999	\$ 1	\$	0
\$ 171,300 59,100 0	\$	8,851,000 1,654,800 114,360	\$	8,198,275 1,629,448 7,260	\$ 652,725 25,352 0	\$	0 0 107,100
\$ 230,400	\$	10,620,160	\$	9,834,983	\$ 678,077	\$	107,100
\$ 0	\$	1,250,000	\$	1,220,269	\$ 29,731	\$	0_
\$ 0	\$	1,250,000	\$	1,220,269	\$ 29,731	\$	0
\$ 6,900	\$	460,300	\$	346,641	\$ 113,659	\$	0_
\$ 6,900	\$	460,300	\$	346,641	\$ 113,659	\$	0
\$ 0 # 0 # 0 # 0 # 0 # 0 # 0	\$	2,067,639 40,191 10,436 1,500 19,258 32,684 4,388 258,697	\$	0 0 0 0 0 0	\$ 0 0 0 0 0 0	\$	2,067,639 40,191 10,436 1,500 19,258 32,684 4,388 258,697
\$ 0	\$	2,434,793	\$	0	\$ 0	\$	2,434,793

		JULY 1, 2004 CONTINUING APPROPRIATION AUTHORITY	A	GENERAL PPROPRIATIONS		APITAL OUTLAY
ARIZONA STATE PARKS BOARD				_		
OFF HIGHWAY VEHICLE RECREATION FUND	_		_		_	_
Off Highway Vehicle Parks Operations	\$	0	\$	0	\$	0
TOTAL ARIZONA STATE PARKS BOARD						
OFF HIGHWAY VEHICLE RECREATION FUND	\$	0	\$	0	\$	0
DEPARTMENT OF WATER RESOURCES						
ARIZONA WATER BANKING FUND						
General Fund Transfer 2nd Regular Session Chapter 275	\$	0	\$	2,000,000	\$	0
	<u>-</u>					
DEPARTMENT OF WATER RESOURCES	_		_		_	_
ARIZONA WATER BANKING FUND	\$	0	\$	2,000,000	\$	0
TOTAL NATURAL RESOURCES	æ	6 716 011	æ	40 200 400	æ	2 029 000
TOTAL NATURAL RESOURCES	Þ	6,716,911	φ	40,309,100	φ	2,038,000
TOTAL SPECIAL REVENUE FUNDS	\$	110,189,351	\$	1,657,596,260	\$	237,773,900
. O LE G. LOIAL REVEROL I ONDO	Ψ	110,100,001	Ψ	1,001,000,200	Ψ	201,110,000

AP RE	UPPLEMENTAL PROPRIATIONS, MID-YEAR VERSIONS AND DJUSTMENTS	A	NET PPROPRIATIONS	<u>E</u>	EXPENDITURES	AF	LAPSED PPROPRIATION AUTHORITY	A	JUNE 30, 2005 CONTINUING PPROPRIATION AUTHORITY
\$	692,100	\$	692,100	\$	677,186	\$	14,914	\$	0_
\$	692,100	\$	692,100	\$	677,186	\$	14,914	\$	0
\$	0	\$	2,000,000	\$	2,000,000	\$	0	\$	0_
\$	0	\$	2,000,000	\$	2,000,000	\$	0	\$	0
\$	1,288,402	\$	50,352,413	\$	35,526,085	\$	6,671,258	\$	8,155,070
\$	117,151,618	\$	2,122,711,129	\$	1,354,718,631	\$	661,721,282	\$	106,271,216

THIS PAGE INTENTIONALLY LEFT BLANK

ENTERPRISE & INTERNAL SERVICE



THIS PAGE INTENTIONALLY LEFT BLANK

ENTERPRISE FUNDS

STATEMENT OF EXPENDITURES - APPROPRIATION TO ACTUAL BUDGETARY (LEGAL) BASIS FOR THE YEAR ENDED JUNE 30, 2005

JULY 1, 2004

STATE LOTTERY FUND	AP	CONTINUING PROPRIATION AUTHORITY	AP	GENERAL PROPRIATIONS	PITAL OUTLAY PROPRIATIONS
ARIZONA STATE LOTTERY COMMISSION					
Operating Lump Sum Appropriation	\$	0	\$	6,697,600	\$ 0
Advertising		0		10,832,400	0
Instant Tickets		0		7,981,200	0
On-Line Vendor Fees		0		8,205,400	0
Retailer Commissions		0		28,084,000	0
Sales Incentive Program		0		50,000	0
Telecommunications		0		2,814,400	0
Capital Projects FY04 - 05		0		0	0
Capital Projects FY03 - 04		48,303		0	0
Capital Projects FY02 - 03		35,958		0	0
Capital Projects FY00 - 01		11		0	0
Building Renewal FY04 - 05		0		0	41,200
Building Renewal FY96 - 97		19,160		0	0
General Fund Transfer 2nd Regular Session Chapter 275		0		2,500,000	0
Department of Administration Building Modification		1,844		0	0
Administrative Adjustments		0		0	0
, la li li li la					
TOTAL ARIZONA STATE LOTTERY COMMISSION	\$	105,276	\$	67,165,000	\$ 41,200
TOTAL STATE LOTTERY FUND	\$	105,276	\$	67,165,000	\$ 41,200
ARIZONA EXPOSITION AND STATE FAIR FUND	_				
ARIZONA EXPOSITION AND STATE FAIR BOARD					
Operating Lump Sum Appropriation	\$	0	\$	14,932,500	\$ 0
Building Renewal FY04 - 05		0		0	1,247,400
Building Renewal FY03 - 04		1,137,190		0	0
Building Renewal FY02 - 03		1,209,700		0	0
Building Renewal FY00 - 01		1,029,664		0	0
Building Renewal FY99 - 00		862,140		0	0
Building Renewal FY98 - 99		963,800		0	0
Building Renewal FY97 - 98		902,900		0	0
Building Renewal FY96 - 97		721,500		0	0
Building Renewal FY95 - 96		673,200		0	 0
TOTAL ARIZONA EXPOSITION AND STATE					
FAIR BOARD	\$	7,500,094	\$	14,932,500	\$ 1,247,400
TOTAL ARIZONA EXPOSITION AND					
STATE FAIR FUND	\$	7,500,094	\$	14,932,500	\$ 1,247,400
STATE HOME FOR VETERANS' TRUST FUND	_				
DEPARTMENT OF VETERANS' SERVICE					
Operating Lump Sum Appropriation	\$	0	\$	11,445,500	\$ 0
Telemedicine Project	•	0		10,000	0
-				•	

A R	SUPPLEMENTAL PPROPRIATIONS, MID-YEAR REVERSIONS AND ADJUSTMENTS	AP	LAPSED NET APPROPRIATION APPROPRIATIONS EXPENDITURES AUTHORITY					JUNE 30, 2005 CONTINUING APPROPRIATION AUTHORITY			
\$	128,200	\$	6,825,800	\$	6,562,064	\$	263,736	\$	0		
	0		10,832,400		10,280,368		552,032		0		
	0		7,981,200		7,310,671		670,529		0		
	0		8,205,400		8,132,643		72,757		0		
	0		28,084,000		0		28,084,000		0		
	0		50,000		26,988		23,012		0		
	0		2,814,400		2,565,075		249,325		0		
	0 0		0 48,303		(4,909)		0		4,909 32,928		
	0		35,958		15,375 35,958		0		32,928		
	0		33,936		33,930		0		0		
	0		41,200		2,239		0		38,961		
	0		19,160		0		0		19,160		
	0		2,500,000		2,500,000		0		0		
	0		1,844		0		0		1,844		
	39,910		39,910		39,910		0		0		
\$	168,110	\$	67,479,586	\$	37,466,393	\$	29,915,391	\$	97,802		
\$	168,110	\$	67,479,586	\$	37,466,393	\$	29,915,391	\$	97,802		
\$	215,100	\$	15,147,600	\$	9,989,941	\$	5,157,659	\$	0		
·	0	,	1,247,400	·	1,203,300	•	0	·	44,100		
	0		1,137,190		0		0		1,137,190		
	0		1,209,700		0		0		1,209,700		
	0		1,029,664		0		0		1,029,664		
	0		862,140		0		0		862,140		
	0		963,800		0		0		963,800		
	0		902,900		0		0		902,900		
	0		721,500		0		0		721,500		
	0		673,200		0		0		673,200		
\$	215,100	\$	23,895,094	\$	11,193,241	\$	5,157,659	\$	7,544,194		
_	2.7										
\$	215,100	\$	23,895,094	\$	11,193,241	\$	5,157,659	\$	7,544,194		
\$	323,200	\$	11,768,700	\$	11,719,464	\$	49,236	\$	0		
	0		10,000		10,000		0		0		

STATE OF ARIZONA ENTERPRISE FUNDS

STATEMENT OF EXPENDITURES - APPROPRIATION TO ACTUAL BUDGETARY (LEGAL) BASIS FOR THE YEAR ENDED JUNE 30, 2005

	C(APP	ULY 1, 2004 DNTINUING PROPRIATION UTHORITY	АР	GENERAL PROPRIATIONS	PITAL OUTLAY ROPRIATIONS
Veterans' Home Contingency Administrative Adjustments		11,255 0		0 0	0 0
TOTAL DEPARTMENT OF VETERANS' SERVICES	\$	11,255	\$	11,455,500	\$ 0
TOTAL STATE HOME FOR VETERANS' TRUST FUND	\$	11,255	\$	11,455,500	\$ 0
TECHNOLOGY AND RESEARCH INITIATIVE FUND					
ARIZONA STATE UNIVERSITY Lease Purchase Payment - ASU East Lease Purchase Payment - ASU West	\$	0	\$	2,000,000 1,600,000	\$ 0
TOTAL ARIZONA STATE UNIVERSITY	\$	0	\$	3,600,000	\$ 0
TOTAL TECHNOLOGY AND RESEARCH INITIATIVE FUND	\$	0	\$	3,600,000	\$ 0
HEALTHCARE GROUP FUND					
ARIZONA HEALTH CARE COST CONTAINMENT SYSTEM Healthcare Group Administration	\$	0	\$	0	\$ 0
TOTAL ARIZONA HEALTH CARE COST CONTAINMENT SYSTEM	\$	0	\$	0	\$ 0
TOTAL HEALTHCARE GROUP FUND	\$	0	\$	0	\$ 0
ARIZONA CORRECTIONAL INDUSTRIES FUND					
STATE DEPARTMENT OF CORRECTIONS General Fund Transfer 2nd Regular Session Chapter 275	\$	0	\$	500,000	\$ 0
TOTAL DEPARTMENT OF CORRECTIONS	\$	0	\$	500,000	\$ 0
TOTAL STATE ARIZONA CORRECTIONAL INDUSTRIES FUND	\$	0	\$	500,000	\$ 0
TOTAL APPROPRIATED ENTERPRISE FUNDS	\$	7,616,625	\$	97,653,000	\$ 1,288,600

SUPPLEMENTAL APPROPRIATIONS, MID-YEAR REVERSIONS AND ADJUSTMENTS 0		AF	NET PROPRIATIONS	E	(PENDITURES	LAPSED PPROPRIATION AUTHORITY	JUNE 30, 2005 CONTINUING APPROPRIATION AUTHORITY		
		-	11,255		0	0		11,255	
	12,030		12,030		12,030	 0		0	
\$	335,230	\$	11,801,985	\$	11,741,494	\$ 49,236	\$	11,255	
\$	335,230	\$	11,801,985	\$	11,741,494	\$ 49,236	\$	11,255	
\$	0 0	\$	2,000,000 1,600,000	\$	2,000,000 1,600,000	\$ 0 0	\$	0 0	
\$	0	\$	3,600,000	\$	3,600,000	\$ 0	\$	0	
\$	0	\$	3,600,000	\$	3,600,000	\$ 0	\$	0	
\$	3,207,400	\$	3,207,400	\$	3,060,792	\$ 0	\$	146,608	
\$	3,207,400	\$	3,207,400	\$	3,060,792	\$ 0	\$	146,608	
\$	3,207,400	\$	3,207,400	\$	3,060,792	\$ 0	\$	146,608	
\$	0	\$	500,000	\$	500,000	\$ 0	\$	0	
\$	0	\$	500,000	\$	500,000	\$ 0	\$	0	
\$	0	\$	500,000	\$	500,000	\$ 0	\$	0	
\$	3,925,840	\$	110,484,065	\$	67,561,920	\$ 35,122,286	\$	7,799,859	

STATE OF ARIZONA INTERNAL SERVICES FUND STATEMENT OF EXPENDITURES - APPROPRIATION TO ACTUAL BUDGETARY (LEGAL) BASIS

FOR THE YEAR ENDED JUNE 30, 2005

	C(APF	ULY 1, 2004 ONTINUING PROPRIATION UTHORITY	AP	GENERAL PROPRIATIONS		AL OUTLAY
DEPARTMENT OF ADMINISTRATION		_				
RISK MANAGEMENT FUND						_
Operating Lump Sum Appropriation Attorney General Defense	\$	0 0	\$	7,169,300 7,549,600	\$	0
Risk Management Losses, Premiums and		U		7,549,600		U
Related Expenditures		0		55,945,700		0
Legislative, Executive and Judicial Public						
Building Land Trust		0		1,500,000		0
On Call Pay Settlement Agreement		0		0		0
Workers Compensation Losses, Premiums and Related Expenditures		0		23,044,400		0
Administrative Adjustments		0		23,044,400		0
		_				
TOTAL DEPARTMENT OF ADMINISTRATION						
RISK MANAGEMENT FUND	\$	0	\$	95,209,000	\$	0
DEPARTMENT OF ADMINISTRATION PERSONNEL DIVISION FUND						
Operating Lump Sum Appropriation	\$	0	\$	11,673,700	\$	0
HB1464 Personnel Reform	Ψ	273,045	Ψ	0	Ψ	0
Classification Pilot Program		122,454		0		0
Human Resources Information Solution		0		2,294,700		0
Human Resource Management System		0		0		0
TOTAL DEPARTMENT OF ADMINISTRATION						
PERSONNEL DIVISION FUND	\$	395,499	\$	13,968,400	\$	0
DEPARTMENT OF ADMINISTRATION						
SPECIAL EMPLOYEE HEALTH FUND						
Operating Lump Sum Appropriation	\$	0	\$	4,788,200	\$	0
Administrative Adjustments		0		0		0
TOTAL DEPARTMENT OF ADMINISTRATION						
SPECIAL EMPLOYEE HEALTH FUND	\$	0	\$	4,788,200	\$	0
DEPARTMENT OF ADMINISTRATION						
TECHNOLOGY AND TELECOMMUNICATIONS FUND	c	0	œ.	25 200 400	œ.	0
Operating Lump Sum Appropriation Administrative Adjustments	\$	0 0	\$	35,209,400 0	\$	0
, animoticative / agastine no	-		-			
TOTAL DEPARTMENT OF ADMINISTRATION						
TECHNOLOGY AND TELECOMMUNICATIONS FUND	\$	0	\$	35,209,400	\$	0
DEPARTMENT OF ADMINISTRATION						
MOTOR VEHICLE POOL REVOLVING FUND Operating Lump Sum Appropriation	\$	0	\$	11,780,800	\$	0
Public Alternative Fuels Refuel Station	Ψ	2,416	Ψ	0	Ψ	0
General Fund Transfer 2nd Regular Session Chapter 275		0		1,000,000		0
Administrative Adjustments		0		0		0
TOTAL DEPARTMENT OF ADMINISTRATION						
MOTOR VEHICLE POOL REVOLVING FUND	\$	2,416	\$	12,780,800	\$	0
	Ψ	2,710	Ψ	12,100,000	<u> </u>	0

SUPPLEMENTAL APPROPRIATIONS, MID-YEAR REVERSIONS AND ADJUSTMENTS	A	NET PPROPRIATIONS	E	XPENDITURES		LAPSED PROPRIATION AUTHORITY		JUNE 30, 2005 CONTINUING PPROPRIATION AUTHORITY
\$ 247,900 0	\$	7,417,200 7,549,600	\$	6,438,584 7,549,600	\$	978,616 0	\$	0
0		55,945,700		49,397,934		6,547,766		0
0 10,000,000		1,500,000 10,000,000		1,500,000 9,882,970		0 117,030		0 0
 0 169,367		23,044,400 169,367		21,666,304 169,367		1,378,096 0		0
\$ 10,417,267	\$	105,626,267	\$	96,604,759	<u>\$</u>	9,021,508	\$	0
\$ 184,500 0 0 0 0	\$	11,858,200 273,045 122,454 2,294,700 0	\$	11,695,472 0 0 2,294,700 26	\$	162,728 0 0 0 0 (26)	\$	0 273,045 122,454 0 0
\$ 184,500	\$	14,548,399	\$	13,990,198	\$	162,702	\$	395,499
\$ 47,800 364,040	\$	4,836,000 364,040	\$	4,819,736 364,040	\$	16,264 0	\$	0
\$ 411,840	\$	5,200,040	\$	5,183,776	\$	16,264	\$	0
\$ 284,100 101,920	\$	35,493,500 101,920	\$	25,460,035 101,920	\$	10,033,465 0	\$	0 0
\$ 386,020	\$	35,595,420	\$	25,561,955	<u>\$</u>	10,033,465	<u>\$</u>	0
\$ 25,200 0 0 547,910	\$	11,806,000 2,416 1,000,000 547,910	\$	8,822,957 0 1,000,000 547,910	\$	2,983,043 0 0	\$	0 2,416 0 0
\$ 573,110	\$	13,356,326	\$	10,370,867	\$	2,983,043	\$	2,416

INTERNAL SERVICES FUND

STATEMENT OF EXPENDITURES - APPROPRIATION TO ACTUAL BUDGETARY (LEGAL) BASIS

FOR THE YEAR ENDED JUNE 30, 2005

	CON ⁻ APPRO	/ 1, 2004 TINUING PRIATION HORITY	APP	GENERAL ROPRIATIONS		AL OUTLAY PRIATIONS
DEPARTMENT OF ADMINISTRATION						
SPECIAL SERVICES REVOLVING FUND State Boards Operating Lymp Sym Appropriation	\$	0	\$	283,000	\$	0
State Boards Operating Lump Sum Appropriation Administrative Adjustments	Φ 	0	Φ	203,000	Ψ	0
TOTAL DEPARTMENT OF ADMINISTRATION			·			
SPECIAL SERVICES REVOLVING FUND	\$	0	\$	283,000	\$	0
DEPARTMENT OF ADMINISTRATION						
FEDERAL SURPLUS MATERIALS REVOLVING FUND						
Operating Lump Sum Appropriation	\$	0	\$	352,100	\$	0
Administrative Adjustments		0		0		0
TOTAL DEPARTMENT OF ADMINISTRATION						
FEDERAL SURPLUS MATERIALS REVOLVING FUND	\$	0	\$	352,100	\$	0
DEPARTMENT OF ADMINISTRATION						
STATE SURPLUS MATERIALS REVOLVING FUND						
Operating Lump Sum Appropriation	\$	0	\$	1,078,500	\$	0
State Surplus Property Sales Proceeds		0		3,000,000		0
Administrative Adjustments		0		0		0
TOTAL DEPARTMENT OF ADMINISTRATION						
STATE SURPLUS MATERIALS REVOLVING FUND	\$	0	\$	4,078,500	\$	0
DEPARTMENT OF ECONOMIC SECURITY RISK MANAGEMENT FUND						
ADM Triagency Disaster Recovery	\$	0	\$	742,300	\$	0
TOTAL DEPARTMENT OF ECONOMIC SECURITY RISK MANAGEMENT FUND	\$	0	\$	742,300	\$	0
	Ψ		Ψ	742,300	Ψ	
STATE LAND DEPARTMENT						
RISK MANAGEMENT FUND						
Fire Equipment	\$	0	\$	1,200,000	\$	0
TOTAL STATE LAND DEPARTMENT						
RISK MANAGEMENT FUND	\$	0	\$	1,200,000	\$	0
DEPARTMENT OF PUBLIC SAFETY						
RISK MANAGEMENT FUND						
Triagency Disaster Recovery	\$	0	\$	296,200	\$	0
TOTAL DEPARTMENT OF PUBLIC SAFETY						
RISK MANAGEMENT FUND	\$	0	\$	296,200	\$	0
GOVERNMENT INFORMATION TECHNOLOGY AGENCY						
INFORMATION TECHNOLOGY FUND	c	^	¢.	0.504.700	¢.	^
Operating Lump Sum Appropriation	\$	0	\$	2,521,700	\$	0
TOTAL GOVERNMENT INFORMATION TECHNOLOGY						
AGENCY INFORMATION TECHNOLOGY FUND	¢	0	¢	2 521 700	¢	0
Gramman Lorinologi i Grab	Φ	U	φ	2,521,700	Φ	U

_	SUPPLEMENTAL APPROPRIATIONS, MID-YEAR REVERSIONS AND ADJUSTMENTS	API	NET PROPRIATIONS	DNS EXPENDITURES		LAPSED APPROPRIATION AUTHORITY		COI APPR	IE 30, 2005 NTINUING OPRIATION THORITY
\$	4,600 125	\$	287,600 125	\$	231,775 125	\$	55,825 0	\$	0
\$	4,725	\$	287,725	\$	231,900	\$	55,825	\$	0
\$	0 2	\$	352,100 2	\$	48,441 2	\$	303,659 0	\$	0 0
\$	2	\$	352,102	\$	48,443	\$	303,659	\$	0
\$	30,500 0 98,535	\$	1,109,000 3,000,000 98,535	\$	1,011,863 1,779,561 98,535	\$	97,137 1,220,439 0	\$	0 0 0
\$	129,035	\$	4,207,535	\$	2,889,959	\$	1,317,576	\$	0
\$	0_	\$	742,300	\$	381,084	\$	361,216	\$	0
\$	0	\$	742,300	\$	381,084	\$	361,216	\$	0
\$	0	\$	1,200,000	\$	917,138	\$	282,862	\$	0
\$	0	\$	1,200,000	\$	917,138	\$	282,862	\$	0
\$	0	\$	296,200	\$	286,736	\$	9,464	\$	0
\$	0	\$	296,200	\$	286,736	\$	9,464	\$	0
\$	24,200	\$	2,545,900	\$	2,214,117	\$	331,783	\$	0
\$	24,200	\$	2,545,900	\$	2,214,117	\$	331,783	\$	0

STATE OF ARIZONA INTERNAL SERVICES FUND STATEMENT OF EXPENDITURES - APPROPRIATION TO ACTUAL BUDGETARY (LEGAL) BASIS FOR THE YEAR ENDED JUNE 30, 2005

	C: APF	ULY 1, 2004 ONTINUING PROPRIATION UTHORITY	AP	GENERAL PROPRIATIONS	 AL OUTLAY
DEPARTMENT OF TRANSPORTATION TRANSPORTATION DEPARTMENT EQUIPMENT FUND Operating Lump Sum Appropriation - Highways Administrative Adjustments	\$	0	\$	33,721,700 0	\$ 0
TOTAL DEPARTMENT OF TRANSPORTATION TRANSPORTATION DEPARTMENT EQUIPMENT FUND	\$	0	\$	33,721,700	\$ 0
ARIZONA STATE LIBRARY, ARCHIVES AND PUBLIC RECORDS RECORDS SERVICES FUND Operating Lump Sum Appropriation FY04 - 05 Operating Lump Sum Appropriation FY01 - 02	\$	0 89,146	\$	663,000 0	\$ 0
Operating Lump Sum Appropriation FY00 - 01		135,650		0	 0
TOTAL ARIZONA STATE LIBRARY, ARCHIVES AND PUBLIC RECORDS RECORDS SERVICES FUND	\$	224,796	\$	663,000	\$ 0
TOTAL APPROPRIATED INTERNAL SERVICES FUND	\$	622,711	\$	205,814,300	\$ 0

API RE	JPPLEMENTAL PROPRIATIONS, MID-YEAR VERSIONS AND DJUSTMENTS	AF	NET PPROPRIATIONS	<u>E</u>	EXPENDITURES	AI	LAPSED PPROPRIATION AUTHORITY	JUNE 30, 2005 CONTINUING APPROPRIATION AUTHORITY		
\$	283,000 473,325	\$	34,004,700 473,325	\$	34,003,799 473,325	\$	901 0	\$	0	
\$	756,325	\$	34,478,025	\$	34,477,124	\$	901	\$	0	
\$	9,200 0 0	\$	672,200 89,146 135,650	\$	535,188 16,228 97,630	\$	0 0 0	\$	137,012 72,918 38,020	
\$	9,200	\$	896,996	\$	649,046	\$	0	\$	247,950	
\$	12,896,224	\$	219,333,235	\$	193,807,102	\$	24,880,268	\$	645,865	

THIS PAGE INTENTIONALLY LEFT BLANK

PERMANENT & FIDUCIARY FUNDS



THIS PAGE INTENTIONALLY LEFT BLANK

PERMANENT FUNDS

STATEMENT OF EXPENDITURES - APPROPRIATION TO ACTUAL BUDGETARY (LEGAL) BASIS FOR THE YEAR ENDED JUNE 30, 2005

	_	JULY 1, 2004 CONTINUING APPROPRIATION AUTHORITY	APF	GENERAL PROPRIATIONS		PITAL OUTLAY PROPRIATIONS
GENERAL GOVERNMENT	_					
DEPARTMENT OF ADMINISTRATION MINERS' HOSPITAL FUND						
Building Renewal Miners' Hospital Fund FY02 - 03 Arizona Pioneers' Home Plumbing Renovations	\$	38,656 8,919	\$	0	\$	0
TOTAL DEPARTMENT OF ADMINISTRATION MINERS' HOSPITAL FUND	\$	47,575	\$	0	\$	0
DEPARTMENT OF ADMINISTRATION LEGISLATIVE, EXECUTIVE AND JUDICIAL PUBLIC BUILDING LAND FUND						
Archives and History Building Pioneers' Home Plumbing Renovations	\$	0 359,578	\$	0 0	\$	1,600,000 0
TOTAL DEPARTMENT OF ADMINISTRATION LEGISLATIVE, EXECUTIVE AND JUDICIAL PUBLIC BUILDING LAND FUND	\$	359,578	\$	0	\$	1,600,000
TOTAL GENERAL GOVERNMENT	\$	407,153	\$	0	\$	1,600,000
HEALTH AND WELFARE	_					
DEPARTMENT OF HEALTH SERVICES STATE HOSPITAL LAND EARNINGS FUND						
Operating Lump Sum Appropriation	<u>\$</u>	0	\$	350,000	\$	0
TOTAL DEPARTMENT OF HEALTH SERVICES STATE HOSPITAL LAND EARNINGS FUND	\$	0	\$	350,000	\$	0
ARIZONA PIONEERS' HOME STATE CHARITABLE FUND						
Personal Services Employee Related Expenses Travel - In State Other Operating Expenditures Food	\$	0 0 0 0	\$	315,571 784,818 25,000 388,911 202,200	\$	0 0 0 0
Equipment Prescription Drugs		0		12,000 436,400		0
TOTAL ARIZONA PIONEERS' HOME STATE CHARITABLE FUND	\$	0	\$	2,164,900	\$	0
ARIZONA PIONEERS' HOME MINERS' HOSPITAL FUND Personal Services	\$	0	\$	919,300	\$	0
Employee Related Expenses	Ψ	0	Ŧ	384,000	₹	0

_	SUPPLEMENTAL APPROPRIATIONS, MID-YEAR REVERSIONS AND ADJUSTMENTS	AP	NET PROPRIATIONS	ONS EXPENDITURES			LAPSED PROPRIATION UTHORITY	JUNE 30, 2005 CONTINUING APPROPRIATION AUTHORITY	
\$	0	\$	38,656 8,919	\$	38,656 6,329	\$	0	\$	0 2,590
\$	0	\$	47,575	\$	44,985	\$	0	\$	2,590
\$	0	\$	1,600,000 359,578	\$	1,074,118 96,621	\$	0	\$	525,882 262,957
\$	0	\$	1,959,578	\$	1,170,739	\$	0	\$	788,839
\$	0	\$	2,007,153	\$	1,215,724	\$	0	\$	791,429
\$	0	\$	350,000	\$	177,526	\$	172,474	\$	0
\$	0	\$	350,000	\$	177,526	\$	172,474	\$	0
\$	0 0 0 0 0 0	\$	315,571 784,818 25,000 388,911 202,200 12,000 436,400	\$	315,571 784,818 22,240 388,903 186,632 12,000 279,943	\$	0 0 2,760 8 15,568 0 156,457	\$	0 0 0 0 0
\$	0	\$	2,164,900	\$	1,990,107	\$	174,793	\$	0
\$	25,800 0	\$	945,100 384,000	\$	852,455 271,515	\$	92,645 112,485	\$	0 0

PERMANENT FUNDS

STATEMENT OF EXPENDITURES - APPROPRIATION TO ACTUAL BUDGETARY (LEGAL) BASIS FOR THE YEAR ENDED JUNE 30, 2005

	A	JULY 1, 2004 CONTINUING PPROPRIATION AUTHORITY	AP	GENERAL PROPRIATIONS		PITAL OUTLAY ROPRIATIONS
Professional and Outside Services		0		129,300		0
Other Operating Expenditures		0		10,500		0
TOTAL ARIZONA PIONEERS' HOME						
MINERS' HOSPITAL FUND	\$	0	\$	1,443,100	\$	0
TOTAL HEALTH AND WELFARE	\$	0	\$	3,958,000	\$	0
EDUCATION						
ARIZONA STATE SCHOOLS FOR THE DEAF AND THE BLIND SCHOOLS FOR THE DEAF AND THE BLIND FUND						
Operating Lump Sum Appropriation - Tucson	\$	0	\$	5,965,000	\$	0
Operating Lump Sum Appropriation - Phoenix		0		5,132,300		0
Operating Lump Sum Appropriation - Administration Voucher Fund Adjustment		0		1,643,400 511,500		0
•		<u> </u>		311,300		
TOTAL ARIZONA STATE SCHOOLS FOR THE DEAF						
AND THE BLIND SCHOOLS FOR THE DEAF AND THE BLIND FUND	œ	0	æ	13,252,200	æ	0
CONCOCCION THE BEAT AND THE BEIND FOND	\$	0	\$	13,252,200	\$	0
DEPARTMENT OF EDUCATION						
PERMANENT STATE SCHOOL FUND						
Basic State Aid Entitlement	\$	0	\$	46,509,100	\$	0
TOTAL DEPARTMENT OF EDUCATION						
PERMANENT STATE SCHOOL FUND	\$	0	\$	46,509,100	\$	0
SCHOOL FACILITIES BOARD SCHOOL CAPITAL EQUITY FUND						
Building Inspections	\$	400,000	\$	0	\$	0
General Fund Transfer 2nd Regular Session Chapter 275		0		278,000		0
TOTAL SCHOOL FACILITIES BOARD						
SCHOOL CAPITAL EQUITY FUND	\$	400,000	\$	278,000	\$	0
SCHOOL FACILITIES BOARD						
DEFICIENCIES CORRECTION FUND	Φ.	45.000.000	•	0	Φ.	0
Deficiencies Correction	\$	15,000,000	\$	0	\$	0
TOTAL SCHOOL FACILITIES BOARD						
DEFICIENCIES CORRECTION FUND	\$	15,000,000	\$	0	\$	0
TOTAL EDUCATION	\$	15,400,000	\$	60,039,300	\$	0
10 INE EDUCATION	Ψ	10,700,000	Ψ	00,000,000	Ψ	0

API RE	JPPLEMENTAL PROPRIATIONS, MID-YEAR VERSIONS AND DJUSTMENTS	AP	NET PROPRIATIONS	E	KPENDITURES		LAPSED PROPRIATION UTHORITY	JUNE 30, 2005 CONTINUING PPROPRIATION AUTHORITY
	0		129,300 10,500		71,921 10,500		57,379 0	 0
\$	25,800	\$	1,468,900	\$	1,206,391	\$	262,509	\$ 0
\$	25,800	\$	3,983,800	\$	3,374,024	\$	609,776	\$ 0
\$	(235,000) 0 235,000 0	\$	5,730,000 5,132,300 1,878,400 511,500	\$	5,076,237 4,806,636 1,867,555 511,500	\$	653,763 325,664 10,845 0	\$ 0 0 0 0
\$	0	\$	13,252,200	\$	12,261,928	\$	990,272	\$ 0
\$	0	\$	46,509,100 46,509,100	\$	46,509,100 46,509,100	\$ \$	0	\$ 0
\$	0	\$	400,000 278,000	\$	0 236,834	\$	0 41,166	\$ 400,000
\$	0	\$	678,000	\$	236,834	\$	41,166	\$ 400,000
\$	0_	\$	15,000,000	\$	15,000,000	\$	0	\$ 0
\$	0	\$	15,000,000	\$	15,000,000	\$	0	\$ 0
\$	0	\$	75,439,300	\$	74,007,862	\$	1,031,438	\$ 400,000

STATE OF ARIZONA PERMANENT FUNDS

STATEMENT OF EXPENDITURES - APPROPRIATION TO ACTUAL BUDGETARY (LEGAL) BASIS FOR THE YEAR ENDED JUNE 30, 2005

JULY 1, 2004

	AF	CONTINUING PROPRIATION AUTHORITY	AP	GENERAL PROPRIATIONS	PROPRIATIONS
PROTECTION AND SAFETY	•				
STATE DEPARTMENT OF CORRECTIONS PENITENTIARY LAND FUND Operating Lump Sum Appropriation Administrative Adjustments	\$	0 0	\$	869,200 0	\$ 0 0
TOTAL STATE DEPARTMENT OF CORRECTIONS PENITENTIARY LAND FUND	\$	0	\$	869,200	\$ 0
STATE DEPARTMENT OF CORRECTIONS STATE CHARITABLE, PENAL AND REFORMATORY INSTITUTIONS FUND Operating Lump Sum Appropriation Operating Expenses Supplemental per SB 1400 State Charitable, Penal and Reformatory Land Earnings	\$	0 0 0	\$	570,000 0 220,000	\$ 0 0 0
TOTAL STATE DEPARTMENT OF CORRECTIONS STATE CHARITABLE, PENAL AND REFORMATORY INSTITUTIONS FUND	\$	0	\$	790,000	\$ 0
DEPARTMENT OF JUVENILE CORRECTIONS ENDOWMENTS AND LAND EARNINGS FUND Operating Lump Sum Appropriation	\$	0	<u>\$</u>	360,000	\$ 0
TOTAL DEPARTMENT OF JUVENILE CORRECTIONS ENDOWMENTS AND LAND EARNINGS FUND	\$	0	\$	360,000	\$ 0
TOTAL PROTECTION AND SAFETY	\$	0	\$	2,019,200	\$ 0
TOTAL APPROPRIATED PERMANENT FUNDS	\$	15,807,153	\$	66,016,500	\$ 1,600,000

SUPPLEMENTAL APPROPRIATIONS, MID-YEAR REVERSIONS AND ADJUSTMENTS		<u> </u>	NET PROPRIATIONS	A EXPENDITURES			LAPSED PROPRIATION AUTHORITY	JUNE 30, 2005 CONTINUING APPROPRIATION AUTHORITY		
\$	0 356,669	\$	869,200 356,669	\$	491,992 356,669	\$	377,208 0	\$	0	
\$	356,669	\$	1,225,869	\$	848,661	\$	377,208	\$	0	
\$	0 1,500,000 0	\$	570,000 1,500,000 220,000	\$	473,488 620,225 28,775	\$	96,512 879,775 191,225	\$	0 0 0	
\$	1,500,000	\$	2,290,000	\$	1,122,488	\$	1,167,512	\$	0	
\$	0	\$	360,000	\$	360,000	\$	0	\$	0	
\$	0	\$	360,000	\$	360,000	\$	0	\$	0	
\$	1,856,669	\$	3,875,869	\$	2,331,149	\$	1,544,720	\$	0	
\$	1,882,469	\$	85,306,122	\$	80,928,759	\$	3,185,934	\$	1,191,429	

FIDUCIARY FUNDS

STATEMENT OF EXPENDITURES - APPROPRIATION TO ACTUAL **BUDGETARY (LEGAL) BASIS** FOR THE YEAR ENDED JUNE 30, 2005

	JULY 1, 2004 CONTINUING APPROPRIATION AUTHORITY		AP	GENERAL PROPRIATIONS	CAPITAL OUTLAY APPROPRIATIONS		
GENERAL GOVERNMENT	_			_			
DEPARTMENT OF ADMINISTRATION CERTIFICATES OF PARTICIPATION FUND							
PLTO 1 Backfill Agency Relocations FY02 - 03	\$	325,183	\$	0	\$	0	
PLTO 1 Backfill Agency Relocations FY01 - 02 PLTO 1 Backfill Space Renovations		4 126,078		0		0 0	
PLTO 1 Project Management FY02 - 03		55,659		0		0	
PLTO 1 Project Management FY01 - 02		1_		0		0	
TOTAL DEPARTMENT OF ADMINISTRATION CERTIFICATES OF PARTICIPATION FUND	\$	506,925	\$	0	\$	0	
ATTORNEY GENERAL							
AGENCY SERVICES FUND							
Operating Lump Sum Appropriation	\$	0	\$	18,004,400	\$	0	
choramid anni de chiana	<u>-</u>		-		<u>*</u>		
TOTAL ATTORNEY GENERAL							
AGENCY SERVICES FUND	\$	0	\$	18,004,400	\$	0	
DEPARTMENT OF COMMERCE COMMERCE DEVELOPMENT BOND FUND							
Operating Lump Sum Appropriation	\$	0	\$	121,000	\$	0	
TOTAL DEPARTMENT OF COMMERCE COMMERCE DEVELOPMENT BOND FUND	\$	0	\$	121,000	\$	0	
STATE RETIREMENT SYSTEM							
STATE RETIREMENT SYSTEM ADMINISTRATION FUND							
Operating Lump Sum Appropriation	\$	0	\$	11,706,300	\$	0	
Public Employee Retirement Information System FY02 - 03		2,698,962		0		0	
Public Employee Retirement Information System FY01 - 02		1,435,151		0		0	
Burke Retirement Fund		320		0		0	
Health Insurance Premium Payment Information Technology Plan FY04 - 05		155,152 0		0 8,994,300		0 0	
Information Technology Plan FY03 - 04		6,448,232		0,994,300		0	
Automation Project Costs		369,630		0		0	
Automated Systems Development - Prior Years		2,153		0		0	
Administrative Adjustments		0		0		0	
TOTAL STATE RETIREMENT SYSTEM STATE RETIREMENT SYSTEM ADMINISTRATION FUND	\$	11,109,600	\$	20,700,600	\$	0	
STATE RETIREMENT SYSTEM							
LONG TERM DISABILITY TRUST FUND							
Operating Lump Sum Appropriation	\$	0	\$	2,897,700	\$	0	
Administrative Adjustments		0		0		0	
TOTAL STATE RETIREMENT SYSTEM						_	
LONG TERM DISABILITY TRUST FUND	\$	0	\$	2,897,700	\$	0	
DEPARTMENT OF REVENUE ESTATE AND UNCLAIMED PROPERTY FUND							
Operating Lump Sum Appropriation	\$	0	\$	1,458,200	\$	0	
Administrative Adjustments	7	0	r	0	*	0	
		<u> </u>		<u> </u>			
TOTAL DEPARTMENT OF REVENUE							
ESTATE AND UNCLAIMED PROPERTY FUND	\$	0	\$	1,458,200	\$	0	

SUPPLEMENTAL APPROPRIATIONS, MID-YEAR REVERSIONS AND ADJUSTMENTS		AP	NET PROPRIATIONS	E)	(PENDITURES		LAPSED PROPRIATION AUTHORITY	JUNE 30, 2005 CONTINUING APPROPRIATION AUTHORITY		
\$	0	\$	325,183	\$	80,417	\$	0	\$	244,766	
	0 0		4 126,078		0 19,676		0 0		4 106,402	
	0		55,659		0		0		55,659	
	0		1		0		0		1_	
\$	0	\$	506,925	\$	100,093	\$	0	\$	406,832	
_										
\$	268,900	\$	18,273,300	\$	17,704,213	\$	569,087	\$	0	
\$	268,900	\$	18,273,300	\$	17,704,213	\$	569,087	\$	0	
\$	1,700	\$	122,700	\$	98,323	\$	24,377	\$	0	
\$	1,700	\$	122,700	\$	98,323	\$	24,377	\$	0	
\$	172,500	\$	11,878,800	\$	11,815,377	\$	63,423	\$	0	
	0		2,698,962		382,699		0		2,316,263	
	0 0		1,435,151 320		1,435,031 0		0 0		120 320	
	0		155,152		142,048		0		13,104	
	57,600		9,051,900		1,505,000		0		7,546,900	
	0 0		6,448,232 369,630		3,846,953 0		0 0		2,601,279 369,630	
	0		2,153		0		0		2,153	
	202,871		202,871		202,871		0		0	
\$	432,971	\$	32,243,171	\$	19,329,979	\$	63,423	\$	12,849,769	
\$	0	\$	2,897,700	\$	2,456,147	\$	441,553	\$	0	
-	19,314		19,314		19,314	-	0		0	
\$	19,314	\$	2,917,014	\$	2,475,461	\$	441,553	\$	0	
\$	20,700 500	\$	1,478,900 500	\$	1,459,247 500	\$ 	19,653 0	\$	0	
\$	21,200	\$	1,479,400	\$	1,459,747	\$	19,653	\$	0	

FIDUCIARY FUNDS

STATEMENT OF EXPENDITURES - APPROPRIATION TO ACTUAL **BUDGETARY (LEGAL) BASIS** FOR THE YEAR ENDED JUNE 30, 2005

	(JULY 1, 2004 CONTINUING PPROPRIATION AUTHORITY	A	GENERAL PPROPRIATIONS	CAPITAL OUTLAY APPROPRIATIONS		
DEPARTMENT OF REVENUE							
LIABILITY SETOFF FUND							
Operating Lump Sum Appropriation Administrative Adjustments	\$	0	\$	386,000 0	\$	0	
Authinistrative Aujustinents		<u> </u>		<u> </u>			
TOTAL DEPARTMENT OF REVENUE		_					
LIABILITY SETOFF FUND	\$	0	\$	386,000	\$	0	
TOTAL GENERAL GOVERNMENT	\$	11,616,525	\$	43,567,900	\$	0	
HEALTH AND WELFARE							
ARIZONA HEALTH CARE COST CONTAINMENT SYSTEM ARIZONA HEALTH CARE COST CONTAINMENT SYSTEM FUND							
ADMINISTRATION Operating Lymp Sym Appropriation	c	0	¢	35,929,900	œ	0	
Operating Lump Sum Appropriation DOA Data Center Charges	\$	0	\$	3,992,800	\$	0	
Indian Advisory Council		0		101,500		0	
DES Eligibility		0		23,841,900		0	
DES Title XIX Pass Through		0		179,100		0	
Proposition 204 - Administration		0		4,887,700		0	
Proposition 204 - Pass Through Administration		0		13,487,100		0	
Office of Administrative Hearings ACUTE CARE		0		191,900		0	
Capitation		0		1,111,955,100		0	
Fee-for-Service FY04 - 05		0		311,642,100		0	
Fee-for-Service FY99 - 00		468,147		0		0	
Medicare Premiums		0		38,746,500		0	
Graduate Medical Education		0		14,264,000		0	
Disproportionate Share Payments		0		95,369,400		0	
Critical Access Hospitals Breast and Cervical Cancer Treatment Fed Administration		0 52,730		1,145,800 0		0	
Breast and Cervical Cancer Treatment Fed Program		745,860		0		0	
Breast and Cervical Cancer Treatment State Program		0		327,600		0	
Ticket to Work		0		2,647,700		0	
Mental Health - Adults FY91 - 92		45,368		0		0	
PROPOSITION 204							
Proposition 204 - Capitation		0		618,720,000		0	
Proposition 204 - Fee-for-Service		0		121,250,700		0	
Proposition 204 - Medicare Premiums Administrative Adjustments		0		9,322,000 0		0	
TOTAL ARIZONA HEALTH CARE COST CONTAINMENT SYSTEM				<u> </u>		<u> </u>	
ARIZONA HEALTH CARE COST CONTAINMENT SYSTEM FUND	œ.	4 040 405	œ	2 400 000 000	r.	^	
STSTEMT OND	\$	1,312,105	\$	2,408,002,800	\$	0	
ARIZONA HEALTH CARE COST CONTAINMENT SYSTEM LONG TERM CARE SYSTEM FUND							
Operating Lump Sum Appropriation	\$	0	\$	814,045,100	\$	0	
Board of Nursing	Ψ	0	Ψ	209,700	~	0	
Administrative Adjustments	_	0		0		0	
TOTAL ARIZONA HEALTH CARE COST CONTAINMENT							
SYSTEM							
LONG TERM CARE SYSTEM FUND	\$	0	\$	814,254,800	\$	0	
			-				

SUPPLEMENTAL APPROPRIATIONS, MID-YEAR REVERSIONS AND ADJUSTMENTS APPROPRIATIONS		<u></u>	EXPENDITURES	LAPSED PPROPRIATION AUTHORITY	JUNE 30, 2005 CONTINUING APPROPRIATION AUTHORITY		
\$	5,800 14	\$ 391,800 14	\$	360,994 14	\$ 30,806 0	\$	0
\$	5,814	\$ 391,814	\$	361,008	\$ 30,806	\$	0
\$	749,899	\$ 55,934,324	<u>\$</u>	41,528,824	\$ 1,148,899	\$	13,256,601
\$	248,200 0 2,100 550,600 2,600 1,716,300 378,900 63,400	\$ 36,178,100 3,992,800 103,600 24,392,500 181,700 6,604,000 13,866,000 255,300	\$	34,494,730 3,987,184 76,896 23,077,644 156,062 5,915,489 12,124,449 202,682	\$ 1,683,370 5,616 26,704 1,314,856 25,638 688,511 1,741,551 52,618	\$	0 0 0 0 0 0
	90,877,000 (4,395,850) 0 2,925,000 0 649,048 850 0 270,000 0 58,369,000 (8,041,448) 3,450,000 22,005,541	1,202,832,100 307,246,250 468,147 41,671,500 14,264,000 96,018,448 1,146,650 52,730 745,860 597,600 2,647,700 45,368 677,089,000 113,209,252 12,772,000 22,005,541		1,200,025,021 303,652,851 468,147 41,518,339 14,263,989 78,381,824 1,146,650 0 498,451 2,512,196 0 669,763,173 105,555,262 12,501,310 22,005,541	2,807,079 3,593,399 0 153,161 11 17,636,624 0 0 0 99,149 135,504 0 7,325,827 7,653,990 270,690 0		0 0 0 0 0 0 0 52,730 745,860 0 0 45,368
\$	169,071,241	\$ 2,578,386,146	\$	2,532,327,890	\$ 45,214,298	\$	843,958
\$	(129,500) 129,500 18,351,063	\$ 813,915,600 339,200 18,351,063	\$	772,776,907 339,200 18,351,063	\$ 41,138,693 0 0	\$	0 0 0
\$	18,351,063	\$ 832,605,863	\$	791,467,170	\$ 41,138,693	\$	0

FIDUCIARY FUNDS

STATEMENT OF EXPENDITURES - APPROPRIATION TO ACTUAL **BUDGETARY (LEGAL) BASIS** FOR THE YEAR ENDED JUNE 30, 2005

	C(APP	ULY 1, 2004 ONTINUING ROPRIATION UTHORITY	AP	GENERAL PROPRIATIONS		AL OUTLAY
ARIZONA HEALTH CARE COST CONTAINMENT SYSTEM						
AHCCCS DONATIONS FUND	œ	0	œ	2 272 700	æ	0
Health Care Group Administrative Adjustments	\$	0	\$	2,272,700 0	\$	0
, la limitation , la justino lito			-			
TOTAL ARIZONA HEALTH CARE COST CONTAINMENT						
SYSTEM AHCCCS DONATIONS FUND	œ.	0	æ	2 272 700	œ.	0
ANOCCO BONATIONO I GIND	\$	0	\$	2,272,700	\$	0
ARIZONA HEALTH CARE COST CONTAINMENT SYSTEM						
ARIZONA TOBACCO LITIGATION SETTLEMENT FUND						
Proposition 204 - Capitation	\$	0	\$	43,494,600	\$	0
TOTAL ARIZONA HEALTH CARE COST CONTAINMENT						
SYSTEM						
ARIZONA TOBACCO LITIGATION SETTLEMENT FUND	\$	0	\$	43,494,600	\$	0
ARIZONA HEALTH CARE COST CONTAINMENT SYSTEM						
BUDGET NEUTRALITY COMPLIANCE FUND Proposition 204 - Administration	\$	0	\$	5,566,700	\$	0
Proposition 204 - Administration	Φ		Φ	5,300,700	φ	<u> </u>
TOTAL ARIZONA HEALTH CARE COST CONTAINMENT						
SYSTEM						
BUDGET NEUTRALITY COMPLIANCE FUND	\$	0	\$	5,566,700	\$	0
ARIZONA HEALTH CARE COST CONTAINMENT SYSTEM						
TOBACCO PRODUCTS TAX FUND						
Proposition 204 - Capitation	\$	0	\$	30,068,200	\$	0
Proposition 204 - Fee-for-Service		0		24,173,600		0
Administrative Adjustments		0		0		0
TOTAL ARIZONA HEALTH CARE COST CONTAINMENT						
SYSTEM						
TOBACCO PRODUCTS TAX FUND	\$	0	\$	54,241,800	\$	0
DED A DEMENT OF FOONOMIC OFFICIALITY						
DEPARTMENT OF ECONOMIC SECURITY DEPARTMENT OF LABOR GRANT FUND						
ADM Workforce Investment Act Operating Lump Sum	\$	0	\$	0	\$	0
DERS Workforce Investment Act Operating Lump Sum		0		1,952,200		0
DERS Workforce Investment Act Programs		0		45,088,100		0
DERS Workforce Investment Act Discretionary DERS Jobs		0		4,881,000 2,000,000		0
DERG JUDS	-		-	2,000,000		<u> </u>
TOTAL DEPARTMENT OF ECONOMIC SECURITY						
DEPARTMENT OF LABOR GRANT FUND	\$	0	\$	53,921,300	\$	0
DED A DEMENT OF FOONOMIC OFFICIALITY						
DEPARTMENT OF ECONOMIC SECURITY FEDERAL TEMPORARY ASSISTANCE FOR NEEDY						
FAMILIES BLOCK GRANT						
ADMINISTRATION						
ADM Operating Lump Sum Appropriation	\$	0	\$	4,333,800	\$	0
ADM Finger Imaging		0		177,800		0
ADM Finger Imaging ADM Attorney General Legal Services		0		289,900 141,300		0
ADM High Performance Bonus		33,335		0		0
ADM Lease Purchase Equipment		0		645,000		0

APF RE	SUPPLEMENTAL APPROPRIATIONS, MID-YEAR REVERSIONS AND ADJUSTMENTS APPROPRIATIONS			E	XPENDITURES	LAPSED PROPRIATION AUTHORITY	JUNE 30, 2005 CONTINUING APPROPRIATION AUTHORITY		
\$	(2,272,700) 12,998	\$	0 12,998	\$	0 12,998	\$ 0	\$	0	
\$	(2,259,702)	\$	12,998	\$	12,998	\$ 0	\$	0	
\$	0	\$	43,494,600	\$	43,494,600	\$ 0	\$	0	
\$	0	\$	43,494,600	\$	43,494,600	\$ 0	\$	0	
\$	0	<u>\$</u>	5,566,700	<u></u> \$	5,566,700	\$ 0	\$	0_	
\$	0	\$	5,566,700	\$	5,566,700	\$ 0	\$	0	
\$	0 (2,300,000) 1,583,351	\$	30,068,200 21,873,600 1,583,351	\$	30,068,200 21,873,600 1,583,351	\$ 0 0 0	\$	0 0 0	
\$	(716,649)	\$	53,525,151	\$	53,525,151	\$ 0	\$	0	
\$	500,000 38,000 (175,000) (325,000) 0	\$	500,000 1,990,200 44,913,100 4,556,000 2,000,000	\$	0 0 40,753,049 1,958,283 0	\$ 500,000 1,990,200 4,160,051 2,597,717 2,000,000	\$	0 0 0 0	
<u>\$</u>	38,000	\$	53,959,300	\$	42,711,332	\$ 11,247,968	\$	0	
\$	0 0 (200,000) 0 0	\$	4,333,800 177,800 89,900 141,300 33,335 645,000	\$	3,497,459 60,966 24,672 60,799 5,476 206,052	\$ 836,341 116,834 65,228 80,501 0 438,948	\$	0 0 0 0 0 27,859	

STATE OF ARIZONA FIDUCIARY FUNDS

STATEMENT OF EXPENDITURES - APPROPRIATION TO ACTUAL

BUDGETARY (LEGAL) BASIS FOR THE YEAR ENDED JUNE 30, 2005

JULY 1, 2004 CONTINUING

	CONTINUING APPROPRIATION AUTHORITY	GENERAL APPROPRIATIONS	CAPITAL OUTLAY APPROPRIATIONS
BENEFITS AND MEDICAL ELIGIBILITY	·		
DBME Operating Lump Sum Appropriation	0	9,024,500	0
DBME TANF Cash Benefits	0	103,856,800	0
DBME TANF FLSA Supplemental	0	1,008,900	0
AGING AND COMMUNITY SERVICES			
DACS TANF Operating Lump Sum Appropriation	0	213,400	0
DACS Community and Emergency Services	0	5,424,900	0
DACS Coordinated Homeless Program	0	1,649,500	0
DACS Domestic Violence Prevention	0	5,120,700	0
DACS Marriage and Communication Skills	166,857	0	0
DACS Marriage Handbook	809	0	0
DACS Marriage Skills Training	22,960	0	0
DACS TANF Short-Term Crisis Services FY00 - 01	47,817	0	0
DACS TANF Short-Term Crisis Services FY99 - 00	2	0	0
DACS Coordinated Hunger Program	0	500,000	0
CHILDREN, YOUTH AND FAMILIES			
DCYF Operating Lump Sum Appropriation	0	20,267,100	0
DCYF Children Services	0	9,412,100	0
DCYF Attorney General Legal Services	0	48,700	0
DCYF TANF to SSBG	0	22,613,100	0
DCYF Family Builders TANF	0	5,200,000	0
DCYF Homeless Youth Intervention	0	400,000	0
DCYF Permanent Guardianship Subsidy	0	859,300	0
DCYF Substance Abuse Treatment	0	2,000,000	0
DCYF Adoption Services	0	5,186,100	0
DCYF Healthy Families	0	5,034,200	0
EMPLOYMENT AND REHABILITATION SERVICES			
DERS Operating Lump Sum Appropriation	0	4,893,200	0
DERS TANF Day Care Subsidy	0	620,300	0
DERS Jobs	0	17,316,600	0
DERS Work Related Transportation	0	302,200	0
DERS Child Care Sliding Fee Scales	2,676,118	0	0
Administrative Adjustments	0	0	0
TOTAL DEPARTMENT OF ECONOMIC SECURITY FEDERAL TEMPORARY ASSISTANCE FOR NEEDY			
FAMILIES BLOCK GRANT	\$ 2,947,898	\$ 226,539,400	\$ 0
DEPARTMENT OF ECONOMIC SECURITY			
CHILD SUPPORT ENFORCEMENT ADMINISTRATION FUND			
DCSE Operating Lump Sum Appropriation	\$ 0	\$ 34,834,900	\$ 0
DCSE Genetic Testing	0	723,600	0
DCSE Central Payment Processing	0	3,275,700	0
DCSE County Participation	0	6,845,200	0
DCSE Attorney General Legal Services	0	6,893,900	0
Administrative Adjustments	0	0	0
TOTAL DEPARTMENT OF ECONOMIC SECURITY CHILD SUPPORT ENFORCEMENT ADMINISTRATION			
FUND	\$ 0	\$ 52,573,300	\$ 0

AF RI	SUPPLEMENTAL PPROPRIATIONS, MID-YEAR EVERSIONS AND ADJUSTMENTS	AI	NET PPROPRIATIONS	E	XPENDITURES		LAPSED PPROPRIATION AUTHORITY	Al	JUNE 30, 2005 CONTINUING PPROPRIATION AUTHORITY
	3,000,000		12,024,500		8,972,703		3,051,797		0
	(12,000,000)		91,856,800		91,158,456		698,344		0
	(400,000)		608,900		517,053		91,847		0
	0		213,400		98,587		114,813		0
	0		5,424,900		4,127,254		1,297,646		0
	0		1,649,500		1,393,314		256,186		0
	0		5,120,700		3,861,283		1,259,417		0
	0		166,857		136,384		0		30,473
	0		809		84		0		725
	0		22,960		12,712		0		10,248
	0		47,817		0		0		47,817
	0		2		0		0		2
	0		500,000		442,260		57,740		0
	8,900,000		29,167,100		26,547,080		2,620,020		0
	(1,300,000)		8,112,100		6,073,614		2,038,486		0
	0		48,700		48,700		0		0
	0		22,613,100		17,186,189		5,426,911		0
	(700,000)		4,500,000		3,139,404		1,360,596		0
	0		400,000		226,750		173,250		0
	900,000		1,759,300		859,000		900,300		0
	0		2,000,000		1,699,305		300,695		0
	3,800,000		8,986,100		5,186,100		3,800,000		0
	0		5,034,200		0		5,034,200		0
	0		4,893,200		4,328,884		564,316		0
	0		620,300		0		620,300		0
	(2,000,000)		15,316,600		12,633,983		2,682,617		0
	0		302,200		292,692		9,508		0
	0		2,676,118		1,600,000		0		1,076,118
	30,053,996		30,053,996		30,053,996		0		0
\$	30,053,996	\$	259,541,294	\$	224,451,211	\$	33,896,841	\$	1,193,242
\$	(127,400)	\$	34,707,500	\$	26,983,200	\$	7,724,300	\$	0
Ψ	(60,000)	7	663,600	*	280,984	Ψ.	382,616	*	0
	0		3,275,700		1,771,707		1,503,993		0
	0		6,845,200		5,053,758		1,791,442		0
	493,600		7,387,500		5,983,962		1,403,538		0
	9,773,081		9,773,081		9,773,081		0		0
\$	10,079,281	\$	62,652,581	\$	49,846,692	\$	12,805,889	\$	0

STATE OF ARIZONA

FIDUCIARY FUNDS

STATEMENT OF EXPENDITURES - APPROPRIATION TO ACTUAL **BUDGETARY (LEGAL) BASIS** FOR THE YEAR ENDED JUNE 30, 2005

DEPARTMENT OF ECONOMIC SECURITY		C APF	ULY 1, 2004 ONTINUING PROPRIATION UTHORITY	AP	GENERAL PROPRIATIONS		AL OUTLAY
TO Operating Lump Sum Appropriation	DEPARTMENT OF ECONOMIC SECURITY						
LTC Case Management		•		•	00.005.000	•	
LTC Hame and Community Based Services 0 419,832,500 0 0 15,297,700 0 0 15,297,700 0 0 15,297,700 0 0 15,297,700 0 0 15,297,700 0 0 15,297,700 0 0 0 0 0 0 0 0 0		\$		\$		\$	
Color Colo							
LTC Medical Services	· · · · · · · · · · · · · · · · · · ·						
DDD Home and Community Based Services 0							
DDD Training Program at Coolidge 0 2,395,500 0 DDD State Funded Long Term Care Services 0 21,034,000 0 TOTAL DEPARTMENT OF ECONOMIC SECURITY LONG TERM CARE SYSTEM FUND \$ 0 \$ 608,573,300 \$ 0 DEPARTMENT OF ECONOMIC SECURITY INDIRECT COST RECOVERY FUND \$ 0 \$ 1,000,000 \$ 0 TOTAL DEPARTMENT OF ECONOMIC SECURITY INDIRECT COST RECOVERY FUND \$ 0 \$ 1,000,000 \$ 0 TOTAL DEPARTMENT OF ECONOMIC SECURITY INDIRECT COST RECOVERY FUND \$ 0 \$ 1,000,000 \$ 0 DEPARTMENT OF ECONOMIC SECURITY ARIZONA JOB TRAINING FUND \$ 0 \$ 2,069,300 \$ 0 DEPARTMENT OF ECONOMIC SECURITY ARIZONA JOB TRAINING FUND \$ 0 \$ 3,856,800 \$ 0 DEPARTMENT OF ECONOMIC SECURITY FEDERAL CHILD CARE AND DEVELOPMENT BLOCK GRANT S 0 \$ 3,856,800 \$ 0 DEPARTMENT OF ECONOMIC SECURITY FEDERAL CHILD CARE AND DEVELOPMENT	LTC Arizona Training Program at Coolidge		0		11,304,400		0
DDD State Funded Long Term Care Services 0 21,034,000 0 Administrative Adjustments 0 0 0 0 TOTAL DEPARTMENT OF ECONOMIC SECURITY LONG TERM CARE SYSTEM FUND \$ 0 \$ 608,573,300 \$ 0 DEPARTMENT OF ECONOMIC SECURITY INDIRECT COST RECOVERY FUND \$ 0 \$ 1,000,000 \$ 0 DEPARTMENT OF ECONOMIC SECURITY INDIRECT COST RECOVERY FUND \$ 0 \$ 1,000,000 \$ 0 DEPARTMENT OF ECONOMIC SECURITY INDIRECT COST RECOVERY FUND \$ 0 \$ 0 0 0 DEPARTMENT OF ECONOMIC SECURITY \$ 0 \$ 2,063,300 \$ 0 <td>DDD Home and Community Based Services</td> <td></td> <td>0</td> <td></td> <td>848,100</td> <td></td> <td>0</td>	DDD Home and Community Based Services		0		848,100		0
Administrative Adjustments							
TOTAL DEPARTMENT OF ECONOMIC SECURITY							
LONG TERM CARE SYSTEM FUND	Administrative Adjustments		0		0		0
LONG TERM CARE SYSTEM FUND	TOTAL DEPARTMENT OF ECONOMIC SECURITY						
DEPARTMENT OF ECONOMIC SECURITY INDIRECT COST RECOVERY FUND ADM Statewide Cost Allocation Plan Fund \$ 0 \$ 1,000,000 \$ 0 TOTAL DEPARTMENT OF ECONOMIC SECURITY INDIRECT COST RECOVERY FUND \$ 0 \$ 1,000,000 \$ 0 DEPARTMENT OF ECONOMIC SECURITY INDIRECT COST RECOVERY FUND \$ 0 \$ 1,000,000 \$ 0 DEPARTMENT OF ECONOMIC SECURITY ARIZONA JOB TRAINING FUND \$ 0 \$ 2,063,300 \$ 0 DERS Operating Lump Sum Appropriation \$ 0 \$ 2,063,300 \$ 0 DERS Operating Lump Sum Appropriation \$ 0 \$ 1,793,500 0 0 Administrative Adjustments 0 0 1,793,500 0 0 Administrative Adjustments 0 0 0 1,793,500 0 0 TOTAL DEPARTMENT OF ECONOMIC SECURITY ARIZONA JOB TRAINING FUND \$ 0 \$ 3,856,800 \$ 0 DEPARTMENT OF ECONOMIC SECURITY FEDERAL CHILID CARE AND DEVELOPMENT BLOCK GRANT ADM Operating Lump Sum Appropriation \$ 0 0 1,049,300 \$ 0 DERS Tonshional Child Care 0 0 32,911,900 0 0 DERS Tonshional Child Care 0 0 32,911,900 0 0 DERS Tonshional Child Care 0 0 32,911,900 0 0 DERS Tonshional Child Care 0 0 61,866,900 0 TOTAL DEPARTMENT OF ECONOMIC SECURITY FEDERAL CHILD CARE AND DEVELOPMENT BLOCK GRANT S 0 \$ 104,268,500 \$ 0 DEPARTMENT OF HEALTH SERVICES FEDERAL TEMPORARY ASSISTANCE FOR NEEDY FAMILIES BLOCK GRANT \$ 0 \$ 104,268,500 \$ 0 TOTAL DEPARTMENT OF HEALTH SERVICES FEDERAL TEMPORARY ASSISTANCE FOR NEEDY FAMILIES BLOCK GRANT \$ 0 \$ 104,268,500 \$ 0 TOTAL DEPARTMENT OF HEALTH SERVICES FEDERAL TEMPORARY ASSISTANCE FOR NEEDY FAMILIES BLOCK GRANT \$ 0 \$ 0 \$ 0 \$ 0 \$ 0 \$ TOTAL DEPARTMENT OF HEALTH SERVICES FEDERAL TEMPORARY ASSISTANCE FOR NEEDY FAMILIES BLOCK GRANT \$ 0 \$ 0 \$ 0 \$ 0 \$ 0 \$ 0 \$ 0 \$ 0 \$ 0 \$		\$	0	\$	608 573 300	\$	0
NDIRECT COST RECOVERY FUND ADM Statewide Cost Allocation Plan Fund \$ 0 \$ 1,000,000 \$ 0 0		Ψ		Ψ	000,070,000	Ψ	
NDIRECT COST RECOVERY FUND ADM Statewide Cost Allocation Plan Fund \$ 0 \$ 1,000,000 \$ 0 0	DEPARTMENT OF ECONOMIC SECURITY						
TOTAL DEPARTMENT OF ECONOMIC SECURITY INDIRECT COST RECOVERY FUND DEPARTMENT OF ECONOMIC SECURITY ARIZONA JOB TRAINING FUND DERS Operating Lump Sum Appropriation \$ 0 \$ 2,063,300 \$ 0 0 DERS Jobs 0 1,793,500 0 0 Administrative Adjustments 0 0 1,793,500 0 0 0 0 0 0 0 0 0 0 0 0 0 0 0 0 0 0							
INDIRECT COST RECOVERY FUND \$ 0 \$ 1,000,000 \$ 0 0	ADM Statewide Cost Allocation Plan Fund	\$	0	\$	1,000,000	\$	0
INDIRECT COST RECOVERY FUND \$ 0 \$ 1,000,000 \$ 0 0							
DEPARTMENT OF ECONOMIC SECURITY							
ARIZONA JOB TRAINING FUND DERS Operating Lump Sum Appropriation \$ 0 \$ 2,063,300 \$ 0 DERS Jobs 0 1,793,500 0 Administrative Adjustments 0 0 1,793,500 0 TOTAL DEPARTMENT OF ECONOMIC SECURITY ARIZONA JOB TRAINING FUND \$ 0 \$ 3,856,800 \$ 0 DEPARTMENT OF ECONOMIC SECURITY FEDERAL CHILD CARE AND DEVELOPMENT BLOCK GRANT ADM Operating Lump Sum Appropriation \$ 0 1,049,300 \$ 0 ADM Attorney General Legal Services 0 15,300 0 DERS Operating Lump Sum Appropriation 0 8,425,100 0 DERS Operating Lump Sum Appropriation 0 8,425,100 0 DERS Operating Lump Sum Appropriation 0 0 8,425,100 0 DERS Day Care Subsidy 0 0 61,866,900 0 TOTAL DEPARTMENT OF ECONOMIC SECURITY FEDERAL CHILD CARE AND DEVELOPMENT BLOCK GRANT \$ 0 \$ 104,268,500 \$ 0 DEPARTMENT OF HEALTH SERVICES FEDERAL TEMPORARY ASSISTANCE FOR NEEDY FAMILIES BLOCK GRANT TANF Perinatal Services FY99 - 00 \$ 46,969 \$ 0 \$ 0	INDIRECT COST RECOVERY FUND	\$	0	\$	1,000,000	\$	0
ARIZONA JOB TRAINING FUND DERS Operating Lump Sum Appropriation \$ 0 \$ 2,063,300 \$ 0 DERS Jobs 0 1,793,500 0 Administrative Adjustments 0 0 1,793,500 0 TOTAL DEPARTMENT OF ECONOMIC SECURITY ARIZONA JOB TRAINING FUND \$ 0 \$ 3,856,800 \$ 0 DEPARTMENT OF ECONOMIC SECURITY FEDERAL CHILD CARE AND DEVELOPMENT BLOCK GRANT ADM Operating Lump Sum Appropriation \$ 0 1,049,300 \$ 0 ADM Attorney General Legal Services 0 15,300 0 DERS Operating Lump Sum Appropriation 0 8,425,100 0 DERS Operating Lump Sum Appropriation 0 8,425,100 0 DERS Operating Lump Sum Appropriation 0 0 8,425,100 0 DERS Day Care Subsidy 0 0 61,866,900 0 TOTAL DEPARTMENT OF ECONOMIC SECURITY FEDERAL CHILD CARE AND DEVELOPMENT BLOCK GRANT \$ 0 \$ 104,268,500 \$ 0 DEPARTMENT OF HEALTH SERVICES FEDERAL TEMPORARY ASSISTANCE FOR NEEDY FAMILIES BLOCK GRANT TANF Perinatal Services FY99 - 00 \$ 46,969 \$ 0 \$ 0							
DERS Operating Lump Sum Appropriation \$ 0 \$ 2,063,300 \$ 0 DERS Jobs 0 1,793,500 0 Administrative Adjustments 0 0 0 TOTAL DEPARTMENT OF ECONOMIC SECURITY ARIZONA JOB TRAINING FUND \$ 0 \$ 3,856,800 \$ 0 DEPARTMENT OF ECONOMIC SECURITY FEDERAL CHILD CARE AND DEVELOPMENT BLOCK GRANT ADM Operating Lump Sum Appropriation \$ 0 1,049,300 \$ 0 ADM Altorney General Legal Services 0 15,300 0 DERS Operating Lump Sum Appropriation 0 8,425,100 0 DERS Transitional Child Care 0 32,911,900 0 DERS Transitional Child Care 0 61,866,900 0 TOTAL DEPARTMENT OF ECONOMIC SECURITY FEDERAL CHILD CARE AND DEVELOPMENT BLOCK GRANT \$ 0 \$ 104,268,500 \$ 0 DEPARTMENT OF HEALTH SERVICES FEDERAL TEMPORARY ASSISTANCE FOR NEEDY FAMILIES BLOCK GRANT TANF Perinatal Services FY99 - 00 \$ 46,969 \$ 0 \$ 0 TOTAL DEPARTMENT OF HEALTH SERVICES FEDERAL TEMPORARY ASSISTANCE FOR NEEDY							
DERS Jobs 0 1,793,500 0 Administrative Adjustments 0 0 0 TOTAL DEPARTMENT OF ECONOMIC SECURITY ARIZONA JOB TRAINING FUND \$ 0 \$3,856,800 \$ 0 DEPARTMENT OF ECONOMIC SECURITY FEDERAL CHILD CARE AND DEVELOPMENT BLOCK GRANT ADM Operating Lump Sum Appropriation \$ 0 1,049,300 \$ 0 ADM Attorney General Legal Services 0 15,300 0 0 ADM Attorney General Legal Services 0 15,300 0 0 DERS Operating Lump Sum Appropriation 0 8,425,100 0 0 DERS Transitional Child Care 0 32,911,900 0 0 0 DERS Day Care Subsidy 0 61,866,900 0 </td <td></td> <td>c</td> <td>0</td> <td>c</td> <td>2 063 300</td> <td>c</td> <td>0</td>		c	0	c	2 063 300	c	0
Administrative Adjustments		φ		φ		φ	
TOTAL DEPARTMENT OF ECONOMIC SECURITY ARIZONA JOB TRAINING FUND S							
ARIZONA JOB TRAINING FUND \$ 0 \$ 3,856,800 \$ 0	,						
DEPARTMENT OF ECONOMIC SECURITY	TOTAL DEPARTMENT OF ECONOMIC SECURITY						
FEDERAL CHILD CARE AND DEVELOPMENT BLOCK GRANT ADM Operating Lump Sum Appropriation \$ 0 1,049,300 \$ 0 ADM Attorney General Legal Services 0 15,300 0 DERS Operating Lump Sum Appropriation 0 8,425,100 0 DERS Operating Lump Sum Appropriation 0 8,425,100 0 DERS Transitional Child Care 0 32,911,900 0 DERS Day Care Subsidy 0 61,866,900 0 TOTAL DEPARTMENT OF ECONOMIC SECURITY FEDERAL CHILD CARE AND DEVELOPMENT BLOCK GRANT \$ 0 \$104,268,500 \$ 0 DEPARTMENT OF HEALTH SERVICES FEDERAL TEMPORARY ASSISTANCE FOR NEEDY FAMILIES BLOCK GRANT TANF Perinatal Services FY99 - 00 \$ 46,969 \$ 0 \$ 0 TOTAL DEPARTMENT OF HEALTH SERVICES FEDERAL TEMPORARY ASSISTANCE FOR NEEDY	ARIZONA JOB TRAINING FUND	\$	0	\$	3,856,800	\$	0
FEDERAL CHILD CARE AND DEVELOPMENT BLOCK GRANT ADM Operating Lump Sum Appropriation \$ 0 1,049,300 \$ 0 ADM Attorney General Legal Services 0 15,300 0 DERS Operating Lump Sum Appropriation 0 8,425,100 0 DERS Operating Lump Sum Appropriation 0 8,425,100 0 DERS Transitional Child Care 0 32,911,900 0 DERS Day Care Subsidy 0 61,866,900 0 TOTAL DEPARTMENT OF ECONOMIC SECURITY FEDERAL CHILD CARE AND DEVELOPMENT BLOCK GRANT \$ 0 \$104,268,500 \$ 0 DEPARTMENT OF HEALTH SERVICES FEDERAL TEMPORARY ASSISTANCE FOR NEEDY FAMILIES BLOCK GRANT TANF Perinatal Services FY99 - 00 \$ 46,969 \$ 0 \$ 0 TOTAL DEPARTMENT OF HEALTH SERVICES FEDERAL TEMPORARY ASSISTANCE FOR NEEDY							
GRANT ADM Operating Lump Sum Appropriation \$ 0 1,049,300 \$ 0 ADM Attorney General Legal Services 0 15,300 0 DERS Operating Lump Sum Appropriation 0 8,425,100 0 DERS Transitional Child Care 0 32,911,900 0 DERS Day Care Subsidy 0 61,866,900 0 TOTAL DEPARTMENT OF ECONOMIC SECURITY FEDERAL CHILD CARE AND DEVELOPMENT BLOCK GRANT \$ 0 \$ 104,268,500 \$ 0 DEPARTMENT OF HEALTH SERVICES FEDERAL TEMPORARY ASSISTANCE FOR NEEDY FAMILIES BLOCK GRANT TOTAL DEPARTMENT OF HEALTH SERVICES FEDERAL TEMPORARY ASSISTANCE FOR NEEDY							
ADM Operating Lump Sum Appropriation \$ 0 1,049,300 \$ 0 ADM Attorney General Legal Services 0 15,300 0 DERS Operating Lump Sum Appropriation 0 8,425,100 0 DERS Transitional Child Care 0 32,911,900 0 DERS Day Care Subsidy 0 61,866,900 0 TOTAL DEPARTMENT OF ECONOMIC SECURITY FEDERAL CHILD CARE AND DEVELOPMENT BLOCK GRANT \$ 0 \$ 104,268,500 \$ 0 DEPARTMENT OF HEALTH SERVICES FEDERAL TEMPORARY ASSISTANCE FOR NEEDY FAMILIES BLOCK GRANT TANF Perinatal Services FY99 - 00 \$ 46,969 \$ 0 \$ 0 TOTAL DEPARTMENT OF HEALTH SERVICES FEDERAL TEMPORARY ASSISTANCE FOR NEEDY							
ADM Attorney General Legal Services 0 15,300 0 DERS Operating Lump Sum Appropriation 0 8,425,100 0 DERS Transitional Child Care 0 32,911,900 0 DERS Day Care Subsidy 0 61,866,900 0 TOTAL DEPARTMENT OF ECONOMIC SECURITY FEDERAL CHILD CARE AND DEVELOPMENT BLOCK GRANT \$ 0 \$104,268,500 \$ 0 DEPARTMENT OF HEALTH SERVICES FEDERAL TEMPORARY ASSISTANCE FOR NEEDY FAMILIES BLOCK GRANT TANF Perinatal Services FY99 - 00 \$ 46,969 \$ 0 \$ 0 TOTAL DEPARTMENT OF HEALTH SERVICES FEDERAL TEMPORARY ASSISTANCE FOR NEEDY \$ 50 \$ 0 TOTAL DEPARTMENT OF HEALTH SERVICES FEDERAL TEMPORARY ASSISTANCE FOR NEEDY		æ	0		1 040 200	æ	0
DERS Operating Lump Sum Appropriation 0 8,425,100 0 DERS Transitional Child Care 0 32,911,900 0 DERS Day Care Subsidy 0 61,866,900 0 TOTAL DEPARTMENT OF ECONOMIC SECURITY FEDERAL CHILD CARE AND DEVELOPMENT BLOCK GRANT \$ 0 \$104,268,500 \$ 0 DEPARTMENT OF HEALTH SERVICES FEDERAL TEMPORARY ASSISTANCE FOR NEEDY FAMILIES BLOCK GRANT TANF Perinatal Services FY99 - 00 \$ 46,969 \$ 0 \$ 0 TOTAL DEPARTMENT OF HEALTH SERVICES FEDERAL TEMPORARY ASSISTANCE FOR NEEDY	· · · · · · · · · · · · · · · · · · ·	Ф				Ф	
DERS Transitional Child Care DERS Day Care Subsidy TOTAL DEPARTMENT OF ECONOMIC SECURITY FEDERAL CHILD CARE AND DEVELOPMENT BLOCK GRANT S DEPARTMENT OF HEALTH SERVICES FEDERAL TEMPORARY ASSISTANCE FOR NEEDY FAMILIES BLOCK GRANT TANF Perinatal Services FY99 - 00 \$ 46,969 \$ 0 \$ 0							
DERS Day Care Subsidy 0 61,866,900 0 TOTAL DEPARTMENT OF ECONOMIC SECURITY FEDERAL CHILD CARE AND DEVELOPMENT BLOCK GRANT \$ 0 \$ 104,268,500 \$ 0 DEPARTMENT OF HEALTH SERVICES FEDERAL TEMPORARY ASSISTANCE FOR NEEDY FAMILIES BLOCK GRANT TANF Perinatal Services FY99 - 00 \$ 46,969 \$ 0 \$ 0 TOTAL DEPARTMENT OF HEALTH SERVICES FEDERAL TEMPORARY ASSISTANCE FOR NEEDY			-				-
FEDERAL CHILD CARE AND DEVELOPMENT BLOCK GRANT \$ 0 \$ 104,268,500 \$ 0 DEPARTMENT OF HEALTH SERVICES FEDERAL TEMPORARY ASSISTANCE FOR NEEDY FAMILIES BLOCK GRANT TANF Perinatal Services FY99 - 00 \$ 46,969 \$ 0 \$ 0 TOTAL DEPARTMENT OF HEALTH SERVICES FEDERAL TEMPORARY ASSISTANCE FOR NEEDY	DERS Day Care Subsidy						
FEDERAL CHILD CARE AND DEVELOPMENT BLOCK GRANT \$ 0 \$ 104,268,500 \$ 0 DEPARTMENT OF HEALTH SERVICES FEDERAL TEMPORARY ASSISTANCE FOR NEEDY FAMILIES BLOCK GRANT TANF Perinatal Services FY99 - 00 \$ 46,969 \$ 0 \$ 0 TOTAL DEPARTMENT OF HEALTH SERVICES FEDERAL TEMPORARY ASSISTANCE FOR NEEDY							
GRANT \$ 0 \$ 104,268,500 \$ 0 DEPARTMENT OF HEALTH SERVICES FEDERAL TEMPORARY ASSISTANCE FOR NEEDY FAMILIES BLOCK GRANT TANF Perinatal Services FY99 - 00 \$ 46,969 \$ 0 \$ 0 TOTAL DEPARTMENT OF HEALTH SERVICES FEDERAL TEMPORARY ASSISTANCE FOR NEEDY							
DEPARTMENT OF HEALTH SERVICES FEDERAL TEMPORARY ASSISTANCE FOR NEEDY FAMILIES BLOCK GRANT TANF Perinatal Services FY99 - 00 \$ 46,969 \$ 0 \$ 0 TOTAL DEPARTMENT OF HEALTH SERVICES FEDERAL TEMPORARY ASSISTANCE FOR NEEDY		•		•	404.000.500	•	•
FEDERAL TEMPORARY ASSISTANCE FOR NEEDY FAMILIES BLOCK GRANT TANF Perinatal Services FY99 - 00 \$ 46,969 \$ 0 \$ 0 TOTAL DEPARTMENT OF HEALTH SERVICES FEDERAL TEMPORARY ASSISTANCE FOR NEEDY	GRANT	\$	0	\$	104,268,500	\$	0
FEDERAL TEMPORARY ASSISTANCE FOR NEEDY FAMILIES BLOCK GRANT TANF Perinatal Services FY99 - 00 \$ 46,969 \$ 0 \$ 0 TOTAL DEPARTMENT OF HEALTH SERVICES FEDERAL TEMPORARY ASSISTANCE FOR NEEDY	DEDARTMENT OF HEALTH OFFINIORS						
FAMILIES BLOCK GRANT TANF Perinatal Services FY99 - 00 \$ 46,969 TOTAL DEPARTMENT OF HEALTH SERVICES FEDERAL TEMPORARY ASSISTANCE FOR NEEDY							
TANF Perinatal Services FY99 - 00 \$ 46,969 \$ 0 \$ 0 TOTAL DEPARTMENT OF HEALTH SERVICES FEDERAL TEMPORARY ASSISTANCE FOR NEEDY							
TOTAL DEPARTMENT OF HEALTH SERVICES FEDERAL TEMPORARY ASSISTANCE FOR NEEDY		\$	46 969	\$	0	\$	0
FEDERAL TEMPORARY ASSISTANCE FOR NEEDY		<u> </u>	10,000		<u> </u>	<u> </u>	
	TOTAL DEPARTMENT OF HEALTH SERVICES						
FAMILIES BLOCK GRANT \$ 46,969 \$ 0 \$ 0							
	FAMILIES BLOCK GRANT	\$	46,969	\$	0	\$	0

_	SUPPLEMENTAL APPROPRIATIONS, MID-YEAR REVERSIONS AND ADJUSTMENTS	AF	NET PPROPRIATIONS	E	XPENDITURES	Al	LAPSED PPROPRIATION AUTHORITY	JUNE 30, 2005 CONTINUING APPROPRIATION AUTHORITY
\$	1,927,800 (2,877,600) (6,981,700) (1,235,600) 5,004,900 4,346,500 0 64,500 2,300 89,899	\$	28,923,100 25,359,700 412,850,800 14,062,100 87,638,400 15,650,900 848,100 2,455,000 21,036,300 89,899	\$	0 0 0 0 0 0 0 6,715 18,949,485 89,899	\$	28,923,100 25,359,700 412,850,800 14,062,100 87,638,400 15,650,900 848,100 2,448,285 2,086,815 0	\$ 0 0 0 0 0 0 0 0
\$	340,999	\$	608,914,299	\$	19,046,099	\$	589,868,200	\$ 0
\$	0	\$	1,000,000	\$	0	\$	1,000,000	\$ 0_
\$	0	\$	1,000,000	\$	0	\$	1,000,000	\$ 0
\$	57,600 0 1,019,600	\$	2,120,900 1,793,500 1,019,600	\$	2,120,900 1,793,500 1,019,600	\$	0 0 0	\$ 0 0 0
\$	1,077,200	\$	4,934,000	\$	4,934,000	\$	0	\$ 0
\$	3,900 100 202,600 4,000,000 (4,000,000)	\$	1,053,200 15,400 8,627,700 36,911,900 57,866,900	\$	1,032,642 6,322 8,627,604 33,373,598 57,137,058	\$	20,558 9,078 96 3,538,302 729,842	\$ 0 0 0 0
\$	206,600	\$	104,475,100	\$	100,177,224	\$	4,297,876	\$ 0
\$	0	\$	46,969	\$	0_	\$	0	\$ 46,969
\$	0	\$	46,969	\$	0	\$	0	\$ 46,969

STATE OF ARIZONA

FIDUCIARY FUNDS

STATEMENT OF EXPENDITURES - APPROPRIATION TO ACTUAL **BUDGETARY (LEGAL) BASIS** FOR THE YEAR ENDED JUNE 30, 2005

	_	JULY 1, 2004 CONTINUING APPROPRIATION AUTHORITY	A	GENERAL PPROPRIATIONS		AL OUTLAY
DEPARTMENT OF HEALTH SERVICES ARIZONA STATE HOSPITAL LAND FUND Operating Lump Sum Appropriation	\$	0	\$	7,169,300	\$	0
Community Placement Treatment Arizona State Hospital Corrective Action Plan Administrative Adjustments		0 0 0		1,130,700 0 0		0 0 0
TOTAL DEPARTMENT OF HEALTH SERVICES ARIZONA STATE HOSPITAL LAND FUND	\$	0	\$	8,300,000	\$	0
DEPARTMENT OF HEALTH SERVICES BUILDING RENEWAL FUND						
Building Renewal - Tucson FY02 - 03 Building Renewal - Tucson FY00 - 01 Building Renewal - Tucson FY99 - 00 Building Renewal - Tucson FY98 - 99	\$	78,900 6,109 37,168 2,221	\$	0 0 0 0	\$	0 0 0 0
TOTAL DEPARTMENT OF HEALTH SERVICES BUILDING RENEWAL FUND	\$	124,398	\$	0	\$	0
DEPARTMENT OF HEALTH SERVICES DISPROPORTIONATE SHARE PAYMENT FUND Arizona State Hospital Accreditation	\$	3,140	\$	0	\$	0
TOTAL DEPARTMENT OF HEALTH SERVICES DISPROPORTIONATE SHARE PAYMENT FUND	\$	3,140	\$	0	\$	0
DEPARTMENT OF HEALTH SERVICES INDIRECT COST FUND	•		•	0.054.400	•	
Indirect Cost Fund Indirect Costs AHCCCS - Children's Rehabilitative Services General Fund Transfer 2nd Regular Session Chapter 275	\$ 	0 0 0	\$	6,954,100 350,000 2,000,000	\$	0 0 0
TOTAL DEPARTMENT OF HEALTH SERVICES INDIRECT COST FUND	\$	0	\$	9,304,100	\$	0
DEPARTMENT OF HEALTH SERVICES FEDERAL CHILD CARE AND DEVELOPMENT BLOCK GRANT						
Assurance and Licensure Administrative Adjustments	\$	0	\$	708,400 0	\$	0
TOTAL DEPARTMENT OF HEALTH SERVICES FEDERAL CHILD CARE AND DEVELOPMENT BLOCK GRANT	\$	0	\$	708,400	\$	0
DEPARTMENT OF VETERANS' SERVICES STATE VETERANS' CEMETERY FUND Administrative Adjustments	\$	0	\$	0	\$	0
TOTAL DEPARTMENT OF VETERANS' SERVICES STATE VETERANS' CEMETERY FUND	\$	0	\$	0	\$	0
TOTAL HEALTH AND WELFARE	\$	4,434,510	\$	4,396,878,500	\$	0

SUPPLEMENTAL APPROPRIATIONS, MID-YEAR REVERSIONS AND ADJUSTMENTS	A	NET PPROPRIATIONS	 EXPENDITURES	A	LAPSED PPROPRIATION AUTHORITY	JUNE 30, 2005 CONTINUING APPROPRIATION AUTHORITY			
\$ 0 0 1,281,400 17,779	\$	7,169,300 1,130,700 1,281,400 17,779	\$ 7,124,869 1,130,700 883,340 17,779	\$	44,431 0 0 0	\$	0 0 398,060 0		
\$ 1,299,179	\$	9,599,179	\$ 9,156,688	\$	44,431	\$	398,060		
\$ 0 0 0 0	\$	78,900 6,109 37,168 2,221	\$ 0 0 0 0	\$	78,900 0 0 0	\$	0 6,109 37,168 2,221		
\$ 0	\$	124,398	\$ 0	\$	78,900	\$	45,498		
\$ 0	\$	3,140	\$ 0	\$	0	\$	3,140		
\$ 0	\$	3,140	\$ 0	\$	0	\$	3,140		
\$ 99,700 0 0	\$	7,053,800 350,000 2,000,000	\$ 5,384,257 244,502 2,000,000	\$	1,669,543 105,498 0	\$	0 0 0		
\$ 99,700	\$	9,403,800	\$ 7,628,759	\$	1,775,041	\$	0		
\$ 12,700 17,988	\$	721,100 17,988	\$ 658,341 17,988	\$	62,759 0	\$	0		
\$ 30,688	\$	739,088	\$ 676,329	\$	62,759	\$	0		
\$ 65	\$	65	\$ 65	\$	0	\$	0		
\$ 65	\$	65	\$ 65	\$	0	\$	0		
\$ 227,671,661	\$	4,628,984,671	\$ 3,885,022,908	\$	741,430,896	\$	2,530,867		

STATE OF ARIZONA FIDUCIARY FUNDS

STATEMENT OF EXPENDITURES - APPROPRIATION TO ACTUAL BUDGETARY (LEGAL) BASIS FOR THE YEAR ENDED JUNE 30, 2005

	C(APP	JLY 1, 2004 DNTINUING ROPRIATION UTHORITY	AF	GENERAL PPROPRIATIONS		AL OUTLAY
INSPECTION AND REGULATION						
CORPORATION COMMISSION						
ARIZONA ARTS TRUST FUND	•				•	•
Operating Lump Sum Appropriation	\$	0	\$	39,500	\$	0
TOTAL CORPORATION COMMISSION						
ARIZONA ARTS TRUST FUND	\$	0	\$	39,500	\$	0
TOTAL INSPECTION AND REGULATION	\$	0	\$	39,500	\$	0
EDUCATION	_					
BOARD OF MEDICAL STUDENT LOANS						
MEDICAL STUDENT LOANS FUND Medical Student Loans	\$	0	\$	13,200	\$	0
		_	<u></u>	,		
TOTAL BOARD OF MEDICAL STUDENT LOANS MEDICAL STUDENT LOANS FUND	\$	0	\$	13,200	\$	0
, 0. 0,	Ψ		Ψ	13,200	Ψ	
ARIZONA STATE UNIVERSITY						
UNIVERSITY COLLECTIONS FUND		_	_			_
East Campus - Operating Lump Sum Appropriation Main Campus - Operating Lump Sum Appropriation	\$	0 0	\$	10,352,800 167,563,100	\$	0 0
West Campus - Operating Lump Sum Appropriation		0		15,858,800		0
				.,,	-	
TOTAL ARIZONA STATE UNIVERSITY UNIVERSITY COLLECTIONS FUND	•	•	•	400 == 4 =00	•	•
UNIVERSITY COLLECTIONS FUND	\$	0	\$	193,774,700	\$	0
NORTHERN ARIZONA UNIVERSITY						
UNIVERSITY COLLECTIONS FUND						
Main Campus - Operating Lump Sum Appropriation	\$	0	\$	35,861,400	\$	0
TOTAL NORTHERN ARIZONA UNIVERSITY						
UNIVERSITY COLLECTIONS FUND	\$	0	\$	35,861,400	\$	0
UNIVERSITY OF ARIZONA						
UNIVERSITY OF ARIZONA UNIVERSITY COLLECTIONS FUND						
Main Campus - Operating Lump Sum Appropriation	\$	0	\$	98,421,800	\$	0
Agriculture		0	·	7,117,200		0
Sierra Vista Campus		0		1,362,700		0
HEALTH SCIENCES CENTER		0		12 160 200		0
Operating Lump Sum Appropriation		<u> </u>		12,160,300		0
TOTAL UNIVERSITY OF ARIZONA						
UNIVERSITY COLLECTIONS FUND	\$	0	\$	119,062,000	\$	0
TOTAL EDUCATION	_	•	•	040 744 005	•	_
TOTAL EDUCATION	\$	0	\$	348,711,300	\$	0


SUPPLEMENTAL APPROPRIATIONS, MID-YEAR REVERSIONS AND ADJUSTMENTS		AP	NET PROPRIATIONS	<u>E</u>	XPENDITURES	LAPSED PROPRIATION AUTHORITY	CO APPI	NE 30, 2005 INTINUING ROPRIATION ITHORITY
\$	1,200	\$	40,700	\$	40,683	\$ 17	\$	0
\$	1,200	\$	40,700	\$	40,683	\$ 17	\$	0
\$	1,200	\$	40,700	\$	40,683	\$ 17	\$	0
\$	0	\$	13,200	\$	13,193	\$ 7	\$	0
\$	0	\$	13,200	\$	13,193	\$ 7	\$	0
\$	0 0 0	\$	10,352,800 167,563,100 15,858,800	\$	10,352,800 167,563,100 15,461,209	\$ 0 0 397,591	\$	0 0 0
\$	0	\$	193,774,700	\$	193,377,109	\$ 397,591	\$	0
\$	0_	\$	35,861,400	\$	35,813,564	\$ 47,836	\$	0
\$	0	\$	35,861,400	\$	35,813,564	\$ 47,836	\$	0
\$	(4,652,400) 1,125,900 99,900 3,426,600	\$	93,769,400 8,243,100 1,462,600 15,586,900	\$	93,043,028 4,666,100 1,462,600 15,586,900	\$ 726,372 3,577,000 0	\$	0 0 0
\$	3,426,600	\$	119,062,000	\$	114,758,628	\$ 4,303,372	\$	0
\$	0	\$	348,711,300	\$	343,962,494	\$ 4,748,806	\$	0

STATE OF ARIZONA FIDUCIARY FUNDS STATEMENT OF EXPENDITURES - APPROPRIATION TO ACTUAL BUDGETARY (LEGAL) BASIS FOR THE YEAR ENDED JUNE 30, 2005

PROTECTION AND SAFETY	AF	JULY 1, 2004 CONTINUING PPROPRIATION AUTHORITY	AI	GENERAL PPROPRIATIONS	TAL OUTLAY OPRIATIONS
PROTECTION AND SAFETT	•				
STATE DEPARTMENT OF CORRECTIONS STATE EDUCATION FUND FOR CORRECTIONAL EDUCATION					
Operating Lump Sum Appropriation	\$	0	\$	1,541,800	\$ 0
TOTAL STATE DEPARTMENT OF CORRECTIONS STATE EDUCATION FUND FOR CORRECTIONAL EDUCATION	\$	0	\$	1,541,800	\$ 0
DEPARTMENT OF PUBLIC SAFETY COUNTY TRANSPORTATION CONTRIBUTION FUND					
Operating Lump Sum Appropriation	\$	0	\$	13,006,800	\$ 0
TOTAL DEPARTMENT OF PUBLIC SAFETY COUNTY TRANSPORTATION CONTRIBUTION FUND	\$	0	\$	13,006,800	\$ 0
DEPARTMENT OF PUBLIC SAFETY					
SEX OFFENDER MONITORING FUND Operating Lump Sum Appropriation	\$	0	\$	331,000	\$ 0
TOTAL DEPARTMENT OF PUBLIC SAFETY SEX OFFENDER MONITORING FUND	\$	0	\$	331,000	\$ 0
TOTAL PROTECTION AND SAFETY	\$	0	\$	14,879,600	\$ 0
TOTAL APPROPRIATED FIDUCIARY FUNDS	\$	16,051,035	\$	4,804,076,800	\$ 0

SUPPLEMENTAL APPROPRIATIONS, MID-YEAR REVERSIONS AND ADJUSTMENTS		AI	NET APPROPRIATIONS EXPENDITURES			LAPSED PPROPRIATION AUTHORITY	AF	JUNE 30, 2005 CONTINUING APPROPRIATION AUTHORITY		
\$	0	\$	1,541,800	\$	1,356,869	\$ 184,931	\$	0		
\$	0	\$	1,541,800	\$	1,356,869	\$ 184,931	\$	0		
\$	0	\$	13,006,800	\$	13,006,800	\$ 0	\$	0_		
\$	0	\$	13,006,800	\$	13,006,800	\$ 0	\$	0		
\$	12,000	\$	343,000	\$	125,000	\$ 218,000	\$	0		
\$	12,000	\$	343,000	\$	125,000	\$ 218,000	\$	0		
\$	12,000	\$	14,891,600	\$	14,488,669	\$ 402,931	\$	0		
\$	228,434,760	\$	5,048,562,595	\$	4,285,043,578	\$ 747,731,549	\$	15,787,468		

THIS PAGE INTENTIONALLY LEFT BLANK



Note 1. - Summary of Significant Accounting Policies

The accounting policies of the State of Arizona (State) are in conformity with generally accepted accounting principles as applicable to governmental units and are consistent with the Arizona Revised Statutes. Although accounts are separately maintained for each fund in the accompanying financial statements, funds that have similar characteristics have been combined into fund types. The following is a summary of the more significant accounting policies:

A. Fund Accounting

The accounts of the State are organized on the basis of funds and account groups, each of which is considered a separate accounting entity. The operations of each fund are accounted for with a separate set of self-balancing accounts that comprise its assets, liabilities, fund equity, revenues, and expenditures or expenses. They are grouped into three broad fund categories as follows:

GOVERNMENTAL FUNDS

GENERAL FUND A self-balancing set of accounts used to account for all financial resources

except those required to be accounted for in another fund.

SPECIAL REVENUE FUNDS A self-balancing set of accounts used to account for the proceeds of specific

revenue sources (other than expendable trusts) that are legally restricted to

expenditures for specified purposes.

PROPRIETARY FUNDS

ENTERPRISE FUNDS A self-balancing set of accounts used to account for operations that are

financed and operated in a manner similar to private business enterprises.

INTERNAL SERVICE FUNDS A self-balancing set of accounts used to account for the financing of goods and

services provided by one department to other state departments of

governments.

PERMANENT AND FIDUCIARY FUNDS

PERMANENT FUNDS A self-balancing set of accounts used to account primarily for activity related to

grants made to the State for schools and public institutions.

FIDUCIARY FUNDS A self-balancing set of accounts used to account for assets held by the State in

a trustee capacity or as an agent for individuals, private organizations and other

governments.

B. Basis of Accounting

All Funds are reported on a cash basis of accounting in accordance with State law. Under the cash basis of accounting, revenues and expenditures are recognized when recorded in the State's central accounting system. No allowance has been made to revenues or expenditures for unrecorded accounts receivable, accounts payable, deferred revenue or any other balance sheet item. Disbursements of appropriated monies, including related operating transfers, are reported as expenditures. The commitment for continuing appropriations is reported as a reservation of Fund Balance.

Note 1. - Summary of Significant Accounting Policies (Continued)

C. Reporting Entity

The accompanying General Fund cash basis financial statements include transactions of the following funds and accounts:

General Fund - General Operations
Department of Revenue Excise and Transaction Privilege Tax Fund
Disproportionate Share Fund
Veterans' Nursing Home Fund
Tobacco Settlement Account
Budget Stabilization Fund
School Accountability Account (Proposition 301)

Unless otherwise noted, these notes are to accompany and explain the financial statement activity presented for the General Fund only (as defined above).

D. Budgets and Appropriations Accounting

The State follows these procedures in establishing the budgetary data reflected in the financial statements:

- 1. Annually the Governor submits to the Legislature a proposed operating and capital outlay budget for the fiscal year commencing the following July 1. This document includes proposed expenditures and the means of financing them. Some agency budgets are approved for two fiscal years at a time on a biennial cycle.
- 2. Public hearings are then conducted during legislative sessions.
- 3. Prior to July 1, the budget is enacted through passage and approval of bills containing appropriations.
- 4. Appropriation accounting is then employed as a management tool to monitor the appropriated monies.

Note 2. - Description of Financial Statements

- A. The accompanying financial statements include a balance sheet and statements of revenues, expenditures, and changes in fund balance for the General Fund.
- B. The Statement of Expenditures Appropriation to Actual, Budgetary (Legal) Basis is presented for all appropriations. The Capital Outlay Statement of Expenditures Appropriation to Actual includes all capital appropriations for the General Fund and the Capital Outlay Stabilization Fund.
- C. Administrative Adjustments and Relief Bill line items are not included in this detailed schedule since they are authorized specifically by A.R.S. § 35-191 and would add undue complexity to the schedule. Administrative Adjustments are shown as Note 8 to the financial statements.

Note 3. - Description of Selected Columns

A. Supplemental Appropriations and Adjustments

The column titled Supplemental Appropriations, Mid-Year Reversions and Adjustments shown on the Statement of Expenditures - Appropriations to Actual include the following:

Supplemental and Special Appropriations which are either the additional spending authority (appropriation) granted by the Legislature after an original appropriation is approved or other Session Law appropriations granted by the Legislature to a State agency or department for a specific program or purpose.

Transfers and adjustments which are the movements of monies or spending authority between funds, departments, programs and within programs in accordance with the Arizona Revised Statutes.

Mid-year reversions which are the returning of spending authority (appropriation) originally granted to a State agency or department through the appropriation process prior to the completion of the granted spending period.

B. Lapsed Appropriations

In accordance with A.R.S. § 35-190, except as otherwise provided by law, all appropriations lapse after the close of the fiscal year. The unused spending authority (appropriation) which was originally granted to a State agency or department through the appropriation process expires. The term "reversion" is sometimes used in reference to these lapsed appropriations. The amount of lapsed appropriations from the General Fund for FY05 is \$110,911,992 from General Operations.

C. Continuing Appropriations

A continuing appropriation is a spending authority that, once established, is automatically renewed without further legislative action, period after period, until altered or revoked. In the State of Arizona, continuing appropriations are primarily for construction or other projects that take longer than one year to complete. The total General Fund continuing appropriations of \$60,686,335 includes \$60,159,054 from General Operations, \$266,640 from Capital Outlay, and \$260,641 from the Tobacco Settlement Account.

D. Significant Transactions Subsequent to Fiscal Year End

The Department of Corrections received an appropriation for \$2,000,000 in Laws 2005, First Regular Session, Chapter 300 (HB2776, Section 14). The bill did not contain an emergency clause, therefore, the appropriation was not effective until the general effective date of August 12, 2005.

The FY05 appropriation was loaded on August 12, 2005 and the entire appropriation was expended by the end of September 2005.

Note 4. - Budget Stabilization Fund

A.R.S. § 35-144 established the Budget Stabilization Fund (BSF) in 1990. The BSF is sometimes referred to as the rainy day fund. The purpose of the BSF is to normalize (over time) the fluctuations of the State's high and low growth rates. The amount of cash transferred to or from the BSF and the General Fund - General Operations is established by statutory formula. No operating expenditures may occur in the BSF. Interest earned on pooled investments with the State Treasurer is the basic revenue source of the BSF.

The maximum cash balance in the BSF is 7.0% of the cash basis General Fund revenue at the conclusion of fiscal year 2004-2005, including interest earnings. The balance of the BSF at July 1, 2004 was \$13.5 million. In lieu of the statutory contribution calculation, the Legislature provided for a net increase to the BSF of approximately \$147.3 million. The June 30, 2005, cash balance of the BSF (approximately \$160.9 million) has been reflected as Restricted for Budget Stabilization Fund on the balance sheet, with a corresponding amount being included in Cash and Investments with the State Treasurer.

Laws 2000, Seventh Special Session, Chapter 1, Section 37 authorized transfers from the BSF to fund payments made for alternative fuel tax credits and alternative fuel cost reimbursements to consumers. Throughout the fiscal year, the Department of Revenue reported and the State Treasurer transferred from the BSF to the tax refund account of the General Fund the amount of verified alternative fuel related tax credits claimed in the preceding calendar month not used to offset income taxes under Title 43, Arizona Revised Statutes. The total transferred during FY05 for alternative fuel related tax credits was approximately \$1.5 million. This activity is included in the \$147.3 million net increase referred to above.

Note 5. - Tobacco Settlement Account

In a letter dated May 15, 2000, the State Treasurer was notified that state-specific finality as defined in the National Tobacco Litigation Master Settlement Agreement had occurred. In fiscal year 2000, the State of Arizona received approximately \$120 million from this settlement. These monies were deposited in a separate fund established under A.R.S. § 35-142 to segregate and account for tobacco settlement monies. This fund was treated as an account of the General Fund for financial reporting purposes beginning in FY00.

The 44th Legislature additionally appropriated \$78 million of tobacco settlement monies. In Laws 1999, First Regular Session, Chapter 313, \$8 million was appropriated to the Arizona Health Care Cost Containment System to reimburse healthcare group plans. Laws 2000, Fifth Special Session, Chapter 2 appropriated a combined total of \$70 million to the Department of Health Services, consisting of \$50 million to the Serious Mental Illness Services Fund and \$20 million for children's behavioral health services. This law was not affected by Proposition 204 of the 2000 General Election. Approximately \$69.74 million has been spent. The remaining balance of approximately \$0.26 million appropriated to the children's behavioral health services is reflected as Reserved for Continuing Appropriations – Tobacco Settlement Account in the Fund Balance section of the balance sheet.

As a result of the 2000 General Election, Proposition 204 received voter approval to allocate all tobacco settlement monies to fund expanded AHCCCS eligibility, six public health programs, and subject to availability of monies, other legislature appropriated programs that benefit the health of Arizona residents, in that order. Proposition 204 added A.R.S. § 36-2901.02, which created the Arizona Tobacco Litigation Settlement Fund to receive all of Arizona's share of the tobacco settlement estimated at \$3.2 billion, payable in annual installments over the next 25 years. Accordingly, subsequent to the enactment of Proposition 204, tobacco settlement receipts have been deposited directly into this new non-appropriated fund and are not accounted for as a component of the General Fund.

Note 6. - ADOT Board Funding Obligations

Laws 1999, First Regular Session, Chapter 189, Section 12, authorized the Transportation Board to deliver non-negotiable Board funding obligations and required the State Treasurer to purchase the obligations. However, if operating monies in the State General Fund fall below an \$800 million average over the previous twelve consecutive months, the State Treasurer is not required to purchase Transportation Board funding obligations.

Laws 2001, First Regular Session, Chapter 238 amended the principal amount for fiscal year 2004-2005 to be not more than \$200 million that matures no later than four calendar years after delivery of the obligations. As of June 30, 2005, the total amount outstanding is \$200 million. The monies derived from the Board funding obligations are to be made available for the highway expansion and extension loan program pursuant to A.R.S. § 28-7676.

A.R.S. § 35-313 allows the State Treasurer to call the investment in the Transportation Board funding obligations if operating monies fall below \$200 million. The Transportation Board shall repay the obligations from its available resources and may reissue them under the same terms and conditions that they were originally issued.

Note 7. - Combining Financial Statements

The following schedules provide additional detail related to the combination of fund information for financial statement presentation. The General Operating Fund consists of four components: General Fund (General Operations); Department of Revenue Excise and Transaction Privilege Tax Fund; Disproportionate Share Fund; and Veterans' Nursing Home Fund. The School Accountability (Proposition 301) Account is shown in a separate column.

STATE OF ARIZONA GENERAL FUND COMBINING BALANCE SHEET AS OF JUNE 30, 2005 (expressed in thousands)

	General Operating Fund	Sett	Tobacco Settlement Account (Prop. 301)		Budget Stabilization Fund		 Total General Fund	
ASSETS								
Cash With The State Treasurer Cash Not With The State Treasurer	\$ 686,017 331	\$	261 -	\$	13,398	\$	160,873	\$ 860,549 331
TOTAL ASSETS	\$ 686,348	\$	261	\$	13,398	\$	160,873	\$ 860,880
FUND BALANCE								
Restricted: Budget Stabilization Fund School Accountability Account (Proposition 301) –	\$ -	\$	-	\$	-	\$	160,873	\$ 160,873
Continuing Appropriations Collections In Excess of Appropriations	-		-		13,398		- -	13,398
Reserved For: Continuing Appropriations – General Continuing Appropriations –	47,028		-		-		-	47,028
Tobacco Settlement Account Revolving Funds Unreserved	- 331 638,989		261 - -		- - -		- - -	 261 331 638,989
TOTAL FUND BALANCE	\$ 686,348	\$	261	\$	13,398	\$	160,873	\$ 860,880

Note 7. – Combining Financial Statements (Continued)

STATE OF ARIZONA GENERAL FUND COMBINING STATEMENT OF CHANGES IN FUND BALANCE FOR THE FISCAL YEAR ENDED JUNE 30, 2005 (expressed in thousands)

	General Operating Fund	Sett	bacco lement count	Acc A	School ountability Account rop. 301)		Budget abilization Fund		Total General Fund
FUND BALANCE JULY 1, 2004	\$ 390,505	\$	834	\$	7,728	\$	13,545	\$	412,612
CHANGES IN FUND BALANCE:									
Revenues	\$ 7,638,488	\$	_	\$	85,835	\$	_	\$	7,724,323
Expenditures	(7,497,576)		(573)		(80,165)		-	((7,578,314)
Other Financing Sources/Uses:									
Operating Transfers In	146,931		-		-		156,491		303,422
Budget Stabilization Fund							000		000
Interest Earnings Operating Transfer Out –	-		-		-		323		323
Alternative Fuel Recovery	_		_		_		(1,486)		(1,486)
Transfer to General Fund	8,000		_		<u>-</u>		(8,000)		(1,400)
TOTAL CHANGES IN FUND							(0,000)	-	
BALANCE	\$ 295,843	\$	(573)	\$	5,670	\$	147,328	\$	448,268
		•	004	•	40.000	•	400.000	_	
FUND BALANCE JUNE 30, 2005	\$ 686,348	\$	261	\$	13,398	\$	160,873	\$	860,880

Note 8. – Administrative Adjustments

The following expenditures were made in accordance with ARS § 35-191 during the fiscal year 2004-2005 for obligations incurred fiscal year 2003-2004 and, therefore related to the appropriations for fiscal year 2003-2004.

	А	Administrative djustments for Fiscal Year 2003-2004 Appropriations
GENERAL GOVERNMENT		
Department of Administration Attorney General Office of the Governor Supreme Court Personnel Board Department of Revenue Secretary of State State Board of Tax Appeals State Treasurer	\$	145,415 11,454 418 49,250 111 26,378 19,535 23
		821,662
TOTAL GENERAL GOVERNMENT	\$	1,074,246
HEALTH AND WELFARE Arizona Health Care Cost Containment System Department of Economic Security Department of Environmental Quality Department of Health Services Arizona Commission of Indian Affairs Department of Veterans' Services	\$	1,279,825 5,673,568 833 1,505,361 3,277 2
TOTAL HEALTH AND WELFARE	\$	8,462,866
INSPECTION AND REGULATION Department of Agriculture State Banking Department Department of Building and Fire Safety Corporation Commission Department of Insurance State Mine Inspector Arizona Department of Racing Department of Weights and Measures	\$	10,969 1,263 472 23,944 21,233 2,835 1,501 6,504
TOTAL INSPECTION AND REGULATION	\$	68,721

Note 8. – Administrative Adjustments (Continued)

	Administrative Adjustments for Fiscal Year 2003-2004 Appropriations	
EDUCATION		
State Board for Charter Schools	\$	2,298
Arizona State Schools for the Deaf and the Blind		796,056
Department of Education		5,504,049
School Facilities Board		1,456,708
Arizona Board of Regents		862,829
Prescott Historical Society		131
Arizona Commission on the Arts		2,000,000
TOTAL EDUCATION	\$	10,622,071
PROTECTION AND SAFETY		
State Department of Corrections	\$	2,098,302
Arizona Criminal Justice Commission		234,727
Department of Juvenile Corrections		430,723
Department of Public Safety		3,595
TOTAL PROTECTION AND SAFETY	\$	2,767,347
TRANSPORTATION		
Department of Transportation	\$	<u> </u>
TOTAL TRANSPORTATION	\$	
NATURAL RESOURCES		
Arizona State Parks Board	\$	70,000
Arizona Navigable Streams Adjudication Commission		3,136
Department of Water Resources		663,428
TOTAL NATURAL RESOURCES	\$	736,564
SUMMARY		
GENERAL GOVERNMENT	\$	1,074,246
HEALTH AND WELFARE	•	8,462,866
INSPECTION AND REGULATION		68,721
EDUCATION		10,622,071
PROTECTION AND SAFETY		2,767,347
TRANSPORTATION		-
NATURAL RESOURCES		736,564
TOTAL	\$	23,731,815