Janice K. Brewer Governor



Scott A. Smith Director

ARIZONA DEPARTMENT OF ADMINISTRATION

OFFICE OF THE DIRECTOR

100 NORTH FIFTEENTH AVENUE • SUITE 401 PHOENIX, ARIZONA 85007 (602) 542-1500

December 1, 2011

The Honorable Janice K. Brewer Governor of the State of Arizona State Capitol 1700 W. Washington Phoenix, AZ 85007

Dear Governor Brewer:

In compliance with Arizona Revised Statutes § 35-131, I respectfully submit the Annual Financial Report of the State of Arizona for the fiscal year ended June 30, 2011.

This report is prepared on a cash basis and reflects the financial transactions of the State of Arizona for the fiscal year ended June 30, 2011, as well as the financial condition of the State as of June 30, 2011.

All State funds and agencies are included in the report at a summary level. As required by law, this report also includes statements reflecting non-appropriated activity in the same detail as the General Fund.

Sincerely,

Scott A. Smith

Director

SS:DCP:sa

STATE OF ARIZONA

ANNUAL FINANCIAL REPORT FOR THE YEAR ENDED JUNE 30, 2011

TABLE OF CONTENTS

GENERAL FUND FINANCIAL STATEMENTS:

Comparative Balance Sheet as of June 30, 2011 and 2010	4
Statement of Changes in Fund Balance for the Fiscal Year Ended June 30, 2011	4
Statement of Revenues, Expenditures and Changes in Fund Balance - Appropriation	
(Budget) to Actual for the Fiscal Year Ended June 30, 2011	6
Changes in Fund Balance for the Fiscal Years Ended June 30, 2011 and 2010	8

STATEMENT OF EXPENDITURES - APPROPRIATION (BUDGET) TO ACTUAL:

GENERAL FUND	. 10
CAPITAL OUTLAY	. 39
SPECIAL REVENUE FUNDS	. 45
ENTERPRISE FUNDS	. 87
INTERNAL SERVICES FUNDS	. 93
PERMANENT FUNDS	. 101
FIDUCIARY FUNDS	. 105

STATEMENT OF REVENUES, EXPENDITURES AND CHANGES IN FUND BALANCE:

	OTHER GOVERNMENTAL FUNDS	117
	SPECIAL REVENUE FUNDS	153
	ENTERPRISE FUNDS	189
	INTERNAL SERVICES FUNDS	193
	PERMANENT FUNDS	195
	FIDUCIARY FUNDS	199
NO	TES TO FINANCIAL STATEMENTS	205

PAGE

THIS PAGE INTENTIONALLY

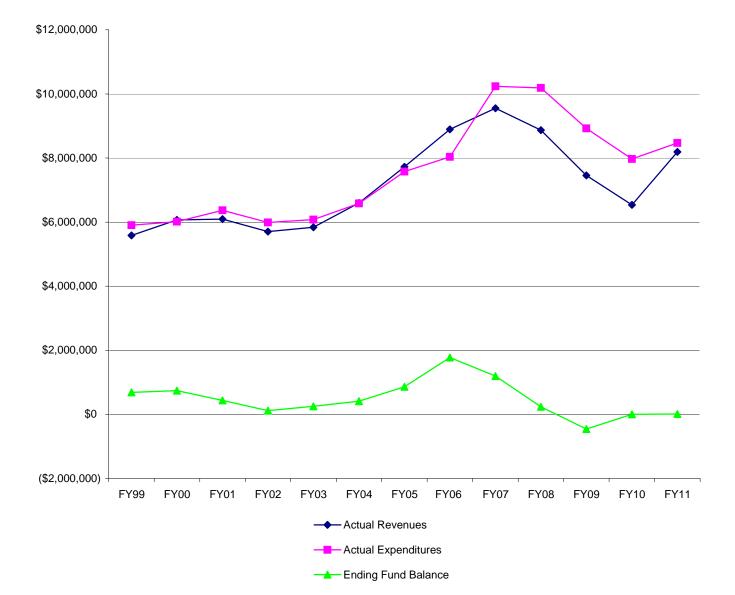
LEFT BLANK

STATE OF ARIZONA GENERAL FUND COMPARATIVE BALANCE SHEET FOR THE FISCAL YEAR ENDED JUNE 30, 2011 (expressed in thousands)

ASSETS	Jur	ne 30, 2011	Ju	ne 30, 2010	(Increase Decrease)
Cash With The State Treasurer	\$	58,044	\$	39,675	\$	18,369
Less: Payments Outstanding Net Cash With the State Treasurer		<u>19,727</u> 38,317		15,606		4,121 14,248
Cash Not With The State Treasurer		30,317		24,069 203		(15)
Total Cash		38,505		203		14,233
Net Receivables		2,098		8,576		(6,478)
TOTAL ASSETS	\$	40,603	\$	32,848	\$	7,755
LIABILITIES AND FUND BALANCE						
LIABILITIES						
Claims Payable	\$	22,888		29,282		(6,394)
Other Payables		3,417		1,706		1,711
TOTAL LIABILITIES	\$	26,305	\$	30,988	\$	(4,683)
FUND BALANCE						
Restricted:						
Budget Stabilization Fund	\$	18	\$	-	\$	18
School Accountability Account (Proposition 301)		10,849		7,380		3,469
Reserved For:						
Continuing Appropriations		-		-		-
Revolving Funds		188		203		(15)
Unreserved TOTAL FUND BALANCE	¢	3,243	¢	(5,723)	¢	8,966
TOTAL FUND BALANCE	\$	14,298	\$	1,860	\$	12,438
TOTAL LIABILITIES AND FUND BALANCE	\$	40,603	\$	32,848	\$	7,755

STATE OF ARIZONA GENERAL FUND STATEMENT OF CHANGES IN FUND BALANCE FOR THE FISCAL YEAR ENDED JUNE 30, 2011 (expressed in thousands)

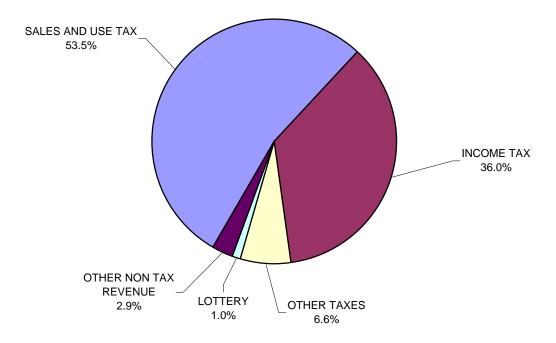
FUND BALANCE, JULY 1, 2010		\$ 1,860
CHANGES IN FUND BALANCE:		
General Operating Fund		
Revenues	\$ 8,190,602	
Expenditures	(8,469,096)	
Interest and Other Fees Paid on Treasurer's Warrant Notes	-	
Other Financing Sources (Uses):		
Transfers In - Treasurer's Warrant Notes	-	
Transfers In - From Budget Stabilization Fund	-	
Transfers In - Lease Purchase Finance Agreement	-	
Transfers In - Lottery Bond Proceeds	-	
Transfers In - Other	290,914	
Transfers Out - Treasurer's Warrant Notes	-	12,420
Budget Stabilization Fund		
Interest Earnings	-	
Transfers In	18	
Transfers Out - To General Operating Fund	-	18
TOTAL CHANGES IN FUND BALANCE		\$ 12,438
FUND BALANCE, JUNE 30, 2011		\$ 14,298



General Fund Revenues, Expenditures, and Ending Fund Balance (in thousands)

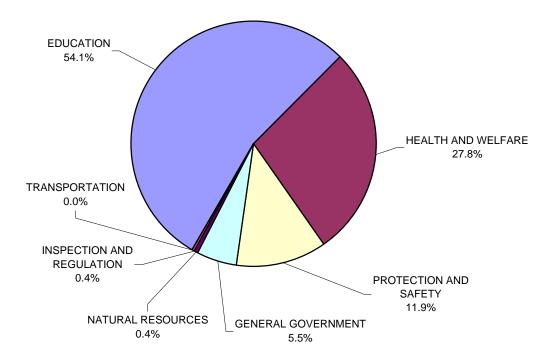
STATE OF ARIZONA GENERAL FUND STATEMENT OF REVENUES, EXPENDITURES AND CHANGES IN FUND BALANCE APPROPRIATION (BUDGET) TO ACTUAL FOR THE FISCAL YEAR ENDED JUNE 30, 2011 (expressed in thousands)

Taxes: Sales and Use \$ 3,476,312 \$ 4,383,799 \$ 907,487 Income 2,666,801 2,949,754 282,953 Property 20,000 22,239 2,239 Luxury 54,876 55,599 (1,277) Insurance Premium 412,600 413,212 612 Motor Vehicle License - 47,283 47,233 Estate 500 437 (63) Other Taxes 1,500 836 (644) Total Tax Revenues: - - - Lottery Proceeds \$ 77,901 \$ 81,440 \$ 3,539 Disproportionate Share, Net 61,592 \$ 77,001 \$ 81,440 \$ 3,539 Disproportionate Share, Net 5 2,500 \$ 77,001 \$ 81,440 \$ 3,539 Total Nor-Tax Revenues 2,5000 70,663 45,663 Total Nor-Tax Revenues \$ 2,35,501 \$ 319,443 \$ 83,942 Total Nor-Tax Revenues \$ 2,35,501 \$ 319,443 \$ 83,942 Total Nor-Tax Revenues \$ 2,35,2494 </th <th>REVENUES:</th> <th></th> <th>Appropriation (Budget)</th> <th></th> <th>Actual</th> <th></th> <th>Favorable (Unfavorable)</th>	REVENUES:		Appropriation (Budget)		Actual		Favorable (Unfavorable)
Income 2,666,801 2,949,754 282,953 Property 20,000 22,239 2,239 2,239 Luxury 54,876 53,599 (1,277) Insurance Premium 412,600 413,212 612 Motor Vehicle License - 47,283 47,283 Estate 500 437 (63) Other Taxes \$ 6,632,589 \$ 7,871,159 \$ 1,238,570 Non-Tax Revenues: Lottery Proceeds \$ 7,7901 \$ 81,440 \$ 3,539 Disproportionate Share, Net 61,592 87,500 25,908 3 44,563 Other Miceallaneous 67,008 7,5231 8,273 Interest Earnings 4,000 4,559 559 Total Non-Tax Revenues \$ 23,5501 \$ 319,443 \$ 83,942 EXPENDITURES: General Government \$ 4,677 \$ 461,815 \$ (25,260) Health and Welfare 2,390,325 2,352,949		•		•		•	
Property 20,000 22.239 2.238 Luxury 54,876 53,599 (1,277) Insurance Premium 412,600 413,212 612 Motor Vehicle License - 47,283 47,283 Estate 500 437 (68) Other Taxes 1,500 836 (664) Total Tax Revenues: \$ 6,632,589 \$ 7,871,159 \$ 1,236,570 Non-Tax Revenues: Lotney Proceeds \$ 77,901 \$ 81,440 \$ 3,539 Lotney Proceeds \$ 77,901 \$ 81,440 \$ 3,539 Disproportionate Share, Net -		\$		\$		\$	
Luxury 54,876 53,599 (1,277) Insurance Premium 412,600 413,212 612 Motor Vehicle License - 47,283 47,283 Estate 500 437 (63) Other Taxes 5 6,632,589 \$ 7,871,159 \$ 1,236,570 Non-Tax Revenues: Lotery Proceeds \$ 7,901 \$ 81,440 \$ 3,539 Disproportionate Share, Net 61,592 87,500 25,900 75,281 8,273 Interest Earnings 4,000 4,559 559 1,232,571 \$ 81,84,663 Other Miscellaneous \$ 2,350,151 \$ 319,443 \$ 8,273 Total Revenues \$ 2,362,501 \$ 319,443 \$ 8,3942 Total Revenues \$ 2,362,501 \$ 319,443 \$ 8,3942 Total Revenues \$ 4,87,075 \$ 461,815 \$ (2,526) General Government <							
Insurance Premium 412,600 413,212 612 Motor Vehicle License - 47,283 47,283 Estate 500 437 (663) Other Taxes					-		
Motor Vehicle License 47,283 47,283 Estate 500 437 (63) Other Taxes \$ 6,632,589 \$ 7,871,159 \$ 1,238,570 Non-Tax Revenues: \$ 6,632,589 \$ 7,871,159 \$ 1,238,570 Non-Tax Revenues: \$ 61,592 \$ 87,500 25,908 Disproportionate Share, Net 61,592 \$ 87,500 25,908 State & Local Governments \$ 25,000 70,663 45,663 Other Miscellaneous 67,008 75,281 8,273 Interest Earnings 4,000 4,559 559 Total Non-Tax Revenues \$ 2,390,325 2,352,949 (37,376) General Government \$ 487,075 \$ 461,815 \$ (25,260) Health and Welfare 2,390,325 2,352,949 (37,376) \$ 461,815 \$ (25,260) Protection and Safety 1,061,376 1,005,877 (45,499) (44,70) <t< td=""><td>•</td><td></td><td></td><td></td><td></td><td></td><td></td></t<>	•						
Estate 500 437 (63) Other Taxes 1,500 836 (664) Total Tax Revenues \$ 6,632,589 \$ 7,871,159 \$ 1,238,570 Non-Tax Revenues: Lottery Proceeds \$ 77,901 \$ 81,440 \$ 3,539 Disproportionate Share, Net 61,592 87,500 25,908 25,000 70,663 465,663 Other Miscellaneous 67,008 75,281 8,273 Interest Earnings 4,000 4,559 559 Total Non-Tax Revenues \$ 235,501 \$ 319,443 \$ 83,942 TOTAL REVENUES \$ 6,868,090 \$ 8,190,602 \$ 1,322,512 EXPENDITURES: \$ 6,868,090 \$ 8,190,602 \$ 1,322,512 EAPENDITURES: \$ 6,868,090 \$ 8,190,602 \$ 1,322,512 Inspection and Safety 1,051,376 1,005,877 (46,49) \$ 1,222,512 Total Nenguiatio			412,600				
Other Taxes 1,500 836 (664) Total Tax Revenues \$ 6.632,599 \$ 7.871,159 \$ 1.238,570 Non-Tax Revenues: 1,500 \$ 81,440 \$ 3,539 Disproportionate Share, Net 61,592 87,500 25,908 State & Local Governments - - - - Licenses, Fees, Sales and Permits 25,000 70,663 45,663 Other Miscellaneous 67,008 75,281 8,273 Interest Earnings 4,000 4,559 559 Total Non-Tax Revenues \$ 235,501 \$ 319,443 \$ 83,942 TOTAL REVENUES \$ 6,668,090 \$ 8,190,602 \$ 1,322,512 EXPENDITURES: \$ 6,668,090 \$ 8,190,602 \$ 1,322,512 EXPENDITURES: \$ 6,610,190 4,560,992 (20,198) (73,376) Inspection and Safety 1,051,376 1,005,877 (45,499) (45,419)			-		-		
Total Tax Revenues \$ 6.632.589 \$ 7.871.159 \$ 1.238.570 Non-Tax Revenues: Lottery Proceeds \$ 77.901 \$ 81.440 \$ 3.539 Disproportionate Share, Net 61.592 87.500 25.908 25.908 State & Local Governments - - - - Licenses, Fees, Sales and Permits 25,000 70.663 45.663 0ther Miscellaneous 67.008 75.211 8.273 Interest Earnings 4,000 4.559 559 559 559 559 1.322.512 EXPENDITURES: \$ 6.868.090 \$ 8.190.602 \$ 1.322.512 EXPENDITURES: \$ 487.075 \$ 461.815 \$ (25.260) Inspection and Regulation 3.0544 30.003 (541) \$ (25.260) \$ (45.499) Transportation 5 1.051.376 1.005.877 (45.499) \$ (129.522) \$ (129.522) \$ (129.522) \$. ,
Non-Tax Revenues: Lottery Proceeds \$ 77,901 \$ 81,440 \$ 3,539 Disproportionate Share, Net 61,592 87,500 25,908 State & Local Governments - - - - Licenses, Fees, Sales and Permits 25,000 70,663 45,663 Other Miscellaneous 67,008 75,281 8,273 Interest Earnings 4,000 4,559 559 Total Non-Tax Revenues \$ 235,501 \$ 319,443 \$ 83,942 TOTAL REVENUES \$ 6,686,090 \$ 8,190,602 \$ 1,322,512 EXPENDITURES: \$ 6,668,090 \$ 8,190,602 \$ 1,322,512 EXPENDITURES: \$ 46,01,190 \$ 8,190,602 \$ 1,322,512 EXPENDITURES: \$ 487,075 \$ 461,815 \$ (25,260) Health and Welfare \$ 2,390,325 2,352,949 (37,376) \$ 1,6419 \$ (24,049) <td< td=""><td></td><td>¢</td><td></td><td>^</td><td></td><td>^</td><td></td></td<>		¢		^		^	
Lottery Proceeds \$ 77,901 \$ 81,440 \$ 3,539 Disproportionate Share, Net 61,592 87,500 25,908 State & Local Governments - - - Licenses, Fees, Sales and Permits 25,000 70,663 45,663 Other Miscellaneous 67,008 75,281 8,273 Interest Earnings 4,000 4,559 559 Total Non-Tax Revenues \$ 235,501 \$ 81,9443 \$ 83,942 TOTAL REVENUES \$ 6,868,090 \$ 8,190,602 \$ 1,322,512 EXPENDITURES: \$ 4601,190 \$ 8,09,92 \$ (23,376) Inspection and Regulation 30,544 30,003 (541) \$ (24,198) Protection and Safety 1,051,376 1,005,877 (45,499) \$ (461) Total Resources \$ 8,698,618 \$ 8,469,096 \$ (129,522) Revenues And Gurande Resources \$ (1,730,528)	Total Tax Revenues	\$	6,632,589	\$	7,871,159	\$	1,238,570
Disproportionate Share, Net 61,592 87,500 25,908 State & Local Governments - - - - Licenses, Fees, Sales and Permits 25,000 70,663 45,663 Other Miscellaneous 67,008 75,281 8,273 Interest Earnings 4,000 4,559 559 Total Non-Tax Revenues \$ 235,501 \$ 319,443 \$ 83,942 TOTAL REVENUES \$ 6,868,090 \$ 8,190,602 \$ 1,322,512 EXPENDITURES: General Government \$ 487,075 \$ 461,815 \$ (25,260) General Government \$ 487,075 \$ 461,815 \$ (25,260) Health and Welfare 2,390,325 2,352,949 (37,376) Inspection and Regulation 30,544 30,003 (541) Education 4,601,190 4,580,992 (20,198) Protection and Safety 1,01,376 1,005,877 (464,49) (45,499) (44,549) TOTAL EXPENDITURES \$ 8,598,618 \$ 8,469,096 \$ (129,522) (27,8494) \$ 1,192,990 1,192,990 OTHER F		•		•		•	
State & Local Governments - - - - Licenses, Fees, Sales and Permits 25,000 70,663 45,663 Other Miscellaneous 67,008 75,281 8,273 Interest Earnings 4,000 4,559 559 Total Non-Tax Revenues \$ 235,501 \$ 319,443 \$ 83,942 TOTAL REVENUES \$ 6,866,090 \$ 8,190,602 \$ 1,322,512 EXPENDITURES: \$ 487,075 \$ 461,815 \$ (25,260) Health and Welfare 2,390,325 2,352,949 (37,376) 1,005,877 (45,499) Inspection and Regulation 30,544 30,003 (541) 5 (26,198) Protection and Safety 1,051,376 1,005,877 (45,499) (45,499) (461) TOTAL EXPENDITURES \$ 8,598,618 \$ 8,469,096 (129,522) REVENUES OVER (UNDER) EXPENDITURES \$ 1,1730,528) \$ (278,494) \$ 1,192,990	-	\$		\$	-	\$	
Licenses, Fees, Sales and Permits 25,000 70,663 45,663 Other Miscellaneous 67,008 75,281 8,273 Interest Earnings 4,000 4,559 559 Total Non-Tax Revenues \$ 235,501 \$ 319,443 \$ 83,942 TOTAL REVENUES \$ 6,868,090 \$ 8,190,602 \$ 1,322,512 EXPENDITURES: \$ 6,868,090 \$ 8,190,602 \$ 1,322,512 General Government \$ 487,075 \$ 461,815 \$ (25,260) Health and Welfare 2,390,325 2,352,949 (37,376) Inspection and Regulation 30,544 30,003 (641) Education 4,601,190 4,580,992 (20,188) Protection and Safety 1,051,376 1,005,877 (45,499) TOTAL EXPENDITURES \$ 8,598,618 \$ 8,469,096 \$ (129,522) REVENUES OVER (UNDER) EXPENDITURES \$ (1,730,528) \$ (27,8494) \$ 1,192,990 OTHER FINANCING SOURCES (USES): General Operating Fund 314,936 290,914 (24,022) Budget Stabilization Fund - 18			61,592		87,500		25,908
Other Miscellaneous 67,008 75,281 8,273 Interest Earnings 4,000 4,559 559 Total Non-Tax Revenues \$ 235,501 \$ 319,443 \$ 83,942 TOTAL REVENUES \$ 6,868,090 \$ 8,190,602 \$ 1,322,512 EXPENDITURES: \$ 6,868,090 \$ 8,190,602 \$ 1,322,512 EXPENDITURES: \$ 487,075 \$ 461,815 \$ (25,260) Health and Welfare 2,330,325 2,352,949 (37,376) Inspection and Regulation 30,544 30,003 (541) Education 4,601,190 4,580,992 (20,198) Protection and Safety 1,051,376 1,005,877 (45,499) Transportation 51 444 (7) Natural Resources \$ (1,730,528) \$ (278,494) \$ 1,192,990 OTHER FINANCING SOURCES (USES): General Operating Fund - 18 18 TOTAL OTHER FINANCING SOURCES (USES): \$ 314,936 290,914 (24,022) Budget Stabilization Fund - 18 18 T			-		-		-
Interest Earnings 4,000 4,559 559 Total Non-Tax Revenues \$ 235,501 \$ 319,443 \$ 83,942 TOTAL REVENUES \$ 6,868,090 \$ 8,190,602 \$ 1,322,512 EXPENDITURES: General Government \$ 487,075 \$ 461,815 \$ (25,260) Health and Welfare 2,390,325 2,352,949 (37,376) (36,41) 30,003 (641) Education 3,0544 30,003 (641) 4,560,992 (20,188) Protection and Safety 1,051,376 1,005,877 (45,499) (45,499) Transportation 51 444 (7) 38,057 37,416 (641) TOTAL EXPENDITURES \$ 8,598,618 \$ 8,469,096 \$ (129,522) REVENUES OVER (UNDER) EXPENDITURES \$ (1,730,528) \$ (278,494) \$ 1,192,990 OTHER FINANCING SOURCES (USES): General Operating Fund - 18 18 18					-		
Total Non-Tax Revenues \$ 235,501 \$ 319,443 \$ 83,942 TOTAL REVENUES \$ 6,868,090 \$ 8,190,602 \$ 1,322,512 EXPENDITURES: General Government \$ 487,075 \$ 461,815 \$ (25,260) Health and Welfare 2,390,325 2,352,949 (37,376) (37,376) (37,376) Inspection and Regulation 30,544 30,003 (541) (45,499) (77) Education 4,601,190 4,580,992 (20,188) (45,499) (71) Natural Resources 38,057 37,416 (641) (641) TOTAL EXPENDITURES \$ 8,598,618 \$ 8,469,096 \$ (129,522) REVENUES OVER (UNDER) EXPENDITURES \$ (1,730,528) \$ (27,8494) \$ 1,192,990 OTHER FINANCING SOURCES (USES): General Operating Fund - 18 18 1 TOTAL OTHER FINANCING SOURCES (USES) \$ 314,936 290,914 (24,022)							
TOTAL REVENUES \$ 6,868,090 \$ 8,190,602 \$ 1,322,512 EXPENDITURES: General Government \$ 487,075 \$ 461,815 \$ (25,260) Health and Weifare \$ 2,390,325 2,352,949 (37,376) (37,376) Inspection and Regulation 30,544 30,003 (541) Education 4,601,190 4,580,992 (20,188) Protection and Safety 1,051,376 1,005,877 (45,499) Transportation 51 44 (7) Natural Resources 38,057 37,416 (641) TOTAL EXPENDITURES \$ 8,598,618 \$ 8,469,096 \$ (129,522) REVENUES OVER (UNDER) EXPENDITURES \$ 1,1730,528) \$ (278,494) \$ 1,192,990 OTHER FINANCING SOURCES (USES): General Operating Fund 314,936 290,914 (24,022) Budget Stabilization Fund - 18 18 18 TOTAL OTHER FINANCING SOURCES (USES) \$ <td< td=""><td>C C</td><td></td><td></td><td></td><td></td><td></td><td></td></td<>	C C						
EXPENDITURES: General Government \$ 487,075 \$ 461,815 \$ (25,260) Health and Welfare 2,390,325 2,352,949 (37,376) Inspection and Regulation 30,544 30,003 (541) Education 4,601,190 4,580,992 (20,198) Protection and Safety 1,051,376 1,005,877 (45,499) Transportation 51 44 (7) Natural Resources 38,057 37,416 (641) TOTAL EXPENDITURES \$ 8,598,618 \$ 4,669,096 \$ (129,522) REVENUES OVER (UNDER) EXPENDITURES \$ (1,730,528) \$ (278,494) \$ 1,192,990 OTHER FINANCING SOURCES (USES): General Operating Fund - 18 18 TOTAL OTHER FINANCING SOURCES (USES) \$ 314,936 290,914 (24,022) Budget Stabilization Fund - 18 18 TOTAL OTHER FINANCING SOURCES (USES) \$ 314,936 290,932 \$ (24,004) REVENUES AND OTHER FINANCING SOURCES OVER (UNDER) \$ (1,415,592) \$ 12,438 1,168,986 FUND BALANCE, JULY 1,	Total Non-Tax Revenues	\$	235,501	\$	319,443	\$	83,942
General Government \$ 487,075 \$ 461,815 \$ (25,260) Health and Welfare 2,390,325 2,352,949 (37,376) Inspection and Regulation 30,544 30,003 (541) Education 4,601,190 4,580,992 (20,198) Protection and Safety 1,051,376 1,005,877 (45,499) Transportation 51 44 (7) Natural Resources 38,057 37,416 (641) TOTAL EXPENDITURES \$ 8,598,618 \$ 8,469,096 \$ (129,522) REVENUES OVER (UNDER) EXPENDITURES \$ 8,598,618 \$ 290,914 (24,022) Budget Stabilization Fund - - 18 1,192,990 TOTAL OTHER FINANCING SOURCES (USES): - 14,936 290,914 (24,022) Budget Stabilization Fund - - 18 18 TOTAL OTHER FINANCING SOURCES (USES): \$ 314,936 \$ 290,932 \$ (24,004) REVENUES AND OTHER FINANCING SOURCES OVER (UNDER) \$ 314,936 \$ 290,932 \$ </td <td>TOTAL REVENUES</td> <td>\$</td> <td>6,868,090</td> <td>\$</td> <td>8,190,602</td> <td>\$</td> <td>1,322,512</td>	TOTAL REVENUES	\$	6,868,090	\$	8,190,602	\$	1,322,512
Health and Weifare 2,390,325 2,352,949 (37,376) Inspection and Regulation 30,544 30,003 (541) Education 4,601,190 4,580,992 (20,198) Protection and Safety 1,051,376 1,005,877 (45,499) Transportation 51 44 (7) Natural Resources 38,057 37,416 (641) TOTAL EXPENDITURES \$ 8,598,618 \$ 8,469,096 \$ (129,522) REVENUES OVER (UNDER) EXPENDITURES \$ (1,730,528) \$ (278,494) \$ 1,192,990 OTHER FINANCING SOURCES (USES): General Operating Fund 314,936 290,914 (24,022) Budget Stabilization Fund 1 18 18 18 TOTAL OTHER FINANCING SOURCES (USES) \$ 314,936 \$ 290,932 \$ (24,004) REVENUES AND OTHER FINANCING SOURCES OVER (UNDER) \$ (1,415,592) \$ 12,438 1,168,986 FUND BALANCE, JULY 1, 2010 \$ 1,860 \$ 1,860 \$ 1,860 \$ 1,860	EXPENDITURES:						
Inspection and Regulation 30,544 30,003 (541) Education 4,601,190 4,580,992 (20,198) Protection and Safety 1,051,376 1,005,877 (45,499) Transportation 51 44 (7) Natural Resources 38,057 37,416 (641) TOTAL EXPENDITURES \$ 8,598,618 \$ 8,469,096 \$ (129,522) REVENUES OVER (UNDER) EXPENDITURES \$ (1,730,528) \$ (278,494) \$ 1,192,990 OTHER FINANCING SOURCES (USES): General Operating Fund 314,936 290,914 (24,022) Budget Stabilization Fund - 18 18 18 TOTAL OTHER FINANCING SOURCES (USES) \$ 314,936 \$ 290,914 (24,022) Budget Stabilization Fund - 18 18 TOTAL OTHER FINANCING SOURCES (USES) \$ 314,936 \$ 290,932 \$ (24,004) REVENUES AND OTHER FINANCING SOURCES OVER (UNDER) \$ (1,415,592) \$ 12,438 1,168,986 FUND BALANCE, JULY 1, 2010 \$ 1,860 \$ 1,860 \$ -	General Government	\$	487,075	\$	461,815	\$	(25,260)
Education 4,601,190 4,580,992 (20,198) Protection and Safety 1,051,376 1,005,877 (45,499) Transportation 51 44 (7) Natural Resources 38,057 37,416 (641) TOTAL EXPENDITURES \$ 8,598,618 \$ 8,469,096 \$ (129,522) REVENUES OVER (UNDER) EXPENDITURES \$ (1,730,528) \$ (278,494) \$ 1,192,990 OTHER FINANCING SOURCES (USES): General Operating Fund 314,936 290,914 (24,022) Budget Stabilization Fund - 18 18 TOTAL OTHER FINANCING SOURCES (USES): - 18 18 REVENUES AND OTHER FINANCING SOURCES (USES) \$ 314,936 \$ 290,932 \$ (24,004) REVENUES AND OTHER FINANCING SOURCES OVER (UNDER) \$ 1,480 \$ 1,168,986 FUND BALANCE, JULY 1, 2010 \$ 1,860 \$ 1,860 \$ -	Health and Welfare		2,390,325		2,352,949		(37,376)
Protection and Safety 1,051,376 1,005,877 (45,499) Transportation 51 44 (7) Natural Resources 38,057 37,416 (641) TOTAL EXPENDITURES \$ 8,598,618 \$ 8,469,096 \$ (129,522) REVENUES OVER (UNDER) EXPENDITURES \$ (1,730,528) \$ (278,494) \$ 1,192,990 OTHER FINANCING SOURCES (USES): General Operating Fund 314,936 290,914 (24,022) Budget Stabilization Fund 1 18 18 TOTAL OTHER FINANCING SOURCES (USES): \$ 314,936 \$ 290,932 \$ (24,004) REVENUES AND OTHER FINANCING SOURCES (USES) \$ 314,936 \$ 290,932 \$ (24,004) REVENUES AND OTHER FINANCING USES \$ (1,415,592) \$ 12,438 \$ 1,168,986 FUND BALANCE, JULY 1, 2010 \$ 1,860 \$ 1,860 \$	Inspection and Regulation		30,544		30,003		(541)
Transportation 51 44 (7) Natural Resources 38,057 37,416 (641) TOTAL EXPENDITURES \$ 8,598,618 \$ 8,469,096 \$ (129,522) REVENUES OVER (UNDER) EXPENDITURES \$ (1,730,528) \$ (278,494) \$ 1,192,990 OTHER FINANCING SOURCES (USES): General Operating Fund 314,936 290,914 (24,022) Budget Stabilization Fund - 18 18 TOTAL OTHER FINANCING SOURCES (USES) \$ 314,936 \$ 290,932 \$ (24,004) REVENUES AND OTHER FINANCING SOURCES OVER (UNDER) \$ 314,936 \$ 290,932 \$ (24,004) REVENUES AND OTHER FINANCING SOURCES OVER (UNDER) \$ (1,415,592) \$ 12,438 \$ 1,168,986 FUND BALANCE, JULY 1, 2010 \$ 1,860 \$ 1,860 \$ -	Education		4,601,190		4,580,992		(20,198)
Natural Resources 38,057 37,416 (641) TOTAL EXPENDITURES \$ 8,598,618 \$ 8,469,096 \$ (129,522) REVENUES OVER (UNDER) EXPENDITURES \$ (1,730,528) \$ (278,494) \$ 1,192,990 OTHER FINANCING SOURCES (USES): General Operating Fund 314,936 290,914 (24,022) Budget Stabilization Fund - 18 18 TOTAL OTHER FINANCING SOURCES (USES) \$ 314,936 \$ 290,932 \$ (24,004) REVENUES AND OTHER FINANCING SOURCES (USES) \$ (1,415,592) \$ 12,438 \$ 1,168,986 FUND BALANCE, JULY 1, 2010 \$ 1,860 \$ 1,860 \$ -	Protection and Safety		1,051,376		1,005,877		(45,499)
TOTAL EXPENDITURES \$ 8,598,618 \$ 8,469,096 \$ (129,522) REVENUES OVER (UNDER) EXPENDITURES \$ (1,730,528) \$ (278,494) \$ 1,192,990 OTHER FINANCING SOURCES (USES): General Operating Fund Transfers In - Other 314,936 290,914 (24,022) Budget Stabilization Fund Transfers In - 18 18 TOTAL OTHER FINANCING SOURCES (USES) \$ 314,936 \$ 290,914 (24,022) Budget Stabilization Fund Transfers In - 18 18 18 TOTAL OTHER FINANCING SOURCES (USES) EXPENDITURES AND OTHER FINANCING SOURCES OVER (UNDER) EXPENDITURES AND OTHER FINANCING USES \$ 314,936 \$ 290,932 \$ (24,004) FUND BALANCE, JULY 1, 2010 \$ 1,860 \$ 1,168,986	Transportation		51		44		(7)
REVENUES OVER (UNDER) EXPENDITURES \$ (1,730,528) \$ (278,494) \$ 1,192,990 OTHER FINANCING SOURCES (USES): General Operating Fund Transfers In - Other 314,936 290,914 (24,022) Budget Stabilization Fund Transfers In 18 18 TOTAL OTHER FINANCING SOURCES (USES) \$ 314,936 290,932 \$ (24,004) REVENUES AND OTHER FINANCING SOURCES (USES) \$ (1,415,592) \$ 12,438 \$ 1,168,986 FUND BALANCE, JULY 1, 2010 \$ 1,860 \$ 1,860 \$ 1,860 \$ 1,860	Natural Resources		38,057		37,416		(641)
OTHER FINANCING SOURCES (USES): General Operating Fund Transfers In - Other314,936290,914(24,022)Budget Stabilization Fund Transfers In-1818TOTAL OTHER FINANCING SOURCES (USES)\$ 314,936\$ 290,932\$ (24,004)REVENUES AND OTHER FINANCING SOURCES OVER (UNDER) EXPENDITURES AND OTHER FINANCING USES\$ (1,415,592)\$ 12,438\$ 1,168,986FUND BALANCE, JULY 1, 2010\$ 1,860\$ 1,860\$ 1,860\$ 1,860\$ 1,860	TOTAL EXPENDITURES	\$	8,598,618	\$	8,469,096	\$	(129,522)
General Operating Fund 314,936 290,914 (24,022) Budget Stabilization Fund - 18 18 TOTAL OTHER FINANCING SOURCES (USES) \$ 314,936 \$ 290,932 \$ (24,004) REVENUES AND OTHER FINANCING SOURCES OVER (UNDER) \$ (1,415,592) \$ 12,438 \$ 1,168,986 FUND BALANCE, JULY 1, 2010 \$ 1,860 \$ 1,860 \$ 1,860 \$ 1,860 \$ 1,860	REVENUES OVER (UNDER) EXPENDITURES	\$	(1,730,528)	\$	(278,494)	\$	1,192,990
Transfers In - Other 314,936 290,914 (24,022) Budget Stabilization Fund - 18 18 Transfers In - 18 18 TOTAL OTHER FINANCING SOURCES (USES) \$ 314,936 \$ 290,932 \$ (24,004) REVENUES AND OTHER FINANCING SOURCES OVER (UNDER) \$ (1,415,592) \$ 12,438 \$ 1,168,986 FUND BALANCE, JULY 1, 2010 \$ 1,860 \$ 1,860 \$ 2,000 -							
Transfers In - 18 18 TOTAL OTHER FINANCING SOURCES (USES) \$ 314,936 \$ 290,932 \$ (24,004) REVENUES AND OTHER FINANCING SOURCES OVER (UNDER) \$ (1,415,592) \$ 12,438 \$ 1,168,986 FUND BALANCE, JULY 1, 2010 \$ 1,860 \$ 1,860 \$ -	Transfers In - Other		314,936		290,914		(24,022)
REVENUES AND OTHER FINANCING SOURCES OVER (UNDER) \$ (1,415,592) \$ 12,438 \$ 1,168,986 FUND BALANCE, JULY 1, 2010 \$ 1,860 \$ 1,860 \$ -			-		18		18
EXPENDITURES AND OTHER FINANCING USES \$ (1,415,592) \$ 12,438 \$ 1,168,986 FUND BALANCE, JULY 1, 2010 \$ 1,860 \$ 1,860 \$ -	TOTAL OTHER FINANCING SOURCES (USES)	\$	314,936	\$	290,932	\$	(24,004)
		\$	(1,415,592)	\$	12,438	\$	1,168,986
	FUND BALANCE, JULY 1, 2010	\$	1,860	\$	1,860	\$	-
	FUND BALANCE, JUNE 30, 2011	\$	(1,413,732)	\$	14,298	\$	1,168,986



FY11 Total General Fund Revenues: \$8,190,602 (in thousands)

FY11 Total General Fund Expenditures: \$8,469,096 (in thousands)



STATE OF ARIZONA GENERAL FUND COMPARATIVE STATEMENT OF REVENUES, EXPENDITURES AND CHANGES IN FUND BALANCE FOR THE FISCAL YEARS ENDED JUNE 30, 2011 AND 2010 (expressed in thousands)

REVENUES:		Fiscal Year 2010-2011		Fiscal Year 2009-2010		Increase (Decrease)
Taxes: Sales and Use	\$	4,383,799	\$	3,503,809	\$	879,990
Income	•	2,949,754	•	2,200,878	•	748,876
Property		22,239		21,890		349
Luxury		53,599		55,352		(1,753)
Insurance Premium		413,212		406,613		6,599
Motor Vehicle License		47,283		42,419		4,864
Estate		437		364		73
Other Taxes		836		808		28
Total Tax Revenues	\$	7,871,159	\$	6,232,132	\$	1,639,027
Non-Tax Revenues:						
Lottery Proceeds	\$	81,440	\$	61,888	\$	19,552
Disproportionate Share, Net		87,500		18,722		68,778
State and Local Governments		-		22,000		(22,000)
Licenses, Fees, Sales and Permits		70,663		70,776		(113)
Other Miscellaneous		75,281		132,060		(56,779)
Interest Earnings	^	4,559	^	212	^	4,347
Total Non-Tax Revenues TOTAL REVENUES	<u>\$</u> \$	266,543	<u>\$</u> \$	305,658 6,537,790	<u>\$</u> \$	(39,115)
	φ	8,190,602	φ	0,557,790	φ	1,652,812
EXPENDITURES:						
General Government	\$	461,815	\$	435,659	\$	26,156
Health and Welfare		2,352,949		2,251,377		101,572
Inspection and Regulation		30,003		33,330		(3,327)
Education		4,580,992		4,205,552		375,440
Protection and Safety		1,005,877		993,615		12,262
Transportation		44		57		(13)
Natural Resources	¢	37,416	¢	53,314	¢	(15,898)
TOTAL EXPENDITURES	\$	8,469,096	\$	7,972,905	\$	496,191
REVENUES OVER (UNDER) EXPENDITURES	\$	(330,492)	\$	(1,435,115)	\$	1,104,623
OTHER FINANCING SOURCES (USES): General Operating Fund						
Transfers In - Treasurer's Warrant Notes	\$	-	\$	94,648,355	\$	(94,648,355)
Transfers In - From Budget Stabilization Fund	Ψ	-	Ψ	2,767	Ψ	(34,040,000) (2,767)
Transfers In - Lease Purchase Finance Agreement		-		1,035,419		(1,035,419)
Transfers In - Lottery Bond Proceeds		-		450,000		(450,000)
Transfers In - Other		290,914		407,447		(116,533)
Transfers Out from Treasurer's Warrant Notes				(94,648,355)		94,648,355
Budget Stabilization Fund				(,,)		,,
Interest Earnings		-		-		-
Transfers In Transfers Out - To General Operating Fund		18 -		- (2,767)		18 2,767
TOTAL OTHER FINANCING SOURCES (USES)	\$	290,932	\$	1,892,866	\$	(1,601,934)
REVENUES AND OTHER FINANCING SOURCES OVER (UNDER) EXPENDITURES AND OTHER FINANCING USES	\$	12,438	\$	457,751	\$	(445,313)
BEGINNING FUND BALANCES		1,860		(455,891)		457,751
ENDING FUND BALANCES	\$	14,298	\$	1,860	\$	12,438

THIS PAGE INTENTIONALLY

LEFT BLANK

		C ⁰ APF	ULY 1, 2010 ONTINUING PROPRIATION UTHORITY	AP	GENERAL PROPRIATIONS
GENE	RAL GOVERNMENT				
DEPA	RTMENT OF ADMINISTRATION				
AAA	GENERAL RELIEF	\$	-	\$	-
AAA	HEALTH INSURANCE ADJUSTMENTS		-		14,938,800
AAA	LEASE PURCHASE ADJUSTMENTS		-		9,002,300
AAA	OPERATING STATE AID - COCHISE		-		7,488,700
AAA	OPERATING STATE AID - COCONINO		-		2,679,400
AAA	OPERATING STATE AID - GRAHAM		-		4,243,900
AAA	OPERATING STATE AID - MARICOPA		-		45,327,400
AAA	OPERATING STATE AID - MOHAVE		-		3,682,900
AAA	OPERATING STATE AID - NAVAJO		-		3,590,000
AAA	OPERATING STATE AID - PIMA		-		15,942,100
AAA	OPERATING STATE AID - PINAL		-		4,935,100
AAA	OPERATING STATE AID - YAVAPAI		-		4,196,000
AAA	OPERATING STATE AID - YUMA LA PAZ		-		4,812,900
AAA	OPERATING STATE AID - GILA		-		658,400
AAA	EQUALIZATION AID - COCHISE		-		7,841,800
AAA	EQUALIZATION AID - GRAHAM		-		17,465,400
AAA	EQUALIZATION AID - NAVAJO		-		6,624,000
AAA	EQUALIZATION AID - YUMA LA PAZ		-		2,938,300
AAA	RURAL COUNTY REIMBURSEMENT SUBSIDY		-		1,000,000
AAA	WOOLSEY FLOOD DISTRICT		-		-
ADA			-		12,272,300
ADA			-		625,700
	SW TELECOMMUNICATIONS MGMT CONTRACT LEASE		-		425,900
			-		2,867,300
ADA ADA	COP DEBT SERVICE 2009 3RD SS CH 6 SEC 32 COP DEBT SERVICE 2009 6TH SS CH 4 SEC 2A		-		41,726,600
ADA	COUNTY ATTNY IMMIGRATION ENFORCE FY10-11		-		13,100,000 1,213,200
ADA	COUNTY ATTNY IMMIGRATION ENFORCE FY09-10		501,800		1,213,200
ADA	ADMINISTRATIVE ADJUSTMENTS		-		_
	L AGENCY	\$	501,800	\$	229,598,400
-		<u> </u>	,	-	-,,
OFFIC	E OF EQUAL OPPORTUNITY				
AFA	ADMINISTRATIVE ADJUSTMENTS	\$	-	\$	-
ΤΟΤΑΙ	LAGENCY	\$	-	\$	-
ΑΤΤΟΙ	RNEY GENERAL				
AGA	OPERATING LUMP SUM APPROPRIATION	\$	-	\$	17,708,400
AGA	LEGAL ARIZONA WORKERS ACT FY07-08		100,000		-
AGA	MILITARY INSTALLATION/PLANNING FY10-11		-		-
AGA	STATE GRAND JURY		-		179,000
AGA	ADMINISTRATIVE ADJUSTMENTS		-		
ΤΟΤΑΙ	LAGENCY	\$	100,000	\$	17,887,400
AUDIT	OR GENERAL				
AUA	OPERATING LUMP SUM APPROPRIATION FY07-08	\$	190,889	\$	-
AUA	OPERATING LUMP SUM APPROPRIATION FY08-09		276,872		-

SUPPLEMENTAL APPROPRIATIONS, MID-YEAR REVERSIONS AND ADJUSTMENTS		NET APPROPRIATIONS EXPENDITURES			AI	LAPSED PPROPRIATION AUTHORITY	JUNE 30, 2011 CONTINUING APPROPRIATION AUTHORITY		
\$	68,687	\$	68,687	\$	68,687	\$	-	\$	-
	(14,938,800)		-		-		-		-
	(8,812,000)		190,300				190,300		-
	-		7,488,700		7,488,700		-		-
	-		2,679,400		2,679,400		-		-
	-		4,243,900		4,243,900		-		-
	-		45,327,400		45,327,400		-		-
	-		3,682,900		3,682,900		-		-
	-		3,590,000		3,590,000		-		-
	-		15,942,100		15,942,100		-		-
	-		4,935,100		4,935,100		-		-
	-		4,196,000		4,196,000		-		-
	-		4,812,900		4,812,900		-		-
	-		658,400		658,400		-		-
	-		7,841,800		7,841,800		-		-
	-		17,465,400		17,465,400		-		-
	-		6,624,000		6,624,000		-		-
	-		2,938,300		2,938,300		-		-
	-		1,000,000		466,000		534,000		-
	84,542		84,542		84,542		-		-
	288,300		12,560,600		12,298,020		262,580		-
	-		625,700		625,700		-		-
	-		425,900		381,419		44,481		-
	(4,500)		2,862,800		2,862,800		-		-
	-		41,726,600		41,726,600		-		-
	(2,759,700)		10,340,300		10,340,300		-		-
	-		1,213,200		1,213,200		-		-
	-		501,800		501,800		-		-
<u> </u>	224,120		224,120		224,120	<u> </u>	-	<u> </u>	-
\$	(25,849,351)	\$	204,250,849	\$	203,219,488	\$	1,031,361	\$	
\$	9	\$	9	\$	9	\$	-	\$	-
\$ \$	9	<u>\$</u> \$	9	\$ \$	9	\$ \$		\$	-
•		<u> </u>		<u> </u>		<u> </u>		<u> </u>	
\$	(496,500)	\$	17,211,900	\$	16,977,353	\$	234,547	\$	-
	-		100,000		-		-		100,000
	84,900		84,900		84,900		-		-
	(200)		178,800		175,193		3,607		-
	127,501		127,501		127,501		-		-
\$	(284,299)	\$	17,703,101	\$	17,364,947	\$	238,154	\$	100,000
	<u>, , , , , , , , , , , , , , , , , </u>	-	· · ·			-	·		<u> </u>
\$	-	\$	190,889	\$	190,889	\$	-	\$	-
	-		276,872		276,872		-		-

	JULY 1, 20' CONTINUIN APPROPRIAT AUTHORIT			
AUA OPERATING LUMP SUM APPROPRIATION FY09-10		2,199,419		-
AUA OPERATING LUMP SUM APPROPRIATION	•	-	-	16,546,700
TOTAL AGENCY	\$	2,667,180	\$	16,546,700
COUIRT OF APPEALS DIVISION I				
COA OPERATING LUMP SUM APPROPRIATION - DIVISION I	\$	-	\$	9,741,400
TOTAL AGENCY	\$	-	\$	9,741,400
COURT OF APPEALS DIVISION II				
CTA OPERATING LUM SUM APPROPRIATION-DIVISION II	\$	-	\$	4,322,100
TOTAL AGENCY	\$	-	\$	4,322,100
DEPARTMENT OF COMMERCE EPA OPERATING LUMP SUM APPROPRIATION	\$	_	\$	255,200
EPA RURAL ECONOMIC DEVELOPMENT	Φ	-	Φ	255,200 340,100
EPA MILITARY INSTALLATION GF TRNSFER FY10-11		-		
EPA MILITARY INSTALLATION OPERATING FY09-10		71		-
EPA MILITARY INSTALLATION OPERATING FY08-09		813		-
EPA MILITARY INSTALLATION OPERATING FY07-08		6,820		-
EPA MILITARY INSTALLATION OPERATING FY06-07		5,114		-
EPA MILITARY INSTALLATION OPERATING FY05-06		6,172		-
EPA MILITARY BASE ECONOMIC RESEARCH STUDY		50,000		-
EPA APPRENTICESHIP SERVICES OFFICE		-		189,900
EPA INTERNATIONAL TRADE OFFICES		-		703,800
EPA AGRICULTURE PRESERVATION DISTRICT		26,747		-
EPA ADMINISTRATIVE ADJUSTMENTS TOTAL AGENCY	\$	95,737	\$	1,489,000
	<u> </u>	56,161	Ψ	1,400,000
STATE BOARD OF EQUALIZATION				
EQA OPERATING LUMP SUM APPROPRIATION	\$	-	\$	674,500
EQA ADMINISTRATIVE ADJUSTMENTS		-		-
TOTAL AGENCY	\$	-	\$	674,500
GOVERNMENT INFORMATION TECHNOLOGY AGENCY GTA PUBLIC SAFETY COMMUNICATIONS PROGRAM	¢		¢	757 200
TOTAL AGENCY	\$ \$	<u> </u>	\$ \$	757,300 757,300
	<u> </u>		Ψ	101,000
OFFICE OF THE GOVERNOR				
GVA OPERATING LUMP SUM APPROPRIATION FY10-11	\$	-	\$	7,043,900
GVA OPERATING LUMP SUM APPROPRIATION FY09-10		854,440		-
GVA OPERATING LUMP SUM APPROPRIATION-OSPB FY10-11		-		1,993,500
GVA OPERATING LUMP SUM APPROPRIATION-OSPB FY09-10		55,314		-
GVA OPERATING LUMP SUM APPROPRIATION FY08-09		255,065		-
GVA OPERATING LUMP SUM APPROPRIATION FY07-08		222,088		-
GVA OPERATING LUMP SUM APPROPRIATION FY06-07 TOTAL AGENCY	\$	6,613 1,393,520	\$	9,037,400
	Ψ	1,000,020	¥	3,337,400
OFFICE OF ADMINISTRATIVE HEARINGS				
HGA OPERATING LUMP SUM APPROPRIATION	\$	<u> </u>	\$	934,300
TOTAL AGENCY	\$	-	\$	934,300
			-	

APP REV	PPLEMENTAL ROPRIATIONS, MID-YEAR 'ERSIONS AND DJUSTMENTS	AP	NET PROPRIATIONS	EX	PENDITURES	APP	LAPSED ROPRIATION UTHORITY	C AP	UNE 30, 2011 CONTINUING PROPRIATION AUTHORITY
	-		2,199,419		2,056,504		-		142,915
	(141,600)		16,405,100		13,259,650		-		3,145,450
\$	(141,600)	\$	19,072,280	\$	15,783,915	\$	-	\$	3,288,365
\$ \$	503,700	\$ \$	10,245,100	\$ \$	10,241,817	\$ \$	3,283	\$ \$	-
\$	503,700	\$	10,245,100	\$	10,241,817	\$	3,283	\$	-
\$	130,200	\$	4,452,300	\$	4,452,105	\$	195	\$	-
\$	130,200	\$ \$	4,452,300	\$ \$	4,452,105	\$ \$	195	\$ \$	-
•	(10,500)	^	000 700	•	000.050	<u>^</u>	10	•	
\$	(18,500)	\$	236,700	\$	236,658	\$	42	\$	-
	(1,900)		338,200		337,732		468		-
	2,025,000		2,025,000		2,025,000		-		-
	-		71		-		-		71
	-		813		-		-		813
	-		6,820		-		-		6,820
	-		5,114		-		-		5,114
	-		6,172		-		-		6,172
	-		50,000		-		50,000		-
	(1,400)		188,500		183,969		4,531		-
	(3,400)		700,400		689,640		10,760		-
	-		26,747		-		-		26,747
	578		578		578		-		- ,
\$	2,000,378	\$	3,585,116	\$	3,473,577	\$	65,800	\$	45,737
¢	(15 100)	¢	650 400	¢	577,095	\$	92 205	¢	
\$	(15,100) 47	\$	659,400 47	\$	577,095 47	Φ	82,305	\$	-
\$	(15,053)	\$	659,447	\$	577,141	\$	82,305	\$	-
	i								
	<i></i>								
\$	(17,100)	\$	740,200	\$	586,655	\$	153,545	\$	-
\$	(17,100)	\$	740,200	\$	586,655	\$	153,545	\$	-
\$	(106,600)	\$	6,937,300	\$	5,659,410	\$	-	\$	1,277,890
	-		854,440		(335,448)		-		1,189,888
	(66,000)		1,927,500		1,816,911		-		110,589
	-		55,314		36,628		-		18,687
	-		255,065		255,065		-		-
	-		222,088		222,088		-		-
	-		6,613		6,613		-		-
\$	(172,600)	\$	10,258,320	\$	7,661,267	\$	-	\$	2,597,054
.	(,)	.	, ,	*	- ,- - -, -	<u> </u>		<u>+</u>	_,,
\$ \$	(29,200)	\$ \$	905,100	\$ \$	905,100	\$ \$	-	\$ \$	-
¢	(29,200)	\$	905,100	\$	905,100	\$	-	Þ	-

	ULY 1, 2010 CONTINUING PROPRIATION AUTHORITY	3 ON GENERAL			
HOUSE OF REPRESENTTATIVES					
HOA OPERATING LUMP SUM APPROPRIATION	\$	-	\$	13,000,900	
HOA OPERATING LUMP SUM APPROPRIATION FY09-10		1,095,063		-	
HOA OPERATING LUMP SUM APPROPRIATION FY08-09		2,243,286		-	
HOA OPERATING LUMP SUM APPROPRIATION FY07-08		1,590,533		-	
TOTAL AGENCY	\$	4,928,882	\$	13,000,900	
JOINT LEGISLATIVE BUDGET COMMITTEE					
JLA OPERATING LUMP SUM APPROPRIATION	\$	-	\$	2,548,300	
JLA OPERATING LUMP SUM APPROPRIATION FY09-10	Ψ	1,499,024	Ψ	-	
JLA OPERATING LUMP SUM APPROPRIATION FY08-09		6,600		-	
TOTAL AGENCY	\$	1,505,624	\$	2,548,300	
ARIZONA STATE LIBRARY, ARCHIVES AND PUBLIC RECORDS					
LAA GRANTS-IN-AID FY09-10	\$	152,664	\$	-	
LAA GRANTS-IN-AID FY08-09		69,586		-	
LAA HISTORICAL ADVISORY COMMISSION FY06-07 TOTAL AGENCY	\$	27,763 250,013	\$	-	
TOTAL AGENCY	þ	250,013	Þ	-	
LEGISLATIVE COUNCIL					
LCA OPERATING LUMP SUM APPROPRIATION	\$	-	\$	-	
LCA OPERATING LUMP SUM APPROPRIATION FY09-10		538,633		-	
LCA OPERATING LUMP SUM APPROPRIATION FY99-00		1,852		-	
LCA OMBUDSMAN-CITIZENS AID OFFICE FY10-11		-		552,800	
LCA OMBUDSMAN-CITIZENS AID OFFICE FY09-10		127,978		-	
LCA OMBUDSMAN-CITIZENS AID OFFICE FY08-09		5,452		-	
LCA OMBUDSMAN-CITIZENS AID OFFICE FY07-08		242		-	
TOTAL AGENCY	\$	674,157	\$	552,800	
STATE CAPITAL POSTCONVICTION PUBLIC DEFENDER OFFICE					
PDA OPERATING LUMP SUM APPROPRIATION	\$	_	\$	647,000	
PDA ADMINISTRATIVE ADJUSTMENTS	Ψ	_	Ψ	-	
TOTAL AGENCY	\$	-	\$	647,000	
	•		•	500.000	
RDA OPERATING LUMP SUM APPROPRIATION TOTAL AGENCY	\$ \$	-	\$ \$	500,000 500,000	
TOTAL AGENCT	\$		φ	500,000	
DEPARTMENT OF REVENUE					
RVA OPERATING LUMP SUM APPROPRIATION	\$	-	\$	36,185,900	
RVA TEMPORARY COLLECTORS		-		3,000,000	
RVA BRITS OPERATIONAL SUPPORT		-		5,623,700	
RVA TAX CREDIT ADMINISTRATION		-		-	
RVA ADMINISTRATIVE ADJUSTMENTS		-		-	
TOTAL AGENCY	\$	-	\$	44,809,600	

API RE	PPLEMENTAL PROPRIATIONS, MID-YEAR /ERSIONS AND DJUSTMENTS	AP	NET PROPRIATIONS	E	XPENDITURES		LAPSED PROPRIATION		UNE 30, 2011 CONTINUING PROPRIATION AUTHORITY
\$	(176,700) - - -	\$	12,824,200 1,095,063 2,243,286 1,590,533	\$	11,470,654 (2,299) (50,625) 203,498	\$	- - -	\$	1,353,546 1,097,362 2,293,911 1,387,035
\$	(176,700)	\$	17,753,082	\$	11,621,229	\$	-	\$	6,131,854
\$	(61,200) - - (61,200)	\$ \$	2,487,100 1,499,024 6,600 3,992,724	\$ \$	450,926 1,499,024 6,600 1,956,550	\$ \$	-	\$ \$	2,036,174 - - 2,036,174
<u>.</u>		<u> </u>	- , ,	<u> </u>	,,	<u> </u>		-	,,
\$ \$		\$ <u>-</u>	152,664 69,586 27,763 250,014	\$ \$	41,014 69,586 11,501 122,101	\$ \$	111,650 - - 111,650	\$ \$	- 16,262 16,262
Ψ		Ψ	230,014	Ψ	122,101	Ψ	111,000	Ψ	10,202
\$	4,183,566 - - (15,266) - -	\$	4,183,566 538,633 1,852 537,534 127,978 5,452	\$	3,480,754 538,631 1,848 433,229 57,975 5,452	\$	- - 4 - -	\$	702,812 1 - 104,305 70,003 -
\$	4,168,300	\$	242 5,395,256	\$	239 4,518,128	\$	4	\$	3 877,124
\$ \$	(13,200) 610 (12,590)	\$ \$	633,800 610 634,410	\$ \$	633,800 610 634,410	\$ \$	-	\$ \$	-
\$ \$	- -	\$ \$	500,000 500,000	\$ \$	106,171 106,171	\$ \$	- -	\$ \$	393,829 393,829
\$	(1,226,100) (75,500) (40,400) 30,000 2,610	\$	34,959,800 2,924,500 5,583,300 30,000 2,610	\$	34,782,104 2,924,496 5,580,545 30,000 2,610	\$	177,696 4 2,755 - -	\$	- - - -
\$	(1,309,390)	\$	43,500,210	\$	43,319,754	\$	180,456	\$	-

		C API	ULY 1, 2010 CONTINUING PROPRIATION AUTHORITY	GENERAL APPROPRIATIONS		
SENA	TE					
SNA	OPERATING LUMP SUM APPROPRIATION	\$	-	\$	8,244,800	
SNA	OPERATING LUMP SUM APPROPRIATION FY09-10		710,404		-	
SNA	OPERATING LUMP SUM APPROPRIATION FY08-09		574,631		-	
TOTA	LAGENCY	\$	1,285,035	\$	8,244,800	
		^		•		
SPA		\$	-	\$	187,900	
SPA	JUDICIAL NOMINATION & PERFORMANCE REVIEW		-		333,800	
SPA	FOSTER CARE REVIEW BOARD		-		2,626,400	
SPA	ADULT STANDARD PROBATION		-		13,566,300	
SPA	DOMESTIC RELATIONS		-		545,600	
SPA	INTERSTATE COMPACT		-		650,900	
SPA	JUVENILE DIVERSION CONSEQUENCES		-		9,024,900	
SPA	MODEL COURT		-		447,600	
SPA	JUVENILE INTENSIVE PROBATION		-		9,189,900	
SPA	JUVENILE STANDARD PROBATION		-		4,614,300	
SPA	JUVENILE FAMILY COUNSELING		-		660,400	
SPA	JUDGES COMPENSATION		-		7,349,500	
SPA	JUVENILE TREATMENT SERVICES		-		22,358,900	
SPA	ADULT INTENSIVE PROBATION		-		10,772,000	
SPA	COMMISSION ON JUDICIAL CONDUCT		-		434,800	
SPA	COURT APPOINTED SPECIAL ADVOCATE		-		102,000	
SPA	SPECIAL WATER MASTER		-		20,000	
SPA	OPERATING LUMP SUM APPROPRIATION		-		12,584,000	
SPA	DRUG COURT		-		1,013,600	
SPA	DRUG COURT FY06-07		61,322		-	
ΤΟΤΑ	L AGENCY	\$	61,322	\$	96,482,800	
0500						
		¢		¢	0.000.400	
STA		\$	-	\$	8,268,100	
STA	SPECIAL ELECTION FY09-10		4,584,542		-	
STA	STATEWIDE RADIO READING SVC FOR BLIND		-		97,000	
STA	GRANTS-IN-AID		-		651,400	
STA	ELECTION SERVICES		-		4,439,900	
STA	ADMINISTRATIVE ADJUSTMENTS		-	-	-	
IOIA	LAGENCY	\$	4,584,542	\$	13,456,400	
OFFIC	E OF TOURISM					
TOA	CITY OF YUMA - ARIZONA WELCOME CENTER	\$	208,189	\$	-	
-	LAGENCY	\$	208,189	\$	-	
		<u> </u>		-		
STAT	E TREASURER					
TRA	OPERATING LUMP SUM APPROPRIATION	\$	-	\$	2,492,400	
TRA	JUSTICE OF THE PEACE SALARIES	-	-		1,115,100	
TRA	COMMUNITY COLLEGE REIMBURSEMENT		-		-	
TRA	CORPORATE INCOME TAX TRANSFER		-		-	
TRA	ADMINISTRATIVE ADJUSTMENTS		-		-	
	LAGENCY	\$	-	\$	3,607,500	
		· · · · · · · · · · · · · · · · · · ·			. , .	

APF RE\	PPLEMENTAL PROPRIATIONS, MID-YEAR /ERSIONS AND DJUSTMENTS	AP	NET PROPRIATIONS	E	XPENDITURES		LAPSED PROPRIATION UTHORITY	C API	UNE 30, 2011 CONTINUING PROPRIATION AUTHORITY
\$	(178,200)	\$	8,066,600	\$	6,932,523	\$	-	\$	1,134,077
	-		710,404		710,404		-		-
	-		574,631		574,631		-		-
\$	(178,200)	\$	9,351,634	\$	8,217,558	\$	-	\$	1,134,077
\$	-	\$	187,900	\$	187,900	\$	-	\$	-
	90,600		424,400		423,113		1,287		-
	692,700		3,319,100		3,236,511		82,589		-
	(23,000)		13,543,300		13,459,116		84,184		-
	102,500		648,100		632,163		15,937		-
	(9,100)		641,800		639,726		2,074		-
	-		9,024,900		9,024,900		-		-
	-		447,600		447,600		-		-
	(312,400)		8,877,500		8,759,729		117,771		-
	291,700		4,906,000		4,862,492		43,508		-
	-		660,400		656,366		4,034		-
	27,900		7,377,400		7,337,313		40,087		-
	(36,200)		22,322,700		22,160,351		162,349		-
	(19,700)		10,752,300		10,723,375		28,925		-
	79,200		514,000		507,968		6,032		-
	-		102,000		102,000		-		-
	-		20,000		20,000		-		-
	1,749,100		14,333,100		14,144,902		188,198		-
	-		1,013,600		1,013,598		2		-
\$	- 2,633,300	\$	61,322 99,177,422	\$	- 98,339,123	\$	- 776,977	\$	61,322 61,322
Ψ	2,000,000	Ψ	55,111,422	<u> </u>	50,000,120	<u> </u>	110,011	<u> </u>	01,022
\$	(180,971)	\$	8,087,129	\$	8,072,935	\$	14,194	\$	-
•	-	+	4,584,542	Ŧ	2,853,085	Ŧ	-	Ŧ	1,731,456
	-		97,000		97,000		-		-
	-		651,400		476,651		174,749		-
	(5,229)		4,434,671		3,661,416		773,255		-
	817		817		817		-		-
\$	(185,383)	\$	17,855,559	\$	15,161,905	\$	962,198	\$	1,731,456
\$	-	\$	208,189	\$	-	<u>\$</u>	-	\$	208,189
\$	-	\$	208,189	\$	-	\$	-	\$	208,189
\$	(2,492,400)	\$	-	\$	-	\$	_	\$	-
Ψ	(2,702,700)	Ψ	- 1,115,100	Ψ	1,058,494	Ψ	56,606	Ψ	-
	2,494,831		2,494,831		2,494,831		-		-
	7,000,000		7,000,000		7,000,000		-		-
	79,233		79,233		79,233		-		-
\$	7,081,664	\$	10,689,164	\$	10,632,558	\$	56,606	\$	-
,	, ,	,	.,,		-,,3	•	,	•	

		A	JULY 1, 2010 CONTINUING PPROPRIATION AUTHORITY	GENERAL APPROPRIATIONS		
STATE	BOARD OF TAX APPEALS					
TXA	OPERATING LUMP SUM APPROPRIATION	<u>\$</u> \$	-	\$	258,800	
TOTAL	AGENCY	\$	-	\$	258,800	
τοται	GENERAL GOVERNMENT	\$	18,256,001	\$	475,097,400	
		<u>+</u>	10,200,001	<u>+</u>	110,001,100	
HEALT	H AND WELFARE					
DEPA	RTMENT OF ECONOMIC SECURITY					
DEA	OPERATING LUMP SUM APPROPRIATION	\$	-	\$	190,253,200	
DEA	SPECIAL SUPPLEMENTAL APPROPRIATION		-		-	
DEA	ADM ATTORNEY GENERAL LEGAL SERVICES		-		626,300	
DEA	ADM FINGER IMAGING		-		461,600	
DEA	DACS COORDINATED HUNGER PROGRAM		-		1,254,600	
DEA	DACS COORDINATED HOMELESS PROGRAM		-		873,100	
DEA	DACS ADULT SERVICES		-		12,924,100	
DEA	DACS DOMESTIC VIOLENCE PREVENTION		-		3,283,000	
DEA	DBME TANF CASH BENEFITS		-		-	
DEA	DBME TRIBAL PASS-THRU FUNDING		-		2,428,500	
DEA	DBME TUBERCULOSIS CONTROL PAYMENTS		-		12,200	
DEA	DCSE ATTORNEY GENERAL LEGAL SERVICES		-		678,400	
DEA	DCYF JOINT SUB ABUSE TREAT		-		4,138,900	
DEA	DCYF INDEPENDENT LIVING MAINT		-		2,979,200	
DEA	DCYF EMERGENCY PLACEMENT		-		1,520,800	
DEA	DCYF FOSTER CARE PLACEMENT		-		11,014,500	
DEA	DCYF RESIDENTIAL PLACEMENT		-		4,257,900	
DEA	DCYF CHILDREN SUPPORT SVCS		-		30,258,500	
DEA	DCYF ADOPTION SERVICES (DCFS)		-		35,442,200	
DEA	DCYF PERMANENT GUARDIANSHIP SUBSIDY		-		7,072,300	
DEA	DCYF COMPREHENSIVE MED & DENTAL (DCFS)		-		1,757,000	
DEA	DCYF ATTORNEY GENERAL LEGAL SERVICES		-		10,858,300	
DEA	CPS APPEALS		-		698,200	
DEA	DDD CASE MANAGEMENT-STATE		-		3,855,500	
DEA	DDD HOME&COMMUNITY BASED SVC STATE		-		10,473,900	
DEA	DDD STATE FUNDED LTC SERVICES		-		-	
DEA	DDD ARIZONA EARLY INTERVENTION PROGRAM		-		1,093,700	
DEA	ASSISTIVE TECHNOLOGY		-		200,000	
DEA	VOCATIONAL REHABILITATION SERVICES		-		3,094,400	
DEA	INDEPENDENT LIVING REHABILITATION SVCS		-		466,000	
DEA	DERS DAYCARE SUBSIDY		-		5,148,200	
DEA	LTC MEDICARE CLAWBACK PAYMENTS		-		1,766,300	
DEA	CASE MANAGEMENT-TITLE XIX		-		11,684,200	
DEA	HOME AND COMMUNITY BASED SVC-TITLE XIX		-		72,087,154	
DEA	HOME AND COMMUNITY BASED SVC-TITLE XIX		-		179,993,100	
DEA	INSTITUTIONAL SERVICES-TITLE XIX		-		4,830,700	
DEA	LTC MEDICAL SERVICES		-		41,117,600	
DEA	LTC AZ TRAINING PROGRAM COOLIDGE		-		5,017,000	
DEA		*	-	¢	-	
IOTAL	AGENCY	\$	-	\$	663,620,554	

SUPPLEMENTAL APPROPRIATIONS, MID-YEAR REVERSIONS AND ADJUSTMENTS		NET APPROPRIATIONS		EXPENDITURES		LAPSED APPROPRIATION AUTHORITY		JUNE 30, 2011 CONTINUING APPROPRIATION AUTHORITY		
¢	(7,000)	¢	251 800	¢	240.272	¢	2 4 2 9	¢		
\$ \$	(7,000) (7,000)	\$ \$	251,800 251,800	\$ \$	249,372 249,372	\$ \$	2,428 2,428	\$ \$	-	
-	(1,000)	+		<u> </u>	,	<u>+</u>	_,	÷		
\$	(11,922,115)	<u>\$</u>	481,431,286	\$	459,144,880	<u>\$</u>	3,664,963	<u>\$</u>	18,621,443	
\$	(64,658,400)	\$	125,594,800	\$	125,594,800	\$	-	\$	-	
	32,000,000		32,000,000		32,000,000		-		-	
	1,300		627,600		627,600		-		-	
	100		461,700		461,700		-		-	
	-		1,254,600		1,205,426		49,174		-	
	-		873,100		868,364		4,736		-	
	(5,000,000)		7,924,100		6,820,439		1,103,661		-	
	-		3,283,000		3,147,922		135,078		-	
	3,416,400 2,251,800		3,416,400 4,680,300		3,416,400 4,629,747		- 50,553		-	
	2,231,000		4,000,000		4,029,747 6,145		6,055		-	
	1,900		680,300		680,300		- 0,000		_	
	-		4,138,900		4,016,347		122,553		-	
	(259,900)		2,719,300		2,369,606		349,694		-	
	(200,000)		1,520,800		1,520,800		-		-	
	3,225,000		14,239,500		14,189,908		49,592		-	
	-		4,257,900		4,207,900		50,000		-	
	(2,200,000)		28,058,500		26,880,785		1,177,715		-	
	3,808,400		39,250,600		37,511,753		1,738,847		-	
	-		7,072,300		6,970,983		101,317		-	
	-		1,757,000		1,517,856		239,144		-	
	31,400		10,889,700		10,889,700		-		-	
	2,400		700,600		700,600		-		-	
	31,800		3,887,300		3,887,300		-		-	
	9,840,600		20,314,500		16,611,962		3,702,538		-	
	4,000,000		4,000,000		-		4,000,000		-	
	25,300		1,119,000		407,276		711,724		-	
	(200,000)		-		-		-		-	
	700,000		3,794,400		3,794,400		-		-	
	(280,000)		186,000		139,604		46,396		-	
	6,623,100		11,771,300		11,771,300		-		-	
	(607 200)		1,766,300		1,731,300		35,000		-	
	(607,300)		11,076,900 72,087,154		11,076,900 72,087,154		-		-	
	- (103,542,454)		76,450,646		76,450,646		-		-	
	534,300		5,365,000		5,365,000		-		-	
	(2,554,700)		38,562,900		38,562,900		-		-	
	(262,800)		4,754,200		4,754,200		-		-	
	6,925,814		6,925,814		6,925,814		-		-	
\$	(106,145,939)	\$	557,474,614	\$	543,800,837	\$	13,673,778	\$	-	

		CC APP	ILY 1, 2010 DNTINUING ROPRIATION UTHORITY	GENERAL APPROPRIATIONS			
	TMENT OF ENVIRONMENTAL QUALITY						
	ADMINISTRATIVE ADJUSTMENTS	\$ \$	-	\$ \$	-		
TOTAL	AGENCY	\$	-	\$	-		
		•		•	05 005 000		
-		\$	-	\$	25,965,900		
	NEW-EXPANDED GRADUATE MED ED PRG FY06-07		958,535		-		
-			-		232,072,800		
-	PROP 204 FEE-FOR-SERVICE		-		18,503,700		
	PROP 204 MEDICARE		-		4,981,800		
-	PROP 204-REINSURANCE		-		15,088,300		
			-		150,194,500		
-	CHIP - SERVICES		-		-		
	CRITICAL ACCESS HOSPITALS		-		494,500		
-	CAPITATION		-		72,087,154		
			-		478,058,400		
-	HEALTH PLAN PAYMENT DEFERRAL		-		-		
-			-		89,459,900		
-			-		47,574,400		
-			-		31,207,700		
			-		170,800		
	RURAL HOSPITAL REIMBURSEMENT		-		3,041,700		
	MEDICAL CLAWBACK PAYMENTS - ACUTE CARE		-		23,083,700		
	BREAST AND CERVICAL CANCER		-		420,200		
-			-		2,081,100		
-			-		1,724,700		
	DES TITLE XIX PASS THROUGH		-		147,700		
-			-		26,467,600		
	PROP 204 AHCCCS ADMINISTRATION		-		1,026,700		
	PROP 204 DES ELIGIBILITY		-		8,269,700		
	MEDICAL CLAWBACK PAYMENTS - LTC		-		9,113,300		
			-		104,800		
-	ADMINISTRATIVE ADJUSTMENTS	<u>*</u>	-	<u>*</u>	-		
TOTAL	AGENCY	\$	958,535	\$	1,241,341,054		
	TMENT OF HEALTH SERVICES						
	AZ STATE HOSPITAL FORENSIC UNIT DEBT SERVICE	\$		\$	3,111,700		
	ATTORNEY GENERAL LEGAL SERVICES	φ	-	φ			
-	OPERATING LUMP SUM APPROPRIATION		-		371,200		
			-		53,815,600		
	CRISES SERVICES NON TITLE PRESCRIPTION MEDICATION		-		20 452 000		
			-		28,453,800		
	SUPPORTED HOUSING		-		-		
	SEXUALLY VIOLENT PERSONS PROP 204 ADMINISTRATION TXIX MATCH		-		7,738,900 1,876,604		
	CHILDREN'S BH STATE MATCH FOR TITLE XIX		-				
	CHILDREN'S BH STATE MATCH FOR TITLE XIX		-		36,043,577 141 428 653		
	PROP 204 CHILDRENS BHS TXIX MATCH		-		141,428,653		
	PROP 204 CHILDRENS BHS TAIX MATCH PROP 204 SMI TXIX MATCH		-		2,758,585 63,914,157		
			-				
	SERIOUSLY MENTALLY ILL ST MCH FOR T-XIX SERIOUSLY MENTALLY ILL ST MCH FOR T-XIX		-		51,073,914 36 043 577		
H3A	SENIOUSET WENTALLT ILL ST WIGH FOR T-AIA		-		36,043,577		

RE	PROPRIATIONS, MID-YEAR VERSIONS AND DJUSTMENTS	A	NET PPROPRIATIONS		EXPENDITURES		LAPSED PROPRIATION AUTHORITY	C APF	INE 30, 2011 ONTINUING PROPRIATION OTHORITY
¢	616	¢	616	¢	616	\$	_	¢	_
\$ \$	616	\$ \$	616	\$ \$	616	\$ \$	-	\$ \$	
			<u></u> _					-	
\$	(1,357,100)	\$	24,608,800	\$	23,489,690	\$	1,119,111	\$	
Ψ	(1,007,100)	Ψ	958,535	Ψ	-	Ψ	-	Ψ	958,535
	64,603,433		296,676,233		295,490,788		1,185,445		-
	17,668,503		36,172,203		35,692,167		480,036		-
	5,948,400		10,930,200		10,924,964		5,236		-
	(3,019,303)		12,068,997		12,068,997		-		_
	(18,812,290)		131,382,210		130,462,210		920,000		-
	11,575,300		11,575,300		11,449,167		126,133		_
	(21,220)		473,280		473,280		120,100		_
	(21,220)		72,087,154		72,087,154				_
	(49,263,085)		428,795,315		428,791,786		3,530		_
	83,709,067		83,709,067		83,709,067		5,550		_
	(21,950,000)		67,509,900		67,395,678		114,222		_
	(26,922,151)		20,652,249		20,636,190		16,059		_
	(2,743,500)		28,464,200		28,448,599		15,601		_
	3,000,000		3,170,800		20,440,599		3,170,800		_
	457,402		3,499,102		- 3,499,102		3,170,000		-
	(900,000)		22,183,700		22,126,167		- 57,533		-
									-
	(113,500)		306,700		214,139		92,561		-
	(124,300)		1,956,800		1,951,144		5,656		-
	1,068,000		2,792,700		2,505,503		287,197		-
	152,600		300,300		132,900		167,400		-
	(3,137,100)		23,330,500		20,449,115		2,881,385		-
	2,713,300		3,740,000		3,600,528		139,472		-
	11,478,100		19,747,800		17,250,697		2,497,103		-
	(378,010)		8,735,290		8,735,290		-		-
	-		104,800		104,800		-		-
\$	<u>63,987,695</u> 137,620,241	\$	63,987,695 1,379,919,830	\$	63,987,695 1,365,676,815	\$	- 13,284,480	\$	958,535
φ	137,020,241	Ψ	1,373,313,030	φ	1,505,070,015	φ	13,204,400	Ψ	330,333
\$		\$	3,111,700	\$	3,111,700	\$		\$	
Ψ	-	Ψ	371,200	Ψ	303,533	Ψ	67,667	Ψ	-
	10,536,585		64,352,185		63,557,344		794,841		
	14,250,825		14,250,825		11,072,859		3,177,966		_
	6,405,781		34,859,581		33,195,499		1,664,082		
	4,092,266		4,092,266		3,787,150		305,116		_
	(214,089)		7,524,811		7,413,291		111,520		-
	(724,746)		1,151,858		1,151,858		111,020		-
	(124,140)		36,043,577		36,043,577		-		-
	- (108,714,565)		32,714,088		32,714,088		-		-
	(108,714,565) (1,941,750)		816,835		816,835		-		-
			69,400,817		69,400,817		-		-
	5,486,660						-		-
	(29,536,155)		21,537,759 36,043,577		21,537,759 36,043,577		-		-

	JULY 1, 2010 CONTINUING APPROPRIATION AUTHORITY	GENERAL APPROPRIATIONS
HSA PROP 204 GMH/SA TXIX MATCH	-	45,134,236
HSA MEDICARE CLAWBACK PAYMENTS	-	8,581,500
HSA MEDICAID SPECIAL EXEMPTION PAYMENTS BHS	-	7,212,789
HSA MENTAL HEALTH AND SUBSTANCE ABUSE STATE MATCH T-XIX	-	32,784,765
HSA CONTRACT COMPLIANCE	-	1,365,697
HSA REG HA DISPENSERS-AUDIOL PATHOL FY03-04	62,243	-
HSA ADULT CYSTIC FIBROSIS	-	105,200
HSA AHCCCS-CHILDRENS REHABILITATIVE SERVICES	-	24,973,439
HSA MEDICAID SPECIAL EXEMPTION PAYMENTS CFHS	-	499,461
HSA BREAST AND CERVICAL CANCER SCREENING	-	1,348,600
HSA HIGH RISK PERINATAL SERVICES	-	2,093,400
HSA LABORATORY SERVICES	-	3,751,500
HSA COUNTY TUBERCULOSIS PROVIDER CARE AND CONTROL	-	591,700
HSA AIDS REPORTING AND SURVEILLANCE	-	1,000,000
HSA ALZHEIMER DISEASE RESEARCH	-	125,000
HSA AZ STATEWIDE IMMUNIZATION INFO SYSTEM	-	220,400
HSA RENAL AND NON-RENAL DISEASE MANAGEMENT	-	198,000
HSA SCORPION ANTIVENOM	-	120,000
HSA POISON CONTROL CENTER FUNDING	-	990,000
HSA ADMINISTRATIVE ADJUSTMENTS	-	-
TOTAL AGENCY	\$ 62,243	\$ 557,725,954
ARIZONA COMMISSION OF INDIAN AFFAIRS		
IAA OPERATING LUMP SUM APPROPRIATION	\$-	\$ 63,800
IAA ADMINISTRATIVE ADJUSTMENTS	-	-
TOTAL AGENCY	\$ -	\$ 63,800
ARIZONA STATE PIONEERS' HOME		
PIA OPERATING LUMP SUM APPROPRIATION	\$-	\$ 1,562,000
TOTAL AGENCY	<u>*</u> \$ -	\$ 1,562,000 \$ 1,562,000
	<u> </u>	
ARIZONA RANGERS' PENSION		
RPA OPERATING LUMP SUM APPROPRIATION	<u> </u>	\$ 14,200
TOTAL AGENCY	\$	\$ 14,200
DEPARTMENT OF VETERANS' SERVICES		
VSA VETERANS' ORGANIZATIONS CONTRACTS	\$-	\$ 29,200
VSA VETERANS BENEFIT COUNSELING	-	2,980,900
VSA MILITARY FAMILY RELIEF FUND	15,291	-
VSA SOUTHERN ARIZONA CEMETERY	_	281,400
VSA OPERATING LUMP SUM APPROPRIATION	-	2,165,000
VSA ADMINISTRATIVE ADJUSTMENTS	-	-
TOTAL AGENCY	\$ 15,291	\$ 5,456,500
TOTAL HEALTH AND WELFARE	\$ 1,036,069	\$ 2,469,784,061
INSPECTION AND REGULATION		
RADIATION REGULATORY AGENCY		
AEA OPERATING LUMP SUM APPROPRIATION	\$-	\$ 790,000
AEA NUCLEAR EMERGENCY MANAGEMENT FUND	Ψ -	Ψ 130,000
TOTAL AGENCY	\$ -	\$ 790,000
	<u></u>	

AP RE	UPPLEMENTAL PROPRIATIONS, MID-YEAR EVERSIONS AND ADJUSTMENTS	A	NET PPROPRIATIONS		EXPENDITURES	AF	LAPSED PROPRIATION AUTHORITY		JUNE 30, 2011 CONTINUING PPROPRIATION AUTHORITY
	(8,038,302)		37,095,934		37,095,934		-		-
	-		8,581,500		8,581,500		-		-
	(2,757,016)		4,455,773		4,455,773		-		-
	(6,680,184)		26,104,581		26,104,581		-		-
	(428,560)		937,137		937,137		-		-
	-		62,243		-		-		62,243
	-		105,200		52,600		52,600		-
	(3,111,769)		21,861,670		21,861,670		-		-
	(62,234)		437,227		437,227		-		-
	(1,900)		1,346,700		1,013,764		332,936		-
	-		2,093,400		1,665,041		428,359		-
	(107,900)		3,643,600		3,474,878		168,722		-
	-		591,700		503,717		87,983		-
	-		1,000,000		895,476		104,524		-
	-		125,000		-		125,000		-
	(10,200)		210,200		210,200		-		-
	-		198,000		110,041		87,959		-
	-		120,000		90,000		30,000		-
	-		990,000		666,345		323,655		-
*	1,812,740	¢	1,812,740	¢	1,812,740	¢	-	¢	-
\$	(119,744,515)	\$	438,043,682	\$	430,118,507	\$	7,862,931	\$	62,243
\$	(800)	\$	63,000	\$	62,305	\$	695	\$	-
\$	39	\$	39	¢	39	\$	- 695	¢	-
Þ	(761)	ð	63,039	\$	62,344	Þ	095	\$	<u> </u>
\$	4,200	\$	1,566,200	\$	1,566,197	\$	3	\$	-
\$	4,200	\$ \$	1,566,200	\$	1,566,197	\$ \$	3	\$ \$	-
\$	-	\$	14,200	\$	8,283	\$	5,917	\$	-
\$	-	\$	14,200	\$	8,283	\$ \$	5,917	\$	-
\$		\$	29,200	\$	21,000	\$	8,200	\$	
φ	(20, 200)	φ	2,942,600	φ		φ		φ	-
	(38,300)		2,942,600		2,886,000		56,600		- 15,291
	- (1,400)		280,000		- 280,000		-		15,291
	(42,100)		2,122,900		2,122,870		- 30		-
	4,650		4,650		4,650		50		
\$	(77,150)	\$	5,394,641	\$	5,314,520	\$	64,830	\$	- 15,291
\$	(88,343,308)	\$	2,382,476,823	\$	2,346,548,119	\$	34,892,634	\$	1,036,069
	<u> </u>		<u> </u>		<u> </u>		<u> </u>		<u> </u>
\$	(36,900)	\$	753,100	\$	753,098	\$	2	\$	-
<u>*</u>	639,548	-	639,548	-	639,548	*	-	-	-
\$	602,648	\$	1,392,648	\$	1,392,646	\$	2	\$	-

	CON APPRO	Y 1, 2010 TINUING DPRIATION HORITY	GENERAL APPROPRIATIONS		
ARIZONA DEPARTMENT OF AGRICULTURE					
AHA OPERATING LUMP SUM APPROPRIATION	\$	-	\$	8,344,900	
AHA ANIMAL DAMAGE CONTROL		-		65,000	
AHA RED IMPORTED FIRE ANT		-		23,200	
AHA AGRICULTURAL EMPLOYMENT RELATIONS BOARD		-		23,300	
AHA AGRICULTURE CONSULTING AND TRAINING PARI-MUTUEL AHA ADMINISTRATIVE ADJUSTMENTS		-		128,500	
TOTAL AGENCY	\$	-	\$	- 8,584,900	
STATE DEPARTMENT OF FINANCIAL INSTITUTIONS					
BDA OPERATING LUMP SUM APPROPRIATION	\$	-	\$	2,973,000	
TOTAL AGENCY	\$	-	\$	2,973,000	
CORPORATION COMMISSION					
CCA OPERATING LUMP SUM APPROPRIATION	\$	-	\$	589,800	
CCA RAILROAD WARNING SYSTEMS FY00-01		47,510		-	
TOTAL AGENCY	\$	47,510	\$	589,800	
DEPARTMENT OF INSURANCE					
IDA OPERATING LUMP SUM APPROPRIATION	\$	-	\$	5,625,800	
TOTAL AGENCY	\$	-	\$	5,625,800	
DEPARTMENT OF LIQUOR LICENSES AND CONTROL LLA IMPROVE DATA PROCESSING SYSTEM FY06-07	\$	104,988	\$	-	
TOTAL AGENCY	\$	104,988	\$	-	
STATE MINE INSPECTOR					
	\$	-	\$	979,700	
MIA ABANDONED MINES SAFETY FUND DEPOSIT TOTAL AGENCY	\$	<u> </u>	\$	182,000 1,161,700	
	Ψ	_	Ψ	1,101,700	
DEPARTMENT OF FIRE, BUILDING AND LIFE SAFETY					
MMA OPERATING LUMP SUM APPROPRIATION	\$	-	\$	2,007,800	
MMA ADMINISTRATIVE ADJUSTMENTS	-	-	-	-	
TOTAL AGENCY	\$	-	\$	2,007,800	
ARIZONA DEPARTMENT OF RACING					
RCA COUNTY FAIR LIVESTOCK AND AGRICULTURAL	\$	-	\$	1,779,500	
RCA OPERATING LUMP SUM APPROPRIATION		-		1,631,200	
RCA RACING ADMINISTRATION		-		67,000	
RCA COUNTY FAIR RACING		-		400,000	
RCA ADMINISTRATIVE ADJUSTMENTS TOTAL AGENCY	\$	<u> </u>	\$	- 3,877,700	
	Ψ	-	Ψ	5,017,100	
REAL ESTATE DEPARTMENT					
REA OPERATING LUMP SUM APPROPRIATION	\$	-	\$	3,021,400	
REA ADMINISTRATIVE ADJUSTMENTS TOTAL AGENCY	¢	-	\$	- 3,021,400	
	Ŷ	-	φ	3,021,400	

APP REV	PPLEMENTAL ROPRIATIONS, MID-YEAR 'ERSIONS AND DJUSTMENTS	AP	NET PROPRIATIONS	E	XPENDITURES	APP	LAPSED ROPRIATION UTHORITY	AF	UNE 30, 2011 CONTINUING PROPRIATION AUTHORITY
\$	(172,600)	\$	8,172,300	\$	8,151,655	\$	20,645	\$	-
	-		65,000		65,000		-		-
	-		23,200 23,300		23,200		-		-
	-		128,500		23,300 128,500		-		-
	6,114		6,114		6,114		-		-
\$	(166,486)	\$	8,418,414	\$	8,397,770	\$	20,645	\$	-
¢	(70,000)	¢	0.004.000	¢	0 704 007	¢	00.010	¢	
\$ \$	(78,200) (78,200)	\$ \$	2,894,800 2,894,800	\$ \$	2,794,887 2,794,887	\$ \$	99,913 99,913	\$ \$	
\$	(78,200)	\$	2,894,800	Φ	2,194,001	Ð	39,913	\$	<u> </u>
\$	30,300	\$	620,100	\$	620,013	\$	87	\$	-
\$	30,300	\$	47,510 667,610	\$	620,013	\$	- 87	\$	47,510 47,510
Ψ	30,300	Ψ	007,010	4	020,013	<u>Φ</u>		4	47,310
\$ \$	(176,800)	\$ \$	5,449,000	\$ \$	5,426,005	\$ \$	22,995	\$	-
\$	(176,800)	\$	5,449,000	\$	5,426,005	\$	22,995	\$	-
\$ \$	-	\$ \$	104,988	\$	3,285	\$ \$	-	\$	101,703
\$	-	\$	104,988	\$ \$	3,285	\$	-	\$ \$	101,703
\$	(34,861)	\$	944,839	\$	938,617	\$	6,222	\$	
	(3,500)		178,500	_	167,215		11,285		-
\$	(38,361)	\$	1,123,339	\$	1,105,832	\$	17,507	\$	-
\$	900	\$	2,008,700	\$	1,989,556	\$	19,144	#	-
	7,980		7,980		7,980		-		-
\$	8,880	\$	2,016,680	\$	1,997,536	\$	19,144	\$	-
\$	-	\$	1,779,500	\$	1,779,500	\$	-	\$	-
Ŧ	(19,200)	•	1,612,000	•	1,594,533	•	17,467	•	-
	-		67,000		63,166		3,834		-
	-		400,000		380,232		19,768		-
	418,521		418,521		418,521		-		-
\$	399,321	\$	4,277,021	\$	4,235,952	\$	41,069	\$	-
\$	(42,800)	\$	2,978,600	\$	2,812,095	\$	166,505	\$	-
	169		169		169		-		-
\$	(42,631)	\$	2,978,769	\$	2,812,264	\$	166,505	\$	-

	CON APPR	Y 1, 2010 VTINUING OPRIATION THORITY	GENERAL APPROPRIATIONS		
PSYHCOLOGIST EXAMINERS BOARD SYA GENERAL FUND TRANSFER TO AGENCY FUND TOTAL AGENCY	\$ \$		\$ \$	25,000 25,000	
DEPARTMENT OF WEIGHTS AND MEASURES WMA GENERAL SERVICES TOTAL AGENCY	\$ \$	- -	\$ \$	1,216,900 1,216,900	
TOTAL INSPECTION AND REGULATION	\$	152,498	\$	29,874,000	
EDUCATION					
ARIZONA STATE UNIVERSITY ASA BIOMEDICAL INFORMATICS ASA DOWNTOWN PHOENIX CAMPUS	\$	-	\$	3,705,607 29,249,300	
ASA OPERATING LUMP SUM APPROPRIATION-EAST ASA OPERATING LUMP SUM APPPROPRIATION - MAIN ASA RESEARCH INFRASTRUCTURE LPP-POLYTECHNIC ASA RESEARCH INFRASTRUCTURE LEASE-PURCH PYMT		- - -		23,968,871 276,654,466 - -	
ASA OPERATING LUMP SUM APPROPRIATION-WEST TOTAL AGENCY	\$	-	\$	43,934,414 377,512,658	
BOARD OF REGENTS					
BRAWESTERN INTERSTATE COMMISSION OFFICEBRAWICHE STUDENT SUBSIDIESBRAOPERATING LUMP SUM APPROPRIATIONBRASTUDENT FINANCIAL ASSISTANCEBRAMATH AND SCIENCE TEACHER INITIATIVEBRAAZ TRANSFER ARTICULATION SUPPORT SYSTEMBRAARIZONA TEACHERS INCENTIVE PROGRAMBRAADMINISTRATIVE ADJUSTMENTS	\$		\$	125,000 4,106,000 2,478,400 10,041,200 176,000 213,700 90,000	
TOTAL AGENCY	\$	-	\$	17,230,300	
STATE BOARD FOR CHARTER SCHOOLSCSAOPERATING LUMP SUM APPROPRIATIONCSAADMINISTRATIVE ADJUSTMENTS	\$	-	\$	823,900 -	
TOTAL AGENCY	\$	-	\$	823,900	
DEPARTMENT OF EDUCATION EDA MATH AND SCIENCE INITIATIVES FY08-09	\$	2,806	\$	-	
EDAREADING FIRST INITIATIVE FY07-08EDAENGLISH LEARNER INSTRUCTION FY04-05EDAENGLISH LEARNER TEACHER FY04-05EDAENGLISH LEARNER TEACHER FY02-03EDAENGLISH LANGUAGE ACQUISITION		97,472 477,213 658,898 18,577		- - - 4 110 300	
EDA ENGLISH LANGUAGE ACQUISITION FY06-07 EDA ENGLISH LANGUAGE INSTRUCTION EDA ACHIEVEMENT TESTING		- 379,275 - -		4,110,300 - 8,791,400 3,237,100	
EDA BASIC STATE AID - FOR PROFIT CHARTER SCH EDA BASIC STATE AID - FOR PROFIT CHARTER SCH		-		-	

AP RE	UPPLEMENTAL PPROPRIATIONS, MID-YEAR EVERSIONS AND ADJUSTMENTS	AF	NET PPROPRIATIONS	E	XPENDITURES		LAPSED PROPRIATION	C API	UNE 30, 2011 ONTINUING PROPRIATION AUTHORITY
\$ \$	-	\$ \$	25,000	\$ \$	25,000	\$ \$	-	\$ \$	-
2	-	\$	25,000	Þ	25,000	\$	-	\$	<u> </u>
\$	(21,400)	\$	1,195,500	\$	1,192,201	\$	3,299	\$	
\$ \$	(21,400)	\$ \$	1,195,500	\$ \$	1,192,201	\$ \$	3,299	\$ \$	-
\$	517,271	\$	30,543,769	\$	30,003,392	\$	391,164	\$	149,213
\$		\$	3,705,607	\$	3,705,607	\$		\$	
φ	-	φ	29,249,300	φ	29,249,300	φ	-	φ	-
	-		23,968,871		23,968,871		-		-
	-		276,654,466		276,654,466		-		-
	1,132,665		1,132,665		1,132,665		-		-
	16,742,935		16,742,935 43,934,414		16,742,935 43,934,414		-		-
\$	17,875,600	\$	395,388,258	\$	395,388,258	\$		\$	-
<u> </u>	,,	<u> </u>	,,	<u>,</u>	,,	•			
\$	-	\$	125,000	\$	125,000	\$	-	\$	-
	-		4,106,000		4,096,716		9,284		-
	(106,200)		2,372,200		2,371,440		760		-
	-		10,041,200 176,000		10,041,200 132,000		- 44,000		-
	-		213,700		213,700		44,000		-
	-		90,000		90,000		-		-
	180,410		180,410		180,410		-		-
\$	74,210	\$	17,304,510	\$	17,250,466	\$	54,044	\$	-
\$	(23,800)	\$	800,100	\$	715,306	\$	84,794	\$	-
\$	9,470 (14,330)	\$	9,470 809,570	\$	9,470 724,776	\$	84,794	\$	
<u> </u>	(11,000)	<u> </u>		<u> </u>	,	•	0.1.01	•	
\$	-	\$	2,806	\$	-	\$	-	\$	2,806
	-		97,472		469		-		97,003
	-		477,213		41,514		-		435,698
	-		658,898 18,577		(1,590) 18,577		-		660,488
	- (40,600)		4,069,700		4,069,700		-		-
	-		379,275		106,953		-		272,321
	-		8,791,400		8,791,400		-		-
	(6,400)		3,230,700		3,230,700		-		-
	527,985		527,985		527,985		-		-
	1,337,115		1,337,115		1,337,115		-		-

		JULY 1, 2010 CONTINUING APPROPRIATION AUTHORITY		GENERAL APPROPRIATIONS
EDA	BASIC STATE AID DEFERRED PAYMENT FY08	-		350,000,000
EDA	BASIC STATE AID DEFERRED PAYMENT FY10	-		-
EDA	BASIC STATE AID REDUCED APPORTION COSTS	-		-
EDA	ACCOUNTABILITY-SCHOOL SAFETY PROP 301 FY10-11	-		-
EDA	ACCNTABILITY-SCH SAFETY PROP301 FY09-10	31,518		-
EDA	CHARACTER EDUCATION - PROP 301 FY10-11	-		-
EDA	CHARACTER EDUCATION - PROP 301 FY09-10	200,000		-
EDA	CHARACTER EDUCATION - PROP 301 FY08 - 09	56,843		-
EDA	OPERATING LUMP SUM APPROPRIATION-NON FP	-		686,100
EDA	SCHOOL SAFETY PROGRAM FY09-10	1,291,483		-
EDA	STATE BLOCK GRT FOR VOCATIONAL EDUCATION	-		11,492,700
EDA	TEACHER CERTIFICATION GENERAL FUND TRSF	-		-
EDA	BASIC STATE AID ENTITLEMENT	-		2,138,186,300
EDA	BASIC STATE AID ENTITLEMENT - 1% TEMP TPT	-		576,169,244
EDA	OPERATING LUMP SUM APPROPRIATION-FORMULA PROGRAM	-		1,742,900
EDA	ADDITIONAL STATE AID TO SCHOOLS	-		419,264,000
EDA	OTHER STATE AID TO DISTRICTS '07	-		983,900
EDA	SPECIAL EDUCATION FUND	-		35,242,100
EDA	SCHOOL ACCOUNTABILITY-PROP 301 FY09-10	386,257		-
EDA	SCHOOL ACCOUNTABILITY-PROP 301 FY08-09	1,211,507		-
EDA	SCHOOL ACCOUNTABILITY FUND - PROP 301	283,101		-
EDA	ADDITIONAL SCHOOL DAYS-PROP301 FY10-11	-		-
EDA	OPERATING LUMP SUM APPROPRIATION - ADMIN	-		6,055,600
EDA	ACHIEVEMENT TESTING - PROP 301 FY10-11	-		7,000,000
EDA	ACHIEVEMENT TESTING - PROP 301 FY09-10	4,670,109		-
EDA	ACHIEVEMENT TESTING - PROP 301 FY08-09	540,289		-
EDA	OPERATING LUMP SUM APPROPRIATION-STATE BOARDS	-		547,100
EDA	ADMINISTRATIVE ADJUSTMENTS	-		-
ΤΟΤΑΙ	_ AGENCY	\$ 10,305,348	\$	3,563,508,744
ARIZO	NA HISTORICAL SOCIETY			
HIA	OPERATING LUMP SUM APPROPRIATION	\$-	\$	2,092,100
HIA	PAPAGO PARK MUSEUM	Ψ	Ψ	1,713,600
HIA	FIELD SERVICES AND GRANTS	_		65,000
	AGENCY	\$ -	\$	3,870,700
		•	—	0,010,100
ARIZO	NA COMMISSION ON THE ARTS			
HUA	OPERATING LUMP SUM APPROPRIATION	\$-	\$	607,500
HUA	COMMUNITY SERVICE PROJECTS	-		72,600
ΤΟΤΑΙ	AGENCY	\$-	\$	680,100
BOAR	D OF MEDICAL STUDENT LOANS			
MSA	MEDICAL STUDENT FINANCIAL ASSISTANCE	\$-	\$	402,900
-	AGENCY	<u>\$</u> -	\$	402,900
		<u>.</u>	<u> </u>	
NORT	HERN ARIZONA UNIVERSITY			
NAA	OPERATING LUMP SUM APPROPRIATION	\$-	\$	121,780,634
NAA	TEACHER TRAINING	-		2,332,437
NAA	RESEARCH INFRASTRUCTURE FACILITIES	-		-
NAA	NAU - YUMA	-		3,103,668
ΤΟΤΑΙ	AGENCY	\$-	\$	127,216,739

AF RI	SUPPLEMENTAL PPROPRIATIONS, MID-YEAR EVERSIONS AND ADJUSTMENTS	A	NET PPROPRIATIONS		EXPENDITURES		LAPSED PROPRIATION AUTHORITY		JUNE 30, 2011 CONTINUING PPROPRIATION AUTHORITY
	-		350,000,000		350,000,000		-		-
	602,627,700		602,627,700		602,627,700		-		-
	886,200		886,200		886,200		-		-
	7,800,000		7,800,000		7,080,696		-		719,304
	-		31,518		31,518		-		-
	200,000		200,000		28,903		-		171,097
	-		200,000		200,000		-		-
	-		56,843		56,843		-		-
	(26,242)		659,858		659,858		-		-
	-		1,291,483		1,291,483		-		-
	11,242		11,503,942		11,503,942		-		-
	429,700		429,700		-		429,700		-
	(664,421,633)		1,473,764,667		1,468,679,925		5,084,742		-
	-		576,169,244		576,169,244		-		-
	(96,300)		1,646,600		1,646,600		-		-
	(4,547,611)		414,716,389		414,716,389		-		-
	-		983,900		588,697		395,203		-
	-		35,242,100		35,242,100		-		-
	-		386,257		(2,641)		-		388,898
	-		1,211,507		110,384		-		1,101,123
	-		283,101		-		-		283,101
	86,280,500		86,280,500		86,280,500		-		-
	(132,000)		5,923,600		5,923,600		-		-
	-		7,000,000		-		-		7,000,000
	-		4,670,109		3,484,168		-		1,185,941
	-		540,289		540,289		-		-
	(7,400)		539,700		539,700		-		-
	6,356,092		6,356,092		6,356,092		-		-
\$	37,178,348	\$	3,610,992,439	\$	3,592,765,013	\$	5,909,645	\$	12,317,780
\$	(68,000)	\$	2,024,100	\$	2,024,100	\$	-	\$	-
·	1,461,800		3,175,400		3,175,400		-		-
	-		65,000		65,000		-		-
\$	1,393,800	\$	5,264,500	\$	5,264,500	\$	-	\$	-
\$	55,900 (72,600)	\$	663,400	\$	652,528	\$	10,872	\$	-
\$	(12,000)	\$	663,400	\$	652,528	\$	10,872	\$	<u> </u>
Ψ	(10,700)	Ψ	000,400	Ψ	032,320	Ψ	10,072	Ψ	
\$	<u> </u>	\$	402,900	\$	360,747	\$ \$	42,153	\$ \$	
\$	<u> </u>	\$	402,900	\$	360,747	\$	42,153	\$	
\$	-	\$	121,780,634	\$	121,780,634	\$	-	\$	-
	-		2,332,437		2,332,437		-		-
	5,900,000		5,900,000		5,900,000		-		-
_	-	_	3,103,668	_	3,103,668		-		-
\$	5,900,000	\$	133,116,739	\$	133,116,739	\$	-	\$	-

	CO APPR	LY 1, 2010 NTINUING COPRIATION THORITY	A	GENERAL PPROPRIATIONS
COMMISSION FOR POSTSECONDARY EDUCATION				
PEA LEVERAGING EDUCATIONAL ASSISTANCE PARTNERSHIP	\$	-	\$	1,220,800
TOTAL AGENCY	\$	-	\$	1,220,800
PRESCOTT HISTORICAL SOCIETY OF ARIZONA				
PHA OPERATING LUMP SUM APPROPRIATION	\$	-	\$	692,000
PHA ADMINISTRATIVE ADJUSTMENTS		-		-
TOTAL AGENCY	\$	-	\$	692,000
ARIZONA STATE SHCOOLS FOR THE DEAF AND THE BLIND				
SDA TUCSON CAMPUS	\$		\$	11,134,800
SDA PHOENIX DAY SCHOOL FOR THE DEAF	Ψ	_	Ψ	2,768,700
SDA SCHOOL BUS REPLACEMENT		-		738,000
SDA REGIONAL COOPERATIVES		-		1,073,000
SDA ADMINISTRATION STATEWIDE		-		4,140,300
SDA PRESCHOOL AND OUTREACH PROGRAMS		-		1,413,600
SDA ADMINISTRATIVE ADJUSTMENTS		-		-
TOTAL AGENCY	\$	-	\$	21,268,400
SCHOOL FACILITIES BOARD				
SFA OPERATING LUMP SUM APPROPRIATION	\$	-	\$	1,428,500
SFA BUILDING RENEWAL GRANT		-		2,667,900
SFA NEW SCHOOL FACILITIES DEBT SERVICE	<u>e</u>	-	¢	63,520,100
TOTAL AGENCY	\$	-	\$	67,616,500
UNIVERSITY OF ARIZONA				
UAA LIVER RESEARCH INSTITUTE	\$	-	\$	574,401
UAA RESEARCH INFRASTRUCTURE FACILITIES		-		-
UAA AGRICULTURE		-		38,528,270
UAA ARIZONA COOPERATIVE EXTENSION		-		13,422,238
UAA SIERRA VISTA CAMPUS		-		3,935,899
UAA OPERATING LUMP SUM APPROPRIATION - HSC		-		47,010,207
UAA CLINICAL TEACHING SUPPORT		-		10,773,801
UAA TELEMEDICINE NETWORK		-		2,330,900
UAA PHOENIX MEDICAL CAMPUS		-		13,192,418
UAA CLINICAL RURAL ROTATION		-		452,467
UAA OPERATING LUMP SUM APPROPRIATION - MAIN		-		200,075,901
TOTAL AGENCY	\$	-	\$	330,296,503
TOTAL EDUCATION	\$	10,305,348	\$	4,512,340,244
PROTECTION AND CAFETY				
PROTECTION AND SAFETY	-			
STATE DEPARTMENT OF CORRECTIONS				
DCA OPERATING LUMP SUM APPROPRIATION	\$	-	\$	72,087,154
DCA OPERATING LUMP SUM APPROPRIATION		-		775,515,500
DCA PRIVATE PRISON PER DIEM		-		103,445,200
DCA PROVISIONAL BEDS		-		8,359,600
DCA NEW STATE PRISONS BEDS		<u> </u>		67,861,700
TOTAL AGENCY	\$	-	\$	1,027,269,154

API	IPPLEMENTAL PROPRIATIONS, MID-YEAR VERSIONS AND		NET				LAPSED PPROPRIATION		JUNE 30, 2011 CONTINUING PPROPRIATION
Α	DJUSTMENTS	A	PPROPRIATIONS		EXPENDITURES		AUTHORITY		AUTHORITY
\$	-	\$	1,220,800	\$	1,220,800	\$	-	\$	-
\$	-	\$	1,220,800	\$ \$	1,220,800	\$ \$	-	\$ \$	-
\$	(20,500)	\$	671,500	\$	618,343	\$	53,157	\$	_
Ŷ	71,344	Ψ	71,344	Ŷ	71,344	Ψ	-	Ψ	-
\$	50,844	\$	742,844	\$	689,687	\$	53,157	\$	-
<u> </u>	<u>, </u>		ź	-	· · · · ·			<u> </u>	
¢	697 607	¢	11 922 207	¢	11 444 076	¢	270 222	¢	
\$	687,507	\$	11,822,307	\$	11,444,076	\$	378,232	\$	-
	64,659		2,833,359		2,319,479		513,881		-
	(22.967)		738,000		293,473		444,527		-
	(23,867) (14,761)		1,049,133 4,125,539		848,693 4,063,918		200,440 61,621		-
	40,562		1,454,162		1,405,597		48,565		-
	1,135,848		1,135,848		1,135,848		48,505		-
\$	1,889,948	\$	23,158,348	\$	21,511,083	\$	1,647,265	\$	-
÷	-,,	<u>+</u>		•		+	.,,	<u>+</u>	
¢	(40, 200)	¢	1 288 200	¢	1 200 080	\$	79 011	¢	
\$	(40,300)	\$	1,388,200	\$	1,309,989	Φ	78,211	\$	-
	-		2,667,900		2,667,900		-		-
\$	(40,300)	\$	63,520,100 67,576,200	\$	63,520,100 67,497,989	\$	78,211	\$	
<u> </u>	(+0,000)	Ψ	01,010,200	<u> </u>	01,401,000	<u> </u>	10,211	<u> </u>	
\$	_	\$	574,401	\$	574,401	\$	_	\$	
Ψ	14,253,000	Ψ	14,253,000	Ψ	14,253,000	Ψ	_	Ψ	_
	-		38,528,270		38,528,270		-		-
	-		13,422,238		13,422,238		-		-
	11,900		3,947,799		3,947,799		-		-
	166,000		47,176,207		47,176,207		-		-
	-		10,773,801		10,773,801		-		-
	-		2,330,900		2,330,900		-		-
	(166,000)		13,026,418		13,026,418		-		-
	-		452,467		452,467		-		-
	(11,900)		200,064,001		200,064,001		-		-
\$	14,253,000	\$	344,549,503	\$	344,549,503	\$	-	\$	-
\$	78,544,419	\$	4,601,190,010	\$	4,580,992,088	\$	7,880,141	\$	12,317,780
\$	-	\$	72,087,154	\$	72,087,154	\$	-	\$	-
	(79,087,354)		696,428,146		674,227,644		22,200,503		-
	(9,139,400)		94,305,800		89,345,390		4,960,411		-
	-		8,359,600		8,359,600		-		-
	(2,405,000)		65,456,700		55,381,796		10,074,904		-
\$	(90,631,754)	\$	936,637,400	\$	899,401,582	\$	37,235,818	\$	-

	JULY 1, 201 CONTINUIN APPROPRIAT AUTHORIT	IG TON	GENERAL APPROPRIATIONS
DEPARTMENT OF JUVENILE CORRECTIONS			
DJA OPERATING LUMP SUM APPROPRIATION	\$	- \$	58,331,200
DJA ADMINISTRATIVE ADJUSTMENTS		-	-
TOTAL AGENCY	\$	- \$	55,331,200
LAW ENFORCEMENT MERIT SYSTEM			
	¢	¢	71.000
TOTAL AGENCY	\$ \$	<u> </u>	5 71,900 5 71,900
	<u>+</u>		, 11,000
DEPARTMENT OF EMERGENCY AND MILITARY AFFAIRS			
MAA MILITARY AFFAIRS	\$	- \$	1,512,500
MAA SERVICE CONTRACTS FY10-11		-	1,215,000
MAA NUCLEAR EMERGENCY MGMT FD-MARICOPA-TRANSFER		-	-
MAA SCHULTZ FIRE POST-FIRE FLOOD FY10-11		-	-
MAA HOPI TRIBE FLOODING FY10-11		-	-
MAA MONSOON 2010 FLOODING FY10-11		-	-
MAA COCONINO COUNTY TWISTER FY10-11		-	-
MAA FEBRUARY 2005 WINTER STORMS FY10-11		-	-
MAA JANUARY 2008 SEVERE PRECIPITATION FY07-08	57	7,736	-
MAA WALLOW FIRE EMERGENCY		-	-
		-	1,611,000
		-	763,700
	47	-	1,594,600
MAA SEDONA FLASH FLOOD FY09-10	179	9,433	-
MAA JANUARY 2010 WINTER STORM	00	-	-
MAA JANUARY 2010 WINTER STORM FY09-10		2,144	-
MAA LA PAZ/MARICOPA COUNTIES STORM FY03-04 MAA LA PAZ/MARICOPA COUNTIES STORM FY01-02		9,240	-
MAA LA PAZ/MARICOPA COUNTIES STORM FY01-02 MAA NAVAJO GILA COCONINO RODEO FIRE FY02-03		0,250 7,064	-
MAA ASPEN FIRE EMERGENCY FY03-04		1,472	-
MAA NORTHERN ARIZONA WINTER STORM FY10-11	55	-	_
MAA NORTHERN ARIZONA WINTER STORM EMERGENCY	Q.	7,397	-
MAA FEBRUARY 2005 WINTER STORMS FY07-08		4,968	-
MAA OPERATION GOOD NEIGHBOR FY05-06		2,585	-
MAA SUMMER 2006 MONSOONS & FLOODING FY07-08		3,534	-
MAA SUMMER 2006 MONSOONS & FLOODING FY06-07		6,523	-
MAA JANUARY 2008 SEVERE PRECIPITATION FY08-09		1,600	-
MAA EUZ701 SEARCH & RESCUE		3,286	-
MAA EUZ701 SEARCH FY08-09		429	-
MAA DECEMBER 2010 FLOODING FY10-11		-	-
MAA HORSESHOE TWO FIRE AND MONUMENT FIRE EMERGENCY		-	-
MAA HAZARD MATERIALS CONTINGENCY FY07-08	49	9,182	-
MAA HAZARD MATERIALS CONTINGENCY FY03-04	:	3,699	-
MAA NUCLEAR EMERGENCY MANAGEMENT FUND-TRANSFER		-	-
MAA NUCLEAR EMERGENCY MGMT FD-BUCKEYE TRANSFER		-	-
MAA MILITARY AFFAIRS COMMISSION FY10-11	-	<u> </u>	-
TOTAL AGENCY	\$ 3,390),542 \$	6,696,800
BOARD OF EXECUTIVE CLEMENCY			
PPA OPERATING LUMP SUM APPROPRIATION	\$	- \$	880,200
TOTAL AGENCY	\$	- \$	

API RE	JPPLEMENTAL PROPRIATIONS, MID-YEAR VERSIONS AND		NET				LAPSED PROPRIATION	C API	JNE 30, 2011 ONTINUING PROPRIATION
Α	DJUSTMENTS	AP	PROPRIATIONS	E	XPENDITURES		AUTHORITY	/	AUTHORITY
\$	(5,076,200) 666,784	\$	53,255,000 666,784	\$	51,167,560 666,784	\$	2,087,440	\$	-
\$	(4,409,416)	\$	53,921,784	\$	51,834,344	\$	2,087,440	\$	-
\$	(2,800)	\$	69,100	\$ \$	68,064	\$ \$	1,036	\$	-
\$	(2,800)	\$	69,100	\$	68,064	\$	1,036	\$	-
\$	(33,085)	\$	1,479,415	\$	1,464,545	\$	14,870	\$	
φ	(33,065)	Φ		Φ		φ	14,070	φ	-
	-		1,215,000		1,215,000		-		-
	418,829		418,829		418,829		-		
	1,500,000		1,500,000		942,469		-		557,531
	100,000		100,000		29,965		-		70,035
	200,000		200,000		103,800		-		96,200
	200,000		200,000		59,845		-		140,155
	65,000		65,000		64,828		-		172
	-		57,736		(21,365)		79,101		-
	200,000		200,000		26,827		-		173,173
	(28,677)		1,582,323		1,581,910		413		-
	(13,478)		750,222		747,909		2,313		-
	(31,860)		1,562,740		1,562,740		-		-
	-		179,433		145,908		-		33,525
	10,000		10,000		-		-		10,000
	-		902,144		807,354		-		94,790
	-		9,240		-		-		9,240
	-		70,250		5		-		70,245
	-		327,064		(57,523)		384,587		-
	-		531,472		(8,534)		540,006		-
	425,000		425,000		282,563		-		142,437
	-		97,397		97,286		-		111
	-		354,968		354,937		-		31
	-		152,585		(450)		-		153,035
	-		593,534		501,693		-		91,841
	-		6,523		6,523		-		-
	-		11,600		-		11,600		-
	-		43,286		43,047		-		238
	-		429		429		-		-
	100,000		100,000		21,269		-		78,731
	100,000		100,000		591		-		99,409
	-		49,182		777		-		48,405
	-		3,699		112		-		3,587
	440,805		440,805		440,805		-		-
	69,909		69,909		69,909		-		-
	90,000		90,000		47,471		-		42,529
\$	3,812,443	\$	13,899,784	\$	10,951,473	\$	1,032,891	\$	1,915,420
\$	(16,600)	\$ \$	863,600	\$ \$	854,124	\$ \$	9,476	\$ \$	-
\$	(16,600)	\$	863,600	\$	854,124	\$	9,476	\$	-

	CC APP	ILY 1, 2010 DIVINUING ROPRIATION JTHORITY	A	GENERAL PPROPRIATIONS
DEPARTMENT OF PUBLIC SAFETYPSAOPERATING LUMP SUM APPROPRIATIONPSAGIITEMPSAGIITEM-GANG INTELLIGENCE TEAM ENFORCEMENT FY10-11PSAGIITEM-GANG INTELLIGENCE TEAM ENFORCEMENT FY09-10PSAMOTOR VEHICLE FUEL	\$	- - 2,332,282 -	\$	18,487,600 18,794,000 2,603,400 - 3,704,200
TOTAL AGENCY TOTAL PROTECTION AND SAFETY	\$\$	2,332,282 5,722,824	\$ \$	43,589,200 1,136,838,454
TRANSPORTATION			<u> </u>	, , , .
DEPARTMENT OF TRANSPORTATION DTA OPERATING LUMP SUM APPROPRIATION TOTAL AGENCY	\$ \$	<u> </u>	\$ \$	53,700 53,700
TOTAL TRANSPORTATION	\$	-	\$	53,700
NATURAL RESOURCES				
 ARIZONA STATE FORESTRY DIVISION FOA OPERATING LUMP SUM APPROPRIATION FOA INMATE FIRE CREWS FOA ENVIRONMENTAL COUNTY GRANTS FOA GENERAL FUND TRSF TO FIRE SUPPRESSION TOTAL AGENCY 	\$ \$	- - - -	\$ \$	2,196,100 741,900 75,000 - 3,013,000
ARIZONA GEOLOGICAL SURVEY GSA OPERATING LUMP SUM APPROPRIATION TOTAL AGENCY	\$ \$	<u>-</u>	\$ \$	801,400 801,400
STATE LAND DEPARTMENTLDAOPERATING LUMP SUM APPROPRIATIONLDACAP USER FEESLDANATURAL RESOURCE CONSERVATION DISTRICTSTOTAL AGENCY	\$ \$	- - - -	\$ \$	2,943,500 385,000 390,000 3,718,500
DEPARTMENT OF MINES AND MINERAL RESOURCES MNA OPERATING LUMP SUM APPROPRIATION TOTAL AGENCY	\$ \$	- -	\$ \$	828,500 828,500
ARIZONA NAVIGABLE STREAMS ADJUDICATION COMMISSION NSA OPERATING LUMP SUM APPROPRIATION NSA ADMINISTRATIVE ADJUSTMENTS TOTAL AGENCY	\$ \$	- - -	\$ \$	136,300 - 136,300
ARIZONA STATE PARKS BOARD PRA LAND CONSERVATION FUND-GENERAL FUND TOTAL AGENCY	\$ \$	- -	\$ \$	<u> </u>

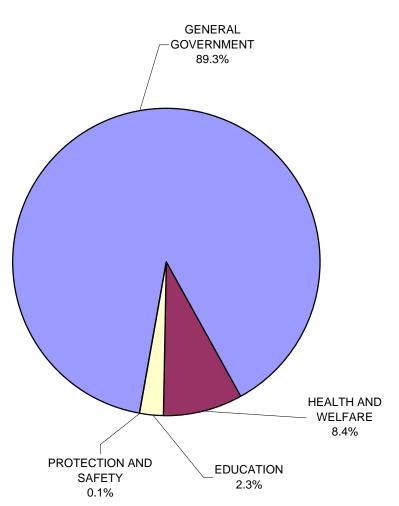
AF RE	UPPLEMENTAL PPROPRIATIONS, MID-YEAR EVERSIONS AND ADJUSTMENTS	A	NET PPROPRIATIONS		EXPENDITURES		LAPSED PROPRIATION AUTHORITY	(AP	UNE 30, 2011 CONTINUING PROPRIATION AUTHORITY
\$	(159,600)	\$	18,328,000	\$	18,328,000	\$	-	\$	-
	(420,900)		18,373,100		17,482,992		890,108		-
	-		2,603,400		876,548		-		1,726,852
	-		2,332,282		2,332,267		-		15
¢	- (580,500)	¢	3,704,200	¢	3,677,594	¢	26,606 916,713	\$	1,726,867
\$	(580,500)	\$	45,340,982	\$	42,697,402	\$	916,713	\$	1,720,807
\$	(91,828,626)	\$	1,050,732,651	\$	1,005,806,989	\$	41,283,374	\$	3,642,287
\$	(2,400)	\$	51,300	\$	44,475	\$	6,825	\$	-
\$	(2,400)	\$	51,300	\$	44,475	\$ \$	6,825	\$	-
\$	(2,400)	\$	51,300	\$	44,475	<u>\$</u>	6,825	<u>\$</u>	<u> </u>
\$	(84,000)	\$	2,112,100	\$	2,036,913	\$	75,187	\$	-
	32,100		774,000		558,487		215,513		-
	-		75,000		75,000		-		-
	3,000,000		3,000,000		3,000,000		-		-
\$	2,948,100	\$	5,961,100	\$	5,670,400	\$	290,700	\$	-
\$	(8,800)	\$	792,600	\$	788,962	\$	3,638	\$	-
\$	(8,800)	\$	792,600	\$ \$	788,962	\$ \$	3,638	\$ \$	-
\$	(517,700)	\$	2,425,800	\$	2,422,776	\$	3,024	\$	
Ψ	96,200	Ψ	481,200	Ψ	481,140	Ψ	60	Ψ	-
			390,000		390,000		-		-
\$	(421,500)	\$	3,297,000	\$	3,293,916	\$	3,084	\$	-
¢	(14,200)	\$	814,300	¢	814,300	\$	_	\$	_
\$ \$	(14,200)	\$	814,300	\$ \$	814,300	\$	-	\$ \$	-
\$	(3,100)	\$	133,200	\$	104,813	\$	28,387	\$	
Ψ	(3,100) 22,503	Ψ	22,503	Ψ	22,503	Ψ	- 20,007	Ψ	-
\$	19,403	\$	155,703	\$	127,316	\$	28,387	\$	<u> </u>
\$	20,000,000	\$	20,000,000	\$	20,000,000	\$	-	\$	-
\$	20,000,000	\$ \$	20,000,000	\$ \$	20,000,000	\$ \$	-	\$	-

	CO APPR	LY 1, 2010 NTINUING OPRIATION THORITY	AF	GENERAL PROPRIATIONS
DEPARTMENT OF WATER RESOURCES				
WCA OPERATING LUMP SUM APPROPRIATION	\$	-	\$	2,259,100
WCA RURAL WATER STUDIES		-		1,173,700
WCA ASSURED AND ADEQUATE WATER SUPPLY ADMIN		-		1,562,100
WCA AUTOMATED GROUNDWATER MONITORING		-		422,300
WCA ADJUDICATION SUPPORT		-		1,256,200
WCA CONSERVATION AND DROUGHT PROGRAM		-		409,900
WCA ADMINISTRATIVE ADJUSTMENTS		-		-
TOTAL AGENCY	\$	-	\$	7,083,300
TOTAL NATURAL RESOURCES	\$	-	\$	15,581,000
TOTAL GENERAL FUND	\$	35,472,740	\$	8,639,568,859

APP REV	PPLEMENTAL ROPRIATIONS, MID-YEAR YERSIONS AND DJUSTMENTS	A	NET PPROPRIATIONS	 EXPENDITURES	LAPSED PROPRIATION AUTHORITY	 JUNE 30, 2011 CONTINUING APPROPRIATION AUTHORITY
\$	(48,600)	\$	2,210,500	\$ 2,198,785	\$ 11,715	\$ -
	-		1,173,700	886,945	286,755	-
	-		1,562,100	1,561,218	882	-
	-		422,300	416,060	6,240	-
	-		1,256,200	1,251,850	4,350	-
	-		409,900	404,654	5,246	-
	1,758		1,758	 1,758	 -	 -
\$	(46,842)	\$	7,036,458	\$ 6,721,269	\$ 315,189	\$ -
\$	22,476,161	\$	38,057,161	\$ 37,416,164	\$ 640,997	\$
\$	(90,558,597)	\$	8,584,483,001	\$ 8,459,956,107	\$ 88,760,097	\$ 35,766,792

THIS PAGE INTENTIONALLY

LEFT BLANK



FY11 TOTAL CAPITAL OUTLAY EXPENDITURES: \$18,953,054*

\$ 16,918,046
\$ 1,587,134
\$ 430,800
\$ 17,074
\$ 18,953,054

* Does not include the General Fund portion of Capital Outlay. General Fund portion of Capital Outlay is included in General Fund Chart.

GENERAL GOVERNMENT	C AP	ULY 1, 2010 CONTINUING PROPRIATION AUTHORITY	TINUING OPRIATION GENERAL			CAPITAL OUTLAY APPROPRIATIONS		
DEPARTMENT OF ADMINISTRATION ADA 1000 BUILDING RENEWAL FY10-11 ADA 1000 PRISON CELL LOCKS/DOOR REPLACEMENT GF ADA 1000 DJC HVAC AND ELECTRICAL RENOVATIONS TOTAL GENERAL FUND	\$	- 88,022 187,877 275,898	\$	- - -	\$	4,000,000		
 ADA 1600 OPERATING LUMP SUM APPROPRIATION ADA 1600 UTILITIES ADA 1600 RELOCATION FY09-10 ADA 1600 RELOCATION FY02-03 ADA 1600 RELOCATION FY01-02 ADA 1600 RELOCATION FY00-01 ADA 1600 RELOCATION FY99-00 ADA 1600 BUILDING RENEWAL FY07-08 ADA 1600 BUILDING RENEWAL FY09-10 ADA 1600 BUILDING RENEWAL FY10-11 ADA 1600 PLTO 1 BACKFILL SPACE RENOVATIONS ADA 1600 CAPITAL MALL FIRE SYSTEM REPLACE FY08-09 	\$	6,413 58,149 59,026 60,000 46,526 7,076 721,445 - 348,161 446,889	\$	10,061,900 7,349,900 - - - - - - - - - - - - - - - - - -	\$	- - - - - - - - - - - - - - - - - - -		
TOTAL CAPITAL OUTLAY STABILIZATION FUND AFA 1000 OPERATING LUMP SUM APPROPRIATION TOTAL GENERAL FUND	\$ \$ \$	1,753,684	\$ \$	17,411,800 196,600 196,600	\$ \$ \$	1,000,000 - -		
LCA 1000 STATE ARCHIVES AND HISTORY BLDG FY07-08 LCA 1000 STATE ARCHIVES AND HISTORY BUILDING TOTAL GENERAL FUND	\$ \$	794,529 406,856 1,201,385	\$ \$	- - -	\$ \$	- - -		
 SPA 1600 ADOA BUILDING RENEWAL FUND FY09-10 SPA 1600 CRTS CHILLER AND THERMAL FY07-08 TOTAL CAPITAL OUTLAY STABILIZATION FUND 	\$ \$	1,321 6,235 7,556	\$ \$	- - -	\$ \$	- - -		
TOTAL GENERAL FUND	\$	1,477,283	\$	196,600	\$	4,000,000		
TOTAL CAPITAL OUTLAY STABILIZATION FUND	\$	1,761,241	\$	17,411,800	\$	1,000,000		
TOTAL GENERAL GOVERNMENT	\$	3,238,524	\$	17,608,400	\$	5,000,000		
HEALTH AND WELFARE								
DEA 1000 STATEWIDE BUILDING RENEWAL FY10-11 DEA 1000 NAVAJO MULTIPURPOSE FACILITY FY06-07 TOTAL GENERAL FUND	\$ \$	- 13,297 13,297	\$ \$	- - -	\$ \$	- - -		
HSA 1600 OPERATING LUMP SUM APPROPRIATION TOTAL CAPITAL OUTLAY STABILIZATION FUND	\$ \$	<u>-</u>	\$ \$	1,578,000 1,578,000	\$ \$	<u>-</u>		
VSA 1000 TUCSON VETERAN HOME FY09-10 TOTAL GENERAL FUND	\$ \$	7,808,118 7,808,118	\$ \$		\$ \$			

SUPPLEMENTAL APPROPRIATIONS, MID-YEAR REVERSIONS AND ADJUSTMENTS		AP	NET PROPRIATIONS	E	PENDITURES		LAPSED PROPRIATION AUTHORITY	JUNE 30, 2011 CONTINUING APPROPRIATION AUTHORITY		
\$	(27,000) -	\$	3,973,000 88,022	\$	2,411,222 -	\$	-	\$	1,561,778 88,022	
\$	(27,000)	\$	187,877 4,248,898	\$	2,411,222	\$	-	\$	187,877 1,837,676	
\$	34,000 - -	\$	10,095,900 7,349,900 6,413	\$	9,252,431 6,700,496 6,413	\$	843,469 649,404 -	\$	- -	
	-		58,149		-		-		58,149	
	-		59,026		-		-		59,026	
	-		60,000		-		-		60,000	
	-		46,526 7,076		-		-		46,526 7,076	
	-		721,445		271,720		-		449,725	
	-		1,000,000		372,031		-		627,969	
	-		348,161		-		348,161		-	
<u>^</u>	-	<u>^</u>	446,889	<u>_</u>	308,720	<u>^</u>	-	<u>*</u>	138,170	
\$	34,000	\$	20,199,484	\$	16,911,811	\$	1,841,034	\$	1,446,639	
\$	(2,800)	\$	193,800	\$	192,014	\$	1,786	\$	<u>-</u>	
\$	(2,800)	<u>\$</u> \$	193,800	<u>\$</u> \$	192,014	<u>\$</u> \$	1,786	<u>\$</u> \$	-	
\$	-	\$	794,529	\$	66,890	\$	-	\$	727,639	
<u> </u>	-	<u> </u>	406,856	<u></u>	-	<u> </u>	-	_	406,856	
\$	-	\$	1,201,385	\$	66,890	\$	-	\$	1,134,494	
\$	-	\$	1,321	\$	-	\$	-	\$	1,321	
\$	-	\$	6,235	¢	6,235	\$	-	\$	- 1.001	
Φ	-	Þ	7,556	\$	6,235	Þ	-	\$	1,321	
\$	(29,800)	\$	5,644,083	\$	2,670,127	\$	1,786	\$	2,972,170	
\$	34,000	\$	20,207,041	\$	16,918,046	\$	1,841,034	\$	1,447,960	
\$	4,200	\$	25,851,124	\$	19,588,173	\$	1,842,819	\$	4,420,131	
\$	27,000	\$	27,000	\$	-	\$	-	\$	27,000	
\$	27,000	\$	13,297 40,297	\$	9,688 9,688	\$		\$	3,609 30,609	
¥	21,000	Ψ	-10,201	Ψ	0,000	¥		Ψ		
\$	9,500	\$	1,587,500	\$	1,587,134	\$	366	\$	-	
\$ \$	9,500	\$ \$	1,587,500	\$ \$	1,587,134	\$ \$	366	\$ \$	-	
\$ \$	-	<u>\$</u> \$	7,808,118	<u>\$</u>	6,391,506	<u>\$</u> \$	-	\$	1,416,612	
\$	-	\$	7,808,118	\$	6,391,506	\$	-	\$	1,416,612	

	JULY 1, 2010 CONTINUING APPROPRIATION AUTHORITY	GENERAL APPROPRIATIONS	CAPITAL OUTLAY APPROPRIATIONS
TOTAL GENERAL FUND	\$ 7,821,415	<u>\$</u>	\$
TOTAL CAPITAL OUTLAY STABILIZATION FUND	\$	\$ 1,578,000	\$
TOTAL HEALTH AND WELFARE	\$ 7,821,415	\$ 1,578,000	<u>\$</u>
EDUCATION			
HIA 1600 PAPAGO PARK MUSEUM TOTAL CAPITAL OUTLAY STABILIZATION FUND	\$ \$	\$ 194,200 \$ 194,200	\$ \$
TOTAL CAPITAL OUTLAY STABILIZATION FUND	\$	\$ 194,200	\$
TOTAL EDUCATION	<u>\$</u>	\$ 194,200	<u>\$</u>
PROTECTION AND SAFETY			
MAA 1600 ROOSEVELT COOLING TOWER FY05-06 TOTAL CAPITAL OUTLAY STABILIZATION FUND	\$ 50,000 \$ 50,000	\$ \$	<u>\$</u> - \$-
PSA 1000 BUILDING RENEWAL - PROJ 917051 FY06-07 PSA 1000 MICROWAVE COMMUNICATION FY06-07 TOTAL GENERAL FUND	\$ 4,569 638,841 \$ 643,410	\$ - - \$ -	\$
PSA 1600 DPS HEADQUARTERS FIRE ALARM FY07-08 TOTAL CAPITAL OUTLAY STABILIZATION FUND	\$ 18,503 \$ 18,503	\$ \$	<u>\$</u> - <u>\$</u> -
TOTAL GENERAL FUND	\$ 643,410	<u>\$</u>	\$
TOTAL CAPITAL OUTLAY STABILIZATION FUND	\$ 68,503	<u>\$</u>	\$
TOTAL PROTECTION AND SAFETY	\$ 711,913	<u>\$</u>	<u>\$</u>
TOTAL GENERAL FUND	\$ 9,942,108	\$ 196,600	\$ 4,000,000
TOTAL CAPITAL OUTLAY STABILIZATION FUND	\$ 1,829,743	\$ 19,184,000	\$ 1,000,000
TOTAL CAPITAL OUTLAY	\$ 11,771,851	\$ 19,380,600	\$ 5,000,000

APPF I REVI	PPLEMENTAL ROPRIATIONS, MID-YEAR ERSIONS AND JUSTMENTS	AP	NET PROPRIATIONS	E	XPENDITURES		LAPSED PROPRIATION AUTHORITY	C AP	UNE 30, 2011 CONTINUING PROPRIATION AUTHORITY
\$	27,000	\$	7,848,415	\$	6,401,194	\$	-	\$	1,447,220
\$	9,500	\$	1,587,500	\$	1,587,134	\$	366	\$	-
\$	36,500	\$	9,435,915	\$	7,988,328	\$	366	\$	1,447,220
\$ \$	236,600	<u>\$</u> \$	430,800	\$ \$	430,800	\$	<u> </u>	<u>\$</u> \$	
<u>\$</u> \$	236,600	<u>\$</u> \$	430,800	ب \$	430,800	\$		<u>پ</u> \$	
\$	236,600	\$	430,800	\$	430,800	\$	-	\$	-
\$ \$	<u>-</u> -	\$ \$	50,000 50,000	\$ \$	<u>-</u>	\$ \$	<u>-</u>	\$ \$	50,000 50,000
\$	-	\$	4,569 638,841	\$	4,528 65,365	\$	41 -	\$	573,476
\$	-	\$	643,410	\$	69,893	\$	41	\$	573,476
\$ \$	-	\$ \$	18,503 18,503	\$ \$	17,074 17,074	\$ \$	-	\$ \$	1,428 1,428
\$	-	\$	643,410	\$	69,893	\$	41	\$	573,476
\$		\$	68,503	\$	17,074	\$		\$	51,428
\$	-	\$	711,912	\$	86,967	\$	41	\$	624,904
\$	(2,800)	\$	14,135,907	\$	9,141,214	\$	1,826	\$	4,992,867
\$	280,100	\$	22,293,843	\$	18,953,054	\$	1,841,400	\$	1,499,389
\$	277,300	\$	36,429,751	\$	28,094,269	\$	1,843,226	\$	6,492,256

THIS PAGE INTENTIONALLY

LEFT BLANK

HEALTH AND WELFARE 37.8% EDUCATION 0.5% NATURAL **RESOURCES**-2.8% TRANSPORTATION INSPECTION AND 34.3% REGULATION 5.6% GENERAL GOVERNMENT-5.6% PROTECTION AND SAFETY 13.3%

FY11 TOTAL SPECIAL REVENUE EXPENDITURES: \$1,830,667,428

HEALTH AND WELFARE	\$ 692,867,008
TRANSPORTATION	\$ 628,102,539
PROTECTION AND SAFETY	\$ 243,395,943
GENERAL GOVERNMENT	\$ 103,416,640
INSPECTION AND REGULATION	\$ 102,612,717
NATURAL RESOURCES	\$ 51,700,508
EDUCATION	\$ 8,572,073
TOTAL EXPENDITURES	\$ 1,830,667,428

	C(APP	JLY 1, 2010 DNTINUING ROPRIATION UTHORITY		GENERAL PROPRIATIONS		L OUTLAY PRIATIONS
GENERAL GOVERNMENT						
DEPARTMENT OF ADMINISTRATION						
ADA 2088 OPERATING LUMP SUM APPROPRIATION ADA 2088 YUMA PRISON WATER UPGRADE CF FY06-07 ADA 2088 CASH TRANSFER TO GENERAL FUND	\$	- 13,912 -	\$	568,900 -	\$	-
TOTAL CORRECTIONS FUND	\$	13,912	\$	568,900	\$	-
ADA 2171 GOVERNMENT BUILDING DEFIBRILL FY02-03 TOTAL EMERGENCY MEDICAL SVCS OPERATING FD	\$ \$	293 293	\$ \$	<u> </u>	\$ \$	-
ADA 2226 OPERATING LUMP SUM APPROPRIATION ADA 2226 CASH TRANSFER TO GENERAL FUND	\$	-	\$	714,100	\$	-
TOTAL AIR QUALITY FUND	\$	-	\$	714,100	\$	-
ATTORNEY GENERAL						
AGA 2014 OPERATING LUMP SUM APPROPRIATION AGA 2014 ADMINISTRATIVE ADJUSTMENTS	\$	-	\$	3,513,700 -	\$	-
AGA 2014 CASH TRANSFER TO GENERAL FUND TOTAL CONSUMER PROTECTION FRAUD REVOLVING FI) \$	-	\$	- 3,513,700	\$	-
AGA 2016 OPERATING LUMP SUM APPROPRIATION AGA 2016 ADMINISTRATIVE ADJUSTMENTS	\$	-	\$	242,800	\$	-
AGA 2016 CASH TRANSFER TO GENERAL FUND TOTAL ANTITRUST ENFORCEMENT REVOLVING FUND	\$		\$	- 242,800	\$	-
AGA 2068 CASH TRANSFER TO GENERAL FUND TOTAL ATTORNEY GENERAL CJEF DISTRIBUTION	\$ \$	-	\$ \$	-	\$ \$	-
AGA 2132 OPERATING LUMP SUM APPROPRIATION TOTAL ATTORNEY GENERAL COLLECTION ENFORCEMENT	\$ \$	-	\$ \$	3,313,400 3,313,400	\$ \$	-
AGA 3215 VICTIMS RIGHTS AGA 3215 VICTIMS RIGHTS/NON REVERT-HB2427 FY00-01	\$	- 33,726	\$	3,248,200	\$	-
AGA 3215 CASH TRANSFER TO GENERAL FUND TOTAL VICTIMS RIGHTS FUND	\$	- 33,726	\$	- 3,248,200	\$	-
AGA 4240 OPERATING LUMP SUM APPROPRIATION TOTAL LEGAL SERVICES COST ALLOCATION FUND	\$ \$	<u> </u>	\$ \$	5,651,600	<u>\$</u> \$	<u> </u>
DEPARTMENT OF COMMERCE EPA 2122 OPERATING LUMP SUM APPROPRIATION EPA 2122 CEDC COMMISSION EPA 2122 CASH TRANSFER TO CEMERAL FUND	\$	-	\$	70,200 197,900	\$	-
EPA 2122 CASH TRANSFER TO GENERAL FUND TOTAL STATE LOTTERY FUND	\$	-	\$	- 268,100	\$	-
 EPA 2245 OPERATING LUMP SUM APPROPRIATION EPA 2245 MINORITY & WOMEN OWNED BUSINESS EPA 2245 SMALL BUSINESS ADVOCATE EPA 2245 NATIONAL LAW CENTER/FREE TRADE EPA 2245 INTERNATIONAL TRADE OFFICES 	\$		\$	1,382,500 129,600 127,000 200,000 966,800	\$	- - -

API RE	SUPPLEMENTAL PPROPRIATIONS, MID-YEAR EVERSIONS AND NET ADJUSTMENTS APPROPRIATION		IONS, R 5 AND NET				LAPSED PROPRIATION AUTHORITY	JUNE 30, 2011 CONTINUING APPROPRIATION AUTHORITY	
\$	5,300	\$	574,200	\$	453,574	\$	120,626	\$	-
	-		13,912		-		-		13,912
\$	167,500 172,800	\$	167,500 755,612	\$	167,500 621,074	\$	- 120,626	\$	- 13,912
Ψ	172,000	Ψ	700,012	Ψ	021,014	Ψ	120,020	Ψ	10,012
\$	-	\$	293	\$	-	\$	293	\$	-
\$	-	\$ \$	293	\$ \$	-	\$ \$	293	\$ \$	-
\$	-	\$	714,100	\$	598,194	\$	115,906	\$	-
¢	136,000	¢	136,000	¢	136,000 734,194	¢	-	¢	-
\$	136,000	\$	850,100	\$	734,194	\$	115,906	\$	-
\$	18,300	\$	3,532,000	\$	2,096,822	\$	1,435,178	\$	-
	4,431		4,431		4,431		-		-
	4,294,300		4,294,300		4,294,300		-		-
\$	4,317,031	\$	7,830,731	\$	6,395,552	\$	1,435,178	\$	-
\$	3,700	\$	246,500	\$	151,008	\$	95,492	\$	-
	343		343		343		-		-
\$	253,300 257,343	\$	253,300 500,143	\$	- 151,351	\$	253,300 348,792	\$	
Ψ	201,040	Ψ	000,140	Ψ	101,001	Ψ	040,702	Ψ	
\$	334,500	\$	334,500	\$	334,500	\$	-	\$	-
\$	334,500	\$	334,500	\$	334,500	\$ \$	-	\$ \$	-
\$	40,500	<u>\$</u> \$	3,353,900	\$	3,342,747	\$	11,153	\$	-
\$	40,500	\$	3,353,900	\$	3,342,747	\$	11,153	\$	-
\$	4,900	\$	3,253,100	\$	3,164,630	\$	88,470	\$	_
φ	4,900	φ	33,726	φ	33,726	φ		φ	-
	177,300		177,300		171,700		5,600		-
\$	182,200	\$	3,464,126	\$	3,370,056	\$	94,070	\$	-
\$ \$	43,200	\$ \$	5,694,800	\$ \$	5,694,621	\$ \$	179	\$ \$	-
\$	43,200	\$	5,694,800	\$	5,694,621	\$	179	\$	-
\$		\$	70,200	\$	2,297	\$	67,903	\$	
φ	- 1,800	φ	199,700	φ	180,934	φ	18,766	φ	-
	19,500		19,500		19,500		-		-
\$	21,300	\$	289,400	\$	202,730	\$	86,670	\$	-
\$	7,400	\$	1,389,900	\$	1,225,237	\$	164,663	\$	-
	200		129,800		90,342		39,458		-
	200		127,200		121,294		5,906		-
	-		200,000		150,018		49,982		-
	-		966,800		901,056		65,744		-

	JULY 1, 2010 CONTINUING APPROPRIATION AUTHORITY	GENERAL APPROPRIATIONS	CAPITAL OUTLAY APPROPRIATIONS
EPA 2245 ARIZONA SONORA TRADE OFFICE	-	25,000	-
EPA 2245 ADVERTISING AND PROMOTION	-	659,200	-
EPA 2245 ECONOMIC DEVELOPMENT MATCHING FUNDS	-	104,000	-
EPA 2245 REDI MATCHING GRANTS	-	45,000	-
EPA 2245 MAIN STREET	-	130,000	-
EPA 2245 ADMINISTRATIVE ADJUSTMENTS	-	-	-
EPA 2245 CASH TRANSFER TO GENERAL FUND	-	-	- ¢
TOTAL COMMERCE ECONOMIC DEVELOPMENT	\$-	\$ 3,769,100	\$
EPA 3171 OIL OVERCHARGE ADMINISTRATION	\$ -	\$ 185,700	\$ -
TOTAL OIL OVERCHARGE FUND	<u>+</u> \$ -	\$ 185,700	<u>+</u> \$ -
	·	+	·
GOVERNOR'S OFFICE OF HIGHWAY SAFETY			
GHA 2479 CASH TRANSFER TO GENERAL FUND	\$-	<u>\$</u> - \$-	\$ -
TOTAL MOTORCYCLE SAFETY EDUCATION FUND	\$-	\$-	\$-
ARIZONA DEPARTMENT OF HOUSING HDA 2235 OPERATING LUMP SUM APPROPRIATION	¢	¢ 040.600	¢
HDA 2235 OPERATING LOMP SOM APPROPRIATION HDA 2235 ADMINISTRATIVE ADJUSTMENTS	\$-	\$ 949,600	\$-
HDA 2235 ADMINISTRATIVE ADJOSTMENTS HDA 2235 CASH TRANSFER TO GENERAL FUND	-	-	-
TOTAL HOUSING TRUST FUND	\$ -	\$ 949,600	\$ -
	+	+,	+
ARIZONA PARENTS COMMISSION ON DRUG			
EDUCATION AND PREVENTION			
PCA 2277 CASH TRANSFER TO GENERAL FUND	\$-	\$-	\$ -
TOTAL DRUG TREATMENT AND EDUCATION FUND	\$	\$	\$
ARIZONA CAPITAL POSTCONVICTION PUBLIC DEFENDER			
PDA 2367 OPERATING LUMP SUM APPROPRIATION	¢ _	\$ 148,000	\$-
TOTAL POSTCONVICTION PUBLIC DEFENDER OFFICE F		\$ 148,000	\$ -
		φ 110,000	<u>Ψ</u>
DEPARTMENT OF REVENUE			
RVA 1306 OPERATING LUMP SUM APPROPRIATION	\$-	\$ 667,300	\$-
TOTAL TOBACCO TAX ADJUSTMENT ACCOUNT	\$-	\$ 667,300	\$-
	•	^	•
RVA 1993 OPERATING LUMP SUM APPROPRIATION	\$-	\$ 20,892,500 4,770,000	\$-
RVA 1993 UNCLAIMED PROPERTY ADMINISTRATION/AUDIT	-	1,770,000	-
RVA 1993 CASH TRANSFER TO GENERAL FUND TOTAL DEPT OF REVENUE ADMINISTRATIVE FUND	<u>-</u> \$	\$ 22,662,500	-
	Ψ	ψ 22,002,000	Ψ
SUPREME COURTS			
SPA 2075 COMMUNITY PUNISHMENT	\$-	\$ 1,820,400	\$-
SPA 2075 JUVENILE CRIME REDUCTION	-	5,155,500	-
SPA 2075 STATE AID	-	3,037,400	-
SPA 2075 ADMINISTRATIVE ADJUSTMENTS	-	-	-
SPA 2075 CASH TRANSFER TO GENERAL FUND	-	-	<u> </u>
TOTAL CRIMINAL JUSTICE ENHANCEMENT FUND	\$-	\$ 10,013,300	\$-

AF RI	UPPLEMENTAL PPROPRIATIONS, MID-YEAR EVERSIONS AND ADJUSTMENTS	AP	NET PROPRIATIONS	E	EXPENDITURES		LAPSED PROPRIATION AUTHORITY		JUNE 30, 2011 CONTINUING PPROPRIATION AUTHORITY
	-		25,000		25,000		-		-
	-		659,200		536,517		122,683		-
	-		104,000		104,000		-		-
	-		45,000		45,000		-		-
	-		130,000		128,130		1,870		-
	15,886		15,886		15,886		-		-
	606,100		606,100		606,100		-		-
\$	629,786	\$	4,398,886	\$	3,948,580	\$	450,306	\$	-
\$	1,000	\$ \$	186,700	\$	-	\$ \$	186,700	\$	-
\$	1,000	\$	186,700	\$	-	\$	186,700	\$ \$	-
¢	50,000	¢	50,000	\$	50.000	¢		¢	
<u>\$</u> \$	50,000	<u>\$</u> \$	50,000	\$	50,000 50,000	<u>\$</u> \$		<u>\$</u> \$	
Ψ	00,000	Ψ	00,000	Ψ	00,000	Ψ		Ψ	
\$	6,100 65	\$	955,700 65	\$	927,200 65	\$	28,500	\$	-
	6,000,000		6,000,000		6,000,000		-		-
\$	6,006,165	\$	6,955,765	\$	6,927,265	\$	28,500	\$	-
\$ \$	2,000,000 2,000,000	\$ \$	2,000,000 2,000,000	\$ \$	2,000,000 2,000,000	\$ \$		\$ \$	
\$	_	¢	148,000	¢	93,000	¢	55,000	¢	
\$	-	<u>\$</u> \$	148,000	<u>\$</u> \$	93,000	\$ \$	55,000	<u>\$</u> \$	
\$	5,900	\$	673,200	\$	673,071	<u>\$</u> \$	129	<u>\$</u> \$	-
\$	5,900	\$	673,200	\$	673,071	\$	129	\$	-
\$	1,200,000	\$	22,092,500 1,770,000	\$	22,018,742 469,786	\$	73,758 1,300,214	\$	
-	3,837,500	<u>^</u>	3,837,500	-	3,837,500		-	-	-
\$	5,037,500	\$	27,700,000	\$	26,326,028	\$	1,373,972	\$	-
\$	400 3,300 1,100 1,464	\$	1,820,800 5,158,800 3,038,500 1,464	\$	936,492 3,663,916 1,815,122 1,464	\$	884,308 1,494,884 1,223,378 -	\$	- - -
	462,200		462,200		462,200		-		-
\$	468,464	\$	10,481,764	\$	6,879,194	\$	3,602,570	\$	-
<u> </u>	,	-	, - , -	<u> </u>	,,	<u> </u>	, - ,	<u> </u>	

	JULY 1, 2010 CONTINUING APPROPRIATION AUTHORITY	GENERAL APPROPRIATIONS	CAPITAL OUTLAY APPROPRIATIONS
SPA 2246 OPERATING LUMP SUM APPROPRIATION	\$-	\$ 2,861,400	\$-
SPA 2246 AUTOMATION SPA 2246 ADMINISTRATIVE ADJUSTMENTS	-	7,782,300	-
SPA 2246 PROBATION SURCHARGE	-	5,032,100	-
SPA 2246 CASE AND CASH MANAGEMENT SYSTEM	-	3,365,600	-
SPA 2246 CASH TRANSFER TO GENERAL FUND TOTAL JUDICIAL COLLECTION AND ENHANCEMENT	- \$	- \$ 19,041,400	- \$-
SPA 2247 OPERATING LUMP SUM APPROPRIATION	\$-	\$ 705,800	\$-
SPA 2247 AUTOMATION	-	4,473,500	-
SPA 2247 CASE AND CASH MANAGEMENT SYSTEM	-	151,700	-
SPA 2247 CASH TRANSFER TO GENERAL FUND TOTAL DEFENSIVE DRIVING FUND	-	\$ 5,331,000	- \$
	Ψ	φ 3,331,000	Ψ
SPA 2275 COURT APPOINTED SPECIAL ADVOCATE	\$-	\$ 3,449,900	<u>\$</u> \$
TOTAL COURT APPOINTED SPECIAL ADVOCATE FUND	\$ -	\$ 3,449,900	\$-
SPA 2276 OPERATING LUMP SUM APPROPRIATION	\$-	\$ 488,700	s -
TOTAL CONFIDENTIAL INTERMEDIARY FUND	\$ -	\$ 488,700 \$ 488,700	<u>\$</u> \$
SPA 2277 COMMUNITY PUNISHMENT	\$-	\$ 500,000	\$ -
SPA 2277 CASH TRANSFER TO GENERAL FUND TOTAL DRUG TREATMENT AND EDUCATION FUND		\$ 500,000	
TOTAL DRUG TREATMENT AND EDUCATION FUND	φ	\$ 300,000	ψ -
SPA 2390 PHOTO ENFORCEMENT FUND	\$-	\$ 4,056,600	\$-
SPA 2390 CASH TRANSFER TO GENERAL FUND TOTAL PHOTO ENFORCEMENT FUND	- _	\$ 4,056,600	
TOTAL PHOTO ENFORCEMENT FUND	\$	\$ 4,056,600	<u>р</u> -
SPA 2446 STATE AID SPA 2446 CASH TRANSFER TO GENERAL FUND	\$	\$ 2,945,500	\$-
TOTAL STATE AID TO COURTS FUND	\$-	\$ 2,945,500	\$-
SECRETARY OF STATE STA 2357 HELP AMERICA VOTE ACT FED FUNDS FY10-11	\$-	\$ 8,934,200	\$-
STA 2357 HELP AMERICA VOTE ACT-FED FUNDS FY09-10	5,160,117	-	÷
TOTAL ELECTION SYSTEMS IMPROVEMENT FUND	\$ 5,160,117	\$ 8,934,200	\$-
STATE TREASURER			
TRA 3795 OPERATING LUMP SUM APPROPRIATION	\$-	\$ 2,492,400	\$-
TOTAL STATE TREASURERS OPERATING FUND	\$-	\$ 2,492,400	\$-
TOTAL GENERAL GOVERNMENT	\$ 5,208,048	\$ 103,156,000	<u>\$</u>
HEALTH AND WELFARE			
DEPARTMENT OF ECONOMIC SECURITY			
DEA 2066 JOBS	\$-	\$ 1,110,900	\$-
DEA 2066 ADMINISTRATIVE ADJUSTMENTS	-	-	-
DEA 2066 AGENCYWIDE OPERATING LUMP SUM APPR DEA 2066 CASH TRANSFER TO GENERAL FUND	-	24,400	-
TOTAL SPECIAL ADMINISTRATION FUND	\$ -	\$	\$ -

AF RI	UPPLEMENTAL PROPRIATIONS, MID-YEAR EVERSIONS AND ADJUSTMENTS	AF	NET PROPRIATIONS	E	EXPENDITURES	A	LAPSED PPROPRIATION AUTHORITY	A	JUNE 30, 2011 CONTINUING PPROPRIATION AUTHORITY
\$	1,600	\$	2,863,000	\$	2,681,382	\$	181,618	\$	-
	5,500		7,787,800		7,165,859		621,941		-
	6,343		6,343		6,343		-		-
	-		5,032,100		3,490,367		1,541,733		-
	-		3,365,600		3,120,375		245,225		-
	1,489,200		1,489,200		1,489,200		-		-
\$	1,502,643	\$	20,544,043	\$	17,953,526	\$	2,590,517	\$	-
\$	3,700	\$	709,500	\$	601,194	\$	108,306	\$	-
	1,400		4,474,900		1,426,617		3,048,283		-
	-		151,700		12,300		139,400		-
	66,500		66,500		66,500		-		-
\$	71,600	\$	5,402,600	\$	2,106,611	\$	3,295,989	\$	-
<u> </u>	,		<u> </u>	-	, ,	-	, ,	-	
\$	900	\$	3,450,800	\$	1,884,301	\$	1,566,499	\$	-
\$	900	<u>\$</u> \$	3,450,800	<u>\$</u> \$	1,884,301	<u>\$</u> \$	1,566,499	<u>\$</u> \$	-
\$	5,300	\$	494,000	\$	321,105	\$	172,895	\$	-
\$	5,300	\$	494,000	\$	321,105	<u>\$</u> \$	172,895	<u>\$</u> \$	-
\$	-	\$	500,000	\$	500,000	\$	-	\$	-
•	31,100	•	31,100	·	31,100	•	-	·	-
\$	31,100	\$	531,100	\$	531,100	\$	-	\$	-
<u> </u>	· · · · ·			-	,	-		-	
\$	1,273,500	\$	5,330,100	\$	2,692,972	\$	2,637,128	\$	-
Ŷ	1,400,000	Ŷ	1,400,000	Ŷ	1,400,000	Ŷ	_,001,120	Ŷ	-
\$	2,673,500	\$	6,730,100	\$	4,092,972	\$	2,637,128	\$	-
Ψ	2,010,0000	Ψ	0,100,100	Ŷ	.,002,012	.	2,001,120	—	
\$	300	\$	2,945,800	\$	2,650,731	\$	295,069	\$	_
Ψ	51,500	Ψ	51,500	Ψ	51,500	Ψ	200,000	Ψ	_
\$	51,800	\$	2,997,300	\$	2,702,231	\$	295,069	\$	-
Ψ	01,000	Ψ	2,001,000	Ψ	2,102,201	Ψ	200,000	Ŷ	
\$	-	\$	8,934,200	\$	1,610,003	\$	-	\$	7,324,197
-	-	-	5,160,117		1,958,155		3,201,962		-
\$	-	\$	14,094,317	\$	3,568,159	\$	3,201,962	\$	7,324,197
¢	20,000	¢	0 540 000	¢	0 540 070	¢	500	¢	
<u>\$</u> \$	20,800 20,800	<u>\$</u> \$	2,513,200	<u>\$</u> \$	2,512,672	<u>\$</u> \$	<u> </u>	<u>\$</u> \$	-
φ	20,800	φ	2,513,200	φ	2,512,672	φ	520	φ	-
\$	24,061,331	\$	132,425,379	\$	103,416,640	\$	21,670,631	\$	7,338,109
<u>+</u>		<u> </u>	102,120,010	<u> </u>		<u> </u>	21,010,001	<u> </u>	1,000,100
\$	-	\$	1,110,900	\$	-	\$	1,110,900	\$	-
	1,110,900		1,110,900		1,110,900		-		-
	-		24,400		9,166		15,234		-
	673,500		673,500		673,500		-		
\$	1,784,400	\$	2,919,700	\$	1,793,566	\$	1,126,134	\$	-
				-				-	

		CO APPF	LY 1, 2010 NTINUING ROPRIATION JTHORITY	APP	GENERAL ROPRIATIONS	-	L OUTLAY
	2160 DACS DOMESTIC VIOLENCE PREVENTION 2160 ADMINISTRATIVE ADJUSTMENTS	\$	-	\$	2,220,000	\$	-
	TOTAL DOMESTIC VIOLENCE SHELTER FUND	\$	-	\$	2,220,000	\$	-
	2162 DCYF CHILDREN SUPPORT SVCS - CAP 2162 CASH TRANSFER TO GENERAL FUND	\$	-	\$	1,459,100 -	\$	-
	TOTAL CHILD ABUSE PREVENTION FUND	\$	-	\$	1,459,100	\$	-
	2173 ADMINISTRATIVE ADJUSTMENTS 2173 AGENCYWIDE OPERATING LUMP SUM APPR	\$	-	\$	- 209,600	\$	-
	TOTAL CHILD/FAMILYSERVICES TRAINING PROGRAM	\$	-	\$	209,600	\$	-
	2217 ADM ATTORNEY GENERAL LEGAL SERVICES 2217 ADMINISTRATIVE ADJUSTMENTS	\$	-	\$	90,400	\$	-
	2217 AGENCYWIDE OPERATING LUMP SUM APPR 2217 CASH TRANSFER TO GENERAL FUND		-		337,200		-
	TOTAL PUBLIC ASSISTANCE COLLECTIONS FUND	\$	-	\$	427,600	\$	-
DEA	2335 DERS VOCATIONAL REHABILITATION SERVICES 2335 DERS INDEPENDENT LIVING REHAB SERVICES	\$	-	\$	204,700 1,123,400	\$	-
DEA	2335 ADMINISTRATIVE ADJUSTMENTS 2335 AGENCYWIDE OPERATING LUMP SUM APPR 2335 CASH TRANSFER TO GENERAL FUND		-		- 547,300		-
DEA	TOTAL SPINAL AND HEAD INJURIES TRUST FUND	\$	-	\$	1,875,400	\$	-
	IISSION FOR THE DEAF AND THE HARD OF HEARING 2047 OPERATING LUMP SUM APPROPRIATION	\$		\$	2 007 200	\$	
DFA	2047 OPERATING LOMP SUM APPROPRIATION 2047 ADMINISTRATIVE ADJUSTMENTS 2047 INTERPRETER-CERT AND LICENSURE FY04-05	Φ	- - 305,935	Φ	3,997,200	Φ	-
DFA	2047 CASH TRANSFER TO GENERAL FUND	<u></u>		<u></u>	-	<u>_</u>	-
	TOTAL TELECOMMUNICATION FUND FOR THE DEAF	\$	305,935	\$	3,997,200	\$	-
EVA EVA EVA	RTMENT OF ENVIRONMENTAL QUALITY 2082 OPERATING LUMP SUM APPROPRIATION 2082 EMISSIONS CONTROL - CONTRACTOR PAYMENTS 2082 ADMINISTRATIVE ADJUSTMENTS 2082 CASH TRANSFER TO GENERAL FUND	\$	- - -	\$	5,477,000 27,639,600 -	\$	-
	TOTAL EMISSIONS INSPECTION FUND	\$	-	\$	33,116,600	\$	-
	2178 OPERATING LUMP SUM APPROPRIATION 2178 ADMINISTRATIVE ADJUSTMENTS	\$	-	\$	740,900	\$	-
	2178 SERVICE FEES INCREASE 2178 CASH TRANSFER TO GENERAL FUND TOTAL HAZARDOUS WASTE MANAGEMENT FUND	\$	- - -	\$	- - 740,900	\$	- - -
EVA EVA EVA	2226 OPERATING LUMP SUM APPROPRIATION 2226 ROADSIDE DIESEL EMISSIONS TEST FY01-02 2226 POLITICAL SUBDIVISION ASSISTANCE FY01-02 2226 VISIBILITY INDEX DEVELOPMENT FY01-02 2226 AIR QUALITY FEE FUND STATE TRANSFERS	\$	- 200,000 18,500 80,589 -	\$	4,763,800 - - -	\$	

API RE	JPPLEMENTAL PROPRIATIONS, MID-YEAR VERSIONS AND DJUSTMENTS	AP	NET APPROPRIATIONS EXPENDITURES			AF	LAPSED PPROPRIATION AUTHORITY	C API	INE 30, 2011 ONTINUING PROPRIATION LUTHORITY
\$	-	\$	2,220,000	\$	2,220,000	\$	-	\$	-
	167		167		167		-		-
\$	167	\$	2,220,167	\$	2,220,167	\$	-	\$	-
\$	700	\$	1,459,800	\$	-	\$	1,459,800	\$	-
	118,300		118,300		118,300		-		-
\$	119,000	\$	1,578,100	\$	118,300	\$	1,459,800	\$	-
\$	22,260	\$	22,260	\$	22,260	\$	-	\$	-
•	-	·	209,600	•	34,894	·	174,706	•	-
\$	22,260	\$	231,860	\$	57,154	\$	174,706	\$	-
\$	1,300	\$	91,700	\$	5,083	\$	86,617	\$	
Φ		Φ		Φ	5,083 69,744	Φ	00,017	φ	-
	69,744 2,800		69,744		125,562		-		-
			340,000		,		214,438		-
\$	92,200 166,044	\$	92,200 593,644	\$	92,200 292,590	\$	301,054	\$	
Ψ	100,044	Ψ	535,044	Ψ	232,330	Ψ	501,034	Ψ	
\$	-	\$	204,700	\$	145,401	\$	59,300	\$	-
	-		1,123,400		1,044,556		78,844		-
	791,994		791,994		791,994		-		-
	5,200		552,500		399,474		153,026		-
	446,300		446,300		446,300		-		-
\$	1,243,494	\$	3,118,894	\$	2,827,724	\$	291,170	\$	-
\$	(189,500)	\$	3,807,700	\$	3,282,627	\$	525,073	\$	-
	4,242		4,242		4,242		-		-
	-		305,935		-		-		305,935
	1,982,700	<u> </u>	1,982,700	-	1,982,700	-	-	<u> </u>	-
\$	1,797,442	\$	6,100,577	\$	5,269,569	\$	525,073	\$	305,935
¢	04.400	¢	5 504 400	¢	0.007.400	¢	0.000.000	¢	
\$	24,100	\$	5,501,100	\$	3,267,432	\$	2,233,668	\$	-
	- 116,656		27,639,600 116,656		21,227,810 116,656		6,411,790		-
	8,449,700		8,449,700		8,449,700		-		-
\$	8,590,456	\$	41,707,056	\$	33,061,598	\$	8,645,458	\$	-
•						-		•	
\$	7,000	\$	747,900	\$	126,580	\$	621,320	\$	-
	84,220		84,220		84,220		-		-
	1,035,500 59,600		1,035,500 59,600		818,989 59,600		216,511		-
\$	1,186,320	\$	1,927,220	\$	1,089,389	\$	837,830	\$	-
<u> </u>				<u> </u>				<u> </u>	
\$	47,100	\$	4,810,900	\$	2,431,001	\$	2,379,899	\$	-
	-		200,000		-		-		200,000
	-		18,500		-		-		18,500
	-		80,589		-		-		80,589
	400,000		400,000		400,000		-		-

		JULY 1, 2010 CONTINUING APPROPRIATION AUTHORITY	GENERAL APPROPRIATIONS	CAPITAL OUTLAY APPROPRIATIONS
EVA	2226 EMISSIONS CAP & TRADING PROGRAM FY02-03	266,582	-	-
EVA	2226 EMISSIONS CAP & TRADING PROGRAM FY01-02	70,576	-	-
EVA	2226 AIR QUALITY PROGRAM - CONTINUING FY02-03	182,451	-	-
	2226 AIR QUALITY PROGRAM - CONTINUING FY01-02	186,035	-	-
	2226 ADMINISTRATIVE ADJUSTMENTS	-	-	-
	2226 CASH TRANSFER TO GENERAL FUND	-	-	-
EVA	2226 CASH TRANSFER BETWEEN FUNDS	-	-	-
	TOTAL AIR QUALITY FEE FUND	\$ 1,004,734	\$ 4,763,800	\$
EVA	2254 OPERATING LUMP SUM APPROPRIATION	\$-	\$ 5,000,000	\$-
	TOTAL CLEAN WATER REVOLVING FUND	\$-	\$5,000,000 \$5,000,000	\$-
	2271 OPERATING LUMP SUM APPROPRIATION	\$-	\$ 11,000	\$-
	2271 OPERATING LUMP SUM APPROPRIATION	-	11,000	-
	2271 UNDERGROUND STORAGE TANK APPEALS FY00-01	7,500	-	-
	2271 CASH TRANSFER TO GENERAL FUND	-	-	-
EVA	2271 CASH TRANSFER BETWEEN FUNDS TOTAL UNDERGROUND STORAGE TANK REVOLVING FD	\$ 7,500	\$ 22,000	-
		φ 7,500	φ 22,000	Ψ
	2289 CASH TRANSFER TO GENERAL FUND 2289 CASH TRANSFER BETWEEN FUNDS	\$-	\$-	\$-
LVA	TOTAL RECYCLING FUND	\$ -	\$ -	\$ -
		*		· •
EVA	2328 OPERATING LUMP SUM APPROPRIATION	\$-	\$ 5,252,000	\$-
EVA	2328 ADMINISTRATIVE ADJUSTMENTS	-	-	-
EVA	2328 SERVICE FEES INCREASE	-	-	-
EVA	2328 CASH TRANSFER TO GENERAL FUND	-	-	-
	TOTAL AIR PERMIT ADMINISTRATION FUND	\$	\$ 5,252,000	\$-
EVA	3110 OPERATING LUMP SUM APPROPRIATION	\$-	\$ 1,038,700	\$ -
	3110 ADMINISTRATIVE ADJUSTMENTS	-	-	-
	3110 SERVICE FEES INCREASE	-	-	-
EVA	3110 CASH TRANSFER TO GENERAL FUND	-	-	-
	TOTAL SOLID WASTE FEE FUND	\$	\$ 1,038,700	\$-
EVA	3500 OPERATING LUMP SUM APPROPRIATION	\$-	\$ 138,300	\$-
	TOTAL USED OIL FUND	\$ -	\$ 138,300	\$ -
EVA	4100 OPERATING LUMP SUM APPROPRIATION	\$-	\$ 5,210,200	\$-
EVA	4100 ADMINISTRATIVE ADJUSTMENTS	-	-	-
EVA	4100 SERVICE FEES INCREASE	-	-	-
EVA	4100 CASH TRANSFER TO GENERAL FUND	-	-	-
	TOTAL WATER QUALITY FEE FUND	\$-	\$ 5,210,200	\$-
F\/۵	7000 ADMINISTRATIVE ADJUSTMENTS	\$ -	\$ -	\$-
	7000 OPERATING LUMP SUM APPROPRIATION	• -	پ 10,382,700	÷ -
	7000 CASH TRANSFER TO GENERAL FUND	-		-
	TOTAL INDIRECT COST FUND	\$-	\$ 10,382,700	\$-

AI R	SUPPLEMENTAL PPROPRIATIONS, MID-YEAR EVERSIONS AND ADJUSTMENTS	AP	NET PROPRIATIONS	EX	PENDITURES		LAPSED PROPRIATION AUTHORITY		JUNE 30, 2011 CONTINUING APPROPRIATION AUTHORITY
	-		266,582		-		-		266,582
	-		70,576		-		-		70,576
	-		182,451		-		-		182,451
	-		186,035		-		-		186,035
	4,938		4,938		4,938		-		-
	534,000		534,000		534,000		-		-
¢	800,000	¢	800,000	¢	800,000	¢	-	¢	-
\$	1,786,038	\$	7,554,572	\$	4,169,939	\$	2,379,899	\$	1,004,733
¢		¢	E 000 000	¢	4 162 501	¢	927 400	¢	
<u>\$</u> \$		<u>\$</u> \$	5,000,000 5,000,000	<u>\$</u> \$	4,162,501 4,162,501	\$ \$	837,499 837,499	<u>\$</u> \$	
Ψ		Ψ	0,000,000	Ψ	4,102,001	Ψ	007,400	Ψ	
\$	-	\$	11,000	\$	-	\$	11,000	\$	-
Ŷ	-	Ŷ	11,000	Ŷ	-	Ŷ	11,000	Ŷ	-
	-		7,500		-		-		7,500
	6,000,000		6,000,000		6,000,000		-		-
	847,900		847,900		847,900		-		-
\$	6,847,900	\$	6,877,400	\$	6,847,900	\$	22,000	\$	7,500
\$	1,517,900	\$	1,517,900	\$	1,517,900	\$	-	\$	-
	58,900		58,900		58,900		-		-
\$	1,576,800	\$	1,576,800	\$	1,576,800	\$	-	\$	-
•	07 400	•		•		•		•	
\$	37,400	\$	5,289,400	\$	4,196,256	\$	1,093,144	\$	-
	2,193 1,294,300		2,193 1,294,300		2,193		-		-
	2,198,100		2,198,100		1,009,488 2,198,100		284,812		-
\$	3,531,993	\$	8,783,993	\$	7,406,036	\$	1,377,956	\$	
—	0,001,000	<u> </u>	0,100,000	+	.,		.,0.1,000	Ţ.	
\$	9,800	\$	1,048,500	\$	708,002	\$	340,498	\$	-
	287		287		287		-		-
	1,273,900		1,273,900		464,224		809,676		-
	347,000		347,000		347,000		-		-
\$	1,630,987	\$	2,669,687	\$	1,519,513	\$	1,150,174	\$	-
\$	600	\$ \$	138,900	\$ \$	13,132	\$ \$	125,768	\$ \$	-
\$	600	\$	138,900	\$	13,132	\$	125,768	\$	-
		•							
\$	35,400	\$	5,245,600	\$	3,601,687	\$	1,643,913	\$	-
	13,777		13,777		13,777		-		-
	2,175,400		2,175,400		875,994		1,299,406		-
\$	704,200 2,928,777	\$	704,200 8,138,977	\$	704,200 5,195,658	\$	2,943,318	\$	
Ψ	2,320,111	Ψ	0,100,911	Ψ	0,100,000	Ψ	2,040,010	Ψ	
\$	27,848	\$	27,848	\$	27,848	\$	-	\$	-
¥	207,400	Ŧ	10,590,100	Ŧ	2,693,187	Ŧ	7,896,913	¥	-
	2,417,300		2,417,300		2,417,300				-
\$	2,652,548	\$	13,035,248	\$	5,138,335	\$	7,896,913	\$	-
	· · ·							_	

		JULY 1, 2010 CONTINUING APPROPRIATION AUTHORITY	API	GENERAL PROPRIATIONS		
HCA	DNA HEALTH CARE COST CONTAINMENT SYSTEM 1306 CAPITATION	\$-	\$	38,295,800	\$	-
HCA	1310 CAPITATION TOTAL TOBACCO TAX AND HEALTHCARE FUND		\$	9,611,500 47,907,300	\$	-
	TOTAL TOBACCO TAX AND HEALTHCAKE FUND	φ -	φ	47,907,300	φ	-
HCA	1310 PROP 204 - CAPITATION	\$-	\$	9,611,400	\$	-
	TOTAL TOBACCO PRODUCTS TAX FUND	\$ -	\$	9,611,400	\$	-
HCA	2409 HEALTH PLAN PAYMENT DEFERRAL	\$-	\$	-	\$	-
HCA	2409 ADMINISTRATIVE ADJUSTMENTS	-		-		-
HCA	2409 CHIP - SERVICES	-		-	<u>_</u>	-
	TOTAL CHILDREN'S HEALTH INSURANCE PROGRAM FD	\$-	\$	-	\$	-
		¢	¢		¢	
HCA	2438 CASH TRANSFER TO GENERAL FUND TOTAL INTERGOVERNMENTAL SERVICE FUND	<u> </u>	<u>\$</u> \$		<u>\$</u> \$	<u> </u>
		Ψ	Ψ		Ψ	
HCA	2546 CAPITATION	\$-	\$	8,195,500	\$	-
	2546 PROGRAM LUMP SUM APPROPRIATION	-	•	1,804,500	Ŧ	-
	TOTAL PRESCRIPTION DRUG REBATE FUND	\$-	\$	10,000,000	\$	-
HCA	2999 CRITICAL ACCESS HOSPITALS	\$-	\$	86,100	\$	-
	2999 CAPITATION	-		144,009,500		-
-	2999 FEE FOR SERVICE	-		17,060,300		-
	2999 REINSURANCE	-		8,126,000		-
-	2999 MEDICARE PREMIUMS	-		5,219,200		-
-	2999 RURAL HOSPITAL REIMBURSEMENT	-		-		-
	2999 TICKET TO WORK 2999 ADMINISTRATIVE ADJUSTMENTS	-		338,200		-
	2999 PROP 204 - CAPITATION	-		135,246,500		-
	2999 PROP 204 FEE-FOR-SERVICE	-		8,316,000		-
HCA	2999 PROP 204 MEDICARE	-		1,966,200		-
HCA	2999 PROP 204-REINSURANCE	-		4,881,800		-
HCA	2999 PROGRAM LUMP SUM APPROPRIATION			64,210,000		-
	TOTAL FEDERAL ECONOMIC RECOVERY FUND	\$-	\$	389,459,800	\$	-
		•	•		•	
HSA	1050 SERVICE FEES INCREASE TOTAL SERVICE FEES INCREASE FUND	<u> </u>	\$	-	<u>\$</u> \$	-
	TOTAL SERVICE FEES INCREASE FUND	φ -	φ	-	φ	-
HSA	1306 FOLIC ACID	\$-	\$	400,000	\$	-
	1306 CHILDREN'S BH STATE MATCH FOR TITLE XIX	÷ -	Ψ		Ψ	-
	1306 ADMINISTRATIVE ADJUSTMENTS	-		-		-
HSA	1306 MENTAL HLTH & SUBST ABUSE ST MCH T-XIX	-		3,600,000		-
HSA	1306 CRISES SERVICES	-		14,141,100		-
	1306 NON TITLE PRESCRIPTION MEDICATION	-		11,701,100		-
HSA	1306 SUPPORTED HOUSING	<u> </u>	-	5,324,800	-	-
	TOTAL TOBACCO TAX HLTH CARE FUND	\$-	\$	35,167,000	\$	-
110.4		¢	¢	0.050.400	۴	
HSA	1995 ASSURANCE AND LICENSURE TOTAL HEALTH SERVICES LICENSES FUND	<u>ə -</u>	<u>\$</u> \$	8,656,100 8,656,100	\$ \$	<u> </u>
		Ψ -	Ψ	0,000,100	Ψ	-

SUPPLEMENTAL APPROPRIATIONS, MID-YEAR REVERSIONS AND ADJUSTMENTS		AF	NET PROPRIATIONS	E	XPENDITURES	AF	LAPSED PROPRIATION AUTHORITY	C AP	UNE 30, 2011 CONTINUING PROPRIATION AUTHORITY
\$	-	\$	38,295,800	\$	38,295,750	\$	50	\$	-
·	(9,611,500)	Ť		Ť	-	·	-	·	-
\$	(9,611,500)	\$	38,295,800	\$	38,295,750	\$	50	\$	-
\$	9,611,500	\$	19,222,900	\$ \$	19,222,900	\$	-	<u>\$</u> \$	-
\$	9,611,500	\$	19,222,900	\$	19,222,900	\$	-	\$	-
\$	2,602,700	#	2,602,700	\$	2,602,700	\$	-	\$	-
	15,411		15,411		15,411		-		-
<u> </u>	45,867,600	<u>_</u>	45,867,600	<u> </u>	43,645,882		2,221,718	<u>_</u>	-
\$	48,485,711	\$	48,485,711	\$	46,263,993	\$	2,221,718	\$	-
\$	653,500	\$	653,500	\$	653,500	\$	-	\$	-
\$ \$	653,500	\$ \$	653,500	\$ \$	653,500	\$ \$	-	\$ \$	-
\$	-	\$	8,195,500	\$	8,195,500	\$	-	\$	-
-	-	-	1,804,500	-	1,804,500		-	-	-
\$	-	\$	10,000,000	\$	10,000,000	\$	-	\$	-
\$	85,600	\$	171,700	\$	107,270	\$	64,430	\$	-
	107,201,200		251,210,700		179,780,825	·	71,429,875	·	-
	17,041,400		34,101,700		25,047,251		9,054,449		-
	8,126,000		16,252,000		13,238,843		3,013,157		-
	5,628,400		10,847,600		8,842,435		2,005,165		-
	1,225,500		1,225,500		666,210		559,290		-
	347,800		686,000		665,780		20,220		-
	88,932		88,932		88,932		-		-
	28,291,800		163,538,300		140,633,925		22,904,375		-
	8,955,700		17,271,700		13,736,523		3,535,177		-
	2,104,700		4,070,900		3,406,175		664,725		-
	4,881,800		9,763,600		8,004,739		1,758,861		-
	4,314,900		68,524,900		44,686,527		23,838,373		-
\$	188,293,732	\$	577,753,532	\$	438,905,437	\$	138,848,095	\$	-
<u>\$</u> \$	600,000	<u>\$</u> \$	600,000	\$ \$	52,334	<u>\$</u> \$	547,666	<u>\$</u> \$	-
\$	600,000	\$	600,000	\$	52,334	\$	547,666	\$	-
\$	-	\$	400,000	\$	182,134	\$	217,866	\$	-
	24,748,872	-	24,748,872	-	24,748,872		-		-
	979,855		979,855		979,855		-		-
	-		3,600,000		3,600,000		-		-
	(10,605,825)		3,535,275		3,535,275		-		-
	(10,050,781)		1,650,319		1,276,844		373,475		-
	(4,092,266)		1,232,534		1,232,534		-		-
\$	979,855	\$	36,146,855	\$	35,555,514	\$	591,341	\$	-
<u> </u>				<u> </u>				¢	
<u>\$</u> \$	111,200	\$ \$	8,767,300	\$ \$	7,963,635	\$ \$	803,665	\$ \$	-
ک	111,200	\$	8,767,300	\$	7,963,635	\$	803,665	Þ	-

		JULY 1, 2010 CONTINUING APPROPRIATION AUTHORITY	API	GENERAL PROPRIATIONS	-	
HSA	2096 ALZHEIMER DISEASE RESEARCH	\$-	\$	1,000,000	\$	-
	TOTAL HEALTH RESEARCH FUND	\$-	\$	1,000,000	\$	-
HSA	2171 ATTORNEY GENERAL LEGAL SERVICES	\$-	\$	50,000	\$	-
HSA	2171 AGENCYWIDE OPERATING LUMP SUM APPN	-		1,046,700		-
HSA	2171 HIGH RISK PERINATAL SERVICES	-		450,000		-
HSA	2171 CHILD FATALITY REVIEW TEAM	-		147,200		-
HSA	2171 LOAN REPAYMENT	-		650,000		-
HSA	2171 EMS OPERATIONS	-		2,405,500		-
HSA	2171 TRAUMA ADVISORY BOARD	-		405,400		-
HSA	2171 ADMINISTRATIVE ADJUSTMENTS			-		-
	TOTAL EMERGENCY MEDICAL SERVICES OPERATING FI	D <u>\$</u> -	\$	5,154,800	\$	-
HSA	2184 AGENCYWIDE OPERATING LUMP SUM APPN	\$-	\$	478,600	\$	-
HSA	2184 NEWBORN SCREENING PROGRAM			6,334,100		-
	TOTAL NEWBORN SCREENING PROGRAM FUND	\$-	\$	6,812,700	\$	-
HSA	2227 CRISES SERVICES	\$-	\$	900,000	\$	-
HSA	2227 CRISES SERVICES	-		1,350,000		-
HSA	2227 CASH TRANSFER TO GENERAL FUND	-		-		-
	TOTAL SUBSTANCE ABUSE SERVICES FUND	\$-	\$	2,250,000	\$	-
HSA	2329 ASSURANCE AND LICENSURE	\$-	<u>\$</u> \$	38,000	\$	-
	TOTAL NURSING CARE INST RES PROTECTION RVL FD	\$-	\$	38,000	\$	-
HSA	2500 AGENCYWIDE OPERATING LUMP SUM APPN	\$-	\$	13,263,800	\$	-
HSA	2500 ASSURANCE AND LICENSURE	-		954,700		-
HSA	2500 AHCCCS-CHILDRENS REHABILITATIVE SERVICES	-		61,132,961		-
HSA	2500 MEDICAID SPECIAL EXEMPTION PAYMENTS CFHS	-		1,222,639		-
HSA	2500 PROP 204 ADMINISTRATION TXIX MATCH	-		4,803,996		-
HSA	2500 CHILDREN'S BH STATE MATCH FOR TITLE XIX	-		362,048,947		-
HSA	2500 PROP 204 CHILDRENS BHS TXIX MATCH	-		7,061,815		-
HSA	2500 PROP 204 SMI TXIX MATCH	-		163,616,443		-
HSA	2500 SERIOUSLY MENTALLY ILL ST MCH FOR T-XIX	-		130,746,186		-
HSA	2500 PROP 204 GMH/SA TXIX MATCH	-		115,540,964		-
HSA	2500 MEDICAID SPECIAL EXEMPTION PAYMENTS BHS	-		18,464,311		-
HSA	2500 MENTAL HLTH & SUBST ABUSE ST MCH T-XIX	-		93,142,835		-
HSA	2500 CONTRACT COMPLIANCE	-		3,496,103		-
	TOTAL INTERAGENCY SERVICE AGREEMENT FUND	\$-	\$	975,495,700	\$	-
HSA	3017 LABORATORY SERVICES	\$-	\$	935,200	\$	-
HSA	3017 ADMINISTRATIVE ADJUSTMENTS	-		-		-
HSA	3017 CASH TRANSFER TO GENERAL FUND	-		-		-
	TOTAL ENVIRONMENTAL LAB LICENSE REVOLVING	\$-	\$	935,200	\$	-
HSA	3036 CHILD FATALITY REVIEW TEAM	\$-	\$	99,100	\$	-
	TOTAL CHILD FATALITY REVIEW FUND	\$-	\$	99,100	\$	-
HSA	3041 ADMINISTRATIVE ADJUSTMENTS	\$-	\$	-	\$	-
	3041 ASSURANCE AND LICENSURE	-		321,900		-
HSA	3041 CASH TRANSFER TO GENERAL FUND	-		-	-	-
	TOTAL HEARING AND SPEECH PROFESSIONALS FUND	\$-	\$	321,900	\$	-

AP RE	UPPLEMENTAL PROPRIATIONS, MID-YEAR VERSIONS AND DJUSTMENTS	AI	NET PPROPRIATIONS	EX	PENDITURES	AF	LAPSED PROPRIATION AUTHORITY		JUNE 30, 2011 CONTINUING APPROPRIATION AUTHORITY
\$ \$	-	\$ \$	1,000,000	\$ \$	-	\$ \$	1,000,000	\$ \$	-
\$	-	\$	1,000,000	\$	-	\$	1,000,000	\$	-
\$		\$	50,000	\$	40,885	\$	9,115	\$	
Ψ	-	Ψ	1,046,700	Ψ	774,612	Ψ	272,088	Ψ	-
			450,000		245,432		204,568		_
	-		147,200		124,205		22,996		_
	-		650,000		107,475		542,525		_
	21,000		2,426,500		2,353,426		73,074		_
	3,900		409,300		345,691		63,609		_
	156,710		156,710		156,710				_
\$	181,610	\$	5,336,410	\$	4,148,435	\$	1,187,975	\$	-
Ŧ	,	Ŧ	-,,	+	.,,	<u> </u>	.,	Ŧ	
\$	-	\$	478,600	\$	-	\$	478,600	\$	-
	9,500		6,343,600		5,031,360		1,312,240		-
\$	9,500	\$	6,822,200	\$	5,031,360	\$	1,790,840	\$	-
\$	-	\$	900,000	\$	900,000	\$	-	\$	-
	-		1,350,000		1,350,000		-		-
	50,000		50,000		-		50,000		-
\$	50,000	\$	2,300,000	\$	2,250,000	\$	50,000	\$	-
¢		¢	28.000	¢		¢	20,000	¢	
<u>\$</u> \$		<u>\$</u> \$	38,000 38,000	<u>\$</u> \$	<u>-</u>	<u>\$</u> \$	38,000 38,000	<u>\$</u> \$	<u>-</u>
Ψ		Ψ	00,000	Ψ		Ψ	00,000	Ψ	
\$	(4,864,282)	\$	8,399,518	\$	-	\$	8,399,518	\$	-
	-		954,700		-		954,700		-
	5,946,936		67,079,897		-		67,079,897		-
	118,937		1,341,576		-		1,341,576		-
	(953,615)		3,850,381		-		3,850,381		-
	(52,761,042)		309,287,905		-		309,287,905		-
	(3,105,790)		3,956,025		-		3,956,025		-
	72,038,753		235,655,196		-		235,655,196		-
	48,882,047		179,628,233		-		179,628,233		-
	16,886,436		132,427,400		-		132,427,400		-
	(3,583,756)		14,880,555		-		14,880,555		-
	403,696		93,546,531		-		93,546,531		-
	(340,320)		3,155,783		-		3,155,783		-
\$	78,668,000	\$	1,054,163,700	\$	-	\$	1,054,163,700	\$	-
•		•		•		•		•	
\$	7,700	\$	942,900	\$	671,026	\$	271,874	\$	-
	2,988		2,988		2,988		-		-
¢	41,300	¢	41,300	¢	41,300	¢	-	\$	-
\$	51,988	\$	987,188	\$	715,314	\$	271,874	Þ	-
\$	-	\$	99,100	\$	99,100	\$	-	\$	-
<u>\$</u> \$	-	\$ \$	99,100	<u>\$</u> \$	99,100	<u>\$</u> \$	-	<u>\$</u> \$	-
\$	1,048	\$	1,048	\$	1,048	\$	-	\$	-
	3,400		325,300		320,318		4,982		-
	20,900		20,900		20,900		-		-
\$	25,348	\$	347,248	\$	342,266	\$	4,982	\$	-

	JULY 1, 2010 CONTINUING APPROPRIATION AUTHORITY	GENERAL APPROPRIATIONS	CAPITAL OUTLAY APPROPRIATIONS
DEPARTMENT OF VETERANS' SERVICES VSA 2077 OPERATING LUMP SUM APPROPRIATION	\$-	\$ 751,800	\$-
VSA 2077 ADMINISTRATIVE ADJUSTMENTS TOTAL STATE VETERANS CONSERVATORSHIP FUND		\$ 751,800	- \$
TOTAL HEALTH AND WELFARE	\$ 1,318,169	\$ 1,570,650,200	<u>\$</u>
INSPECTION AND REGULATION			
ARIZONA STATE BOARD OF ACCOUNTANCY ABA 2001 OPERATING LUMP SUM APPROPRIATION	\$-	\$ 1,902,400	\$-
ABA 2001 ADMINISTRATIVE ADJUSTMENTS TOTAL BOARD OF ACCOUNTANCY FUND	- \$	\$ 1,902,400	- \$
RADIATION REGULATORY AGNECY AEA 1050 SERVICE FEES INCREASE AEA 1050 ADMINISTRATIVE ADJUSTMENTS	\$	\$	\$
TOTAL SERVICE FEES INCREASE FUND	\$	\$	\$-
AEA 2061 OPERATING LUMP SUM APPROPRIATION AEA 2061 ADMINISTRATIVE ADJUSTMENTS AEA 2061 CASH TRANSFER TO GENERAL FUND	\$ - - -	\$ 269,300 - -	\$- - -
TOTAL RADIATION CERTIFICATION FUND	\$-	\$ 269,300	\$-
ARIZONA DEPARTMENT OF AGRICULTURE AHA 1050 SERVICE FEES INCREASE TOTAL SERVICE FEES INCREASE FUND	<u>\$</u> - <u>\$</u> -	<u>\$</u> - \$-	<u>\$</u> - \$-
AHA 2012 OPERATING LUMP SUM APPROPRIATION TOTAL COMMERCIAL FEED	\$ \$	\$ 302,000 \$ 302,000	\$ \$
AHA 2022 OPERATING LUMP SUM APPROPRIATION AHA 2022 ADMINISTRATIVE ADJUSTMENTS TOTAL STATE EGG INSPECTION FUND	\$ 	\$ 904,400 - \$ 904,400	\$- - \$-
AHA 2051 OPERATING LUMP SUM APPROPRIATION	φ - •	\$ <u>904,400</u> \$388,300	¢
AHA 2051 ADMINISTRATIVE ADJUSTMENTS	φ - -	\$ 366,500 -	φ - -
AHA 2051 SERVICE FEES INCREASE TOTAL PESTICIDE FUND	- \$	\$ 388,300	- \$
AHA 2054 OPERATING LUMP SUM APPROPRIATION AHA 2054 SERVICE FEES INCREASE	\$-	\$ 40,000	\$ - -
AHA 2054 ASIAN CITRUS PSYLLID ERADICATION TOTAL DANGEROUS PLANTS, PESTS & DISEASES FUN	- ID <u>\$</u>	\$ 40,000	- \$
AHA 2064 OPERATING LUMP SUM APPROPRIATION TOTAL SEED LAW FUND	<u>\$-</u> \$-	\$ 54,600 \$ 54,600	\$ \$
AHA 2065 OPERATING LUMP SUM APPROPRIATION	\$-	\$ 79,400	\$-
AHA 2065 ADMINISTRATIVE ADJUSTMENTS TOTAL LIVESTOCK CUSTODY FUND	- \$	\$ 79,400	- \$

SUPPLEMENTAL APPROPRIATIONS, MID-YEAR REVERSIONS AND ADJUSTMENTS		A	NET PPROPRIATIONS	NS EXPENDITURES			LAPSED PPROPRIATION AUTHORITY	JUNE 30, 2011 CONTINUING APPROPRIATION AUTHORITY		
\$	5,500	\$	757,300	\$	607,596	\$	149,704	\$	-	
	1		1		1		-		-	
\$	5,501	\$	757,301	\$	607,597	\$	149,704	\$	-	
\$	353,981,169	\$	1,925,949,538	\$	692,867,008	\$	1,231,764,361	\$	1,318,168	
¢	40.000	¢	4 045 000	¢	4 470 000	¢	445 074	¢		
\$	13,200 27,698	\$	1,915,600 27,698	\$	1,470,229 27,698	\$	445,371	\$	-	
\$	40,898	\$	1,943,298	\$	1,497,927	\$	445,371	\$	-	
•		•		â		<u>,</u>		•		
\$	500,000 434	\$	500,000 434	\$	476,233 434	\$	23,767	\$	-	
\$	500,434	\$	500,434	\$	476,667	\$	23,767	\$	-	
\$	2,400	\$	271,700	\$	248,019	\$	23,681	\$	-	
	572		572		572		-		-	
-	21,300		21,300		21,300		-		-	
\$	24,272	\$	293,572	\$	269,891	\$	23,681	\$	-	
<u>\$</u> \$	365,000	\$ \$	<u>365,000</u> 365,000	<u>\$</u> \$	185,889 185,889	\$ \$	<u> </u>	\$ \$	<u> </u>	
<u> </u>	000,000	<u> </u>	000,000	<u> </u>		<u> </u>		÷		
\$	4,100	\$	306,100	\$	304,691	\$	1,409	\$	-	
\$	4,100	\$	306,100	\$	304,691	\$	1,409	\$	-	
\$	14,600	\$	919,000	\$	795,643	\$	123,357	\$	-	
\$	286 14,886	\$	286 919,286	\$	286 795,929	\$	- 123,357	\$	-	
\$	4,900	\$	393,200	\$	355,581	\$	37,619	\$	-	
	246		246		246		-		-	
	150,000		150,000		142,740		7,260		-	
\$	155,146	\$	543,446	\$	498,567	\$	44,879	\$	-	
\$	-	\$	40,000	\$	40,000	\$	-	\$	_	
Ŷ	46,000	Ŷ	46,000	Ŧ	38,090	Ŷ	7,910	Ŷ	-	
	60,000		60,000		60,000		-		-	
\$	106,000	\$	146,000	\$	138,090	\$	7,910	\$	-	
¢	400	¢	55,000	¢	55,000	¢	_	¢	_	
<u>\$</u> \$	400	\$ \$	55,000	<u>\$</u> \$	55,000	<u>\$</u> \$	-	<u>\$</u> \$	-	
			<u> </u>		•					
\$	-	\$	79,400	\$	69,060	\$	10,340	\$	-	
•	4,379	<u></u>	4,379	•	4,379	<u>*</u>	-	<u></u>	-	
\$	4,379	\$	83,779	\$	73,439	\$	10,340	\$	-	

	JULY 1, 2010 CONTINUING APPROPRIATION AUTHORITY		GENERAL ROPRIATIONS		
AHA 2081 OPERATING LUMP SUM APPROPRIATION TOTAL FERTILIZER MATERIALS FUND	\$ \$	\$ \$	307,700 307,700	\$ \$	-
AHA 2260 OPERATING LUMP SUM APPROPRIATION TOTAL CITRUS, FRUIT & VEGETABLE REVOLVING FUND	\$ \$	\$ \$	1,028,700 1,028,700	\$ \$	-
AHA 2297 OPERATING LUMP SUM APPROPRIATION TOTAL AQUACULTURE FUND	\$ \$	\$ \$	9,200 9,200	\$ \$	-
AHA 2298 OPERATING LUMP SUM APPROPRIATION TOTAL AZ PROTECTED NATIVE PLANT FUND	\$- \$-	\$ \$	197,700 197,700	\$ \$	-
ACUPUNCTURE BOARD OF EXAMINERS ANA 2412 OPERATING LUMP SUM APPROPRIATION TOTAL ACUPUNCTURE BOARD OF EXAMINERS	<u>\$</u>	\$ \$	129,700 129,700	\$ \$	-
BOARD OF APPRAISAL APA 2270 OPERATING LUMP SUM APPROPRIATION TOTAL BOARD OF APPRAISAL FUND	<u>\$</u> - \$-	\$ \$	624,200 624,200	\$ \$	-
BOARD OF ATHLETIC TRAINING BAA 2583 OPERATING APPROPRIATION TOTAL ATHLETIC TRAINING FUND	<u>\$-</u> \$-	\$ \$	-	\$ \$	-
BOARD OF BARBERS BBA 2007 OPERATING LUMP SUM APPROPRIATION BBA 2007 ADMINISTRATIVE ADJUSTMENTS TOTAL BOARD OF BARBERS FUND	\$- - \$-	\$	351,000	\$ <u></u> \$	
DEPARTMENT OF FINANCIAL INSTITUTIONS BDA 1998 OPERATING LUMP SUM APPROPRIATION TOTAL FINANCIAL SERVICES FUND	\$ \$	\$ \$	805,200 805,200	\$	-
BOARD OF BEHAVIORAL HEALTH EXAMINERS BHA 2256 OPERATING LUMP SUM APPROPRIATION BHA 2256 ADMINISTRATIVE ADJUSTMENTS	\$	\$	1,453,200	\$	-
TOTAL BOARD OF BEHAVIORAL HEALTH EXAMINERS F	<u></u>	\$	1,453,200	<u>\$</u>	-
BNA 2044 OPERATING LUMP SUM APPROPRIATION BNA 2044 RELIEF BILL CASH TRANSFER FY11 TOTAL NURSING BOARD FUND	\$ - - <u>\$</u> -	\$ \$	4,153,900 - 4,153,900	\$ \$	-
BOARD OF COSMETOLOGY CBA 2017 OPERATING LUMP SUM APPROPRIATION TOTAL BOARD OF COSMETOLOGY FUND	<u>\$</u> - <u>\$</u> -	\$ \$	1,759,500 1,759,500	\$ \$	-
CORPORATION COMMISSION CCA 2172 OPERATING LUMP SUM APPROPRIATION CCA 2172 ADMINISTRATIVE ADJUSTMENTS	\$ - -	\$	13,069,300 -	\$	-

SUPPLEMENTAL APPROPRIATIONS, MID-YEAR REVERSIONS AND ADJUSTMENTS	AP	NET PROPRIATIONS				LAPSED PROPRIATION UTHORITY	JUNE 30, 2011 CONTINUING APPROPRIATION AUTHORITY		
\$ 4,200 \$ 4,200	\$ \$	<u>311,900</u> 311,900	\$ \$	<u>311,832</u> 311,832	\$ \$	<u>68</u> 68	\$ \$		
\$ <u>17,700</u> \$17,700	\$	1,046,400	\$ \$	372,468 372,468	\$	673,932 673.932	\$	<u>-</u>	
<u>\$</u> - \$-	\$ \$	9,200	\$ \$	9,200	\$ \$	-	\$ \$		
\$ 3,900	\$ \$	201,600	\$ \$	122,297	\$ \$	79,303	\$ \$	-	
\$ 3,900	\$	201,600	<u>></u>	122,297	\$	79,303	<u>Þ</u>	<u> </u>	
\$ 600 \$ 600	\$ \$	130,300 130,300	\$ \$	121,021 121,021	\$ \$	9,279 9,279	\$ \$	-	
\$ <u>3,200</u> \$ <u>3,200</u>	\$ \$	627,400 627,400	\$ \$	605,737 605,737	\$ \$	21,663 21,663	\$ \$		
\$ 101,700 \$ 101,700	\$ \$	101,700 101,700	\$ \$	95,659 95,659	\$ \$	6,041 6,041	\$ \$	-	
\$ 2,200	\$	353,200	\$	259,608	\$	93,592	\$	-	
55 \$ 2,255	\$	55 353,255	\$	55 259,662	\$	93,592	\$	-	
\$ 6,000 \$ 6,000	\$ \$	811,200 811,200	\$ \$	432,933 432,933	\$ \$	378,267 378,267	\$ \$	-	
\$	\$	1,468,100 357	\$	1,237,077 357	\$	231,023	\$	-	
\$ 15,257	\$	1,468,457	\$	1,237,433	\$	231,023	\$	-	
\$ 24,500 17,504	\$	4,178,400 17,504	\$	4,169,081 17,504	\$	9,319 -	\$	-	
\$ 42,004	\$	4,195,904	\$	4,186,586	\$	9,319	\$	-	
\$ 15,100 \$ 15,100	\$ \$	1,774,600 1,774,600	\$ \$	1,717,109 1,717,109	\$ \$	57,491 57,491	\$ \$		
\$ 107,400 2,825	\$	13,176,700 2,825	\$	13,153,305 2,825	\$	23,395 -	\$	-	

	JULY 1, 2010 CONTINUING APPROPRIATION AUTHORITY	GENERAL APPROPRIATIONS	CAPITAL OUTLAY APPROPRIATIONS
CCA 2172 UTILITY AUDIT STUDY INVEST HEAR FY10-11	-	380,000	-
CCA 2172 UTILITY AUDIT STUDY INVEST HEAR FY09-10	380,000	-	-
CCA 2172 UTILITIES, AUDITS, STUDIES, INVEST, HEAR	380,000	-	-
CCA 2172 UTILITY AUDIT STUDY INVEST HEAR FY07-08	379,662	-	-
CCA 2172 UTILITY AUDIT STUDY INVEST HEAR FY06-07	378,270	-	-
CCA 2172 UTILITY AUDIT STUDY INVEST HEAR FY05-06	176,930	-	-
CCA 2172 CASH TRANSFER TO GENERAL FUND	-	1,090,500	-
TOTAL UTILITY REGULATION REVOLVING FUND	\$ 1,694,862	\$ 14,539,800	\$-
CCA 2264 OPERATING LUMP SUM APPROPRIATION	\$-	\$ 4,408,400	\$-
CCA 2264 ADMINISTRATIVE ADJUSTMENTS	-	-	-
CCA 2264 INVESTIGATE-PROSECUTE SECUR FRD FY00-01	165,599		
TOTAL SECURITY REGULATORY & ENFORCEMENT FUN	D \$ 165,599	\$ 4,408,400	\$-
CCA 2333 OPERATING LUMP SUM APPROPRIATION	\$-	\$ 5,669,400	\$-
CCA 2333 ADMINISTRATIVE ADJUSTMENTS	-	-	-
CCA 2333 CORPORATION FILINGS, SAME DAY SERVICE	-	400,400	-
TOTAL PUBLIC ACCESS FUND	\$-	\$ 6,069,800	\$-
CCA 2404 OPERATING LUMP SUM APPROPRIATION	\$ -	\$ 711,800	\$ -
CCA 2404 CASH TRANSFER TO GENERAL FUND	Ψ -	φ /11,000 -	Ψ -
TOTAL INVESTMENT MGMT REG & ENFORCEMENT FD	\$-	\$ 711,800	\$ -
	÷	• • • • • • • • • • • • • • • • • • • •	•
STATE BOARD OF CHIROPRACTIC EXAMINERS			
CEA 2010 OPERATING LUMP SUM APPROPRIATION	\$-	\$ 453,200	\$ -
CEA 2010 ADMINISTRATIVE ADJUSTMENTS	· _	-	· -
TOTAL BOARD OF CHIROPRACTIC EXAMINERS FUND	\$-	\$ 453,200	\$ -
STATE BOARD OF DISPENSING OPTICIANS			
DOA 2046 OPERATING LUMP SUM APPROPRIATION	\$-	\$ 129,400 \$ 129,400	\$ -
TOTAL BOARD OF DISPENSING OPTICIANS FUND	\$-	\$ 129,400	\$-
STATE BOARD OF DENTAL EXAMINERS			
DXA 2020 OPERATING LUMP SUM APPROPRIATION	\$-	\$ 1,166,400	\$-
DXA 2020 ADMINISTRATIVE ADJUSTMENTS	-	-	-
TOTAL DENTAL BOARD FUND	\$-	\$ 1,166,400	\$-
STATE BOARD OF FUNERAL DIRECTORS AND EMBALMERS	¢	¢ 054.000	¢
FDA 2026 OPERATING LUMP SUM APPROPRIATION TOTAL BOARD OF FUNERAL DIRECTORS	<u>-</u> \$-	\$ <u>351,200</u> \$ <u>351,200</u>	<u> </u>
TOTAL BOARD OF TONERAL DIRECTORS	ψ -	φ 331,200	φ -
DEPARTMENT OF GAMING			
GMA 2122 PROBLEM GAMBLING	s -	\$ 300,000	\$-
TOTAL STATE LOTTERY FUND	<u>\$</u> -	\$ 300,000	<u>*</u> \$ -
· · · · · · · · · · · · · · · · · · ·	·		Ŧ
GMA 2340 CASINO OPERATION CERTIFICATION	\$-	\$ 1,986,200	\$-
TOTAL PERMANENT TRIBAL-STATE COMPACT FUND	<u>*</u> \$ -	\$ 1,986,200	\$-
GMA 2350 OPERATING LUMP SUM APPROPRIATION	\$-	\$ 8,111,000	\$-
GMA 2350 PROBLEM GAMBLING	-	1,802,400	-
TOTAL ARIZONA BENEFITS FUND	\$-	\$ 9,913,400	\$-
	<u> </u>		<u> </u>

AP RE	UPPLEMENTAL PROPRIATIONS, MID-YEAR EVERSIONS AND ADJUSTMENTS	AP	NET PROPRIATIONS	E	XPENDITURES		LAPSED PROPRIATION AUTHORITY		JUNE 30, 2011 CONTINUING APPROPRIATION AUTHORITY
	-		380,000		-		-		380,000
	-		380,000		-		-		380,000
	-		380,000		-		-		380,000
	-		379,662		1		-		379,661
	-		378,270		-		-		378,269
	-		176,930		176,929		-		1
	-		1,090,500		1,090,500		-		-
\$	110,225	\$	16,344,886	\$	14,423,559	\$	23,395	\$	1,897,931
\$	25,500	\$	4,433,900	\$	4,387,516	\$	46,384	\$	-
Ψ	2,812	Ŷ	2,812	Ψ	2,812	Ŷ	-	Ψ	-
			165,599		2,012		-		165,599
\$	28,312	\$	4,602,311	\$	4,390,328	\$	46,384	\$	165,599
—		+	.,,	+	.,,	Ŧ		÷	,
\$	43,300	\$	5,712,700	\$	5,645,253	\$	67,447	\$	-
	6,581		6,581		6,581		-		-
	-		400,400		-		400,400		-
\$	49,881	\$	6,119,681	\$	5,651,833	\$	467,847	\$	-
\$	9,500	\$	721,300	\$	721,019	\$	281	\$	-
·	1,076,900	·	1,076,900	·	1,076,900	Ţ	-	·	-
\$	1,086,400	\$	1,798,200	\$	1,797,919	\$	281	\$	-
\$	2,300	\$	455,500	\$	404,306	\$	51,194	\$	-
-	417	-	417	-	417	-		-	-
\$	2,717	\$	455,917	\$	404,723	\$	51,194	\$	-
\$ \$	1,100	\$ \$	130,500 130,500	\$ \$	<u>130,199</u> 130,199	\$ \$	<u> </u>	\$ \$	<u> </u>
Ψ	1,100	Ψ	100,000	Ψ	100,100	<u> </u>	001	Ψ	
\$	4,700	\$	1,171,100	\$	1,027,595	\$	143,505	\$	-
Ψ	270	Ψ	270	Ψ	270	Ψ	-	Ψ	
\$	4,970	\$	1,171,370	\$	1,027,865	\$	143,505	\$	-
	,	<u> </u>		<u> </u>	, , , ,	<u> </u>	,		
\$	1,500	\$	352,700	\$	294,318	\$	58,382	\$	-
<u>\$</u> \$	1,500	\$ \$	352,700	\$ \$	294,318	<u>\$</u> \$	58,382	<u>\$</u> \$	-
	<u>_</u>				`				
\$	-	\$	300,000	\$	300,000	\$	-	\$	-
\$	-	\$ \$	300,000	\$ \$	300,000	\$ \$	-	\$ \$	-
¢	17 400	¢	2 002 000	¢	1 502 000	¢	440.000	¢	
<u>\$</u> \$	17,400 17,400	<u>\$</u> \$	2,003,600 2,003,600	<u>\$</u> \$	1,592,620 1,592,620	<u>\$</u> \$	410,980 410,980	\$ \$	-
Ψ	17,400	Ψ	2,003,000	Ψ	1,092,020	ψ	410,900	φ	-
\$	22,100	\$	8,133,100	\$	8,089,163	\$	43,937	\$	-
	-		1,802,400		1,575,495		226,905		-
\$	22,100	\$	9,935,500	\$	9,664,657	\$	270,843	\$	-
-								_	

	JULY 1, 2010 CONTINUING APPROPRIATION AUTHORITY	API	GENERAL PROPRIATIONS		L OUTLAY
BOARD OF HOMEOPATHIC MEDICAL EXAMINERS HEA 2041 OPERATING LUMP SUM APPROPRIATION	\$-	\$	117,900	\$	-
HEA 2041 ADMINISTRATIVE ADJUSTMENTS TOTAL BOARD OF HOMEOPATHIC MED EXAMINERS FI	- JN[<u>\$</u>	\$	- 117,900	\$	-
INDUSTRIAL COMMISSION OF ARIZONA					
ICA 2177 OPERATING LUMP SUM APPROPRIATION	\$-	\$	19,983,100	\$	-
ICA 2177 ADMINISTRATIVE ADJUSTMENTS	-		-		-
ICA 2177 CASH TRANSFER TO GENERAL FUND TOTAL ADMINISTRATIVE FUND	- ¢	¢	-	¢	-
TOTAL ADMINISTRATIVE FUND	\$	\$	19,983,100	\$	-
DEPARTMENT OF INSURANCE					
IDA 2034 CASH TRANSFER TO GENERAL FUND	\$-	\$	-	\$	-
TOTAL INSURANCE EXAMINERS' REVOLVING FUND	\$-	\$	-	\$	-
	•	•		•	
IDA 2377 CASH TRANSFER TO GENERAL FUND TOTAL CAPTIVE INS REGULATORY SUPERVISION	<u>\$</u> - \$-	<u>\$</u> \$	-	<u>\$</u> \$	-
TOTAL CAPTIVE INS REGULATORY SUPERVISION	ې -	φ	-	\$	-
DEPARTMENT OF LIQUOR LICENSES AND CONTROL					
LLA 1996 OPERATING LUMP SUM APPROPRIATION	\$-	\$	2,647,800	\$	-
LLA 1996 CASH TRANSFER TO GENERAL FUND	-		-		-
TOTAL LIQUOR LICENSES FUND	\$-	\$	2,647,800	\$	-
ARIZONA MEDICAL BOARD					
MEA 2038 OPERATING LUMP SUM APPROPRIATION	\$-	\$	5,853,400	\$	-
MEA 2038 PERFORMANCE BASED INCENTIVE PROGRAM	Ψ -	Ψ	142,500	Ψ	-
TOTAL ARIZONA MEDICAL BOARD FUND	\$-	\$	5,995,900	\$	-
MINE INSPECTOR					
MIA 2511 AGGREGATE MINED LAND RECLAMATION	\$-	\$	114,000	\$	-
MIA 2511 ADMINISTRATIVE ADJUSTMENTS TOTAL AGGREGATE MINING RECLAMATION FUND	-	\$	- 114,000	\$	<u> </u>
	Ψ	Ψ	114,000	Ψ	_
NATUROPATHIC PHYSICIANS BOARD OF MEDICAL EXAMINE	RS				
NBA 2042 OPERATING LUMP SUM APPROPRIATION	\$-	\$	423,360	\$	-
NBA 2042 OPERATING LUMP SUM APPROPRIATION	-		181,440		-
NBA 2042 ADMINISTRATIVE ADJUSTMENTS	-		-	-	-
TOTAL NATUROPATHIC PHYSICIANS BD MED EXAM FI	D <u>\$</u> -	\$	604,800	\$	-
BOARD OF EXAMINERS OF NURSING CARE INSTITUTION					
ADMINISTRATORS AND ASSISTED LIVING FACILITY MANAGE	RS				
NCA 2043 OPERATING LUMP SUM APPROPRIATION	\$ -	\$	379,600	\$	-
NCA 2043 ADMINISTRATIVE ADJUSTMENTS			-		-
TOTAL NURSING CARE INST ADM ACHMC	\$-	\$	379,600	\$	-
STATE BOARD OF OPTOMETRY OBA 2023 OPERATING LUMP SUM APPROPRIATION	\$-	\$	203,400	\$	
OBA 2023 OPERATING LOMP SOM APPROPRIATION OBA 2023 ADMINISTRATIVE ADJUSTMENTS	Ψ -	Ψ	203,400	Ψ	-
TOTAL BOARD OF OPTOMETRY FUND	\$-	\$	203,400	\$	-
			· · · · ·		

SUPPLEMENTAL APPROPRIATIONS, MID-YEAR REVERSIONS AND ADJUSTMENTS		API	NET PROPRIATIONS				LAPSED PROPRIATION AUTHORITY	JUNE 30, 2011 CONTINUING APPROPRIATION AUTHORITY		
\$	1,200	\$	119,100	\$	103,187	\$	15,913	\$	-	
	55		55		55		-		-	
\$	1,255	\$	119,155	\$	103,242	\$	15,913	\$	-	
\$	159,300	\$	20,142,400	\$	15,888,378	\$	4,254,022	\$	-	
	16,306		16,306		16,306		-		-	
	3,673,900		3,673,900		3,673,900		-		-	
\$	3,849,506	\$	23,832,606	\$	19,578,585	\$	4,254,022	\$	-	
<u>+</u>	-,	<u> </u>		•	,	·	.,,	<u> </u>		
\$	926,500	\$	926,500	\$	926,500	\$	-	\$	-	
\$	926,500	\$	926,500	\$	926,500	\$	-	\$ \$	-	
\$	65,400	\$	65,400	\$	65,400	\$	-	\$	-	
<u>\$</u> \$	65,400	<u>\$</u> \$	65,400	<u>\$</u> \$	65,400	<u>\$</u> \$	-	<u>\$</u> \$	-	
<u></u>										
\$	91,300	\$	2,739,100	\$	2,670,807	\$	68,293	\$	-	
	214,700		214,700		214,700		-		-	
\$	306,000	\$	2,953,800	\$	2,885,507	\$	68,293	\$	-	
\$	39,800	\$	5,893,200	\$	4,786,605	\$	1,106,595	\$	-	
	-		142,500		117,662		24,838		-	
\$	39,800	\$	6,035,700	\$	4,904,267	\$	1,131,433	\$	-	
•		•	444.000	•	04.405	•	00.575	•		
\$	-	\$	114,000	\$	24,425	\$	89,575	\$	-	
<u>^</u>	4,163	<u>^</u>	4,163	<u>^</u>	4,163	<u>^</u>	-	¢	-	
\$	4,163	\$	118,163	\$	28,588	\$	89,575	\$	-	
\$	420	\$	423,780	\$	419,373	\$	4,407	\$	-	
Ψ	180	Ψ	181,620	Ψ	179,732	Ψ	1,888	Ψ	-	
			1,631		1,631		1,000		-	
\$	1,631 2,231	\$	607,031	\$	600,736	\$	6,295	\$	-	
φ	2,231	Φ	007,031	<u>Ф</u>	000,730	Φ	0,295	φ		
¢	2,400	\$	382,000	¢	338,598	\$	43,402	¢		
\$		φ		\$		φ	40,402	\$	-	
\$	20 2,420	\$	20 382,020	\$	20 338,618	¢	43,402	\$	-	
Φ	2,420	Φ	382,020	Φ	338,018	\$	43,402	Φ	-	
\$	1,600	\$	205,000	\$	198,872	\$	6,128	\$	-	
Ψ	488	Ψ	488	Ψ	488	Ψ		Ψ		
\$	2,088	\$	205,488	\$	199,359	\$	6,128	\$	-	
-	2,000	.	_00,00	.	,	Ŧ	3,.23	-		

	JULY 1, 2010 CONTINUING APPROPRIATION AUTHORITY		GENERAL ROPRIATIONS	CAPITAL APPROPR	
ARIZONA BOARD OF OSTEOPATHIC EXAMINERS					
OSA 2048 OPERATING LUMP SUM APPROPRIATION	<u>\$</u> - \$-	\$	715,500	\$	-
TOTAL BOARD FUND	\$-	\$	715,500	\$	-
BOARD OF OCCUPATIONAL THERAPY EXAMINERS					
OTA 2263 OPERATING LUMP SUM APPROPRIATION	\$-	\$	141,700	\$	-
OTA 2263 OPERATING LUMP SUM APPROPRIATION	-		125,200		-
OTA 2263 ADMINISTRATIVE ADJUSTMENTS	- •	¢	- 266.900	¢	-
TOTAL OCCUPATIONAL THERAPY FUND	\$-	\$	266,900	\$	-
ARIZONA STATE BOARD OF PHARMACY					
PMA 2052 OPERATING LUMP SUM APPROPRIATION	\$-	\$	1,981,400	\$	-
PMA 2052 ADMINISTRATIVE ADJUSTMENTS	Ψ -	Ψ	-	Ŷ	-
PMA 2052 CONTROLLED SUB PRESCRIP MONITORING PRGRI			-		-
TOTAL ARIZONA STATE BOARD OF PHARMACY FUND	\$ -	\$	1,981,400	\$	-
	*		,,		
STATE BOARD OF PODIATRY EXAMINEERS					
POA 2055 OPERATING LUMP SUM APPROPRIATION	\$-	\$	144,500	\$	-
POA 2055 ADMINISTRATIVE ADJUSTMENTS	-	<u> </u>	-	<u>^</u>	-
TOTAL PODIATRY FUND	\$-	\$	144,500	\$	-
BOARD OF PHYSICAL THERAPY EXAMINERS					
PTA 2053 OPERATING LUMP SUM APPROPRIATION	\$-	¢	362,000	¢	_
TOTAL BOARD OF PHYSICAL THERAPY FUND	\$ -	\$	362,000	\$	
	Ψ	Ψ	002,000	Ψ	
STATE BOARD FOR PRIVATE POSTSECONDARY EDUCATION					
PVA 2056 OPERATING LUMP SUM APPROPRIATION	\$-	\$	337,100	\$	-
PVA 2056 ADMINISTRATIVE ADJUSTMENTS	-		-		-
TOTAL BD FOR PRIVATE POSTSECONDARY EDU FUND	\$-	\$	337,100	\$	-
BOARD OF RESPIRATORY CARE EXAMINERS					
RBA 2269 OPERATING LUMP SUM APPROPRIATION	\$-	\$	269,600	\$	_
RBA 2269 ADMINISTRATIVE ADJUSTMENTS	φ -	Ψ	209,000	Ψ	_
TOTAL BOARD OF RESPIRATORY CARE EXAMINERS	\$ -	\$	269,600	\$	<u> </u>
	*		,		
REGISTRAR OF CONTRACTORS					
RGA 2406 OPERATING LUMP SUM APPROPRIATION	\$-	\$	10,603,500	\$	-
RGA 2406 INCENTIVE PAY	-		113,700		-
RGA 2406 OFFICE OF ADMINISTRATIVE HEARING	-		1,009,000		-
RGA 2406 INFORMATION MANAGEMENT SYSTEM	-	<u>^</u>	506,500	<u> </u>	-
TOTAL REGISTRAR OF CONTRACTORS FUND	\$-	\$	12,232,700	\$	-
STRUCTURAL PEST CONTROL COMMISSION					
SBA 1050 SERVICE FEES INCREASE	\$-	\$	-	\$	-
TOTAL SERVICE FEES INCREASE FUND	\$-	\$	-	\$	-
-		-			
SBA 2050 OPERATING LUMP SUM APPROPRIATION	\$-	\$	2,300,000	\$	-
TOTAL STRUCTURAL PEST CONTROL COMM FUND	\$-	\$	2,300,000	\$	-
STATE BOARD OF PSYCHOLOGIST EXAMINERS SYA 2058 OPERATING LUMP SUM APPROPRIATION	¢	\$	330 000	\$	
SYA 2058 OPERATING LUMP SUM APPROPRIATION SYA 2058 OPERATING LUMP SUM APPROPRIATION	\$-	φ	330,000	φ	-
SYA 2058 OPERATING LOMP SUM APPROPRIATION SYA 2058 ADMINISTRATIVE ADJUSTMENTS	-		36,000		-
TOTAL BOARD OF PSYCHOLOGIST EXAMINERS FUND	\$ -	\$	366,000	\$	
	• -	Ψ	000,000	¥	-

SUPPLEMENTAL APPROPRIATIONS, MID-YEAR REVERSIONS AND ADJUSTMENTS		API	NET APPROPRIATIONS EXPENDITURES				LAPSED PROPRIATION AUTHORITY	JUNE 30, 2011 CONTINUING APPROPRIATION AUTHORITY		
\$	4,300	\$	719,800	\$	659,783	¢	60,017	\$		
\$	4,300	\$	719,800	<u>↓</u> \$	659,783	<u>\$</u> \$	60,017	\$		
<u> </u>	.,	<u> </u>	,	<u> </u>		<u> </u>		·		
\$	1,400	\$	143,100	\$	142,624	\$	476	\$	-	
	103,969		229,169		219,672		9,496		-	
<u>^</u>	684	<u>_</u>	684	<u>^</u>	684	<u>^</u>	-		-	
\$	106,053	\$	372,953	\$	362,980	\$	9,973	\$	-	
\$	13,600	\$	1,995,000	\$	1,701,468	\$	293,532	\$	-	
	1,787		1,787		1,787		-		-	
	350,000		350,000		350,000		-		-	
\$	365,387	\$	2,346,787	\$	2,053,255	\$	293,532	\$	-	
\$	1.100	\$	145.600	\$	121,840	\$	23,760	\$	-	
Ţ	30	Ţ	30	Ţ	30	·	-	·	-	
\$	1,130	\$	145,630	\$	121,870	\$	23,760	\$	-	
¢	2,300	¢	364,300	¢	341,041	¢	23,259	¢		
<u>\$</u> \$	2,300	<u>\$</u> \$	364,300	<u>\$</u> \$	341,041	<u>\$</u> \$	23,259	\$ \$		
+	2,000	<u> </u>	00 1,000	<u> </u>	011,011	—		Ψ		
\$	3,200	\$	340,300	\$	329,398	\$	10,902	\$	-	
\$	51 3,251	\$	51 340,351	\$	51 329,449	\$	- 10,902	\$		
<u> </u>	0,201	<u> </u>	010,001	<u>Ψ</u>	020,110	<u> </u>	10,002	Ψ		
\$	2,000	\$	271,600	\$	265,698	\$	5,902	\$	-	
\$	27 2,027	\$	27 271,627	\$	27 265,725	\$	- 5,902	\$		
Φ	2,021	φ	211,021	φ	203,725	Φ	5,902	φ		
\$	160,900	\$	10,764,400	\$	7,251,559	\$	3,512,841	\$	-	
	-		113,700		-		113,700		-	
	8,600		1,017,600		534,445		483,155		-	
\$	169,500	\$	506,500 12,402,200	\$	365,955 8,151,960	\$	140,545 4,250,240	\$		
•	,	<u> </u>	·_, · •_, _ • •	<u> </u>	-,	·	.,,	•		
\$	525,000	\$ \$	525,000	\$ \$	341,822	\$ \$	183,178	<u>\$</u> \$	-	
\$	525,000	\$	525,000	\$	341,822	\$	183,178	\$	-	
\$	31,500	\$	2,331,500	\$	1,726,836	\$	604,664	\$	-	
\$	31,500	\$ \$	2,331,500	\$ \$	1,726,836	\$ \$	604,664	\$ \$	-	
\$	1,900	\$	331,900	\$	302,143	\$	29,757	\$	-	
	-		36,000		25,082		10,918		-	
<u>_</u>	2,554	<u> </u>	2,554	-	2,554		-		-	
\$	4,454	\$	370,454	\$	329,779	\$	40,675	\$	-	

	JULY 1, 2010 CONTINUING APPROPRIATION AUTHORITY	GENERAL APPROPRIATIONS	CAPITAL OUTLAY APPROPRIATIONS
STATE BOARD OF TECHNICAL REGISTRATION TEA 2070 OPERATING LUMP SUM APPROPRIATION	\$-	\$ 1,756,400	\$ -
TEA 2070 ADMINISTRATIVE ADJUSTMENTS	-	-	<u> </u>
TOTAL TECHNICAL REGISTRATION FUND	\$-	\$ 1,756,400	\$-
RESIDENTIAL UTILITY CONSUMER OFFICE			
UOA 2175 OPERATING LUMP SUM APPROPRIATION	\$-	\$ 1,163,700	\$-
UOA 2175 ADMINISTRATIVE ADJUSTMENTS	-	-	-
UOA 2175 PROFESSIONAL WITNESSES	-	145,000	-
UOA 2175 PROFESSIONAL WITNESSES FY09-10	85,659	-	-
UOA 2175 PROFESSIONAL WITNESSES FY08-09	113,849	-	-
UOA 2175 PROFESSIONAL WITNESSES FY07-08	87,755	-	-
UOA 2175 PROFESSIONAL WITNESSES FY06-07 UOA 2175 PROFESSIONAL WITNESSES FY05-06	9,308	-	-
UOA 2175 PROFESSIONAL WITNESSES F105-06	14,976 2,988	-	-
TOTAL RESIDENTIAL UTIL CONSUMER OFF RV FD	\$ 314,535	\$ 1,308,700	\$ -
	¢ 011,000	φ 1,000,100	÷
ARIZONA STATE VETERINARY MEDICAL EXAMINING BOARD			
VTA 2078 OPERATING LUMP SUM APPROPRIATION	\$-	\$ 470,400	\$-
VTA 2078 ADMINISTRATIVE ADJUSTMENTS	-	-	-
TOTAL VETERINARY MEDICAL EXAMINING BOARD FD	\$-	\$ 470,400	\$-
DEPARTMENT OF WEIGHTS AND MEASURES			
WMA 2226 OXYGENATED FUEL	\$-	\$ 785,800	\$-
WMA 2226 ADMINISTRATIVE ADJUSTMENTS	-	-	-
WMA 2226 VAPOR RECOVERY	-	638,400	-
WMA 2226 CASH TRANSFER TO GENERAL FUND	-	-	
TOTAL AIR QUALITY FUND	\$-	\$ 1,424,200	\$-
WMA 2285 GENERAL SERVICES	\$-	\$ 323,500	\$ -
WMA 2285 ADMINISTRATIVE ADJUSTMENTS	÷ -	• • • • • •	-
TOTAL MOTOR VEHICLE LIABILITY INS ENFORCEMENT	\$-	\$ 323,500	\$-
TOTAL INSPECTION AND DECUL ATION	¢ 0.474.005	¢ 400.005.400	¢
TOTAL INSPECTION AND REGULATION	\$ 2,174,995	<u>\$ 109,095,400</u>	<u>\$</u>
EDUCATION			
	•	•	•
EDA 1009 CASH TRANSFER BETWEEN FUNDS TOTAL SPECIAL EDUCATION FUND	<u> </u>	<u>\$</u> -	<u>\$</u> -
TOTAL SPECIAL EDUCATION FUND	φ -	φ <u>-</u>	φ -
EDA 2399 OPERATING LUMP SUM APPROPRIATION-ST BD	\$-	\$ 365,900	\$-
EDA 2399 OPERATING LUMP SUM APPROPRIATION-NON FP	Ψ -	φ 000,500 132,900	Ψ -
EDA 2399 TEACHER CERTIFICATION	-	1,784,800	-
EDA 2399 CASH TRANSFER TO GENERAL FUND	-	372,500	-
TOTAL TEACHER CERTIFICATION FUND	\$-	\$ 2,656,100	\$-
	<u> </u>		<u> </u>
EDA 2470 FAILING SCHOOL TUTORING-PROP 301 FY10-11	\$-	\$-	\$-
EDA 2470 FAILING SCHOOL TUTORING-PROP 301 FY09-10 EDA 2470 FAILING SCHOOL TUTORING-PROP 301 FY08-09	1,350,409	-	-
EDA 2470 FAILING SCHOOL TUTORING-PROP 301 FY08-09 EDA 2470 FAILING SCHOOL TUTORING PROP 301 FY07-08	35 142	-	-
TOTAL FAILING SCHOOL TOTORING PROP 301 PT07-08	\$ 1,350,586	<u>-</u> \$	- \$
		<u> </u>	

SUPPLEMENTAL APPROPRIATIONS, MID-YEAR REVERSIONS AND ADJUSTMENTS		AP	NET AF APPROPRIATIONS EXPENDITURES				LAPSED PROPRIATION AUTHORITY	JUNE 30, 2011 CONTINUING APPROPRIATION AUTHORITY		
\$	14,400	\$	1,770,800	\$	1,550,821	\$	219,979	\$	-	
\$	7,855	¢	7,855	\$	7,855	\$	- 219,979	\$	-	
φ	22,200	\$	1,778,655	<u>Ф</u>	1,558,676	φ	219,979	Φ	-	
\$	8,700	\$	1,172,400	\$	958,897 942	\$	213,503	\$	-	
	942		942 145,000		942 5,683		-		- 139,317	
	-		85,659		5,005		-		85,659	
			113,849		- 17,221				96,628	
	_		87,755		74,201		_		13,554	
	-		9,308		9,308		-		- 10,004	
	-		14,976		14,976		-		-	
	-		2,988		2,988		-		-	
\$	9,642	\$	1,632,876	\$	1,084,215	\$	213,503	\$	335,158	
\$	2,700	\$	473,100	\$	445,515	\$	27,585	\$	-	
	302		302		302		-		-	
\$	3,002	\$	473,402	\$	445,817	\$	27,585	\$	-	
\$	5,850	\$	791,650	\$	730,410	\$	61,240	\$	-	
	15,395		15,395		15,395		-		-	
	5,850		644,250		584,513		59,737		-	
\$	108,600 135,695	\$	108,600 1,559,895	\$	108,600 1,438,918	\$	- 120,977	\$		
Ψ	100,000	Ψ	1,000,000	Ψ	1,430,310	Ψ	120,011	Ψ		
\$	700	\$	324,200	\$	322,370	\$	1,830	\$	-	
	1,367		1,367		1,367		-		-	
\$	2,067	\$	325,567	\$	323,738	\$	1,830	\$	-	
\$	9,338,961	\$	120,609,356	\$	102,612,717	\$	15,597,950	\$	2,398,688	
\$ \$ \$ \$	1,520,200 1,520,200 2,800 1,000 13,300 - 17,100 1,500,000 - -	\$ \$ \$ \$	1,520,200 1,520,200 368,700 133,900 1,798,100 372,500 2,673,200 1,500,000 1,350,409 35	\$ \$ \$	1,520,200 1,520,200 368,700 133,900 1,798,100 372,500 2,673,200 151,932 1,350,409 (103)	\$ \$ \$		\$ \$ \$ \$	- - - - - - - - - - - - - - - - - - -	
	-		142		142				-	
\$	1,500,000	\$	2,850,586	\$	1,502,380	\$	-	\$	1,348,206	

		AF	JULY 1, 2010 CONTINUING PPROPRIATION AUTHORITY	APP	GENERAL PROPRIATIONS		AL OUTLAY PRIATIONS
	MISSION FOR POSTSECONDARY EDUCATION						
	2405 OPERATING LUMP SUM APPROPRIATION	\$	-	\$	405,600	\$	-
	2405 ADMINISTRATIVE ADJUSTMENTS		-		-		-
	2405 FAMILY COLLEGE SAVINGS PROGRAM		-		153,000		-
	2405 AZ MINORITY ED POLICY ANALYSIS CENTER		-		100,400		-
	2405 ARIZONA COLLEGE AND CAREER GUIDE 2405 TWELVE PLUS PARTNERSHIP		-		21,200		-
	2405 LEVERAGING EDUCATIONAL ASSISTANCE PRTSHP		-		130,900 3,043,700		-
r LA	TOTAL POSTSECONDARY EDUCATION FUND	\$	-	\$	3,854,800	\$	-
тоти		¢	4 250 500	¢	6 540 000	¢	
1014		ð	1,350,586	\$	6,510,900	\$	-
PRO	TECTION AND SAFETY						
AUTO	MOBILE THEFT AUTHORITY						
ATA	2060 OPERATING LUMP SUM APPROPRIATION	\$	-	\$	632,700	\$	-
ATA	2060 AUTOMOBILE THEFT AUTHORITY GRANTS		-		4,457,500		-
	2060 REIMBURSABLE PROGRAMS		-		50,000		-
AIA	2060 CASH TRANSFER TO GENERAL FUND TOTAL AUTO THEFT AUTHORITY FUND	\$		\$	- 5,140,200	\$	
		·			-, -,	<u>,</u>	
	ARTMENT OF CORRECTIONS						
-	2088 PRIVATE PRISON PER DIEM	\$	-	\$	29,017,600	\$	-
DCA	2088 ADMINISTRATIVE ADJUSTMENTS	¢	-	^	-	<u></u>	-
	TOTAL CORRECTIONS FUND	\$	-	\$	29,017,600	\$	-
DCA	2204 OPERATING LUMP SUM APPROPRIATION	\$	-	\$	554,400	\$	-
	TOTAL ALCOHOL ABUSE TREATMENT FUND	\$	-	\$	554,400	\$	-
		¢		¢	400.000	¢	
DCA	2379 OPERATING LUMP SUM APPROPRIATION TOTAL TRANSITION PROGRAM FUND	<u>\$</u> \$		<u>\$</u> \$	180,000 180,000	<u>\$</u> \$	
		Ψ		Ψ	100,000	Ψ	_
	2383 OPERATING LUMP SUM APPROPRIATION	\$	-	\$	555,000	\$	-
DCA	2383 ADMINISTRATIVE ADJUSTMENTS TOTAL TRANSITION SERVICES FUND	\$		\$	- 555,000	\$	<u> </u>
		Ψ		Ψ	333,000	Ψ	
DCA	2504 OPERATING LUMP SUM APPROPRIATION	\$	-	\$	11,499,400	\$	-
	TOTAL PRISON CONSTRUCTION & OPERATIONS FUND	\$	-	\$	11,499,400	\$	-
DEPA	ARTMENT OF JUVENILE CORRECTIONS						
DJA	2281 OPERATING LUMP SUM APPROPRIATION	\$	-	\$	556,000	\$	-
DJA	2281 CASH TRANSFER TO GENERAL FUND	·	-	·	130,600	·	-
	TOTAL JUVENILE CORRECTIONS CJEF DISTRIBUTION	\$	-	\$	686,600	\$	-
D.IA	2323 OPERATING LUMP SUM APPROPRIATION	\$	_	\$	2,281,000	\$	-
	2323 ADMINISTRATIVE ADJUSTMENTS	Ψ	-	Ψ	- 2,201,000	Ψ	-
20/1	TOTAL STATE EDUCATION FD FOR COMMITTED YOUTH	\$	-	\$	2,281,000	\$	-
ARIZ	ONA CRIMINAL JUSTICE COMMISSION						
	2134 OPERATING LUMP SUM APPROPRIATION	\$	-	\$	402,500	\$	-
	2134 STATE AID TO COUNTY ATTORNEYS	Ŧ	-	Ŧ	78,900	Ŧ	-
	2134 STATE AID TO INDIGENT DEFENSE		-		74,900		-
	2134 VICTIM COMPENSATION & ASSISTANCE		-		72,300		-
	2134 CASH TRANSFER TO GENERAL FUND		-		-		-
	TOTAL CRIMINAL JUSTICE ENHANCEMENT FUND	\$	-	\$	628,600	\$	-
		-					

MID-YEAR REVERSIONS AND NET ADJUSTMENTS APPROPRIATIONS EXPENDITURES	LAPSED APPROPRIATION AUTHORITY	JUNE 30, 2011 CONTINUING APPROPRIATION AUTHORITY		
\$ 2,700 \$ 408,300 \$ 288,790 \$	119,510	\$-		
64 64 64	119,510	φ -		
- 153,000 153,000	-	-		
- 100,400 13,000	- 86,905	-		
- 21,200 70	21,130			
- 130,900 28,673	102,227	-		
- 3,043,700 2,392,201	651,499	-		
\$ 2,764 \$ 3,857,564 \$ 2,876,293 \$	981,271	\$ -		
	301,271	Ψ		
<u>\$ 3,040,064</u> <u>\$ 10,901,550</u> <u>\$ 8,572,073</u> <u>\$</u>	981,271	<u>\$ 1,348,206</u>		
\$ 6,700 \$ 639,400 \$ 445,903 \$	193,497	\$ -		
- 4,457,500 3,838,029	619,471	-		
- 50,000 -	50,000	-		
881,700 881,700 881,700	-	-		
\$ 888,400 \$ 6,028,600 \$ 5,165,632 \$	862,968	\$-		
\$ - \$ 29,017,600 \$ 23,010,748 \$	6,006,852	\$-		
1,387,383 1,387,383 1,387,383	0,000,032	Ψ -		
\$ 1,387,383 \$ 30,404,983 \$ 24,398,131 \$	6,006,852	\$ -		
	0,000,002	Ŷ		
\$ <u>-</u> \$ 554,400 \$ - \$	554,400	\$ -		
\$ 554,400 \$ - \$ \$ - \$ 554,400 \$ - \$	554,400	<u>\$</u> - \$-		
<u>\$ - \$ 180,000 \$ 180,000 \$</u>	-	\$-		
\$ 180,000 \$ 180,000 \$ \$ - \$ 180,000 \$ \$ 180,000 \$	-	\$-		
\$ - \$ 555,000 \$ 555,000 \$	-	\$-		
18,481 18,481 18,481	-	-		
\$ 18,481 \$ 573,481 \$ 573,481 \$	-	\$ -		
\$	4 000 000	¢		
\$ 11,499,400 \$ 7,499,400 \$ \$ - \$ 11,499,400 \$ 7,499,400 \$	4,000,000 4,000,000	<u>\$</u> - \$-		
ψ - ψ - $(1,+33,+00)$ ψ - $(1,+33,+00)$ ψ	4,000,000	φ		
\$ - \$ 556,000 \$ 551,596 \$	4,404	\$-		
- 130,600 130,600	-			
\$ 686,600 \$ 682,196 \$	4,404	\$-		
\$ 24,000 \$ 2,305,000 \$ 2,170,847 \$	134,153	\$-		
	-	÷ -		
\$ 24,000 \$ 2,305,000 \$ 2,170,847 \$	134,153	\$-		
\$ 230,000 \$ 632,500 \$ 590,853 \$	41,647	\$-		
(78,900)	-	-		
(74,900)	-	-		
	-	-		
2,264,400 2,264,400 2,264,400	-			
\$ 2,268,300 \$ 2,896,900 \$ 2,855,253 \$	41,647	\$-		

		JULY 1, 2010 CONTINUING APPROPRIATION AUTHORITY	APF	GENERAL PROPRIATIONS	-	OUTLAY
JCA	2198 VICTIM COMPENSATION & ASSISTANCE	\$-	\$	3,792,500	\$	-
JCA	2198 CASH TRANSFER TO GENERAL FUND TOTAL VICTIMS COMPENSATION & ASSISTANCE FUND	-	\$	- 3,792,500	\$	-
10.4		¢	¢		¢	
JCA	2280 OPERATING LUMP SUM APPROPRIATION 2280 VICTIM COMPENSATION & ASSISTANCE	\$-	\$	- 235,200	\$	-
JCA	2280 CASH TRANSFER TO GENERAL FUND TOTAL RESOURCE CENTER FUND	-	\$	- 235,200	\$	-
ICA	2443 STATE AID TO COUNTY ATTORNEYS	\$ -	\$	973,600	\$	
	2443 CASH TRANSFER TO GENERAL FUND	φ - -		-		-
	TOTAL STATE AID TO COUNTY ATTORNEYS FUND	\$	\$	973,600	\$	-
	2445 STATE AID TO INDIGENT DEFENSE	\$ -	\$	700,300	\$	-
JCA	2445 CASH TRANSFER TO GENERAL FUND TOTAL STATE AID TO INDIGENT DEFENSE FUND	- \$	\$	700,300	\$	-
DEP	ARTMENT OF EMERGENCY AND MILITARY AFFAIRS					
	2138 OFF SITE NUCLEAR EMERGENCY FY91-92	\$ 1,708	\$ \$	-	\$	-
	TOTAL NUCLEAR EMERGENCY MANAGEMENT FUND	\$ 1,708	\$	-	\$	-
		\$ -	\$	132,700	\$	-
MAA	3031 CASH TRANSFER TO GENERAL FUND TOTAL EMERGENCY RESPONSE FUND	- \$	\$	- 132,700	\$	-
DEP	ARTMENT OF PUBLIC SAFETY					
	2030 OPERATING LUMP SUM APPROPRIATION	\$-	\$	41,256,000	\$	-
	TOTAL STATE HIGHWAY FUND	\$-	\$ \$	41,256,000	\$	-
PSA	2032 OPERATING LUMP SUM APPROPRIATION	\$-	\$	18,323,600	\$	-
-	2032 MOTOR VEHICLE FUEL	-		231,300		-
PSA	2032 CASH TRANSFER TO GENERAL FUND TOTAL ARIZONA HIGHWAY PATROL FUND	- \$ -	\$	- 18,554,900	\$	-
		<u>^</u>	¢	4 504 000	¢	
PSA	2108 OPERATING LUMP SUM APPROPRIATION TOTAL SAFETY ENFORCE & TRANS INFRASTRUCTURE	<u> </u>	<u>\$</u> \$	1,504,600 1,504,600	<u>\$</u> \$	
		·	<u> </u>	,,	-	
	2282 OPERATING LUMP SUM APPROPRIATION 2282 CASH TRANSFER TO GENERAL FUND	\$-	\$	833,700	\$	-
FSA	TOTAL CRIME LABORATORY ASSESSMENT FUND	- \$	\$	833,700	\$	-
PSA	2286 OPERATING LUMP SUM APPROPRIATION	\$ -	\$	3,021,300	\$	-
-	TOTAL AZ AUTOMATED FINGERPRINT ID SYSTEM FUND		\$	3,021,300	\$	-
	2337 OPERATING LUMP SUM APPROPRIATION	\$ -	\$	3,042,400	\$	-
-	2337 DNA TESTING	-		-		-
	2337 DNA TESTING FY08-09 2337 DNA TESTING FY07-08	230,451 938,531		-		-
-	2337 DNA TESTING FY07-08 2337 DNA TESTING FY03-04	678,704		-		-
	2337 DNA TESTING FY02-03	1,258,331		-		-
PSA	2337 CASH TRANSFER TO GENERAL FUND			-		
	TOTAL AZ DNA IDENTIFICATION SYSTEM FUND	\$ 3,106,017	\$	3,042,400	\$	-

APP REV	PPLEMENTAL PROPRIATIONS, MID-YEAR VERSIONS AND DJUSTMENTS	AP	NET PROPRIATIONS	E	XPENDITURES		LAPSED PROPRIATION LUTHORITY	(AP	UNE 30, 2011 CONTINUING PROPRIATION AUTHORITY
\$	- 456,300	\$	3,792,500 456,300	\$	3,093,516 456,300	\$	698,984 -	\$	-
\$	456,300	\$	4,248,800	\$	3,549,816	\$	698,984	\$	-
\$	235,200 (235,200)	\$	235,200	\$	128,488	\$	106,712	\$	-
	293,000		293,000		293,000		-		-
\$	293,000	\$	528,200	\$	421,488	\$	106,712	\$	-
\$	-	\$	973,600	\$	973,600	\$	-	\$	-
\$	78,900 78,900	\$	78,900 1,052,500	\$	78,900 1,052,500	\$		\$	-
φ	78,900	φ	1,032,500	φ	1,052,500	φ	-	φ	-
\$	- 374,900	\$	700,300 374,900	\$	700,300 374,900	\$	-	\$	-
\$	374,900	\$	1,075,200	\$	1,075,200	\$		\$	
			4 700						4 700
<u>\$</u> \$	-	<u>\$</u> \$	1,708	<u>\$</u> \$	-	<u>\$</u> \$	-	<u>\$</u> \$	1,708
Þ	-	þ	1,708	\$	-	φ	-	\$	1,708
\$	-	\$	132,700	\$	411	\$	132,289	\$	-
	105,239		105,239		105,239		-		-
\$	105,239	\$	237,939	\$	105,650	\$	132,289	\$	-
\$	265,200	\$	41,521,200	\$	41,521,200	\$	-	\$	-
\$	265,200	\$ \$	41,521,200	\$ \$	41,521,200	\$ \$	-	\$ \$	-
\$	144,400	\$	18,468,000	\$	17,577,316	\$	890,684	\$	
Ψ	-	Ψ	231,300	Ψ	231,300	Ψ	- 000,004	Ψ	-
	1,876,700		1,876,700		1,876,700		_		-
\$	2,021,100	\$	20,576,000	\$	19,685,316	\$	890,684	\$	-
<u>^</u>		<u>^</u>		<u>^</u>		^		<u>^</u>	
\$ \$	14,200	\$ \$	1,518,800	\$	1,518,800	\$	-	\$ \$	-
φ	14,200	φ	1,518,800	\$	1,518,800	\$	-	φ	-
\$	38,800	\$	872,500	\$	664,078	\$	208,422	\$	-
	250,000		250,000		250,000				-
\$	288,800	\$	1,122,500	\$	914,078	\$	208,422	\$	-
\$	2,400	\$	3,023,700	\$	2,711,565	\$	312,135	\$	-
\$ \$	2,400	\$ \$	3,023,700	\$ \$	2,711,565	\$ \$	312,135	\$ \$	-
¢	11.000	¢	2.050.000	¢	2.050.000	¢		¢	
\$	14,200	\$	3,056,600	\$	3,056,600	\$	-	\$	-
	980,000		980,000		980,000		-		-
	-		230,451		-		-		230,451
	-		938,531		-		-		938,531 678 704
	-		678,704 1,258,331		-		-		678,704 1 258 331
	- 2,460,000		2,460,000		- 2,460,000		-		1,258,331
\$		\$		\$		\$		\$	3 106 017
\$	3,454,200	\$	9,602,617	\$	6,496,600	\$	-	\$	3,106,01

	A	JULY 1, 2010 CONTINUING PPROPRIATION AUTHORITY	AP	GENERAL PROPRIATIONS		TAL OUTLAY
PSA 2390 PHOTO ENFORCEMENT FUND-DPS OPERATING		-	\$	11,084,100	\$	-
PSA 2390 PHOTO ENFORCEMENT-ADMIN OFFICE OF COL	-	-		4,056,600		-
PSA 2390 PHOTO ENFORCEMENT-GENERAL FUND REVER		-	¢	-	¢	-
TOTAL PHOTO ENFORCEMENT FUND	\$	-	\$	15,140,700	\$	-
PSA 2391 PUBLIC SAFETY EQUIPMENT FY10-11	\$	_	\$		\$	_
PSA 2391 PUBLIC SAFETY EQUIPMENT FY09-10	Ψ	2,728,719	Ψ	-	Ψ	-
PSA 2391 PUBLIC SAFETY EQUIPMENT FY08-09		2,500,000		-		-
TOTAL PUBLIC SAFETY EQUIPMENT FUND	\$	5,228,719	\$	-	\$	-
PSA 2394 OPERATING LUMP SUM APPROPRIATION	\$	-	\$	11,127,200	\$	-
PSA 2394 CASH TRANSFER TO GENERAL FUND		-		-		-
TOTAL CRIME LABORATORY OPERATIONS FUND	\$	-	\$	11,127,200	\$	-
PSA 2479 OPERATING LUMP SUM APPROPRIATION	<u>\$</u> \$	-	<u>\$</u> \$	205,000	<u>\$</u> \$	-
TOTAL MOTORCYCLE SAFETY EDUCATION FUND	\$	-	\$	205,000	\$	-
PSA 2510 OPERATING LUMP SUM APPROPRIATION	\$		\$	1,823,300	\$	
PSA 2510 CASH TRANSFER TO GENERAL FUND	Ψ	-	Ψ	1,023,300	Ψ	-
TOTAL PARITY COMPENSATION FUND	\$	-	\$	1,823,300	\$	-
	+		<u> </u>	.,,	•	
PSA 3113 OPERATING LUMP SUM APPROPRIATION	\$	-	\$	78,626,200	\$	-
TOTAL HIGHWAY USER REVENUE FUND	\$	-	\$	78,626,200	\$	-
PSA 3123 ADMINISTRATIVE ADJUSTMENTS	\$	-	\$	-	\$	-
TOTAL ANTI-RACKETEERING REVOLVING FUND	\$	-	\$	-	\$	-
PSA 3702 OPERATING LUMP SUM APPROPRIATION	\$	-	\$	2,863,100	\$	-
PSA 3702 CASH TRANSFER TO GENERAL FUND TOTAL CRIMINAL JUSTICE ENHANCEMENT FUND	\$	-	\$	2,863,100	\$	-
TOTAL CRIMINAL JUSTICE ENHANCEMENT FOND	ψ		Ψ	2,005,100	ψ	
TOTAL PROTECTION AND SAFETY	\$	8,336,444	\$	234,375,500	\$	-
TRANSPORTATION	_					
	-					
		4 700	¢		¢	
DTA 2005 GRAND CANYON AIRPORT MOD HOUSING FY06 DTA 2005 BUILDING RENEWAL FY07-08	-07 \$	4,726	\$	-	\$	-
DTA 2005 GRD CNYN AIRPORT RESTROOM REN FY07-08		24,918 155,720		-		-
DTA 2005 BUILDING RENEWAL FY08-09		12,335		-		-
DTA 2005 BUILDING RENEWAL FY09-10		50,000		-		-
DTA 2005 BUILDING RENEWAL FY10-11		-		-		50,000
DTA 2005 OPERATING LUMP SUM APPROPRIATION		-		1,606,500		-
DTA 2005 ADMINISTRATIVE ADJUSTMENTS		-		-		-
DTA 2005 AIRPORT PLANNING AND DEVELOPMENT FY10-	11	-		-		-
DTA 2005 AIRPORT PLANNING AND DEVELOPMENT FY09-	10	17,671,756		-		-
DTA 2005 AIRPORT PLANNING AND DEVELOPMENT FY08-	09	16,067,335		-		-
DTA 2005 AIRPORT PLANNING AND DEVELOPMENT FY07-	08	8,665,445		-		-
DTA 2005 CASH TRANSFER TO GENERAL FUND	*	-	<u>_</u>	-	<u></u>	-
TOTAL STATE AVIATION FUND	\$	42,652,236	\$	1,606,500	\$	50,000
	¢	000 440	¢		¢	
DTA 2030 SURPRISE MOTOR VEHICLE DIVISION FY06-07 DTA 2030 ASPHALT STORAGE TANKS FY06-07	\$	892,410 112,816	\$	-	\$	-
DTA 2030 DE-ICER BUILDINGS FY06-07		11,434		-		-

	SUPPLEMENTAL APPROPRIATIONS, MID-YEAR REVERSIONS AND ADJUSTMENTS	AF	NET PROPRIATIONS	E			LAPSED PROPRIATION AUTHORITY		JUNE 30, 2011 CONTINUING PPROPRIATION AUTHORITY
\$		\$	11,084,100	\$	2,378,950	\$	8,705,150	\$	
φ	- 1,273,500	φ	5,330,100	φ	1,403,651	φ	3,926,449	φ	-
							3,920,449		-
\$	14,125,000 15,398,500	¢	14,125,000 30,539,200	¢	14,125,000 17,907,601	\$	- 12,631,599	\$	
ψ	13,390,300	\$	30,339,200	\$	17,307,001	ψ	12,031,399	Ψ	
¢	4 000 000	¢	1 000 000	¢	4 000 000	¢		¢	
\$	1,200,000	\$	1,200,000	\$	1,200,000	\$	-	\$	-
	-		2,728,719		-		-		2,728,719
\$	1,200,000	\$	2,500,000 6,428,719	\$	1,200,000	¢	-	\$	2,500,000 5,228,719
φ	1,200,000	φ	0,420,719	φ	1,200,000	\$	-	φ	5,226,719
۴		¢	44 407 000	¢	40.000.000	¢	1 000 000	¢	
\$	-	\$	11,127,200	\$	10,098,600	\$	1,028,600	\$	-
¢	3,554,700 3,554,700	¢	3,554,700	¢	3,554,700	¢	1 029 600	\$	-
\$	3,354,700	\$	14,681,900	\$	13,653,300	\$	1,028,600	φ	-
¢		¢	005 000	¢	00.000	¢	404.040	¢	
\$ \$	-	<u>\$</u> \$	205,000	<u>\$</u> \$	20,390	<u>\$</u> \$	184,610	<u>\$</u> \$	-
Э	-	Þ	205,000	Þ	20,390	Þ	184,610	Þ	-
•		•	4 000 000	•	4 405 000	•	000.000	•	
\$	-	\$	1,823,300	\$	1,485,300	\$	338,000	\$	-
¢	1,000,000 1,000,000	¢	1,000,000	\$	1,000,000	¢	- 338,000	\$	-
\$	1,000,000	\$	2,823,300	Þ	2,485,300	\$	338,000	Þ	-
•	500 500	•	70.045 700	•	70 045 700	•		•	
<u>\$</u> \$	589,500 589,500	<u>\$</u> \$	79,215,700 79,215,700	<u>\$</u> \$	79,215,700 79,215,700	<u>\$</u> \$	-	<u>\$</u> \$	-
φ	569,500	Φ	79,215,700	φ	79,215,700	φ	-	φ	-
¢	0 000 000	¢	0.000.000	¢	0.000.000	¢		¢	
<u>\$</u> \$	3,000,000	<u>\$</u> \$	3,000,000	<u>\$</u> \$	3,000,000	<u>\$</u> \$	-	<u>\$</u> \$	
φ	3,000,000	Φ	3,000,000	φ	3,000,000	φ	-	φ	
۴	22,400	¢	2 000 500	¢	2 990 500	¢		¢	
\$	23,400 450,000	\$	2,886,500 450,000	\$	2,886,500 450,000	\$	-	\$	-
\$	450,000	\$	3,336,500	\$	3,336,500	\$		\$	
Ψ	+70,400	Ψ	3,330,300	Ψ	3,330,300	Ψ		Ψ	_
\$	37,156,902	\$	279,868,846	\$	243,395,943	\$	28,136,459	\$	8,336,444
\$	-	\$	4,726	\$	-	\$	-	\$	4,726
	-		24,918		24,918		-		-
	-		155,720		161		-		155,559
	-		12,335		10,886		-		1,449
	-		50,000		47,000		-		3,000
	-		50,000		36,584		-		13,416
	35,700		1,642,200		1,585,443		56,757		-
	917		917		917		-		-
	22,477,700		22,477,700		11,712,382		-		10,765,318
	-		17,671,756		-		-		17,671,756
	-		16,067,335		-		-		16,067,335
	-		8,665,445		-		-		8,665,445
	3,868,200		3,868,200		3,868,200		-		-
\$	26,382,517	\$	70,691,253	\$	17,286,490	\$	56,757	\$	53,348,004
\$	-	\$	892,410	\$	-	\$	-	\$	892,410
	-		112,816		-		-		112,816
	-		11,434		-		-		11,434

		JULY 1, 2010 CONTINUING APPROPRIATION AUTHORITY	GENERAL APPROPRIATIONS	CAPITAL OUTLAY APPROPRIATIONS
DTA	2030 SPRINKLERS/FIRE ALARMS FY05-06	177,926	-	-
DTA	2030 ASBESTOS & LEAD INSPECTIONS FY02-03	589,466	-	-
DTA	2030 ASBESTOS & LEAD INSPECTIONS FY01-02	94,798	-	-
DTA	2030 BUILDING RENEWAL FY06 - 07	129,000	-	-
DTA	2030 BUILDING RENEWAL FY07-08	2,401	-	-
DTA	2030 BUILDING RENEWAL FY08-09	58,587	-	-
DTA	2030 BUILDING RENEWAL FY09-10	130,473	-	-
DTA	2030 BUILDING RENEWAL FY10-11	-	-	1,000,000
DTA	2030 HIGHWAY TO DPS TRANSFER - DOUBLE LOAD	-	41,256,000	-
DTA	2030 OPERATING LUMP SUM APPROPRIATION	-	184,648,700	-
DTA	2030 ADMINISTRATIVE ADJUSTMENTS	-	-	-
DTA	2030 MVD SECURITY ENHANCEMENT ISSUES FY02-03	715,687	-	-
DTA	2030 HIGHWAY MAINTENANCE FY10-11	-	132,605,900	-
DTA	2030 HIGHWAY MAINTENANCE	41,824,664	-	-
DTA	2030 STATEWIDE HIGHWAY CONSTRUCTION FY10-11	-	-	-
DTA	2030 STATEWIDE HIGHWAY CONSTRUCTION FY09-10	75,207,460	-	-
DTA	2030 STATEWIDE HIGHWAY CONSTRUCTION FY08-09	20,031,322	-	-
DTA	2030 STATEWIDE HIGHWAY CONSTRUCTION FY07-08	1,476	-	-
DTA	2030 FRAUD INVESTIGATION	-	745,000	-
DTA	2030 ABANDONED VEHICLE ADMINISTRATION	-	1,002,900	-
DTA	2030 MOTOR CARRIER TOWING REGULATION FY04-05	11,108	-	-
DTA	2030 NEW THIRD PARTY FUNDING	-	522,600	-
DTA	2030 ATTORNEY GENERAL LEGAL SERVICES	-	2,874,900	-
	TOTAL STATE HIGHWAY FUND	\$ 139,991,028	\$ 363,656,000	\$ 1,000,000
DTA	2108 OPERATING LUMP SUM APPROPRIATION	\$-	\$ 1,288,200	\$-
DTA	2108 ADMINISTRATIVE ADJUSTMENTS	-	-	-
DTA	2108 HIGHWAY MAINTENANCE FY10-11	-	558,700	-
DTA	2108 HIGHWAY MAINTENANCE	3	-	-
DTA	2108 SEF TO DPS TRANSFER - DOUBLE LOAD	-	1,504,600	-
DTA	2108 ALT TRUCK RTE-DOUGLAS CHINO RD FY03-04	250,000	-	-
	TOTAL SAFETY ENFORCE & TRANS INFRASTRUCTURE	\$ 250,003	\$ 3,351,500	\$-
	2226 OPERATING LUMP SUM APPROPRIATION 2226 ADMINISTRATIVE ADJUSTMENTS	\$	\$ 72,700	\$
2	TOTAL AIR QUALITY FUND	\$-	\$ 72,700	\$-
	2272 OPERATING LUMP SUM APPROPRIATION	\$-	\$ 1,388,700	\$ -
	2272 OF ERATING LOW ADJUSTMENTS	Ψ -	φ 1,000,700	Ψ -
	2272 NEW THIRD PARTY FUNDING	_	72,300	_
	2272 CASH TRANSFER TO GENERAL FUND		-	
BIN	VEHICLE INSP AND TITLE ENFORCEMENT FUND	\$-	\$ 1,461,000	\$ -
DT 4		¢	¢	۴
	2285 CASH TRANSFER TO WMA	\$-	\$ 323,500	\$-
	2285 OPERATING LUMP SUM APPROPRIATION	-	975,900	-
	2285 NEW THIRD PARTY FUNDING	-	101,700	-
DIA	2285 CASH TRANSFER TO GENERAL FUND TOTAL MOTOR VEHICLE LIABILITY INS ENFORCEMENT	-	-	
	TOTAL MOTOR VEHICLE LIADILITY INS ENFORCEMENT	ψ -	ψ 1,401,100	Ψ -
	2422 OPERATING LUMP SUM APPROPRIATION	\$-	\$ 145,400	\$
DIA	TOTAL DRIVING UNDER INFLUENCE ABATEMENT FD	\$	\$ 145,400 \$ 145,400	<u>\$</u> - \$-
		-	* 110,100	¥

SUPPLEMENTAL APPROPRIATIONS, MID-YEAR REVERSIONS AND ADJUSTMENTS	NET APPROPRIATIONS	EXPENDITURES	LAPSED APPROPRIATION AUTHORITY	JUNE 30, 2011 CONTINUING APPROPRIATION AUTHORITY
-	177,926	3,430	-	174,496
-	589,466	-	-	589,466
-	94,798	-	-	94,798
-	129,000	-	-	129,000
-	2,401	2,401	-	-
-	58,587	58,026	-	560
-	130,473	116,650	-	13,823
-	1,000,000	328,500	-	671,500
265,200	41,521,200	41,521,200	-	-
2,585,500	187,234,200	172,909,772	14,324,428	-
97,611	97,611	97,611	-	-
-	715,687	-	-	715,687
753,100	133,359,000	114,276,012	-	19,082,988
-	41,824,664	12,140,207	29,684,457	-
180,594,000	180,594,000	180,083,869	-	510,131
-	75,207,460	-	-	75,207,460
-	20,031,322	-	-	20,031,322
-	1,476	-	-	1,476
8,900	753,900	401,429	352,471	-
18,600	1,021,500	689,449	332,051	-
-	11,108	-	-	11,108
8,100	530,700	252,863	277,837	-
20,700	2,895,600	2,169,975	725,625	-
\$ 184,351,711	\$ 688,998,740	\$ 525,051,393	\$ 45,696,869	\$ 118,250,475
\$ 19,300	\$ 1,307,500	\$ 1,095,220	\$ 212,280	\$-
85	85	85	-	-
-	558,700	552,554	-	6,146
-	3	-	3	-
14,200	1,518,800	1,518,800	-	-
-	250,000	-	-	250,000
\$ 33,585	\$ 3,635,088	\$ 3,166,658	\$ 212,283	\$ 256,146
\$ 1,300	\$ 74,000	\$ 28,275	\$ 45,725	\$ -
-	-		-	
\$ 1,300	\$ 74,000	\$ 28,275	\$ 45,725	\$
\$ 18,000 32	\$ 1,406,700 32	\$ 830,193 32	\$ 576,507	\$-
52	72,300	70,508	1,792	
235,400	235,400	235,400	1,752	
\$ 253,432	\$ 1,714,432	\$ 1,136,133	\$ 578,299	\$ -
+	· · · · · · ·	· , · · · , · · ·	· · · · · · · · · · · · · · · · · · ·	·
\$ 700	\$ 324,200	\$ 324,200	\$-	\$-
25,800	1,001,700	759,102	242,598	-
-	101,700	76,274	25,426	-
571,600	571,600	571,600		
\$ 598,100	\$ 1,999,200	\$ 1,731,176	\$ 268,024	\$-
¢ 0.700	¢ 440.400	¢ 440.400	<u> </u>	<u>_</u>
\$2,700 \$2,700	\$ 148,100 \$ 148,100	\$ 148,100 \$ 148,100	<u>+ -</u> \$ -	<u>\$</u> - \$-
ψ 2,700	ψ 140,100	ψ 140,100	Ψ -	Ψ -

		JULY 1, 2010 CONTINUING PPROPRIATION AUTHORITY	AP	GENERAL PROPRIATIONS	CAPITAL OUTLAY APPROPRIATIONS	
DTA 3113 OPERATING LUMP SUM APPROPRIATION	\$	-	\$	386,800	\$	-
DTA 3113 NEW THIRD PARTY FUNDING		-		233,600		-
DTA 3113 HURF TO DPS TRANSFER - DOUBLE LOAD TOTAL HIGHWAY USER REVENUE FUND	\$	-	\$	78,626,200	¢	-
TOTAL HIGHWAT USER REVENUE FUND	φ	-	φ	79,246,600	\$	-
TOTAL TRANSPORTATION	\$	182,893,267	\$	450,940,800	\$	1,050,000
NATURAL RESOURCES						
ARIZONA GAME AND FISH DEPARTMENT						
GFA 2027 PITTMAN-ROBERTSON/DINGELL-JOHNSON ACT	\$	-	\$	3,808,000	\$	-
GFA 2027 FLAGSTAFF SHOOTING RANGE DEV FY00-01		5,545		-		-
GFA 2027 TONTO CREEK HATCHERY IMPROVEMENT FY05-06		39		-		-
GFA 2027 YUMA OFFICE SECURITY SYSTEM FY06-07		30,000		-		-
GFA 2027 YUMA OFFICE FENCE FY06-07		10,000		-		-
GFA 2027 BUILDING RENEWAL FY08-09 GFA 2027 STATEWIDE PREVENTATIVE MAINT FY08-09		51,541 4		-		-
GFA 2027 STATEWIDE PREVENTATIVE MAINT F108-09 GFA 2027 BUILDING RENEWAL FY09-10		4 155,432		-		-
GFA 2027 REGIONAL PINETOP OFFICE CANOPIES FY09-10		30,000		-		-
GFA 2027 KEGIONAL FINETOF OF HEL CANONEST 109-10 GFA 2027 SHOOTING RANGE ACCESS IMPRVMENTS FY09-10		67,565		-		-
GFA 2027 STATEWIDE PREVENTATIVE MAINT FY09-10		2,799		-		-
GFA 2027 REGIONAL PINETOP OFFICE PAVING FY09-10		75,000		-		_
GFA 2027 BUILDING RENEWAL FY10-11		-		-		506,800
GFA 2027 SHOOTING RANGE ACCESS IMPROVE FY10-11		-		-		200,000
GFA 2027 STATEWIDE PREVENTATIVE MAINT FY10-11		-		-		30,000
GFA 2027 REGIONAL YUMA OFFICE PAVING FY10-11		-		-		60,000
GFA 2027 OPERATING LUMP SUM APPROPRIATION		-		30,381,300		-
GFA 2027 PERFORMANCE INCENTIVE PAY FY10-11		-		300,000		-
TOTAL GAME AND FISH FUND	\$	427,925	\$	34,489,300	\$	796,800
GFA 2079 LOWER COLORADO MULTI-SPECIES CONSERVATN	\$	-	\$	350,000	\$	-
GFA 2079 BOAT SHADE CANOPIES FY07-08		46,342		-		-
GFA 2079 BOAT REGISTRATION KIOSKS FY07-08		240,000		-		-
GFA 2079 WATERCRAFT GRANT PROGRAM		-		250,000		-
GFA 2079 WATERCRAFT SAFETY EDUCATION PROGRAM		-		1,175,000		-
GFA 2079 BOAT SHADE CANOPIES FY08-09		120,000		-		-
GFA 2079 BOAT REGISTRATION KIOSKS FY08-09		240,000		-		-
GFA 2079 RADIO TOWER FY09-10		250,000		-		-
GFA 2079 RADIO TOWER FY10-11		-		-		250,000
GFA 2079 OPERATING LUMP SUM APPROPRIATION		-		2,867,000		-
GFA 2079 PERFORMANCE INCENTIVE PAY FY10-11		-		46,800		-
GFA 2079 CASH TRANSFER TO GENERAL FUND	-	-		-		-
TOTAL WATERCRAFT LICENSING FUND	\$	896,342	\$	4,688,800	\$	250,000
GFA 2127 OPERATING LUMP SUM APPROPRIATION	\$	-	\$	332,000	\$	-
TOTAL GAME NON-GAME FISH	\$	-	\$	332,000	\$	-
GFA 2203 FLOOD WARNING SYSTEM FY06-07	\$	12,122	\$	-	\$	-
GFA 2203 FLAGSTAFF SHOOTING RANGE PLNG FY01-02		113,579		-		-
GFA 2203 FLAGSTAFF SHOOTING RANGE PLNG 02/03		499,900		-		-
GFA 2203 HEADQUARTERS SECURITY SYSTEM FY03-04		1		-		-
GFA 2203 LAKE HAVASU SHOOTING RANGE FY03-04		297,165		-		-
GFA 2203 TRI-STATE SHOOTING RANGE DEV. FY04-05		299,649		-		-

SUPPLEMENTAL APPROPRIATIONS, MID-YEAR REVERSIONS AND ADJUSTMENTS	AF	NET PROPRIATIONS			JUNE 30, 2011 CONTINUING APPROPRIATION AUTHORITY	
\$ -	\$	386,800	\$	164,852	\$ 221,948	\$ -
4,400		238,000		173,760	64,240	-
589,500		79,215,700		79,215,700	-	-
\$ 593,900	\$	79,840,500	\$	79,554,312	\$ 286,188	\$ -
\$ 212,217,245	\$	847,101,312	\$	628,102,539	\$ 47,144,145	\$ 171,854,625

-	\$	-	\$	3,808,000	\$	3,808,000	\$	-	\$
2,545		-		3,000		5,545		-	
39		-		-		39		-	
15,350		-		14,650		30,000		-	
-		-		10,000		10,000		-	
1,473		-		50,067		51,541		-	
4		-		-		4		-	
54,117		-		101,315		155,432		-	
-		-		30,000		30,000		-	
1,641		-		65,924		67,565		-	
2,799		-		-		2,799		-	
-		-		75,000		75,000		-	
464,120		-		42,680		506,800		-	
16,791		-		183,209		200,000		-	
1,277		-		28,723		30,000		-	
57,620		-		2,380		60,000		-	
-		5,001,270		25,592,630		30,593,900		212,600	
-		-		300,000		300,000		-	
617,776	\$	5,001,270	\$	30,307,579	\$	35,926,625	\$	212,600	
-	\$	-	\$	350,000	\$	350,000	\$	-	
46,342		-		-		46,342		-	
240,000		-		-		240,000		-	
-		-		250,000		250,000		-	
-		1,166,945		8,055		1,175,000		-	
120,000		-		-		120,000		-	
240,000		-		-		240,000		-	
250,000		-		-		250,000		-	
250,000		-		-		250,000		-	
-		335,407		2,552,593		2,888,000		21,000	
-		-		46,800		46,800		-	
-		-		800,000		800,000		800,000	
1,146,342	\$	1,502,353	\$	4,007,447	\$	6,656,142	\$	821,000	
-	\$	107,106	\$	227,594	\$	334,700	\$	2,700	
-	\$ \$	107,106	\$ \$	227,594	\$ \$	334,700	\$ \$	2,700	
12,122	\$	-	\$	-	\$	12,122	\$	-	
51,694	Ŧ	-	¥	61,885	Ŧ	113,579	Ŧ	-	
		-		42,173		499,900		-	
45/ ///		_		42,175				_	
457,727 1		-		-		1		-	
457,727 1 269,755		-		- 27,410		1 297,165		-	

		JULY 1, 2010 CONTINUING APPROPRIATION AUTHORITY	GENERAL APPROPRIATIONS	CAPITAL OUTLAY APPROPRIATIONS
GFA	2203 BELLEMONT SHOOTING RANGE FY04-05	-	-	-
GFA	2203 BLACK CANYON DAM MODIFICATIONS FY06-07	245,813	-	-
GFA	2203 BLACK CANYON DAM MODIFICATIONS FY05-06	498,293	-	-
GFA	2203 ROBBINS BUTTE LEVEE FY07-08	78,273	-	-
GFA	2203 BECKER LAKE FACILITY IMPROVEMENT FY07-08	22,972	-	-
GFA	2203 BECKER LAKE WILDLIFE AREA BRIDGE FY07-08	18,322	-	-
-	2203 FLAGSTAFF OFFICE REMODEL/EXPANS FY07-08	137,322	-	-
-	2203 SHOOTING RANGE IMPROVEMENTS FY08-09	210	-	-
	2203 REGIONAL (YUMA) OFFICE REMODEL FY08-09	952,407	-	-
	2203 REGIONAL (MESA) OFFICE REMODEL FY08-09	88,660	-	-
	2203 BEN AVERY IMPROVEMENTS FY09-10	382,445	-	-
-	2203 REGIONAL KINGMAN OFFICE REMODEL FY09-10	887,736	-	-
-	2203 SILVER CREEK HATCHERY REMODEL FY09-10	1,899,288	-	-
	2203 BEN AVERY IMPROVEMENTS FY10-11	-	-	800,000
-	2203 SILVER CREEK HATCHERY REMODEL FY10-11	-	-	1,000,000
	TOTAL CAPITAL IMPROVEMENT FUND	\$ 6,434,156	\$-	\$ 1,800,000
GEA	2209 MIGRATORY WATERFOWL HABITAT FY06-07	\$ 92,442	\$-	\$-
	2209 MIGRATORY WATERFOWL HABITAT FY05-06	φ <u>92,442</u> 77,995	Ψ -	φ -
	2209 MIGRATORY WATERFOWL DEV FY00-01	33,901		
	2209 MIGRATORY WATERFOWL DEVELOPMENT FY01-02	11,500		_
	2209 MIGRATORY WATERFOWL DEVELOPMENT FY02-03	53.119		
-	2209 MIGRATORY WATERFOWL DEVELOPMENT FY03-04	61,715		
	2209 MIGRATORY WATERFOWL HABITAT FY10-11	01,715		100,000
-	2209 OPERATING LUMP SUM APPROPRIATION		43,400	100,000
	TOTAL WATERFOWL CONSERVATION	\$ 330,672	\$ 43,400	\$ 100,000
GFA	2279 OPERATING LUMP SUM APPROPRIATION	\$ -	\$ 16,000	\$ -
	TOTAL WILDLIFE ENDOWMENT FUND	\$	\$ 16,000	\$-
STAT	E DEPARTMENT OF LAND			
-	1050 SERVICE FEES INCREASE	\$-	\$-	\$-
	TOTAL SERVICE FEES INCREASE FUND	\$-	\$-	\$-
		·		
LDA	2274 NATURAL RESOURCE CONSERVATION DISTRICTS	\$-	\$ 260,000	\$ -
	TOTAL ENVIRONMENTAL SPECIAL PLATE FUND	\$-	\$ 260,000	\$-
LDA	2526 DUE DILIGENCE FUND	\$ -	\$ 500,000	\$ -
	TOTAL DUE DILIGENCE FUND	\$-	\$ 500,000	\$-
	DNA STATE PARKS BOARD	۴	¢ 007.000	¢
	1304 KARTCHNER CAVERNS STATE PARK	\$-	\$ 207,600	\$-
	1304 OPERATING LUMP SUM APPROPRIATION	-	179,163	-
	1304 CASH TRANSFER TO GENERAL FUND TOTAL RESERVATION SURCHARGE REVOLVING FUND	-	\$ 386,763	<u>-</u> \$
	TOTAL RESERVATION SORCHARGE REVOLVING FOND	φ	φ 300,703	φ -
PRA	2105 SLIF LB	\$ 1,500	\$ -	\$-
1 114	TOTAL STATE LAKE IMPROVEMENT FUND	\$ 1,500	\$ -	<u>\$</u> -
		.,	Ť	Ť
	2111 OPERATING LUMP SUM APPROPRIATION 2111 ADMINISTRATIVE ADJUSTMENTS	\$-	\$ 1,092,700	\$
	TOTAL BOATING SAFETY FUND	\$-	\$ 1,092,700	\$-
			<u> </u>	

$\begin{array}{c ccccccccccccccccccccccccccccccccccc$	SUPPLEMENTAL APPROPRIATIONS, MID-YEAR REVERSIONS AND ADJUSTMENTS	NET APPROPRIATIONS	EX	PENDITURES		LAPSED PROPRIATION AUTHORITY		JUNE 30, 2011 CONTINUING PPROPRIATION AUTHORITY
$\begin{array}{cccccccccccccccccccccccccccccccccccc$	191	191		-		-		191
$\begin{array}{cccccccccccccccccccccccccccccccccccc$	-	245,813		25,494		-		220,319
$\begin{array}{c ccccccccccccccccccccccccccccccccccc$	-			300,831		-		197,462
$\begin{array}{c ccccccccccccccccccccccccccccccccccc$	-			4,000		-		74,273
$\begin{array}{c ccccccccccccccccccccccccccccccccccc$	-			-		-		22,972
$\begin{array}{c ccccccccccccccccccccccccccccccccccc$	-			-		-		18,322
$\begin{array}{cccccccccccccccccccccccccccccccccccc$	-	,		,		-		
$\begin{array}{c ccccccccccccccccccccccccccccccccccc$	-					-		
$\begin{array}{c ccccccccccccccccccccccccccccccccccc$	-			39,975		-		
$\begin{array}{c ccccccccccccccccccccccccccccccccccc$	-			-		-		
$\begin{array}{c ccccccccccccccccccccccccccccccccccc$	-			382,444		-		1
$\begin{array}{c c c c c c c c c c c c c c c c c c c $	-			-		-		
$\begin{array}{c c c c c c c c c c c c c c c c c c c $	-					-		
$\begin{array}{c c c c c c c c c c c c c c c c c c c $	-			689,526		-		
$\begin{array}{c ccccccccccccccccccccccccccccccccccc$	- لا 101		¢	1 885 808	¢		¢	
$\begin{array}{c ccccccccccccccccccccccccccccccccccc$	φ 131	φ 0,234,340	Ψ	1,005,000	Ψ		Ψ	0,040,042
$\begin{array}{c ccccccccccccccccccccccccccccccccccc$	\$-	\$ 92,442	\$	22,530	\$	-	\$	69,912
$\begin{array}{c ccccccccccccccccccccccccccccccccccc$	-	77,995		77,995		-		-
$\begin{array}{c ccccccccccccccccccccccccccccccccccc$	-	33,901		33,900		-		-
$\begin{array}{c ccccccccccccccccccccccccccccccccccc$	-	11,500		5,999		-		5,501
$\begin{array}{c ccccccccccccccccccccccccccccccccccc$	-	53,119		-		-		53,119
$\begin{array}{c c c c c c c c c c c c c c c c c c c $	-			-		-		61,715
$\begin{array}{c ccccccccccccccccccccccccccccccccccc$	-			-		-		100,000
$\begin{array}{c ccccccccccccccccccccccccccccccccccc$	-		<u>^</u>		<u>^</u>		<u>^</u>	-
$\begin{array}{c ccccccccccccccccccccccccccccccccccc$	\$-	\$ 474,072	\$	159,547	\$	24,278	\$	290,247
$\begin{array}{c ccccccccccccccccccccccccccccccccccc$	\$-	\$ 16,000	\$	-	\$	16,000	\$	-
$\begin{array}{c ccccccccccccccccccccccccccccccccccc$		\$ 16,000	\$	-	\$	16,000	\$	-
$\begin{array}{c ccccccccccccccccccccccccccccccccccc$								
$\begin{array}{c ccccccccccccccccccccccccccccccccccc$		\$ 600,000			\$	-	\$	-
$\begin{array}{c ccccccccccccccccccccccccccccccccccc$	\$ 600,000	\$ 600,000	\$	600,000	\$	-	\$	-
$\begin{array}{c ccccccccccccccccccccccccccccccccccc$	\$	\$ 260,000	¢	173 750	¢	86 250	¢	_
$\begin{array}{c ccccccccccccccccccccccccccccccccccc$		\$ 260,000			\$		\$	-
$\begin{array}{c ccccccccccccccccccccccccccccccccccc$		φ 200,000	Ψ	110,100	Ψ	00,200	Ψ	
$\begin{array}{c ccccccccccccccccccccccccccccccccccc$	\$-	\$ 500.000	\$	-	\$	500.000	\$	-
$\begin{array}{c ccccccccccccccccccccccccccccccccccc$	\$-	\$ 500,000	\$	-	\$		\$	-
$\begin{array}{c ccccccccccccccccccccccccccccccccccc$								
$\begin{array}{c ccccccccccccccccccccccccccccccccccc$	\$ 14.600	\$ 222.200	\$	222.199	\$	1	\$	-
$\begin{array}{c c c c c c c c c c c c c c c c c c c $	-							-
\$ 111,200 \$ 497,963 \$ 381,927 \$ 116,036 \$ - \$ - \$ 1,500 \$ - \$ 1,500 \$ - \$ 1,500 \$ - \$ 1,500 \$ - \$ 1,500 \$ - \$ 1,500 \$ - \$ 1,500 \$ - \$ 1,500 \$ - \$ 1,500 \$ - \$ 1,500 \$ - \$ 1,500 \$ - \$ 1,500 \$ - \$ 1,500 \$ - \$ 1,500 \$ - \$ 1,500 \$ - \$ 1,500 \$ - - \$ 1,500 \$ -	96,600					-		-
\$ 3,043,797 \$ 4,136,497 \$ 3,611,316 \$ 525,181 \$ 			\$		\$	116,036	\$	-
\$ 3,043,797 \$ 4,136,497 \$ 3,611,316 \$ 525,181 \$ 	\$ -	\$ 1.500	\$	-	\$	1,500	\$	-
\$ 3,043,797 \$ 4,136,497 \$ 3,611,316 \$ 525,181 \$ 		\$ 1,500	\$	-	\$		\$	-
<u> </u>		. ,				,	<u> </u>	
	\$ 3,043,797	\$ 4,136,497	\$	3,611,316	\$	525,181	\$	-
\$ 3,043,797 \$ 4,130,497 \$ 3,011,310 \$ 525,181 \$	\$ 3,043,797	۔ \$ 4,136,497	\$	- 3,611,316	\$	- 525,181	\$	-

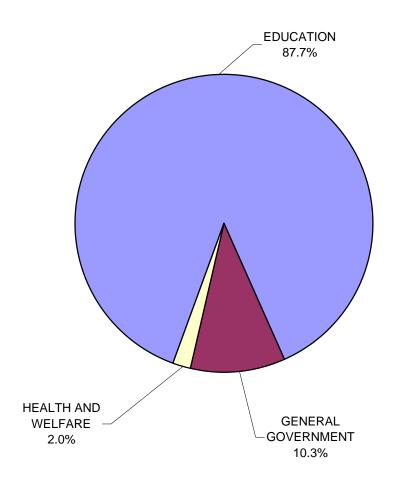
	JULY 1, 2010 CONTINUING APPROPRIATION AUTHORITY	AP	GENERAL PROPRIATIONS		PITAL OUTLAY PROPRIATIONS
PRA 2202 KARTCHNER CAVERNS STATE PARK	\$-	\$	1,979,000	\$	-
PRA 2202 ADMINISTRATIVE ADJUSTMENTS PRA 2202 OPERATING LUMP SUM APPROPRIATION	-		- 5,852,200		-
PRA 2202 CASH TRANSFER TO GENERAL FUND	-		5,852,200		-
PRA 2202 CASH TRANSFER BETWEEN FUNDS			-		-
TOTAL STATE PARKS ENHANCEMENT FUND	\$-	\$	7,831,200	\$	-
PRA 2253 OFF HIGHWAY VEHICLE PARKS OPERATIONS PRA 2253 ADMINISTRATIVE ADJUSTMENTS	\$-	\$	-	\$	-
TOTAL OFF-HWY VEHICLE RECREATION FUND	\$ -	\$	-	\$	-
	¢	¢		¢	
WCA 1050 SERVICE FEES INCREASE TOTAL SERVICE FEES INCREASE FUND	<u> </u>	<u>\$</u> \$		\$ \$	
	<u>.</u>	<u>+</u>		Ŧ	
WCA 2110 CASH TRANSFER TO GENERAL FUND	\$ -	\$	-	\$	-
ARIZONA WATER BANKING FUND	\$-	\$	-	\$	-
WCA 2213 SERVICE FEES INCREASE	\$-	\$	-	\$	-
TOTAL AUGUMENTATION-CONSERVATION ASSIST FD	\$-	\$	-	\$	-
WCA 2218 SERVICE FEES INCREASE	\$-	¢	_	¢	_
TOTAL DAM REPAIR FUND	\$ -	\$ \$	-	\$ \$	-
		•			
WCA 2491 SERVICE FEES INCREASE TOTAL WELL ADMINISTRATION	<u> </u>	<u>\$</u> \$	-	<u>\$</u> \$	
	Ŷ	Ψ		<u> </u>	
WCA 2509 ASSURED & ADEQUATE WATER SUPPLY ADMIN	\$-	\$	277,000	\$	-
WCA 2509 SERVICE FEES INCREASE TOTAL ASSURED & ADEQUATE WATER SUPP ADMIN FD		\$	277,000	\$	
	Ψ	Ψ	211,000	Ψ	
TOTAL NATURAL RESOURCES	\$ 8,090,594	\$	49,917,163	\$	2,946,800
TOTAL SPECIAL REVENUE FUNDS	\$ 209,372,103	\$	2,524,645,963	\$	3,996,800

AP RE	UPPLEMENTAL PROPRIATIONS, MID-YEAR EVERSIONS AND ADJUSTMENTS	A	NET PPROPRIATIONS	1	EXPENDITURES	A	LAPSED PPROPRIATION AUTHORITY		JUNE 30, 2011 CONTINUING PPROPRIATION AUTHORITY
\$	-	\$	1,979,000	\$	1,727,865	\$	251,135	\$	-
	3,185		3,185		3,185		-		-
	111,000		5,963,200		3,772,204		2,190,996		-
	1,954,800		1,954,800		1,954,800		-		-
	1,491,100		1,491,100		1,491,100		-		-
\$	3,560,085	\$	11,391,285	\$	8,949,155	\$	2,442,130	\$	-
\$	692,100	\$	692,100	\$	663,210	\$	28,890	\$	-
	3,005		3,005		3,005		-		-
\$	695,105	\$	695,105	\$	666,215	\$	28,890	\$	-
\$	2,500,000	\$	2,500,000	\$	-	\$ \$	2,500,000	\$	-
\$	2,500,000	\$	2,500,000	\$	-	\$	2,500,000	\$	-
\$	455,800	<u>\$</u> \$	455,800	<u>\$</u> \$	455,800	<u>\$</u> \$	-	<u>\$</u> \$	-
\$	455,800	\$	455,800	\$	455,800	\$	-	\$	-
\$	100,000	\$	100,000	\$		\$ \$	100,000	\$ \$	-
\$	100,000	\$	100,000	\$	-	\$	100,000	\$	-
\$	1,500,000	\$ \$	1,500,000	<u>\$</u> \$		<u>\$</u> \$	1,500,000	<u>\$</u> \$	_
\$	1,500,000	\$	1,500,000	\$	-	\$	1,500,000	\$	-
\$	62,900	\$ \$	62,900	<u>\$</u> \$	-	\$ \$	62,900	\$ \$	-
\$	62,900	\$	62,900	\$	-	\$	62,900	\$	-
\$	3,600	\$	280,600	\$	274,371	\$	6,229	\$	-
	1,500,000		1,500,000		-		1,500,000		-
\$	1,503,600	\$	1,780,600	\$	274,371	\$	1,506,229	\$	-
\$	15,168,978	\$	76,123,536	\$	51,700,508	\$	16,020,122	\$	8,402,907
\$	654,964,651	\$	3,392,979,518	\$	1,830,667,428	\$	1,361,314,940	\$	200,997,147

THIS PAGE INTENTIONALLY

LEFT BLANK

FY11 TOTAL ENTERPRISE EXPENDITURES: \$877,327,551



EDUCATION	\$ 769,188,270
GENERAL GOVERNMENT	\$ 90,698,059
HEALTH AND WELFARE	\$ 17,441,222
TOTAL EXPENDITURES	\$ 877,327,551

GENERAL GOVERNMENT	CC APPI	LY 1, 2010 NTINUING ROPRIATION JTHORITY	AP	GENERAL PROPRIATIONS	CAPITAL OUTLAY APPROPRIATIONS	
STATE LOTTERY FUND						
LOA 2122 OPERATING LUMP SUM APPROPRIATION	\$	-	\$	7,839,500	\$	-
LOA 2122 OPERATING LUMP SUM APPROPRIATION		-		- 16,000,000		-
LOA 2122 ADVERTISING		-		-		-
LOA 2122 PRINTING OF INSTANT TICKETS		-		12,451,000		-
LOA 2122 SALES COMMISSIONS TO TICKET RETAILERS		-		37,147,000		-
LOA 2122 ON-LINE VENDOR FEES		-		7,717,100		-
LOA 2122 CASH TRANSFER TO GENERAL FUND LOA 2122 BUILDING RENEWAL FY08-09		- 8,184		-		-
LOA 2122 BUILDING RENEWAL FY10-11		- 0,104		-		75,600
LOA 2122 SALES INCENTIVE PROGRAM		-		50,000		-
TOTAL STATE LOTTERY FUND	\$	8,184	\$	81,204,600	\$	75,600
HEALTHCARE GROUP FUND						
HGA 2506 OPERATING LUMP SUM APPROPRIATION	\$	-	\$	14,500	\$	-
TOTAL HEALTHCARE GROUP FUND	\$	-	\$	14,500	\$	-
AZ EXPO AND STATE FAIR CAPITAL OUTLAY FUND						
CLA 4001 OPERATING LUMP SUM APPROPRIATION	\$	-	\$	11,153,000	\$	-
CLA 4001 ARIZONA COLISEUM BUILDING RENEWAL	¢	1,832,900	¢	-	<u></u>	-
TOTAL AZ EXPO AND STATE FAIR CAPITAL OUTLAY FI	\$	1,832,900	\$	11,153,000	\$	-
TOTAL GENERAL GOVERNMENT	\$	1,841,084	\$	92,372,100	\$	75,600
HEALTH AND WELFARE						
STATE HOME FOR VETERANS TRUST FUND VSA 2355 ARIZONA STATE VETERANS' HOME	\$	_	\$	16,824,600	\$	-
VSA 2355 ARIZONA STATE VETERANS' HOME	Ψ	-	Ψ	- 10,024,000	Ψ	-
VSA 2355 TELEMEDICINE PROJECT		-		10,000		-
TOTAL STATE HOME FOR VETERANS TRUST FUND	\$	-	\$	16,834,600	\$	-
HEALTHCARE GROUP FUND						
HCA 2506 HEALTHCARE GROUP ADMIN & REINSURANCE	\$	-	\$	5,246,100	\$	-
HCA 2506 HEALTHCARE GROUP ADMIN & REINSURANCE		-		-		-
HCA 2506 HEALTHCARE GROUP ADMINISTRATION FY04-05 HCA 2506 CASH TRANSFER TO GENERAL FUND		80,874		-		-
TOTAL HEALTHCARE GROUP FUND	\$	80,874	\$	5,246,100	\$	-
TOTAL HEALTH AND WELFARE	\$	80,874	\$	22,080,700	\$	-
EDUCATION						
U OF A MAIN CAMPUS - COLLECT/APPR						
UAA 1402 OPERATING LUMP SUM APPROPRIATION - MAIN	\$	-	\$	238,357,400	\$	-
UAA 1402 AGRICULTURE		-		6,424,200		-
UAA 1402 ARIZONA COOPERATIVE EXTENSION UAA 1402 SIERRA VISTA CAMPUS		-		1,700,000 1,771,700		-
UAA 1402 SIERKA VISTA CAMPUS UAA 1402 OPERATING LUMP SUM APPROPRIATION - HSC		-		23,140,100		-
UAA 1402 PHOENIX MEDICAL CAMPUS		-		2,118,100		-
TOTAL U OF A MAIN CAMP-COLL APF	\$	-	\$	273,511,500	\$	-

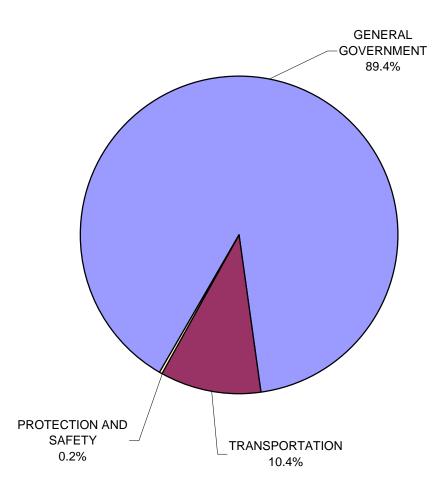
$\begin{array}{r} 8,402,700\\ 3,871\\ 15,500,000\\ 1,826,366\\ 13,554,000\\ 41,132,000\\ 7,810,700\\ 1,528,400\\ 8,184\\ 75,600\\ 50,000\\ 89,891,821\end{array}$	\$	7,147,468 3,871 14,486,348 1,826,366 9,286,680 38,954,073 7,735,726 1,528,400	\$	1,255,232 - 1,013,652 - 4,267,320 2,177,927 74,974	\$	- - - - -
$\begin{array}{c} 15,500,000\\ 1,826,366\\ 13,554,000\\ 41,132,000\\ 7,810,700\\ 1,528,400\\ 8,184\\ 75,600\\ 50,000\end{array}$		14,486,348 1,826,366 9,286,680 38,954,073 7,735,726		- 4,267,320 2,177,927		- - - -
1,826,366 13,554,000 41,132,000 7,810,700 1,528,400 8,184 75,600 50,000		1,826,366 9,286,680 38,954,073 7,735,726		- 4,267,320 2,177,927		- - -
13,554,000 41,132,000 7,810,700 1,528,400 8,184 75,600 50,000		9,286,680 38,954,073 7,735,726		2,177,927		-
41,132,000 7,810,700 1,528,400 8,184 75,600 50,000		38,954,073 7,735,726		2,177,927		-
7,810,700 1,528,400 8,184 75,600 50,000		7,735,726		· ·		
1,528,400 8,184 75,600 50,000) -		-
8,184 75,600 50,000				-		-
50,000		-		-		8,184
		72,878		-		2,722
89,891,821	_	46,264		3,736		-
	\$	81,088,073	\$	8,792,842	\$	10,906
14,500	\$	14,500	\$	-	\$	
14,500	\$	14,500	\$	-	\$	-
11,191,500 1.832.900	\$	9,595,486 -	\$	1,596,014 -	\$	- 1,832,900
13,024,400	\$	9,595,486	\$	1,596,014	\$	1,832,900
102,930,721	\$	90,698,059	\$	10,388,856	\$	1,843,806
16,949,800 1,507 10,000 16,961,307	\$	15,300,292 1,507 - 15,301,799	\$	1,649,508 - 10,000 1,659,508	\$	- - - -
5,265,200	\$	1,773,638	\$	3,491,562	\$	-
		3,885		-		- 80 071
		- 361 900		-		80,874
5,711,859	\$	2,139,423	\$	- 3,491,562	\$	80,874
22,673,166	\$	17,441,222	\$			
	14,500 11,191,500 1,832,900 13,024,400 102,930,721 16,949,800 1,507 10,000 16,961,307 5,265,200 3,885 80,874 361,900	14,500 \$ 11,191,500 \$ 1,832,900 \$ 13,024,400 \$ 102,930,721 \$ 16,949,800 \$ 1,507 \$ 10,000 \$ 5,265,200 \$ 3,885 \$0,874 361,900 \$	11,191,500 \$ 9,595,486 1,832,900 - 13,024,400 \$ 9,595,486 102,930,721 \$ 90,698,059 16,949,800 \$ 15,300,292 1,507 1,507 10,000 - 16,961,307 \$ 15,301,799 5,265,200 \$ 1,773,638 3,885 3,885 80,874 - 361,900 361,900	$\begin{array}{c ccccccccccccccccccccccccccccccccccc$	$\begin{array}{c ccccccccccccccccccccccccccccccccccc$	$\begin{array}{c ccccccccccccccccccccccccccccccccccc$

	COI APPR	Y 1, 2010 NTINUING OPRIATION THORITY	AP	GENERAL		TAL OUTLAY
ASU COLLECTIONS - APPROPRIATIONS						
ASA 1411 OPERATING LUMP SUM APPPROPRIATION - MAIN	\$	-	\$	296,180,900	\$	-
ASA 1411 OPERATING LUMP SUM APPROPRIATION-EAST		-		34,329,400		-
ASA 1411 OPERATING LUMP SUM APPROPRIATION-WEST		-		29,399,800		-
ASA 1411 DOWNTOWN PHOENIX CAMPUS		-		56,843,000		-
TOTAL ASU COLLECTIONS APPROPRIATIONS	\$	-	\$	416,753,100	\$	-
NAU COLLECTIONS - APPROPRIATIONS NAA 1421 OPERATING LUMP SUM APPROPRIATION TOTAL NAU COLLECTIONS APPROPRIATIONS	\$ \$	-	\$ \$	78,308,200 78,308,200	\$ \$	-
TECHNOLOGY AND RESEARCH INITIATIVE FUND						
ASA 2472 TRIF LEASE PURCHASE PAYMENT - ASUW	\$	-	\$	1,600,000	\$	-
ASA 2472 TRIF LEASE PURCHASE PAYMENT - ASUE		-		2,000,000		-
TOTAL TECHNOLOGY AND RESEARCH INITIATIVE FUNC	\$	-	\$	3,600,000	\$	-
TOTAL EDUCATION	\$		\$	772,172,800	\$	-
TOTAL APPROPRIATED ENTERPRISE FUNDS	\$	1,921,958	\$	886,625,600	\$	75,600

API	IPPLEMENTAL PROPRIATIONS, MID-YEAR VERSIONS AND DJUSTMENTS	AF	NET PROPRIATIONS	E	XPENDITURES		LAPSED PROPRIATION AUTHORITY	C AP	JNE 30, 2011 CONTINUING PROPRIATION AUTHORITY
\$	-	\$	296,180,900	\$	296,180,900	\$	-	\$	-
	-		34,329,400		32,938,876		1,390,524		-
	-		29,399,800		29,399,800		-		-
	-		56,843,000		55,766,094		1,076,906		-
\$	-	\$	416,753,100	\$	414,285,670	\$	2,467,430	\$	-
\$ \$	3,201,900 3,201,900	\$ \$	81,510,100 81,510,100	\$ \$	81,510,100 81,510,100	\$ \$		\$ \$	- -
\$	-	\$	1,600,000	\$	1,600,000	\$	-	\$	_
Ŷ	-	Ť	2,000,000	Ŷ	2,000,000	Ŧ	-	Ŧ	-
\$	-	\$	3,600,000	\$	3,600,000	\$	-	\$	-
<u> </u>		-	-,,	·	- , ,	-		-	
\$	3,201,900	\$	775,374,700	\$	769,188,270	\$	6,186,430	\$	-
\$	12,355,429	\$	900,978,587	\$	877,327,551	\$	21,726,356	\$	1,924,680

THIS PAGE INTENTIONALLY

LEFT BLANK



GENERAL GOVERNMENT	\$ 162,242,051
TRANSPORTATION	\$ 18,933,221
PROTECTION AND SAFETY	\$ 292,123
TOTAL EXPENDITURES	\$ 181,467,395

	JULY 1, 2010 CONTINUING APPROPRIATION AUTHORITY	GENERAL APPROPRIATION	CAPITAL OUTLAY APPROPRIATION
GENERAL GOVERNMENT			
ADA 1107 OPERATING LUMP SUM APPROPRIATION	\$-	\$ 9,330,700	\$-
ADA 1107 ADMINISTRATIVE ADJUSTMENT ADA 1107 HB1464 PERSONNEL REFORM FY98-99	- 273,045	-	
ADA 1107 HRIS CERTIFICATE OF PARTICIPATION	-	4,749,700	
TOTAL PERSONNEL DIVISION FUND	\$ 273,045	\$ 14,080,400	\$-
DEPARTMENT OF ADMINISTRATION			
ADA 3015 OPERATING LUMP SUM APPROPRIATION	\$ -	\$ 5,249,800	\$ -
ADA 3015 ADMINISTRATIVE ADJUSTMENT	-	-	-
ADA 3015 CASH TRANSFER TO GENERAL FUND TOTAL SPECIAL EMP HEALTH INS TRUST FUND		\$ 5,249,800	
	Ŷ	φ 0,210,000	Ŷ
DEPARTMENT OF ADMINISTRATION			
ADA 4204 OPERATING LUMP SUM APPROPRIATION	\$-	\$ 10,530,500	\$-
ADA 4204 ADMINISTRATIVE ADJUSTMENT	-	-	-
ADA 4204 CASH TRANSFER TO GENERAL FUND TOTAL MOTOR VEHICLE POOL REVOLVING FUND	-	-	
TOTAL MOTOR VEHICLE FOOL REVOLVING FUND	\$	\$ 10,530,500	ф -
DEPARTMENT OF ADMINISTRATION			
ADA 4208 OPERATING LUMP SUM APPROPRIATION - ST BD	\$-	\$ 226,800	\$-
TOTAL SPECIAL SERVICES REVOLVING FUND	\$-	\$ 226,800	\$-
DEPARTMENT OF ADMINISTRATION			
ADA 4214 OPERATING LUMP SUM APPROPRIATION	\$-	\$ 1,146,000	\$-
ADA 4214 STATE SURPLUS PROPERTY SALES PROCEEDS	÷ -	1,260,000	÷ -
ADA 4214 ADMINISTRATIVE ADJUSTMENT	-	-	-
TOTAL STATE SURPLUS MATERIALS REV FUND	\$-	\$ 2,406,000	\$-
DEPARTMENT OF ADMINISTRATION ADA 4215 OPERATING LUMP SUM APPROPRIATION	s -	\$ 453,400	\$-
TOTAL FEDERAL SURPLUS MATERIALS REVOLVING FD	\$	\$ 453,400	\$
	<u> </u>		<u> </u>
DEPARTMENT OF ADMINISTRATION			
ADA 4216 OPERATING LUMP SUM APPROPRIATION	\$-	\$ 8,242,500	\$-
ADA 4216 TUCSON OFFICE BLDG RENOVATIONS FY07-08	337,566	-	-
ADA 4216 RELIEF BILL CASH TRANSFER FY11	-	-	-
ADA 4216 CASH TRANSFER TO GENERAL FUND	-	-	-
ADA 4216 CASH TRANSFER BETWEEN FUNDS	-	-	-
ADA 4216 RISK MANAGEMENT ADMINISTRATIVE EXPENSES ADA 4216 RISK MANAGEMENT LOSSES AND PREMIUMS	-	8,746,100 45,371,300	-
ADA 4216 WORKERS COMPENSATION LOSSES & PREMIUMS	-	30,112,300	-
ADA 4216 ADMINISTRATIVE ADJUSTMENT	-	-	-
TOTAL RISK MANAGEMENT FUND	\$ 337,566	\$ 92,472,200	\$-

SUPPLEMENTAL APPROPRIATIONS, MID-YEAR REVERSIONS AND ADJUSTMENTS		AP	NET PROPRIATIONS	E)	(PENDITURES		LAPSED PROPRIATION AUTHORITY	JUNE 30, 2011 CONTINUING APPROPRIATION AUTHORITY		
\$	117,700	\$	9,448,400	\$	9,364,849	\$	83,551	\$	-	
	27,647 -		27,647 273,045 4,749,700		27,647 - 4,749,700		-		- 273,045	
\$	145,347	\$	14,498,792	\$	14,142,196	\$	83,551	\$	273,045	
\$	17,600 10,554 251,100	\$	5,267,400 10,554 251,100	\$	3,992,187 10,554 251,100	\$	1,275,213 - -	\$	-	
\$	279,254	\$	5,529,054	\$	4,253,841	\$	1,275,213	\$	-	
\$	11,500 149,855	\$	10,542,000 149,855	\$	8,669,816 149,855	\$	1,872,184 -	\$	-	
\$	2,205,200 2,366,555	\$	2,205,200 12,897,055	\$	2,205,200 11,024,871	\$	- 1,872,184	\$	-	
\$ \$	1,100	\$ \$	227,900 227,900	\$ \$	213,579 213,579	\$ \$	14,321 14,321	\$ \$		
\$	10,300	\$	1,156,300	\$	938,199	\$	218,101	\$		
·	469,365		1,260,000 469,365	·	1,152,929 469,365	·	107,071	·	-	
\$	479,665	\$	2,885,665	\$	2,560,493	\$	325,172	\$	-	
\$ \$	5,300 5,300	\$ \$	458,700 458,700	\$ \$	96,445 96,445	\$ \$	362,255 362,255	\$ \$	- -	
\$	138,200	\$	8,380,700 337,566 2,004	\$	7,165,302 126,441 2,004	\$	1,215,398 -	\$	- 211,125	
	3,904 10,581,300 1,090,000 -		3,904 10,581,300 1,090,000 8,746,100		3,904 10,581,300 1,090,000 6,772,296		- - - 1,973,804		-	
	- - 1,758,466		45,371,300 30,112,300 1,758,466		34,192,811 23,796,137 1,758,466		11,178,489 6,316,163 -		-	
\$	13,571,870	\$	106,381,636	\$	85,486,657	\$	20,683,854	\$	211,125	

	JULY 1, 2010 CONTINUING APPROPRIATION AUTHORITY	GENERAL APPROPRIATION	CAPITAL OUTLAY APPROPRIATION
DEPARTMENT OF ADMINISTRATION			
ADA 4230 OPERATING LUMP SUM APPROPRIATION	\$-	\$ 19,195,900	\$ -
ADA 4230 ADMINISTRATIVE ADJUSTMENT	-	-	-
ADA 4230 CASH TRANSFER TO GENERAL FUND TOTAL AUTOMATION OPERATIONS FUND		- 19,195,900	-
TOTAL AUTOMATION OPERATIONS FUND	φ -	φ 19,195,900	ф —
DEPARTMENT OF ADMINISTRATION			
ADA 4231 OPERATING LUMP SUM APPROPRIATION	\$-	\$ 1,796,200	\$-
ADA 4231 ADMINISTRATIVE ADJUSTMENT	-	-	-
ADA 4231 TPO-IIA OPERATING LUMP SUM APPROPRIATION	-	-	-
ADA 4231 CASH TRANSFER TO GENERAL FUND TOTAL TELECOMMUNICATIONS FUND	-	\$ 1,796,200	-
	•	φ 1,100,200	Ŷ
ATTORNEY GENERAL			
AGA 4216 RISK MANAGEMENT ISA	\$-	\$ 9,037,400	\$-
AGA 4216 ADMINISTRATIVE ADJUSTMENT	-	-	-
AGA 4216 CASH TRANSFER TO GENERAL FUND TOTAL RISK MANAGEMENT FUND	- •	- ۲ 0 027 400	-
TOTAL RISK MANAGEMENT FOND	\$-	\$ 9,037,400	ф —
GOVERNMENT INFORMATION TECHNOLOGY AGENCY			
GTA 2152 OPERATING LUMP SUM APPROPRIATION	\$-	\$ 2,303,600	\$-
GTA 2152 SW INFORMATION SECURITY & PRIVACY OFFICE	-	871,700	-
GTA 2152 PUBLIC SAFETY COMMUNICATIONS PROGRAM	-	61,400	-
GTA 2152 CASH TRANSFER TO GENERAL FUND TOTAL INFORMATION TECHNOLOGY FUND		\$ 3,236,700	-
	ψ	φ 5,230,700	Ψ
GOVERNMENT INFORMATION TECHNOLOGY AGENCY			
GTA 2531 OPERATING LUMP SUM APPROPRIATION	\$-	\$ 3,900,000	\$-
GTA 2531 CASH TRANSFER TO GENERAL FUND TOTAL STATE WEB PORTAL FUND	- \$	\$ 3,900,000	
IOTAL STATE WEB FORTAL FUND	р -	\$ 3,900,000	ф —
AZ STATE LIBRARY, ARCHIVES AND PUBLIC RECORDS			
LAA 2431 OPERATING LUMP SUM APPROPRIATION	\$ 73,176	\$-	\$-
LAA 2431 OPERATING LUMP SUM APPROPRIATION	49,058	-	-
TOTAL RECORDS SERVICES FUND	\$ 122,234	\$-	\$-
PERSONNEL BOARD			
PBA 1107 OPERATING LUMP SUM APPROPRIATION	\$-	\$ 377,600	\$-
PBA 1107 ADMINISTRATIVE ADJUSTMENT		-	-
TOTAL PERSONNEL DIVISION FUND	\$-	\$ 377,600	\$ -
SECRETARY OF STATE STA 2431 OPERATING LUMP SUM APPROPRIATION	\$ -	\$ 678,800	\$-
TOTAL RECORDS SERVICES FUND	\$-	\$ 678,800	\$
STATE TREASURER			
TRA 3799 OPERATING LUMP SUM APPROPRIATION	<u>\$</u> -	\$ 88,300	\$
TOTAL STATE TREASURER MANAGEMENT FUND	\$-	\$ 88,300	\$-
TOTAL GENERAL GOVERNMENT	\$ 732,846	\$ 163,730,000	s -
			÷

SUPPLEMENTAL APPROPRIATIONS, MID-YEAR REVERSIONS AND ADJUSTMENTS		PPROPRIATIONS, MID-YEAR REVERSIONS AND NET			XPENDITURES		LAPSED PROPRIATION AUTHORITY	JUNE 30, 2011 CONTINUING APPROPRIATION AUTHORITY		
\$	85,600	\$	19,281,500	\$	17,791,990	\$	1,489,510	\$		
φ	141,110	Φ	19,281,500	φ	141,110	φ	1,469,510	φ	-	
	500,000		500,000		500,000		-		-	
\$	726,710	\$	19,922,610	\$	18,433,100	\$	1,489,510	\$	-	
\$	44,100	\$	1,840,300	\$	1,624,382	\$	215,918	\$	-	
Ψ	76,518	Ψ	76,518	Ψ	76,518	Ψ		Ψ	-	
	-		-		-		-		-	
	6,114,100		6,114,100		6,114,100		-		-	
\$	6,234,718	\$	8,030,918	\$	7,815,000	\$	215,918	\$	-	
\$	70,900	\$	9,108,300	\$	7,910,728	\$	1,197,572	\$	-	
	492		492		492		-		-	
	789,000		789,000		789,000		-		-	
\$	860,392	\$	9,897,792	\$	8,700,220	\$	1,197,572	\$	-	
\$	75,600	\$	2,379,200	\$	1,867,215	\$	511,985	\$	-	
	-		871,700		708,291		163,409		-	
	(61,400)		-		-		-		-	
<u> </u>	459,700		459,700	<u> </u>	459,700	<u> </u>	-	<u></u>	-	
\$	473,900	\$	3,710,600	\$	3,035,206	\$	675,394	\$	-	
\$	-	\$	3,900,000	\$	250,548	\$	3,649,452	\$	-	
<u></u>	5,400,000	<u></u>	5,400,000	<u></u>	5,400,000	•	-	<u>^</u>	-	
\$	5,400,000	\$	9,300,000	\$	5,650,548	\$	3,649,452	\$	-	
\$	-	\$	73,176	\$	-	\$	73,176	\$	-	
<u>_</u>	-	<u>_</u>	49,058	<u>_</u>	-	<u>_</u>	49,058	<u>*</u>	-	
\$	-	\$	122,234	\$	-	\$	122,234	\$	-	
\$	1,000	\$	378,600	\$	343,562	\$	35,038	\$	-	
	190		190		190		-		-	
\$	1,190	\$	378,790	\$	343,752	\$	35,038	\$	-	
\$	3,800	\$	682,600	\$	462,401	\$ \$	220,199	\$	-	
\$	3,800	\$	682,600	\$	462,401	\$	220,199	\$	-	
\$	-	\$	88,300	\$	23,742	\$	64,558	\$	-	
\$	-	\$ \$	88,300	\$ \$	23,742	\$ \$	64,558	\$ \$	-	
\$	30,549,801	\$	195,012,647	\$	162,242,050	\$	32,286,426	\$	484,171	
Ψ	00,040,001	Ψ	100,012,047	Ψ	102,242,000	Ψ	02,200,720	Ψ		

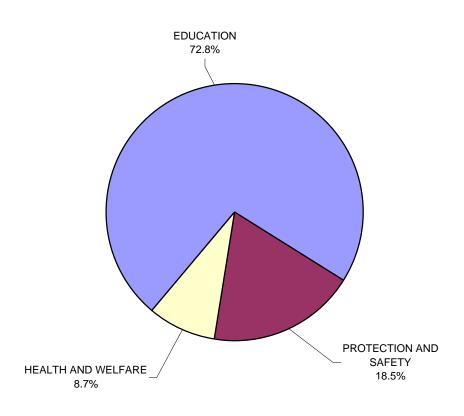
	JULY 1, 2010 CONTINUING APPROPRIATION AUTHORITY	GENERAL APPROPRIATION	CAPITAL OUTLAY APPROPRIATION	
PROTECTION AND SAFETY				
DEPARTMENT OF PUBLIC SAFETY PSA 4216 OPERATING LUMP SUM APPROPRIATION PSA 4216 ADMINISTRATIVE ADJUSTMENT	\$	- \$ 296,200 	\$ - -	
TOTAL RISK MANAGEMENT	\$	- \$ 296,200	\$-	
TOTAL PROTECTION AND SAFETY	\$	- \$ 296,200	<u>\$</u>	
TRANSPORTATION				
DEPARTMENT OF TRANSPORTATION DTA 2071 ADMINISTRATIVE ADJUSTMENT DTA 2071 VEHICLES AND HEAVY EQUIPMENT DTA 2071 CASH TRANSFER BETWEEN FUNDS	\$	- \$ - - 27,791,800	\$ - - -	
TOTAL TRANSPORTATION DEPT EQUIPMENT FUND	\$	- \$ 27,791,800	\$-	
TOTAL TRANSPORTATION	\$	\$ 27,791,800	<u>\$</u>	
TOTAL APPROPRIATED INTERNAL SERVICES FUNDS	\$ 732,846	<u>\$ 191,818,000</u>	<u>\$</u>	

APPRO MII REVER	LEMENTAL PRIATIONS, D-YEAR SIONS AND STMENTS	AP	NET PROPRIATIONS	E	XPENDITURES		LAPSED PROPRIATION AUTHORITY	C(APP	NE 30, 2011 ONTINUING PROPRIATION UTHORITY
•		<u>^</u>	000.000	<u>^</u>	004 400	•	4 770	<u>^</u>	
\$	- 693	\$	296,200 693	\$	291,430 693	\$	4,770	\$	-
\$	693	\$	296,893	\$	292,123	\$	4,770	\$	-
\$	693	\$	296,893	\$	292,123	\$	4,770	\$	
\$	1,141 240,500 851,400	\$	1,141 28,032,300 851,400	\$	1,141 18,080,681 851,400	\$	- 9,951,619 -	\$	-
\$	1,093,041	\$	28,884,841	\$	18,933,221	\$	9,951,619	\$	-
\$	1,093,041	\$	28,884,841	\$	18,933,221	\$	9,951,619	\$	-
\$	31,643,535	\$	224,194,381	\$	181,467,394	\$	42,242,816	\$	484,171

THIS PAGE INTENTIONALLY

LEFT BLANK

FY11 TOTAL PERMANENT EXPENDITURES: \$52,405,720



EDUCATION	\$ 38,138,324
PROTECTION AND SAFETY	\$ 9,691,330
HEALTH AND WELFARE	\$ 4,576,066
TOTAL EXPENDITURES	\$ 52,405,720

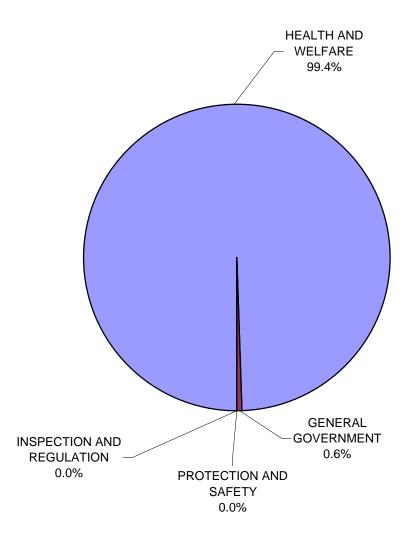
HEALTH AND WELFARE	JULY 1, 2010 CONTINUING APPROPRIATION AUTHORITY	GENERAL APPROPRIATIONS	CAPITAL OUTLAY APPROPRIATIONS
DEPARTMENT OF HEALTH SERVICES HSA 3128 AGENCYWIDE OPERATING LUMP SUM APPN TOTAL STATE HOSPITAL LAND EARNINGS FUND	\$	\$ 1,150,000 \$ 1,150,000	\$ - \$ -
ARIZONA PIONEERS' HOME PIA 3129 PRESCRIPTION DRUGS PIA 3129 OPERATING LUMP SUM APPROPRIATION TOTAL PIONEERS HOME STATE CHARITABLE EARNING	\$- - s \$-	\$ 240,000 <u>1,811,600</u> \$ 2,051,600	\$ \$
PIA 3130 OPERATING LUMP SUM APPROPRIATION PIA 3130 ADMINISTRATIVE ADJUSTMENTS	\$ -	\$ 2,541,100	\$ <u>-</u>
TOTAL MINERS HOSP FOR DISABLED MINERS LAND FD	\$	\$ 2,541,100	\$
TOTAL HEALTH AND WELFARE	\$-	\$ 5,742,700	<u>\$</u> -
DEPARTMENT OF EDUCATION EDA 3138 BASIC STATE AID ENTITLEMENT TOTAL PERMANENT STATE SCHOOL FUND-EARNINGS	\$ \$	\$ 46,475,500 \$ 46,475,500	\$ - \$ -
ARIZONA STATE SCHOOLS FOR THE DEAF AND BLIND SDA 2444 TUCSON CAMPUS SDA 2444 ADMINISTRATIVE ADJUSTMENTS SDA 2444 PHOENIX DAY SCHOOL FOR THE DEAF SDA 2444 PRESCHOOL/OUTREACH PROGRAMS TOTAL SCHOOLS FOR THE DEAF AND THE BLIND FUNE	\$ - - - - - - -	\$ 6,006,600 - 5,950,000 2,850,000 \$ 14,806,600	\$ - - - - - - -
TOTAL EDUCATION	s -	\$ 61,282,100	\$-
PROTECTION AND SAFETY	<u> </u>	+	+
DEPARTMENT OF CORRECTIONS DCA 3140 PRIVATE PRISON PER DIEM TOTAL PENITENTIARY LAND EARNINGS DCA 3141 OPERATING LUMP SUM APPROPRIATION DCA 3141 ADMINISTRATIVE ADJUSTMENTS	\$ - \$ - \$ -	\$ 979,200 \$ 979,200 \$ 360,000	\$ \$ \$ -
DCA 3141 STATE CHAR PEN/RET LAND EARNINGS TOTAL STATE CHAR PEN & REF LAND EARNINGS	- \$	392,919 \$ 752,919	- \$
DEPARTMENT OF JUVENILE CORRECTIONS DJA 3029 OPERATING LUMP SUM APPROPRIATION TOTAL ENDOWMENTS AND LAND EARNINGS	\$ \$	\$ 1,098,600 \$ 1,098,600	\$ - \$ -
DEPARTMENT OF LAND LDA 3146 OPERATING LUMP SUM APPROPRIATION TOTAL TRUST LAND MANAGEMENT FUND	\$ \$	\$ 9,820,400 \$ 9,820,400	<u>\$</u> - <u>\$</u> -
TOTAL PROTECTION AND SAFETY	\$-	\$ 12,651,119	<u>\$</u> -
TOTAL APPROPRIATED PERMANENT FUNDS	<u>\$</u>	\$ 79,675,919	<u>\$</u>

<u>\$ - \$ 1,150,000 \$ 169,09</u> \$ - \$ 1,150,000 \$ 169,09	
\$ <u>-</u> \$ 1,150,000 <u>\$</u> 169,09	0 <u>\$ 980,910</u> <u>\$</u> 0 \$ 980,910 \$
	0 \$ 980,910 \$
<u>\$ 1,150,000</u> <u>\$ 169,09</u>	
\$-\$ 240,000 \$ 109,43	5 \$ 130,565 \$
- 1,811,600 1,786,22	
\$	8 \$ 155,942 \$
\$ 13,800 \$ 2,554,900 \$ 2,509,82 1,491 1,491 1,49	
\$ 15,291 \$ 2,556,391 \$ 2,511,31	
<u>\$ 15,291</u> <u>\$ 5,757,991</u> <u>\$ 4,576,06</u>	6 \$ 1,181,925 \$
\$ 46,475,500 \$ 25,497,06 \$ - \$ 46,475,500 \$ 25,497,06	
\$ 46,475,500 \$ 25,497,06	3 \$ 20,978,437 \$
\$ 71,018 \$ 6,077,618 \$ 4,248,90	0 \$ 1,828,718 \$
44,605 44,605 44,60	
59,128 6,009,128 5,688,33	
13,354 2,863,354 2,659,42	
\$ 14,994,705 \$ 12,641,26	1 \$ 2,353,443 \$
<u>\$ 188,105</u> <u>\$ 61,470,205</u> <u>\$ 38,138,32</u>	<u>\$ 23,331,881</u> <u>\$</u>
¢ ¢ 070.000 ¢	¢ 070.000 ¢
\$ 979,200 \$ \$ 979,200 \$	- \$ 979,200 \$ - \$ 979,200 \$
\$ - \$ 360,000 \$ 5 752 5 752 5 75	- \$ 360,000 \$
5,753 5,753 5,75 - 392,919 274,24	
\$ 5,753 \$ 758,672 \$ 279,99	
\$ - \$ 1,098,600 \$ 1,098,60	0\$-\$
\$ 1,098,600 \$ 1,098,600 \$ 1,098,600 \$ 1,098,600	
\$ 68,000 \$ 9,888,400 \$ 8,312,73	7_\$1,575,663_\$
\$ 68,000 \$ 9,888,400 \$ 8,312,73 \$ 68,000 \$ 9,888,400 \$ 8,312,73	
\$ 73,753 \$ 12,724,872 \$ 9,691,33	0 \$ 3,033,542 \$
\$ 277,149 \$ 79,953,068 \$ 52,405,72	0 \$ 27,547,347 \$

THIS PAGE INTENTIONALLY

LEFT BLANK





HEALTH AND WELFARE	\$ 6,509,874,739
GENERAL GOVERNMENT	\$ 36,947,051
PROTECTION AND SAFETY	\$ 430,519
INSPECTION AND REGULATION	\$ 209,965
TOTAL EXPENDITURES	\$ 6,547,462,274

	JULY 1, CONTINI APPROPR AUTHOI	UING IATION	API	GENERAL PROPRIATIONS	CAPITAL (APPROPR	
GENERAL GOVERNMENT						
ATTORNEY GENERAL						
AGA 2157 OPERATING LUMP SUM APPROPRIATION AGA 2157 ADMINISTRATIVE ADJUSTMENTS	\$	-	\$	13,440,400 -	\$	-
TOTAL ATTORNEY GENERAL AGENCY SERVICES FUND	\$	-	\$	13,440,400	\$	-
DEPARTMENT OF COMMERCE						
EPA 2196 OPERATING LUMP SUM APPROPRIATION	\$	-	\$	145,400	\$	-
TOTAL COMMERCE DEVELOPMENT BOND FUND	\$	-	\$	145,400	\$	-
DEPARTMENT OF COMMERCE						
EPA 2524 COMMERCE-ECON DEVELOPMENT COMM FY05-06		66,122	\$	-	\$	-
TOTAL AZ 21ST CENTURY COMPETITIVE INITIATIVE FUND	\$ 8	66,122	\$	-	\$	-
ARIZONA STATE RETIREMENT SYSTEM						
RTA 1401 DIVESTMENTS TERRORISM COUNTRIES FY08-09	\$	14,000	\$	-	\$	-
RTA 1401 OPERATING LUMP SUM APPROPRIATION FY10-11 RTA 1401 ADMINISTRATIVE ADJUSTMENTS		-		20,430,100		-
RTA 1401 ADMINISTRATIVE ADJUSTMENTS RTA 1401 CONTRIBUTION RATE CHANGE IMPLEMENTATION		-		-		-
RTA 1401 ASRS PLAN DESIGN CHANGES FY10-11		_		-		-
TOTAL AZ RETIREMENT SYSTEM ADMIN ACCOUNT	\$	14,000	\$	20,430,100	\$	-
ARIZONA STATE RETIREMENT SYSTEM						
RTA 1408 OPERATING LUMP SUM APPROPRIATION FY10-11	\$	-	\$	2,800,000	\$	-
TOTAL LTD TRUST FUND ADMINISTRATION ACCOUNT	\$	-	\$	2,800,000	\$	-
DEPARTMENT OF REVENUE						
RVA 1520 CASH TRANSFER TO GENERAL FUND	\$	-	\$	-	\$	-
TOTAL UNCLAIMED PROPERTY FUND	\$	-	\$	-	\$	-
DEPARTMENT OF REVENUE						
RVA 2179 OPERATING LUMP SUM APPROPRIATION	\$	-	\$	401,200	\$	-
RVA 2179 CASH TRANSFER TO GENERAL FUND	•	-		-	<u>_</u>	-
TOTAL LIABILITY SETOFF FUND	\$	-	\$	401,200	\$	-
TOTAL GENERAL GOVERNMENT	\$ 8	80,122	\$	37,217,100	\$	-
HEALTH AND WELFAARE						
DEPARTMENT OF ECONOMIC SECURITY						
DEA 2000 DERS WORKFORCE INVSTMNT ACT LOCAL GOV'S	\$	-	\$	48,040,600	\$	-
DEA 2000 ADMINISTRATIVE ADJUSTMENTS	÷	-	Ŧ	-,,	Ŧ	-
DEA 2000 DERS WIA DISCRETIONARY		-		3,614,000		-
DEA 2000 DCYF SUBSTANCE ABUSE TREATMENT (TANF)		-		2,000,000		-
DEA 2000 DCYF - PERM GUARD SUBSIDY		-		1,743,000		-
DEA 2000 DERS JOBS		-		2,000,000		-
DEA 2000 DCYF EMERGENCY PLACEMENT - TANF		-		672,700		-
DEA 2000 DCYF FOSTER CARE PLACEMENT - TANF		-		4,823,700		-

AP	UPPLEMENTAL PROPRIATIONS, MID-YEAR EVERSIONS AND ADJUSTMENTS	AP	NET PROPRIATIONS	E	XPENDITURES		LAPSED APPROPRIATION AUTHORITY	C AP	UNE 30, 2011 CONTINUING PROPRIATION AUTHORITY
\$	79,500	\$	13,519,900	\$	12,383,047	\$	1,136,853	\$	-
	19,605		19,605		19,605		-		-
\$	99,105	\$	13,539,505	\$	12,402,652	\$	1,136,853	\$	-
¢	900	¢	146,300	¢	589	¢	145,712	¢	
<u>\$</u> \$	900	<u>\$</u> \$	146,300	<u>\$</u> \$	589	<u>\$</u> \$	145,712	<u>\$</u> \$	
Ψ	000	Ψ	110,000	<u> </u>	000	Ψ	110,112	Ψ	
\$	-	\$	866,122	\$	-	\$	-	\$	866,122
\$	-	\$ \$	866,122	\$ \$	-	\$ \$	-	\$ \$	866,122
\$	-	\$	14,000	\$	14,000	\$	-	\$	-
	140,000		20,570,100		19,800,547		-		769,553
	97,360 100,000		97,360 100,000		97,360 100,000		-		-
	1,341,722		1,341,722		11,113		-		- 1,330,609
\$	1,679,082	\$	22,123,182	\$	20,023,020	\$	-	\$	2,100,162
	i		<u> </u>		<u> </u>				<u> </u>
\$	-	\$ \$	2,800,000	\$ \$	2,672,164	\$ \$	-	\$ \$	127,836
\$	-	\$	2,800,000	\$	2,672,164	\$	-	\$	127,836
¢	1 262 200	¢	1 262 200	¢	1 262 200	¢		¢	
<u>\$</u> \$	1,262,200	\$ \$	1,262,200	\$ \$	1,262,200	<u>\$</u> \$	<u>-</u>	<u>\$</u> \$	<u>-</u>
<u> </u>	.,_0_,_00	÷	.,_0_,_00	<u> </u>	.,_0_,_00	Ŧ		÷	
\$	3,700	\$	404,900	\$	300,027	\$	104,873	\$	-
	286,400		286,400		286,400		-		-
\$	290,100	\$	691,300	\$	586,427	\$	104,873	\$	-
¢	0 004 007	¢	44 400 000	¢	20.047.054	¢	4 207 420	¢	2 004 420
\$	3,331,387	\$	41,428,609	\$	36,947,051	\$	1,387,438	\$	3,094,120
\$	5,000,000	\$	53,040,600	\$	39,516,795	\$	13,523,805	\$	-
	38,972,727		38,972,727		38,972,727		-		-
	3,000,000		6,614,000		4,496,971		2,117,029		-
	2,000,000		4,000,000		3,714,302		285,698		-
	3,000,000		4,743,000		4,249,846		493,154		-
	-		2,000,000		-		2,000,000		-
	250,000 (2,925,000)		922,700 1,898,700		846,185 1,617,777		76,515 280,923		-
	(2,323,000)		1,030,700		1,017,777		200,923		-

			JULY 1, 2010 CONTINUING APPROPRIATION AUTHORITY	AP	GENERAL PROPRIATIONS	CAPITAL OUTLAY APPROPRIATIONS
DEA	2000	DCYF RESIDENTIAL PLACEMENT - TANF	-		1,333,300	<u> </u>
DEA	2000	DCYF CHILDREN SUPPORT SVCS - TANF	-		20,882,400	-
DEA	2000	DCYF EMER PLCMT TANF - SSBG	-		2,333,700	-
DEA	2000	DCYF FOS CARE PLCMNT TANF - SSBG	-		5,074,400	-
DEA	2000	DCYF RESIDENT PLCMNT TANF - SSBG	-		9,833,300	-
DEA	2000	DCYF CHILD SUPT SVCS TANF - SSBG	-		5,371,700	-
DEA	2000	DCYF ADOPT SVCS FAMILY PRESERV FY05-06	1,000,000		-	-
DEA	2000	DBME TRIBAL PASS-THRU FUNDING	-		2,251,800	-
DEA	2000	DACS COORDINATED HUNGER PROGRAM	-		500,000	-
DEA	2000	CCA SLIDING FEE SCALES TANF FY00-99	2,423,734		-	-
DEA	2000	DAY CARE SUBSIDY CARE TANF	-		15,979,900	-
DEA	2000	ADM ATTORNEY GENERAL LEGAL SERVICES	-		168,900	-
DEA	2000	ADM ATTORNEY GENERAL LEGAL SERVICES	-		17,300	-
DEA	2000	DCYF ATTORNEY GENERAL LEGAL SERVICES	-		52,300	-
DEA	2000	DCYF - ADOPTION SERVICES TANF	-		19,802,400	-
DEA		JOBS	-		9,894,700	-
		TRANSITIONAL CHILD CARE	-		36,193,000	-
DEA	2000	DAY CARE SUBSIDY	-		82,485,800	-
DEA		DACS COMMUNITY AND EMERGENCY SERVICES	-		4,549,000	-
DEA		DACS COORDINATED HOMELESS PROGRAM	-		1,649,500	-
DEA		DACS DOMESTIC VIOLENCE PREVENTION	-		6,620,700	-
DEA		DBME TANF CASH BENEFITS	-		85,985,000	-
DEA		ADM FINGER IMAGING	-		127,800	-
DEA		AGENCYWIDE OPERATING LUMP SUM APPR	-		11,752,500	-
DEA		AGENCYWIDE OPERATING LUMP SUM APPR	-		2,300,200	_
DEA		AGENCYWIDE OPERATING LUMP SUM APPR	-		22,614,900	_
DEA		AGENCYWIDE OPERATING LUMP SUM APPR	-		3,524,200	_
DER		L FEDERAL GRANT FUND	\$ 3,423,734	\$	414,192,700	\$ -
	-		÷ -, -, -	-	, - ,	<u> </u>
DEPA	RTME	NT OF ECONOMIC SECURITY				
DEA	2091	DCSE COUNTY PARTICIPATION	\$-	\$	8,600,200	\$-
DEA	2091	ADMINISTRATIVE ADJUSTMENTS	· _		-	-
DEA		DCSE ATTORNEY GENERAL LEGAL SERVICES	-		9,607,800	-
DEA		AGENCYWIDE OPERATING LUMP SUM APPR	-		39,742,500	-
	ΤΟΤΑ	L ECONOMIC SECURITY DCSE ADMINISTRATION FUND	\$ -	\$	57,950,500	\$ -
DEPA	RTME	NT OF ECONOMIC SECURITY				
DEA	2224	ADMINISTRATIVE ADJUSTMENTS	\$-	\$	-	\$-
DEA	2224	DDD STATE FUNDED LTC SERVICES	-		26,529,100	-
DEA	2224	CASE MANAGEMENT-TITLE XIX	-		40,099,300	-
DEA	2224	HOME AND COMMUNITY BASED SVC-TITLE XIX	-		691,923,600	-
DEA	2224	INSTITUTIONAL SERVICES-TITLE XIX	-		16,575,700	-
DEA	2224	LTC MEDICAL SERVICES	-		147,324,200	-
DEA	2224	DDD HOME&COMM BASED SVC STATE ONLY	-		3,990,300	-
DEA	2224	LTC ARIZONA TRAINING PROGRAM AT COOLIDGE	-		16,545,300	-
DEA	2224	AGENCYWIDE OPERATING LUMP SUM APPR	-		47,000,300	-
		CASH TRANSFER TO GENERAL FUND	-		-	-
DEA	2224	SPCL SUPPLEMENTAL APPR	-		-	-
	ΤΟΤΑ	L DEPT LONG-TERM CARE SYSTEM FUND	\$-	\$	989,987,800	\$ -

AP RE	UPPLEMENTAL PROPRIATIONS, MID-YEAR EVERSIONS AND ADJUSTMENTS	A	NET PPROPRIATIONS	E	XPENDITURES	AI	LAPSED PPROPRIATION AUTHORITY	AF	UNE 30, 2011 CONTINUING PROPRIATION AUTHORITY
	2,000,000		3,333,300		3,287,182		46,118		-
	4,300,000		25,182,400		25,182,400		-		-
	-		2,333,700		2,333,700		-		-
	-		5,074,400		3,366,127		1,708,273		-
	-		9,833,300		9,780,240		53,060		-
	-		5,371,700		3,491,538		1,880,162		-
	-		1,000,000		-		-		1,000,000
	(2,251,800)		-		-		-		-
	300,000		800,000		377,640		422,360		-
	-		2,423,734		-		-		2,423,734
	(13,262,100)		2,717,800		2,557,603		160,197		-
	1,300		170,200		114,840		55,360		-
	100		17,400		17,400		-		-
	200		52,500		52,500		-		-
	4,300,000		24,102,400		21,787,643		2,314,757		-
	-		9,894,700		9,893,689		1,011		-
	(6,200,000)		29,993,000		20,918,730		9,074,270		-
	6,200,000		88,685,800		80,442,340		8,243,460		-
	(825,000)		3,724,000		3,297,410		426,590		-
	-		1,649,500		1,612,932		36,568		-
	-		6,620,700		6,111,226		509,474		-
	(21,885,600)		64,099,400		62,099,400		2,000,000		-
	400		128,200		88,355		39,845		-
	239,500		11,992,000		11,062,559		929,441		-
	97,300		2,397,500		-		2,397,500		-
	40,793,100		63,408,000		58,793,744		4,614,256		-
_	(3,524,200)		-		-		-		-
\$	59,580,927	\$	477,197,361	\$	420,083,801	\$	53,689,826	\$	3,423,734
\$	-	\$	8,600,200	\$	6,758,620	\$	1,841,580	\$	-
	9,676,979		9,676,979		9,676,979		-		-
	26,400		9,634,200		7,671,258		1,962,942		-
	8,646,900		48,389,400		35,269,725		13,119,675		-
\$	18,350,279	\$	76,300,779	\$	59,376,582	\$	16,924,197	\$	-
\$	64,803,048	\$	64,803,048	\$	64,803,048	\$	-	\$	-
	1,100		26,530,200		21,855,964		4,674,236		-
	1,652,500		41,751,800		34,950,608		6,801,192		-
	(34,537,900)		657,385,700		530,039,391		127,346,309		-
	2,827,200		19,402,900		16,698,458		2,704,442		-
	(14,987,100)		132,337,100		120,204,840		12,132,260		-
	-		3,990,300		-		3,990,300		-
	438,600		16,983,900		14,442,986		2,540,914		-
	2,008,200		49,008,500		34,622,307		14,386,193		-
	30,000,000		30,000,000		30,000,000		-		-
	16,900,000		16,900,000		16,900,000		-		-
\$	69,105,648	\$	1,059,093,448	\$	884,517,603	\$	174,575,845	\$	-

STATE OF ARIZONA FIDUCIARY FUNDS STATEMENT OF EXPENDITURES - APPROPRIATION TO ACTUAL BUDGETARY (LEGAL) BASIS FOR THE YEAR ENDED JUNE 30, 2011

	C API	ULY 1, 2010 ONTINUING PROPRIATION AUTHORITY	AI	GENERAL PPROPRIATIONS	CAPITAL OUTLAY	
DEPARTMENT OF ECONOMIC SECURITY						
DEA 9000 AGENCYWIDE OPERATING LUMP SUM APPR	\$	-	\$	1,000,000	\$ -	
TOTAL INDIRECT COST RECOVERY FUND	\$	-	\$	1,000,000	\$-	
ARIZONA HEALTH CARE COST CONTAINMENT SYSTEM						
HCA 1310 PROP 204 - CAPITATION	\$	-	\$	40,367,900	<u> </u>	
TOTAL TOBACCO PRODUCTS TAX FUND	\$	-	\$	40,367,900	\$-	
ARIZONA HEALTH CARE COST CONTAINMENT SYSTEM						
HCA 2120 OPERATING LUMP SUM APPROPRIATION	\$	_	\$	42,087,000	\$-	
HCA 2120 DOA DATA CENTER CHARGES	Ψ	_	Ψ	3,992,800	Ψ -	
HCA 2120 DES TITLE XIX PASS THROUGH		_		204,800	_	
HCA 2120 DES ELIGIBILITY		_		29,438,600	_	
HCA 2120 NEW-EXPANDED GRADUATE MED ED PRG FY06-07		4,494,824		-	<u> </u>	
HCA 2120 CRITICAL ACCESS HOSPITALS		-		1,119,400	-	
HCA 2120 CAPITATION		-		1,446,176,800	-	
HCA 2120 HEALTH PLAN PAYMENT DEFERRAL		-		-	-	
HCA 2120 FEE FOR SERVICE		-		444,173,400	-	
HCA 2120 REINSURANCE		-		107,729,300	-	
HCA 2120 MEDICARE PREMIUMS		-		86,109,000	-	
HCA 2120 MENTAL HEALTH - ADULTS		45,368		-	-	
HCA 2120 DISPROPORTIONATE SHARE PAYMENTS		-		4,531,500	-	
HCA 2120 RURAL HOSPITAL REIMBURSEMENT		-		9,116,400	-	
HCA 2120 BREAST AND CERVICAL CANCER		-		1,382,500	-	
HCA 2120 TICKET TO WORK		-		4,729,900	-	
HCA 2120 PROP 204 - CAPITATION		-		990,348,100	-	
HCA 2120 PROP 204 FEE-FOR-SERVICE		-		172,158,100	-	
HCA 2120 PROP 204 MEDICARE		-		12,538,100	-	
HCA 2120 PROP 204-REINSURANCE		-		39,038,500	-	
HCA 2120 PROP 204 AHCCCS ADMINISTRATION		-		3,604,000	-	
HCA 2120 PROP 204 DES ELIGIBILITY		-		11,080,400	-	
HCA 2120 ADMINISTRATIVE ADJUSTMENTS		-		-		
TOTAL AHCCCS FUND	\$	4,540,192	\$	3,409,558,600	\$ -	
ARIZONA HEALTH CARE COST CONTAINMENT SYSTEM						
HCA 2223 PROGRAM LUMP SUM APPROPRIATION	\$	-	\$	1,065,224,300	\$ -	
HCA 2223 MEDICAL CLAWBACK PAYMENTS - LTC	•	-	•	7,512,400	-	
HCA 2223 BOARD OF NURSING - LTCF NURSING		-		104,900	-	
TOTAL AZ LONG-TERM CARE SYSTEM FUND	\$	-	\$	1,072,841,600	\$ -	
ARIZONA HEALTH CARE COST CONTAINMENT SYSTEM						
HCA 2468 PROP 204 - CAPITATION	\$	-	\$	94,564,900	\$-	
HCA 2468 PROP 204 AHCCCS ADMINISTRATION		-		429,400	-	
HCA 2468 PROP 204 DES ELIGIBILITY	<u>_</u>	-	<u>^</u>	3,217,000	-	
TOTAL ARIZONA TOBACCO LITIGATION SETTLEMENT FE	\$	-	\$	98,211,300	\$-	
BUDGET NEUTRALITY COMPLIANCE FUND HCA 2478 PROP 204 DES ELIGIBILITY	\$		¢	2 117 200	¢	
HCA 2478 PROP 204 DES ELIGIBILITY HCA 2478 ADMINISTRATIVE ADJUSTMENTS	Φ	-	\$	3,117,300	\$-	
TOTAL BUDGET NEUTRALITY COMPLIANCE FUND	<u>\$</u>		\$	3,117,300	\$ -	
	Ψ		Ψ	3,111,000	*	

AF Ri	SUPPLEMENTAL PROPRIATIONS, MID-YEAR EVERSIONS AND ADJUSTMENTS	A	NET PPROPRIATIONS		EXPENDITURES	A	LAPSED PPROPRIATION AUTHORITY	JUNE 30, 2011 CONTINUING APPROPRIATION AUTHORITY				
\$	-	\$	1,000,000	\$	-	\$	1,000,000	\$	-			
\$ \$	-	\$ \$	1,000,000	\$ \$	-	\$ \$	1,000,000	\$ \$	-			
\$ \$	-	\$ \$	40,367,900 40,367,900	\$ \$	40,367,900 40,367,900	\$ \$	-	\$ \$	-			
\$	(3,916,000)	\$	38,171,000	\$	29,280,890	\$	8,890,110	\$	-			
	2,900,000		6,892,800		6,145,959		746,841		-			
	145,200		350,000		162,159		187,841		-			
	(4,501,400)		24,937,200		16,214,815		8,722,385		-			
	-		4,494,824		-		-		4,494,824			
	50		1,119,450		1,119,450		-		-			
	179,140,299		1,625,317,099		1,498,287,134		127,029,965		-			
	223,709,900		223,709,900		223,709,900		-		-			
	8,558,600		452,732,000		447,882,453		4,849,547		-			
	(2,289,100)		105,440,200		96,171,701		9,268,499		-			
	3,084,900		89,193,900		88,860,890		333,010		-			
	-		45,368		-		-		45,368			
	5,784,841		10,316,341		4,202,300		6,114,041		-			
	(1,110,290)		8,006,110		8,006,110		-		-			
	-		1,382,500		746,910		635,590		-			
	822,500		5,552,400		5,351,667		200,733		-			
	314,872,600		1,305,220,700		1,183,561,195		121,659,505		-			
	83,562,000		255,720,100		252,743,665		2,976,435		-			
	16,084,700		28,622,800		27,605,208		1,017,592		-			
	19,115,000		58,153,500		57,776,651		376,849		-			
	1,270,700		4,874,700		4,429,991		444,709		-			
	8,673,900		19,754,300		15,165,597		4,588,703		-			
	15,490,228		15,490,228		15,490,228		-		-			
\$	871,398,628	\$	4,285,497,420	\$	3,982,914,871	\$	298,042,357	\$	4,540,192			
\$	(36,337,985)	\$	1,028,886,315	\$	995,865,444	\$	33,020,871	\$	-			
	(336,415)		7,175,985		7,175,985		-		-			
	-		104,900		104,800		100		-			
\$	(36,674,400)	\$	1,036,167,200	\$	1,003,146,229	\$	33,020,971	\$				
\$	13,646,400	\$	108,211,300	\$	99,161,581	\$	9,049,719	\$	-			
	(429,400) (3,217,000)		-		-		-		-			
\$	10,000,000	\$	108,211,300	\$	99,161,581	\$	9,049,719	\$				
<u> </u>	10,000,000	<u> </u>	100,211,000	<u> </u>		<u> </u>	0,040,110	Ψ				
\$	-	\$	3,117,300	\$	2,337,975	\$	779,325	\$	-			
	757,921		757,921		757,921		-		-			
\$	757,921	\$	3,875,221	\$	3,095,896	\$	779,325	\$	-			

STATE OF ARIZONA FIDUCIARY FUNDS STATEMENT OF EXPENDITURES - APPROPRIATION TO ACTUAL **BUDGETARY (LEGAL) BASIS** FOR THE YEAR ENDED JUNE 30, 2011

	C APF	ULY 1, 2010 ONTINUING PROPRIATION UTHORITY	AI	GENERAL PPROPRIATIONS	-	PITAL OUTLAY ROPRIATIONS
DEPARTMENT OF HEALTH SERVICES						
HSA 2000 ADMINISTRATIVE ADJUSTMENTS	\$	-	\$	-	\$	-
HSA 2000 ASSURANCE AND LICENSURE		-		832,200		-
HSA 2000 TANF PERINATAL SERVICES FY99-00	-	47,270		-		-
TOTAL FEDERAL GRANT FUND	\$	47,270	\$	832,200	\$	-
DEPARTMENT OF HEALTH SERVICES						
HSA 3039 VITAL RECORDS MAINTENANCE	\$	-	\$	433,700	\$	-
TOTAL VITAL RECORDS ELECTRONIC SYSTEMS FUND	\$	-	\$	433,700	\$ \$	-
DEPARTMENT OF HEALTH SERVICES						
HSA 3120 AGENCYWIDE OPERATING LUMP SUM APPN	\$	-	\$	7,879,300	\$	-
HSA 3120 ASH CORRECTIVE ACTION PLAN SUP FY04-05	·	398,060		-		-
HSA 3120 SEXUALLY VIOLENT PERSONS		-		2,149,500		-
HSA 3120 COMMUNITY PLACEMENT TREATMENT		-		1,130,700		-
TOTAL ARIZONA STATE HOSPITAL FUNE	\$	398,060	\$	11,159,500	\$	-
DEPARTMENT OF HEALTH SERVICES						
HSA 9001 AGENCYWIDE OPERATING LUMP SUM APPN	\$	-	\$	7,827,500	\$	-
HSA 9001 ADHS INDIRECT COSTS AHCCCS - CRS	Ŧ	-	Ŷ	350,000	Ŧ	-
TOTAL INDIRECT COST FUND	\$	-	\$	8,177,500	\$	-
TOTAL HEALTH AND WELFARE	\$	8,409,256	\$	6,107,830,600	\$	-
INSPECTION AND REGULATION						
CORPORATION COMMISSION						
CCA 3014 OPERATING LUMP SUM APPROPRIATION	\$	-	\$	51,800	\$	-
TOTAL ARIZONA ARTS TRUST FUND	\$	-	\$	51,800	\$	-
DEPARTMENT OF REAL ESTATE						
REA 3119 CASH TRANSFER TO GENERAL FUND	\$	-	\$	-	\$	-
TOTAL REAL ESTATE RECOVERY FUND	\$	-	\$	-	\$	-
	-		<u> </u>		<u> </u>	
TOTAL INSPECTION AND REGULATION	\$	-	\$	51,800	\$	-
EDUCATION						
BOARD OF MEDICAL STUDENT LOANS						
MSA 3306 MEDICAL STUDENT FINANCIAL ASSIST FY08-09	\$	309,800	\$	-	\$	-
MSA 3306 MEDICAL STUDENT FINANCIAL ASSIST FY06-07		346,555		-		-
MSA 3306 MEDICAL STUDENT FINANCIAL ASSISTANCE		<u> </u>		29,000		
TOTAL MEDICAL STUDENT LOAN FUND	\$	656,355	\$	29,000	\$	-
TOTAL EDUCATION	\$	656,355	\$	29,000	\$	-

	SUPPLEMENTAL APPROPRIATIONS, MID-YEAR REVERSIONS AND ADJUSTMENTS	A	NET PPROPRIATIONS	E	EXPENDITURES	A	LAPSED PPROPRIATION AUTHORITY		JUNE 30, 2011 CONTINUING APPROPRIATION AUTHORITY
\$	133,664 3,900	\$	133,664 836,100	\$	133,664 820,719	\$	- 15,381	\$	-
	-		47,270		-		-		47,270
\$	137,564	\$	1,017,034	\$	954,383	\$	15,381	\$	47,270
¢		¢	433,700	¢	175,023	¢	258,677	¢	
\$ \$	-	\$ \$	433,700	\$ \$	175,023	\$ \$	258,677	\$ \$	-
\$	-	\$	7,879,300	\$	6,352,398	\$	1,526,902	\$	-
	-		398,060		-		-		398,060
	-		2,149,500 1,130,700		1,735,893		413,607 1,130,700		-
\$	-	\$	11,557,560	\$	8,088,291	\$	3,071,209	\$	398,060
\$	55,800	\$	7,883,300	\$	7,817,578	\$	65,722	\$	-
\$	- 55,800	\$	350,000 8,233,300	\$	175,000 7,992,578	\$	175,000 240,722	\$	-
\$	992,712,367	\$	7,108,952,222	\$	6,509,874,739	\$	590,668,228	\$	8,409,256
\$	900	\$	52,700	\$	52,665	\$	35	\$	_
\$	900	\$	52,700	\$	52,665	\$	35	\$ \$	_
\$ \$	<u> </u>	\$ \$	157,300 157,300	\$ \$	157,300 157,300	<u>\$</u> \$		<u>\$</u> \$	
–		<u> </u>		<u> </u>		÷		Ŧ	
\$	158,200	\$	210,000	\$	209,965	\$	35	\$	-
\$	-	\$	309,800 346,555 29,000	\$	-	\$	- -	\$	309,800 346,555
\$	-	\$	685,355	\$	-	\$	29,000 29,000	\$	656,355
\$		\$	685,355	\$		\$	29,000	\$	656,355

STATE OF ARIZONA FIDUCIARY FUNDS STATEMENT OF EXPENDITURES - APPROPRIATION TO ACTUAL BUDGETARY (LEGAL) BASIS FOR THE YEAR ENDED JUNE 30, 2011

	C APF	ULY 1, 2010 ONTINUING PROPRIATION AUTHORITY	A	GENERAL PROPRIATIONS	CAPITAL OUTLAY APPROPRIATIONS		
PROTECTION AND SAFETY							
DEPARTMENT OF CORRECTIONS							
DCA 2107 OPERATING LUMP SUM APPROPRIATION	\$	-	\$	507,500	\$	-	
TOTAL STATE EDUCATION FUND FOR CORRECTIONAL ED	\$	-	\$	507,500	\$	-	
DEPARTMENT OF PUBLIC SAFETY							
PSA 2372 CASH TRANSFER TO GENERAL FUND	\$	-	\$	-	\$	-	
TOTAL SEX OFFENDER MONITORING FUND	\$	-	\$	-	\$	-	
TOTAL PROTECTION AND SAFETY	\$	-	\$	507,500	\$		
TOTAL APPROPRIATED FIDUCIARY FUNDS	\$	9,945,733	\$	6,145,636,000	\$		

A	SUPPLEMENTAL APPROPRIATIONS, MID-YEAR REVERSIONS AND ADJUSTMENTS	A	NET PPROPRIATIONS	E	EXPENDITURES		LAPSED PROPRIATION AUTHORITY	JUNE 30, 2011 CONTINUING APPROPRIATION AUTHORITY		
\$	5,300 5,300	\$ \$	512,800 512,800	\$ \$	413,919 413,919	\$ \$	98,881 98,881	\$		
\$ \$	16,600 16,600	\$ \$	16,600 16,600	\$ \$	16,600 16,600	\$ \$	-	\$ \$	-	
\$	21,900	\$	529,400	\$	430,519	\$	98,881	\$	-	
\$	996,223,854	\$	7,151,805,587	\$	6,547,462,274	\$	592,183,583	\$	12,159,731	

THIS PAGE INTENTIONALLY

LEFT BLANK

	-	ND BALANCE ULY, 1 2010		EVENUES AND RANSFERS IN		ENDITURES AND		JND BALANCE UNE 30, 2011
GENERAL GOVERNMENT								
DEPARTMENT OF ADMINISTRATION								
TREASURER WARRANT NOTE REDEMPTION FUND						<i>//</i>		
AAA 1029 TREASURER WARRANT NOTE REDEMPTIONS TOTAL FUND	\$	(182,376.82)	\$ \$	-	\$ \$	(182,376.82) (182,376.82)	\$	-
CREDIT CARD INCENTIVES AND REBATE CLEARING FUND								
AAA 2601 NON-APPROPRIATED - GENERAL			\$	30,029.73	\$	-		
AAA 2602 NON-APPROPRIATED - GENERAL			·	18,017.84	·	-		
TOTAL FUND	\$	-	\$	48,047.57	\$	-	\$	48,047.57
CERTIFICATE OF PARTICIPATION FUND FUND ADMINISTRATION								
AAA 5005 2001A COP			\$	4,926,200.00	\$	4,917,987.00		
AAA 5005 2002B COP				25,883,560.29		25,873,297.31		
AAA 5005 2004A COP				2,697,564.66		2,687,500.51		
AAA 5005 NON-APPROPRIATED - GENERAL	то			52,066,900.00		56,840,982.08		
AAA 5005 2002A HEALTH LAB - DEBT SERVICE PAYMEN AAA 5005 2002A HRIS - DEBT SERVICE PAYMENTS	15			2,556,790.00		2,554,428.51		
AAA 5005 2002A HRIS - DEBT SERVICE PAYMENTS AAA 5005 2008A FORENSIC UNIT-DS & RENT				4,749,700.00 3,113,700.00		4,743,963.91 3,109,009.68		
AAA 5005 2008A PRISON PROJECT-DS & RENT				20,760,000.00		16,036,568.51		
AAA 5005 2008A PRISON WATER PROJECT-DS & RENT				656,000.00		655,012.79		
AAA 5005 2004B COP DEBT SERVICE PAYMENTS				3,194,300.00		3,185,964.65		
AAA 5013 2008A FORENSIC UNIT-DRAWS				16,734,766.50		16,734,766.50		
TOTAL FUND ADMINISTRATION			\$	137,339,481.45	\$	137,339,481.45		
DEPARTMENT OF ADMINISTRATION								
ADA 5011 2008A COP 4000 PRISON BEDS			\$	54,594.67	\$	12,557,045.18		
ADA 5012 2008A COP WASTE WATER PROJECTS				18,746.39		157,236.34		
ADA 5013 2008A COP FORENSIC HOSPITAL TOTAL AGENCY			\$	16,734,766.50 16,808,107.56	\$	15,399,477.74 28,113,759.26		
TOTAL FUND	\$	20,607,752.34	\$	154,147,589.01	\$	165,453,240.71	\$	9,302,100.64
STATE LOTTERY REVENUE BOND DEBT SERVICE FU								
AAA 5040 NON-APPROPRIATED - GENERAL			\$	21,446,441.36	\$	21,630,026.70		
TOTAL FUND	\$	2,255,045.34	\$	21,446,441.36	\$	21,630,026.70	\$	2,071,460.00
STATEWIDE PAYROLL FUND								
AAA 9230 CASH TRANSFER TO GENERAL FUND			\$	-	\$	300,000.00		
AAA 9230 GARNISHMENT ADMINISTRATION				166,134.08		16,625.41		
AAA 9220 INTERFUND TRANSFERS	•	044 005 07	-	1,228.74	•	-	•	404 740 70
TOTAL FUND	\$	314,005.37	\$	167,362.82	\$	316,625.41	\$	164,742.78
CAPITAL OUTLAY STABILIZATION FUND								
DEPARTMENT OF ADMINISTRATION ADA 1600 REVENUE COLLECTIONS			\$	20,328,919.79	\$			
ADA 1600 REVENUE COLLECTIONS ADA 1600 APPROPRIATED ACTIVITY			φ	20,328,919.79	φ	- 17,082,906.72		
TOTAL AGENCY			\$	20,330,269.79	\$	17,082,906.72		
ARIZONA HISTORICAL SOCIETY								
HIA 1600 APPROPRIATED ACTIVITY				-		430,800.00		
DEPARTMENT OF HEALTH SERVICES								
HSA 1600 APPROPRIATED ACTIVITY				-		1,587,133.97		
DEPARTMENT OF PUBLIC SAFETY								
PSA 1600 APPROPRIATED ACTIVITY				-		17,074.03		

		IND BALANCE IULY, 1 2010		EVENUES AND RANSFERS IN		ENDITURES AND ANSFERS OUT	ND BALANCE JNE 30, 2011
SUPREME COURT SPA 1600 APPROPRIATED ACTIVITY				-		6,235.05	
TOTAL FUND	\$	3,494,793.75	\$	20,330,269.79	\$	19,124,149.77	\$ 4,700,913.77
FEDERAL GRANT FUNDADA2000NON-APPROPRIATED - GENERALADA2000INTERFUND TRANSFERSADA2000BULLETPROOF VEST PROGRAMADA2000PANDEMIC PLANNING DHS FEDERAL GRANTADA2000GOHS GRANTSADA2000NON-APPROPRIATEDADA2002NON-APPROPRIATEDADA2002NON-APPROPRIATED			\$	(1,578.81) - 95,507.44 100,000.00 48,348.17 (1,252.01) (2,147.60)	\$	2,504.53 98,668.17 80,606.73 47,244.30	
TOTAL FUND	\$	60,490.77	\$	238,877.19	\$	229,023.73	\$ 70,344.23
STATEWIDE DONATIONS ADA 2025 EMPLOYEE RECOGNITION ADA 2025 911 EMERGENCY TELECOMMUNICATION TOTAL FUND	\$	224,575.00	\$ \$	2,349.71 - 2,349.71	\$ \$	3,209.69 44,417.56 47,627.25	\$ 179,297.46
STATE MONUMENT AND MEMORIAL REPAIR FUND	\$	25,250.00	\$	-	\$	-	\$ 25,250.00
STATE TRAFFIC AND PARKING CONTROL FUND ADA 2453 TRAFFIC AND PARKING TICKETS COLLECT/E> TOTAL FUND	(P \$	924.62	\$ \$	4,087.00 4,087.00	\$	926.54 926.54	\$ 4,085.08
CONSUMER LOSS RECOVERY FUND ADA 2469 ALTERNATIVE FUEL CLAIMS PROGRAM TOTAL FUND	\$	17,849.62	\$ \$	(17,849.62) (17,849.62)	\$ \$	<u>-</u>	\$
PLTO COLLECTIONS AND DISBURSEMENTS ADA 5010 PLTO TOTAL FUND	\$	194,618.79	\$ \$	12,194,325.62 12,194,325.62	\$ \$	12,208,808.11 12,208,808.11	\$ 180,136.30
INTERGOVERNMENTAL AND INTERAGENCY SERVICE AGREEMENT FUND ADA 2500 RISK MANAGEMENT GRANTS ADA 2500 GSD ISA'S ADA 2500 ADOT CAPITAL/MAINTENCE PROJECTS ADA 2500 ADJC BLACK CANYON VOC ED BUILDING ADA 2500 ADJC AMS HEALTH UNIT UPGRADES ADA 2500 PROJECT EAGLE ADA 2500 PROJECT EAGLE ADA 2500 ISD ISA'S ADA 2500 EXPANSION VEHICLE ISA ADA 2500 EXPANSION VEHICLE ISA ADA 2500 EMPLOYEE BUS PAYMENTS ADA 2500 EMPLOYEE BUS PAYMENTS ADA 2500 CAPITAL POLICE ISA ADA 2500 CAPITAL POLICE ISA ADA 2500 CAPITAL POLICE OFF DUTY ADA 2500 CAPITAL POLICE SEIZURES ADA 2500 GAAP REVENUE OFFSET ADA 2500 GAAP EXPENDITURE OFFSET ADA 2500 GAAP EXPENDITURE OFFSET TOTAL FUND	\$	1,706,999.68	\$	101,169.52 837,156.52 100,901.00 (1,099.13) (420.90) - (58,170.00) - 393,015.53 274,147.36 638,610.09 1,208,412.21 634,820.38 (664.38) 6,696.68 58,170.00 - -	\$	136,565.72 954,685.52 95,193.79 453.69 (58,170.00) 59,194.68 563,776.72 266,342.21 584,929.38 1,429,976.37 653,389.45 - 13,480.52 - 58,170.00 4,757,988.05	\$ 1,141,756.51
SPECIAL EVENTS FUND ADA 2503 SPECIAL EVENTS CONFERENCE ROOM SET U TOTAL FUND	JP \$	2,005.84	\$ \$	20,200.00 20,200.00	\$	4,950.70 4,950.70	\$ 17,255.14
CREDIT CARD CLEARING FUND ADA 2600 CREDIT CARD CLEARING TOTAL FUND	\$	751.51	\$ \$	8,232.55 8,232.55	\$ \$	-	\$ 8,984.06

		ALANCE 1 2010		VENUES AND ANSFERS IN		NDITURES AND NSFERS OUT		ND BALANCE INE 30, 2011
FEDERAL ECONOMIC RECOVERY FUND ADA 2999 GSD ARRA PROJECTS TOTAL FUND	<u>\$ 6</u>	63,345.41	\$	4,327,971.26 4,327,971.26	\$ \$	4,265,997.89 4,265,997.89	\$	125,318.78
STATE EMPLOYEE SUGGESTION PROGRAM AWARD	I \$	11.04	\$	-	\$	-	\$	11.04
AFIS II COLLECTIONS ADA 4203 AFIS II OTHER AGENCY ADA 4203 CASH TRANSFER TO GENERAL FUND TOTAL FUND	\$ 1,16	63,059.41	\$ \$	1,738,600.00 - 1,738,600.00	\$ \$	1,302,684.36 424,000.00 1,726,684.36	\$	1,174,975.05
CO-OP STATE PURCHASING FUND ADA 4213 EPS CO-OP TOTAL FUND	<u>\$</u> 3	30,495.95	\$	2,981,406.56 2,981,406.56	\$ \$	2,695,068.81 2,695,068.81	\$	316,833.70
OFFICE OF EQUAL OPPORTUNITY								
FEDERAL GRANT FUND AFA 2000 EQUAL OPPORTUNITY PROGRAMS TOTAL FUND	<u>\$</u>	32,540.51	\$ \$	35,869.00 35,869.00	\$ \$	66,071.14 66,071.14	\$	2,338.37
ATTORNEY GENERAL								
MICROSOFT SETTLEMENT FUND AGA 1992 PUBLIC ADVOCACY DIVISION TOTAL FUND	<u>\$ 43</u>	35,693.62	\$ \$	-	\$ \$	338,888.87 338,888.87	\$	96,804.75
FEDERAL GRANT FUND AGA 2000 FINANCE DIVISION AGA 2000 CIVIL RIGHTS DIVISION AGA 2000 CRIMINAL DIVISION TOTAL FUND	\$ 78	34,177.66	\$	544,577.09 637,424.48 2,059,730.97 3,241,732.54	\$	560,518.66 902,165.61 1,909,144.94 3,371,829.21	\$	654,080.99
ATTORNEY GENERAL AGENCY SERVICES FUND AGA 2157 REVENUE COLLECTIONS AGA 2157 APPROPRIATED ACTIVITY TOTAL FUND	\$ 1,15	59,890.88	\$	12,403,955.62 (484,910.65) 11,919,044.97	\$ \$	12,402,651.97 12,402,651.97	\$	676,283.88
VICTIM WITNESS ASSISTANCE FUND AGA 7561 CRIMINAL DIVISION TOTAL FUND	\$	_	\$ \$	45,500.00 45,500.00	\$ \$	43,699.99 43,699.99	\$	1,800.01
INTERGOVERNMENTAL AND INTERAGENCY SERVICE AGREEMENT FUND AGA 2500 CIVIL DIVISION AGA 2500 CHILD AND FAMILY PROTECTION DIVISION AGA 2500 FINANCE DIVISION AGA 2500 PUBLIC ADVOCACY DIVISION AGA 2500 CRIMINAL DIVISION TOTAL FUND	_\$ (27	79,917.45)	\$	70,000.00 1,215,282.87 1,130,620.33 575,637.41 638,550.69 3,630,091.30	\$	- 865,734.79 1,118,375.69 449,949.47 627,672.80 3,061,732.75	\$	288,441.10
FEDERAL ECONOMIC RECOVERY FUND AGA 2999 CRIMINAL DIVISION TOTAL FUND	\$ 81	15,470.24	\$	3,407,124.54 3,407,124.54	\$ \$	3,863,392.27 3,863,392.27	\$	359,202.51
INDIRECT COST RECOVERY FUND AGA 9001 ADMINISTRATIVE OPERATIONS DIVISION AGA 9001 FINANCE DIVISION AGA 9001 CRIMINAL DIVISION TOTAL FUND	¢		\$	328.77 822,933.24 - 823,262.01	\$	56,252.15 31,773.34 1,790.84	¢	722 115 60
TOTAL FORD	\$		φ	023,202.01	\$	89,816.33	\$	733,445.68

	FUND BALANCE JULY, 1 2010			VENUES AND RANSFERS IN		NDITURES AND	ND BALANCE JNE 30, 2011
AUDITOR GENERAL							
AUDIT SERVICES REVOLVING FUND AUA 2242 AUDIT SERVICES REVOLVING FUND TOTAL FUND	\$	972,459.30	\$ \$	2,912,826.90 2,912,826.90	\$ \$	1,984,623.16 1,984,623.16	\$ 1,900,663.04
COURT OF APPEALS DIV I							
JUDICIAL COLLECTION ENHANCEMENT FUND COA 2246 SUR CHARGE TOTAL FUND COURT OF APPEALS COLLECTION ENHANCEMENT F	<u>\$</u>	683,752.87	\$	(665,529.27) (665,529.27)	\$ \$		\$ 18,223.60
COA 2539 FEE COLLEC & PROCESSING IMPROV - LOCA TOTAL FUND	\$	151,470.77	\$ \$	31,301.26 31,301.26	\$ \$	4,960.00 4,960.00	\$ 177,812.03
COURT OF APPEALS DIV II							
JUDICIAL COLLECTION ENHANCEMENT FUND CTA 2246 SUR CHARGE TOTAL FUND	\$	266,467.27	\$	(175,352.51) (175,352.51)	\$ \$	<u> </u>	\$ 91,114.76
INTERGOVERNMENTAL AND INTERAGENCY SERVICE AGREEMENT FUND CTA 2500 CPAF PROGRAMS TOTAL FUND	\$	51,583.00	\$	51,583.00 51,583.00	\$ \$	25,791.50 25,791.50	\$ 77,374.50
COMMISSION FOR DEAF AND HARD OF HEARING							
FEDERAL GRANT FUND	\$	53,915.23	\$	-	\$	-	\$ 53,915.23
DEPARTMENT OF COMMERCE							
MILITARY INSTALLATION FUND EPA 1011 COMMUNITY DEVELOPMENT EPA 1012 COMMUNITY DEVELOPMENT TOTAL FUND	\$	3,137,351.00	\$ \$	1,623,844.58 406,784.10 2,030,628.68	\$ \$	3,766,762.96 1,401,216.72 5,167,979.68	\$
ARIZONA JOB TRAINING FUND EPA 1237 WORKFORCE & BUSINESS DEVELOPMENT TOTAL FUND	\$	18,021,650.08	\$ \$	11,932,618.57 11,932,618.57	\$ \$	2,349,905.95 2,349,905.95	\$ 27,604,362.70
FEDERAL GRANT FUNDEPA2000WORKFORCE & BUSINESS DEVELOPMENTEPA2000STRATEGIC RESEARCH & INVESTMENTEPA2000COMMUNITY DEVELOPMENTEPA2000ENERGY PROGRAMSEPA2000OPERATIONSEPA2000INTEREST EARNINGSEPA2000GAAP EXPENDITURE OFFSETEPA2000INTERFUND TRANSFERSTOTAL FUND	\$	743,567.08	\$	609,068.70 1,072,243.49 190,990.70 5,602,073.34 - 3,057.27 25,607.09 - 659,600.22 8,162,640.81	\$	563,826.71 1,061,086.64 158,584.71 5,596,191.12 198,847.82 - 25,607.09 206,745.73 - 7,810,889.82	\$ 1,095,318.07
COMMERCE DEVELOPMENT BOND FUND EPA 2196 REVENUE COLLECTION EPA 2196 APPROPRIATED ACTIVITY TOTAL FUND	\$	2,005,826.36	\$ \$	(998,146.00) - (998,146.00)	\$ \$	- 588.50 588.50	\$ 1,007,091.86

GREATER ARIZONA DEVELOPMENT AUTHORITY	-	ND BALANCE ULY, 1 2010		EVENUES AND RANSFERS IN		ENDITURES AND ANSFERS OUT	FUND BALANCE JUNE 30, 2011	
REVOLVING FUND EPA 2311 STRATEGIC RESEARCH & INVESTMENT TOTAL FUND	\$	12,698,633.06	\$ \$	306,832.39 306,832.39	\$ \$	211,540.48 211,540.48	\$	12,793,924.97
INTERGOVERNMENTAL AND INTERAGENCY SERVICE AGREEMENT FUND EPA 2500 WORKFORCE & BUSINESS DEVELOPMENT EPA 2500 STRATEGIC RESEARCH & INVESTMENT EPA 2500 OPERATIONS TOTAL FUND	\$	16,539.72	\$	623,140.00 650,576.48 19,800.00 1,293,516.48	\$	610,916.56 652,317.63 19,800.00 1,283,034.19	\$	27,022.01
NURSING EDUCATION DEMONSTRATION PROJECT EPA 2514 WORKFORCE & BUSINESS DEVELOPMENT TOTAL FUND	\$	2,793,786.67	\$ \$	-	\$	186,599.37 186,599.37	\$	2,607,187.30
FEDERAL ECONOMIC RECOVERY FUNDEPA2999WORKFORCE & BUSINESS DEVELOPMENTEPA2999STRATEGIC RESEARCH & INVESTMENTEPA2999ENERGY PROGRAMSEPA2999OPERATIONSTOTAL FUND	\$	2,274.87	\$ \$	349,701.00 689,181.72 56,400,976.95 213,461.64 57,653,321.31	\$	349,701.00 689,693.57 56,402,739.97 213,461.64 57,655,596.18	\$	<u> </u>
GOVERNOR'S OFFICE OF HIGHWAY SAFETY								
FEDERAL GRANT FUND GHA 2000 ADMINISTRATION AND REPORTING GHA 2000 HIGHWAY SAFETY AWARENESS PROGRAMS TOTAL FUND	\$	112,331.57	\$ \$	5,144,489.46 6,186,685.40 11,331,174.86	\$ \$	5,129,880.99 6,173,826.58 11,303,707.57	\$	139,798.86
STATEWIDE DONATIONS FUND	\$	7,347.00	\$	-	\$	-	\$	7,347.00
MOTORCYCLE SAFETY FUND GHA 2479 VOLUNTARY MOTORCYCLE EDUCATION AWA GHA 2479 APPROPRIATED ACTIVITY GHA 2479 INTERFUND TRANSFERS TOTAL FUND	RENE	201,210.92	\$	172,286.85 - - 172,286.85	\$	50,000.00 20,000.00 70,000.00	\$	303,497.77
INTERGOVERNMENTAL AND INTERAGENCY SERVICE AGREEMENT FUND GHA 2500 INTERAGENCY AGREEMENT-STATE HIGHWAY GHA 2500 ADMINISTRATION AND REPORTING GHA 2500 HIGHWAY SAFETY AWARENESS PROGRAMS TOTAL FUND	Y FUN	D 294,620.35	\$	1,500.00 314,717.06 20,389.78 336,606.84	\$	330,655.90 69,829.86 400,485.76	\$	230,741.43
CONFERENCES, WORKSHOPS AND OTHER EDUCATION FUND	\$	25,977.36	\$		\$	-	\$	25,977.36
GOVERNMENT INFORMATION TECHNOLOGY AGENC	Y							
FEDERAL GRANT FUND GTA 2000 AZ3D GTA 2000 AZDOHS GRANTS TOTAL FUND	\$	112,902.29	\$ \$	415,578.78 333,212.91 748,791.69	\$ \$	355,213.79 416,560.05 771,773.84	\$	89,920.14
ANTI-RACKETEERING REVOLVING FUND GTA 2131 PSCC - DETAIL DESIGN INTEROPERABILITY TOTAL FUND	\$	2,200,000.00	\$ \$		\$	611,207.01 611,207.01	\$	1,588,792.99
STATE WEB PORTAL FUND GTA 2531 REVENUE COLLECTIONS GTA 2531 APPROPRIATED ACTIVITY TOTAL FUND	\$	14,809.17	\$ \$	6,524,066.35 - 6,524,066.35	\$ \$	5,650,548.29 5,650,548.29	\$	888,327.23

	FUND BALANCE JULY, 1 2010	REVENUES AND TRANSFERS IN	EXPENDITURES AND TRANSFERS OUT	FUND BALANCE JUNE 30, 2011
FEDERAL ECONOMIC RECOVERY FUND GTA 2999 ARRA HEALTH INFORMATION EXCHANGE GTA 2999 ARRA NIST BROADBAND MAPPING & PLANNIN TOTAL FUND	IG \$ -	\$ - 1,310,299.28 \$ 1,310,299.28	\$ 38,108.52 1,202,245.09 \$ 1,240,353.61	\$ 69,945.67
OFFICE OF THE GOVERNOR				
FEDERAL GRANT FUND GVA 2000 GOVERNOR'S OFFICE FEDERAL GRANTS TOTAL FUND	\$ 2,157,522.55	\$ 13,780,226.06 \$ 13,780,226.06	\$ 13,701,963.12 \$ 13,701,963.12	\$ 2,235,785.49
COUNTY FAIRS LIVESTOCK AGRICULTURE PROMOTION FUND				
GVA 2037 NON-APPROPRIATED SPECIAL REVENUE ACT GVA 2038 NON APPROPRIATED - FEDERAL GRANTS TOTAL FUND	IVITY \$ 586,078.29	\$ 1,779,500.00 - \$ 1,779,500.00	\$ 1,799,156.70 8.03 \$ 1,799,164.73	\$ 566,413.56
INTERGOVERNMENTAL AND INTERAGENCY SERVICE AGREEMENT FUND GVA 2500 GOVERNOR'S ISA FUND TOTAL FUND	\$ 851,132.98	\$ 712,524.19 \$ 712,524.19	\$ 825,399.82 \$ 825,399.82	\$ 738,257.35
FEDERAL ECONOMIC RECOVERY FUND GVA 2999 AMERICAN RECOVERY AND REINVESTMENT / TOTAL FUND	ACT \$ 5,269.40	\$ 218,136,085.67 \$ 218,136,085.67	\$ 217,709,163.96 \$ 217,709,163.96	\$ 432,191.11
THE ARIZONA FUND	\$ 6.16	\$-	\$-	\$ 6.16
GOVERNOR DONATION FUND GVA 3207 PROMOTIONAL & PUBLIC SERVICE ACTIVITIES GVA 3212 PROMOTIONAL & PUBLIC SERVICE ACTIVITIES GVA 3214 PROMOTIONAL & PUBLIC SERVICE ACTIVITIES TOTAL FUND	S	\$ 13,968.00 3,622,759.48 274,000.00 \$ 3,910,727.48	\$ 28,850.25 1,983,586.63 66,855.77 \$ 2,079,292.65	<u>\$ 1,993,412.31</u>
INDIRECT COST RECOVERY FUND GVA 9000 INDIRECT COSTS TOTAL FUND	\$ 744,608.54	\$ 1,394,101.27 \$ 1,394,101.27	\$ 860,166.05 \$ 860,166.05	\$ 1,278,543.76
DEPARTMENT OF HOUSING				
FEDERAL GRANT FUND HDA 2000 HOME PROGRAM HDA 2000 CDBG PROGRAM HDA 2000 PUBLIC HOUSING AUTHORITY HDA 2000 SPECIAL NEEDS FEDERAL GRANTS HDA 2000 NFMC FEDERAL GRANT HDA 2000 NSP - HERA FUNDING TOTAL FUND	\$ 1,738,276.82	\$ 8,298,446.10 11,035,493.37 47,609,481.48 9,881,241.49 1,265,768.88 11,295,046.36 \$ 89,385,477.68	\$ 8,420,940.44 11,082,033.23 47,610,775.75 9,878,374.26 2,076,433.21 11,252,378.73 \$ 90,320,935.62	\$ 802,818.88
ARIZONA DEPARTMENT OF HOUSING PROGRAM FUN HDA 2201 HPF EMPLOYEE RECOGNITION PROGRAM HDA 2200 NON-APPROP SPECIAL REVENUE ACTIVITY TOTAL FUND		\$ 500.00 6,147,553.28 \$ 6,148,053.28	\$ 490.47 5,137,154.82 \$ 5,137,645.29	\$ 2,855,016.70
INTERGOVERNMENTAL AND INTERAGENCY SERVICE AGREEMENT FUND HDA 2510 HOUSING FINANCE AUTHORITY PROGRAMS HDA 2510 CASH TRANSFER TO GENERAL FUND TOTAL FUND	\$ 2,834,591.06	\$ 606,303.18 \$ 606,303.18	\$ 524,421.85 251,400.00 \$ 775,821.85	\$ 2,665,072.39

		ND BALANCE JLY, 1 2010		EVENUES AND RANSFERS IN		ENDITURES AND ANSFERS OUT		ND BALANCE NE 30, 2011
FEDERAL ECONOMIC RECOVERY FUND HDA 2999 TCAP - ARRA FUNDING HDA 2999 1602 EXCHANGE - ARRA FUNDING HDA 2999 HPRP - ARRA FUNDING HDA 2999 CDBGR - ARRA FUNDING TOTAL FUND	\$	1,500.56	\$	8,909,585.59 32,179,868.14 2,747,336.75 1,942,009.04 45,778,799.52	\$	8,909,585.59 32,179,868.14 2,744,376.47 1,942,117.58 45,775,947.78	\$	4,352.30
OFFICE OF ADMINISTRATIVE HEARINGS								
INTERGOVERNMENTAL AND INTERAGENCY SERVICE AGREEMENT FUND HGA 2500 OAH CONTRACTUAL SERVICES TOTAL FUND	\$	<u> </u>	\$	980,215.16 980,215.16	\$ \$	980,214.37 980,214.37	\$	0.79
HEALTHCARE GROUP FUND HGA 2506 REVENUE COLLECTIONS HGA 2506 APPROPRIATED ACTIVITY TOTAL FUND	\$	-	\$ \$	14,500.00 - 14,500.00	\$ \$	- 14,500.00 14,500.00	\$	
DEPARTMENT OF HOMELAND SECURITY								
FEDERAL GRANT FUNDHLA2000STATE HOMELAND SECURITY GRANT PROGHLA2000BUFFER ZONE PROTECTION PROGRAMHLA2000LAW ENFORCEMENT TERRORISM PREVENTHLA2000CITIZEN CORPS PROGRAMHLA2000PUBLIC SAFETY INTEROPERABLE COMM GRHLA2000URBAN AREA SECURITY INITIATIVEHLA2000UASI NON-PROFIT SECURITY GRANTHLA2000METROPOLITAN MEDICAL RESPONSE SYSTIHLA2000STONE GARDEN PROGRAMHLA2000INTEROP. EMERGENCY COMMUNICATIONS OFHLA2000EMERGENCY OPERATIONS CENTERHLA2000TRANSIT SECURITY GRANT PROGRAMHLA2000TRANSIT SECURITY GRANT PROGRAM	PROG ANT EM GRANT	91,393.39	\$	12,757,128.54 583,233.90 274,185.75 231,226.09 2,478,727.00 12,268,609.00 151,267.79 1,508,388.38 14,059,860.00 444,029.00 632,542.00 472.00 265,746.00 45,655,415.45	\$	$\begin{array}{c} 12,574,062.11\\ 583,299.37\\ 272,697.31\\ 222,969.14\\ 2,478,791.46\\ 12,277,646.75\\ 151,322.83\\ 1,508,516.04\\ 14,059,343.51\\ 444,582.61\\ 632,573.94\\ 471.65\\ 265,927.60\\ 45,472,204.32\\ \end{array}$	\$	274,604.52
LIBRARY, ARCHIVES, AND PUBLIC RECORDS								
FEDERAL GRANT FUND LAA 2000 LIBRARY SERVICES & TECHNOLOGY ACT LAA 2000 INTERFUND TRANSFERS TOTAL FUND STATEWIDE DONATIONS LAA 2025 CENTENNIAL 2012 TOTAL FUND	\$ \$	<u>678,415.55</u> 97,535.05	\$ \$	- 796.21 796.21 -	\$	679,211.76 - - - - - - - - - - - - - - - - - - -	<u>\$</u> \$	
STATE LIBRARY FUNDLAA2115STATE LIBRARY COLLECTIONSLAA2115INTERFUND TRANSFERSLAA2116PROGRAMS AND EVENTSLAA2116BRAILLE TALKING BOOK LIBRARYLAA2117PROGRAMS AND EVENTSTOTAL FUND	\$	1,135,410.53	\$	- - - - - - -	\$	182,557.62 2,733.84 22,003.77 894,569.03 33,546.27 1,135,410.53	\$	
RECORDS SERVICES FUND LAA 2431 RECORDS MNGMNT FUND-REVENUE COLLE TOTAL FUND	ст \$	57,254.60	\$ \$	(57,254.60) (57,254.60)	\$		\$	

	FUND BALANCE JULY, 1 2010	REVENUES AND TRANSFERS IN	EXPENDITURES AND TRANSFERS OUT	FUND BALANCE JUNE 30, 2011
GIFT SHOP REVOLVING FUND LAA 4008 ARIZONA CAPITOL MUSEUM LAA 4008 INTERFUND TRANSFERS	¢ 06 459 25	\$ - 26.60	\$ 96,084.95 100.00	¢
TOTAL FUND	\$ 96,158.35	\$ 26.60	\$ 96,184.95	<u>\$</u>
CAPITAL POSTCONVICTION PUBLIC DEFENDER				
CAPITAL POSTCONVICTION PUBLIC DEFENDER OFFICE FUND PDA 2367 REVENUE COLLECTION PDA 2367 APPROPRIATED ACTIVITY TOTAL FUND	<u>\$</u> -	\$ 158,476.89 \$ 158,476.89	\$ - 92,999.54 \$ 92,999.54	\$ 65,477.35
DEPARTMENT OF REVENUE				
1% INCREASED SALES TAX FUND RVA 1032 REVENUE COLLECTIONS RVA 1032 PRIOR YEAR ADJUSTMENT TOTAL FUND	\$ 544,135.75	\$ 864,501,708.23	\$ - 865,045,843.98 \$ 865,045,843.98	<u>\$ </u>
DOR UNCLAIMED PROPERTY RVA 1520 UNCLAIMED PROPERTY RVA 1530 UNCLAIMED PROPERTY RVA 1530 CASH TRANSFER TO GENERAL FUND TOTAL FUND	\$ (53,985,442.91)	\$ - 1,740.08 - \$ 1,740.08	\$ 24,500,000.00 - 1,262,200.00 \$ 25,762,200.00	\$ (79,745,902.83)
ADMINISTRATIVE FUND RVA 2463 REVENUE COLLECTIONS RVA 2463 APPROPRIATED ACTIVITY TOTAL FUND	\$ 3,326,131.51	\$ 24,500,000.00 56.87 \$ 24,500,056.87	\$ 26,326,028.39 \$26,326,028.39	\$ 1,500,159.99
REVENUE INCOME TAX RVA 2069 INCOME REFUNDS AND DISTRIBUTIONS TOTAL FUND	\$ 191,834.36	\$ 322,456.73 \$ 322,456.73	\$	\$ 514,291.09
URBAN REVENUE SHARING FUND	\$ 1.00	\$ -	\$ -	\$ 1.00
REVENUE PUBLICATION REVOLVING RVA 2166 EDUCATION AND OUTREACH TOTAL FUND	\$ 36,468.06	\$ 28,741.00 \$ 28,741.00	\$59,542.41 \$59,542.41	\$ 5,666.65
LIABILITY SETOFF FUND RVA 2179 REVENUE COLLECTIONS RVA 2179 APPROPRIATED ACTIVITY TOTAL FUND	\$ 80,531.83	\$ 896,671.00 - \$ 896,671.00	\$ - 586,426.59 \$ 586,426.59	\$ 390,776.24
EMPLOYEE RECOGNITION FUND RVA 2449 SUPPORT SERVICES TOTAL FUND	\$ 4,452.03	\$ \$	\$ 121.96 \$ 121.96	\$ 4,330.07
CLIENT COUNTY EQUIPMENT CAPITALIZATION RVA 2457 LOCAL JURISDICTIONS TOTAL FUND	\$ 106,413.19	\$ \$	\$ 106,413.19 \$ 106,413.19	<u>\$ -</u>
INTERGOVERNMENTAL AND INTERAGENCY SERVICE AGREEMENT FUND RVA 2500 REVENUE COLLECTIONS - NON APPROPRIAT TOTAL FUND	TED 	\$ 67,500.00 \$ 67,500.00	\$ 5,245.08 \$ 5,245.08	\$ 62,254.92

	FUND BALANCE JULY, 1 2010	REVENUES AND TRANSFERS IN	EXPENDITURES AND TRANSFERS OUT	FUND BALANCE JUNE 30, 2011
SUPREME COURT				
JUDICIAL COLLECTION ENHANCEMENT FUND SPA 2246 COUNTIES - REVENUE COLLECTOR SPA 2246 CLERK OF COURT REVENUES SPA 2246 SUPREME COURT REVENUE COLLECTIONS SPA 2246 INTEREST EARNINGS SPA 2246 APPROPRIATED ACTIVITY TOTAL FUND	\$ 4,412,487.05	\$ 13,140,380.50 945,921.86 5,775,284.33 39,892.48 102,051.11 \$ 20,003,530.28	\$ - - - - - - - - - - - - - - - - - - -	\$ 6,462,491.49
DEFENSIVE DRIVING SCHOOL FUND SPA 2247 DEFENSIVE DRIVING REGULATION SPA 2247 INTEREST EARNINGS SPA 2247 APPROPRIATED ACTIVITY TOTAL FUND	\$ 451,740.13	\$ 3,300,944.77 2,375.39 2,186.74 \$ 3,305,506.90	\$ - 2,106,611.23 \$ 2,106,611.23	\$ 1,650,635.80
ARIZONA LENGTHY TRIAL FUND SPA 2382 COUNTIES - REVENUE COLLECTOR SPA 2382 REIMBURSEMENT OF JUROR COSTS TOTAL FUND	\$ 156,904.79	\$ 1,188,726.22 3,217.41 \$ 1,191,943.63	\$ - 602,674.30 \$ 602,674.30	\$ 746,174.12
CRIMINAL CASE PROCESSING ENFORCEMENT IMPV	F\$ 14,219.29	\$-	\$-	\$ 14,219.29
CERTIFIED REPORTERS FUND SPA 2440 COURT REPORTER CERTIFICATION & LICENS TOTAL FUND	ING \$ 188,224.65	\$ 9,985.78 \$ 9,985.78	\$ 116,808.91 \$ 116,808.91	\$ 81,401.52
SUPERIOR COURT				
JUDICIAL COLLECTION ENHANCEMENT FUND SPA 2246 COUNTIES - REVENUE COLLECTOR SPA 2246 CLERK OF COURT REVENUES SPA 2246 SUPREME COURT REVENUE COLLECTIONS SPA 2246 INTEREST EARNINGS SPA 2246 APPROPRIATED ACTIVITY TOTAL FUND	\$ 4,412,487.05	\$ 13,140,380.50 945,921.86 5,775,284.33 39,892.48 102,051.11 \$ 20,003,530.28	\$	\$ 6,462,491.49
COMMUNITY PUNISHMENT PROGRAM FINES FUND SPA 2119 COMMUNITY PUNISHMENT PROGRAM TOTAL FUND	\$ 163,093.44	\$ 38,962.45 \$ 38,962.45	\$ 9,507.34 \$ 9,507.34	\$ 192,548.55
THE STATE AID TO DETENTION FUND SPA 2141 STATE AID TO DETENTION PROGRAM TOTAL FUND	\$ 41,105.92	\$ 182.02 \$ 182.02	\$ 11,366.51 \$ 11,366.51	\$ 29,921.43
JUVENILE PROBATION SERVICES FUND SPA 2193 TREATMENT AND DIVERSION SPA 2193 CASH TRANSFER TO GENERAL FUND TOTAL FUND	\$ 3,819,698.22	\$ 30,519,171.71 - \$ 30,519,171.71	\$ 25,071,559.65 500,000.00 \$ 25,571,559.65	\$ 8,767,310.28
SECRETARY OF STATE				
FEDERAL GRANT FUND STA 2000 LIBRARY SERVICES & TECHNOLOGY ACT TOTAL FUND	\$-	\$ 5,495,475.72 \$ 5,495,475.72	\$ 5,437,282.37 \$ 5,437,282.37	\$ 58,193.35
ARIZONA BLUE BOOK REVOLVING FUND STA 2006 BLUE BOOK PRODUCTION TOTAL FUND	\$ 10,565.07	\$ 380.00 \$ 380.00	<u>\$</u> - \$-	\$ 10,945.07

	-	D BALANCE LY, 1 2010		EVENUES AND RANSFERS IN		ENDITURES AND	-	ND BALANCE JNE 30, 2011
STATEWIDE DONATIONS								
STA 2025 CENTENNIAL 2012			\$	95,081.41	\$	19,941.47		
TOTAL FUND	\$	-	\$	95,081.41	\$	19,941.47	\$	75,139.94
STATE LIBRARY FUND								
STA 2115 STATE LIBRARY COLLECTIONS			\$	177,045.91	\$	8,401.62		
STA 2116 PROGRAMS AND EVENTS				35,770.09		11,177.68		
STA 2116 BRAILLE TALKING BOOK LIBRARY				921,753.09		84,684.14		
STA 2117 PROGRAMS AND EVENTS				488,211.27		124,886.35		
STA 2117 INTERFUND TRANSFERS TOTAL FUND	\$	-	\$	2,558.00 1,625,338.36	\$	- 229,149.79	\$	1.396.188.57
	<u> </u>		Ψ	1,020,000.00	Ψ	220,110.70	<u> </u>	1,000,100101
DATA PROCESSING ACQUISITION FUND								
STA 2265 DATA PROCESSING UPGRADES			\$	80,706.40	\$	124,891.90		
TOTAL FUND	\$	125,905.17	\$	80,706.40	\$	124,891.90	\$	81,719.67
ELECTION SYSTEMS IMPROVEMENT FUND								
STA 2357 HELP AMERICA VOTE ACT-FEDERAL FUNDS			\$	1,452,439.78	\$	-		
STA 2357 APPROPRIATED ACTIVITY				-		3,568,158.57		
TOTAL FUND	\$1	6,157,965.89	\$	1,452,439.78	\$	3,568,158.57	\$	14,042,247.10
RECORDS SERVICES FUND STA 2431 RECORDS MNGMNT FUND-REVENUE COLLEC	т		\$	600,196.30	\$	-		
STA 2431 APPROPRIATED ACTIVITY			Ψ	-	Ψ	462,400.79		
TOTAL FUND	\$	-	\$	600,196.30	\$	462,400.79	\$	137,795.51
			¢	445 300 30	¢	445 700 70		
STA 2999 FEDERAL ECONOMIC RECOVERY TOTAL FUND	\$	-	<u>\$</u> \$	145,709.76	\$ \$	145,709.76 145,709.76	\$	-
	—		—	110,100110	—	1 10,1 0011 0	<u> </u>	
GIFT SHOP REVOLVING FUND								
STA 4008 ARIZONA CAPITOL MUSEUM			\$	149,622.42	\$	91,953.69		
STA 4008 INTERFUND TRANSFERS TOTAL FUND	¢	_	\$	100.00	\$	- 91,953.69	\$	57,768.73
TOTAL FOND	\$		ψ	143,722.42	ψ	91,955.09	φ	57,700.75
OFFICE OF TOURISM								
			•		•			
TOA 2236 STATE TOURISM PROMOTION TOA 2236 PROP302 MARICOPA COUNTY TOURISM PROM	MO		\$	4,477,951.45 5,596,687.71	\$	7,397,392.65 4,555,076.18		
TOA 2236 PROP 202 STATEWIDE TOURISM PROMOTION				5,541,074.56		3,237,929.87		
TOTAL FUND		6,836,407.47	\$	15,615,713.72	\$	15,190,398.70	\$	7,261,722.49
	•	40.070.50	^		^		•	40.070.50
SERVICE AGREEMENT FUND	\$	12,670.50	\$	-	\$	-	\$	12,670.50
TOURISM WORKSHOP FUND	\$	717.76	\$	-	\$	-	\$	717.76
			<u> </u>				<u> </u>	
STATE TREASURER								
	חו							
ARIZONA CONVENTION CENTER DEVELOPMENT FUN TRA 2375 AZ CONVENTION CENTER DEVELOPMENT	0		\$	30,000,000.00	\$	30,000,000.00		
TOTAL FUND	\$	-	\$	30,000,000.00	\$	30,000,000.00	\$	-
BUDGET STABILIZATION FUND								
TRA 3034 FUND ADMINISTRATION			\$	17,849.62	\$	-		
TOTAL FUND	\$	-	\$	17,849.62	\$	-	\$	17,849.62
	-		-				-	

		IND BALANCE IULY, 1 2010		EVENUES AND RANSFERS IN		ENDITURES AND	JND BALANCE UNE 30, 2011
ARIZONA PEACE OFFICERS MEMORIAL FUND TRA 3191 FUND ADMINISTRATION TOTAL FUND	\$	41,705.87	\$ \$	<u>16.95</u> 16.95	\$	12,073.23	\$ 29,649.59
CRIMINAL JUSTICE ENHANCEMENT FUND	\$	(6,143.40)	\$	-	\$	-	\$ (6,143.40)
STATE TREASURE'S MANAGEMENT FUND TRA 3799 APPROPRIATED ACTIVITY TOTAL FUND	\$	85,432.58	\$ \$	161,143.78 161,143.78	\$ \$	23,742.11 23,742.11	\$ 222,834.25
TREASURERS FUND TRA 7090 INTERFUND TRANSFERS TOTAL FUND	\$	1,116.05	\$ \$		\$ \$	1,116.05 1,116.05	\$ -
HEALTH AND WELFARE							
DEPARTMENT OF ECONOMIC SECURITY							
FEDERAL GRANT FUNDDEPARTMENT OF LABOR GRANTS ACCOUNTDEA2001DES REVENUE RECOGNITIONDEA2001DES - NONAPPROPRIATEDDEA2001ADMINISTRATIONDEA2001DIVISION OF EMPLOYMENT AND REHAB SERDEA2001DIVISION OF AGING AND COMMUNITY SERVIDDEA2001APPROPRIATED ACTIVITYTOTAL FUND		2,414,973.19	\$	89,939,526.64 (43,547.33) 247,709.95 2,001,031.94 - 55,599,534.99 147,744,256.19	\$	(9,317,401.80) - 22,965,278.47 69,374,530.66 2,528,842.31 51,962,204.56 137,513,454.20	\$ 12,645,775.18
DEPARTMENT OF EDUCATION GRANTS ACCOUNTDEA2002DES REVENUE RECOGNITIONDEA2002DES - NONAPPROPRIATEDDEA2002ADMINISTRATIONDEA2002DIVISION OF EMPLOYMENT AND REHAB SER TOTAL FUND	VICE	7,597,978.92	\$	55,048,822.17 (29,160.39) 524,642.50 21,411,975.84 76,956,280.12	\$	5,678,624.78 - 12,488,513.25 60,603,940.77 78,771,078.80	\$ 5,783,180.24
DHHS FEDERAL GRANTS ACCOUNTDEA2003DES REVENUE RECOGNITIONDEA2003DES - NONAPPROPRIATEDDEA2003ADMINISTRATIONDEA2003DIVISION OF DEVELOPMENTAL DISABILITIESDEA2003DIVISION OF BENEFITS AND MED ELIGIBILITYDEA2003DIVISION OF CHILDREN YOUTH AND FAMILIEDEA2003DIVISION OF CHILDREN YOUTH AND FAMILIEDEA2003DIVISION OF AGING AND COMMUNITY SERVICDEA2003GAAP REVENUE OFFSETTOTAL FUND	S VICE	(3,126,921.28)	\$	347,310,478.78 266,422.37 6,423,634.68 - - 140,099,709.68 1,338,426.98 5,089,362.99 (103,796.00) 500,424,239.48	\$	11,293,411.39 285,773.46 27,785,704.44 5,342,408.22 35,782,243.50 302,818,109.73 8,275,331.82 107,197,379.37	\$ (1,483,043.73)
USDA FEDERAL GRANTS ACCOUNT DEA 2004 DES REVENUE RECOGNITION DEA 2004 DES - NONAPPROPRIATED DEA 2004 ADMINISTRATION DEA 2004 DIVISION OF BENEFITS AND MED ELIGIBILITY DEA 2004 DIVISION OF EMPLOYMENT AND REHAB SER DEA 2004 DIVISION OF AGING AND COMMUNITY SERVIC TOTAL FUND OTHER GRANTS ACCOUNT	VICE	2,313,048.35	\$	56,171,815.86 (33,094.59) 5,138,530.59 30,229,537.19 149,124.14 (135,627.70) 91,520,285.49	\$	(5,586,168.66) - 10,903,395.03 82,494,656.05 965,488.67 1,855,579.21 90,632,950.30	\$ 3,200,383.54
 DEA 2005 DES REVENUE RECOGNITION DEA 2005 DES - NONAPPROPRIATED DEA 2005 ADMINISTRATION DEA 2005 DIVISION OF DEVELOPMENTAL DISABILITIES DEA 2005 DIVISION OF BENEFITS AND MED ELIGIBILITY 	,		\$	153,428,780.86 (137,690.31) 633,741.96 350,099.36 -	\$	12,610,945.69 (1,189,826.99) 25,078,459.84 1,923,152.79 77,836,394.87	

	FUND BALANCE JULY, 1 2010	REVENUES AND TRANSFERS IN	EXPENDITURES AND TRANSFERS OUT	FUND BALANCE JUNE 30, 2011
DEA 2005 DIVISION OF CHILDREN YOUTH AND FAMILIES DEA 2005 DIVISION OF EMPLOYMENT AND REHAB SERV DEA 2005 DIVISION OF AGING AND COMMUNITY SERVIC	/ICE	6,064,778.35 - 1,119,610.86	41,663,671.06 2,867,300.70 2,008,577.08	
DEA 2005 INTERFUND TRANSFERS TOTAL FUND	\$ 16,400,467.13	48,873.66 \$ 161,508,194.74	\$ 162,798,675.04	\$ 15,109,986.83
DES CLEARING ACCOUNT				
DEA 2006 DES REVENUE RECOGNITION DEA 2006 DES - NONAPPROPRIATED		\$ (8,611,578.56) (198,864.69)	\$ (960,317.00) 278,583.58	
DEA 2006 DES - NONAFFROFRIATED DEA 2006 ADMINISTRATION		321,424.49	(5,925,413.84)	
DEA 2006 DIVISION OF LONG TERM CARE DEA 2006 DIVISION OF DEVELOPMENTAL DISABILITIES		(10,290,600.00)	(1,633,702.87)	
DEA 2006 DIVISION OF DEVELOPMENTAL DISABILITIES DEA 2006 DIVISION OF BENEFITS AND MED ELIGIBILITY		249,311.27 1,988,284.46	(6,288,710.47) (8,383,387.60)	
DEA 2006 DIVISION OF CHILDREN YOUTH AND FAMILIES		(17,199,955.83)	(9,013,160.26)	
DEA 2006 DIVISION OF EMPLOYMENT AND REHAB SERV DEA 2006 DIVISION OF AGING AND COMMUNITY SERVIC		(1,768,920.12) (723,881.28)	(9,110,938.83) (763,363.32)	
DEA 2006 DIVISION OF CHILD SUPPORT ENFORCEMENT		2,049,595.46	(3,793,840.50)	
DEA 2006 INTERFUND TRANSFERS TOTAL FUND	\$ 9,859,515.44	- \$ (34,185,184.80)	4,244.60 \$ (45,590,006.51)	\$ 21,264,337.15
TEMPORARY ASSISTANCE FOR NEEDY				
FAMILIES (TANF) ACCOUNT		• • • • • • • • • • • • •	• • • • • • • • • • • • • • • • • • • •	
DEA 2007 APPROPRIATED ACTIVITY TOTAL FUND	\$ 22,604,023.15	\$ 228,794,666.14 \$ 228,794,666.14	\$251,099,108.15 \$251,099,108.15	\$ 299,581.14
CHILD CARE AND DEVELOPMENT BLOCK GRANT (CCBG) ACCOUNT				
DEA 2008 APPROPRIATED ACTIVITY		\$ 117,023,191.82	\$ 117,023,191.82	
TOTAL FUND	\$ 63.73	\$ 117,023,191.82	\$ 117,023,191.82	\$ 63.73
OTHER FEDERAL ACCOUNTS DEA 2350 DES REVENUE RECOGNITION		\$ 5,658,134.00	\$ (98,491.38)	
DEA 2350 DES - NONAPPROPRIATED		(45.20)	φ (30,431.00) -	
DEA 2350 ADMINISTRATION		1,536.22	7,274.41	
DEA 2350 DIV OF EMPLOYMENT AND REHAB SERVICE DEA 2350 DIV OF AGING AND COMMUNITY SERVICES		-	5,211,902.98 1,084,954.30	
TOTAL FUND	\$ 579,018.01	\$ 5,659,625.02	\$ 6,205,640.31	\$ 33,002.72
TOTAL FUND	\$ 58,642,166.64	\$ 1,295,445,554.20	\$ 1,297,234,454.04	\$ 56,853,266.80
DEVELOPMENTALLY DISABLED CLIENT TRUST FD				
DEA 2019 DIVISION OF DEVELOPMENTAL DISABILITIES TOTAL FUND	\$ 196,766.30	\$ 1,568.27 \$ 1,568.27	\$ 24,178.29 \$ 24,178.29	\$ 174,156.28
	· · · · · · · · · · · · · · · · · · ·		· , · · ·	
ECONOMIC SECURITY DCSE ADMINISTRATION DEA 2091 DES REVENUE RECOGNITION		\$ 31,313,444.21	\$ (14,112,039.49)	
DEA 2091 DES - NONAPPROPRIATED		809,628.84	-	
DEA 2091 INTERFUND TRANSFERS DEA 2091 APPROPRIATED ACTIVITY		4,244.60 5,392,468.42	- 59,376,582.36	
TOTAL FUND	\$ 7,990,822.60	\$ 37,519,786.07	\$ 45,264,542.87	\$ 246,065.80
DEPT LONG-TERM CARE SYSTEM FUND				
DEA 2225 DES REVENUE RECOGNITION		\$ 946,664,515.71	\$ 67,790,337.59	
DEA 2225 APPROPRIATED ACTIVITY TOTAL FUND	\$ 9,674,294.69	27,119,809.45 \$ 973,784,325.16	884,517,602.52 \$ 952,307,940.11	\$ 31,150,679.74
CPS EXPEDITED SUBSTANCE ABUSE TREATMENT				
DEA 2421 DIVISION OF CHILDREN YOUTH AND FAMILIES		\$ (224,500.00)	<u>\$</u>	• • • • • • • • • • • •
TOTAL FUND	\$ 471,520.86	\$ (224,500.00)	\$-	\$ 247,020.86
JOINT SUBSTANCE ABUSE TREATMENT FUND DEA 2429 DIVISION OF CHILDREN YOUTH AND FAMILIES	3	\$ 50,949.37	\$ -	
TOTAL FUND		\$ 50,949.37	\$ -	\$ 320,118.06

	FUND BAL JULY, 1 2			EVENUES AND RANSFERS IN		ENDITURES AND ANSFERS OUT	-	ND BALANCE JNE 30, 2011
TANF AND CCDF CLEARING FUND			•	//	•			
DEA 2502 DES REVENUE RECOGNITION			\$	(13,000,000.00)	\$	-		
DEA 2502 DES - NONAPPROPRIATED DEA 2502 ADMINISTRATION				(65,793.74) 11,812,648.41		- 12,598,104.20		
DEA 2502 ADMINISTRATION DEA 2502 DIVISION OF BENEFITS AND MED ELIGIBILITY				87,245,125.42		75,434,878.20		
DEA 2502 DIVISION OF CHILDREN YOUTH AND FAMILIES	:			104,254,879.18		109,323,110.42		
DEA 2502 DIVISION OF EMPLOYMENT AND REHAB SERV				159,254,570.78		149,965,716.72		
DEA 2502 DIVISION OF AGING AND COMMUNITY SERVIC				14,238,352.05		12,923,564.72		
DEA 2502 PUBLIC ASSISTANCE COLLECTIONS				(0.31)		-		
DEA 2502 INTERFUND TRANSFERS				0.31		-		
TOTAL FUND	\$ 1,861,8	304.29	\$	363,739,782.10	\$	360,245,374.26	\$	5,356,212.13
FEDERAL ECONOMIC RECOVERY FUND								
DEA 2999 ARRA			\$	104,945,401.43	\$	102,101,507.72		
DEA 2999 DES REVENUE RECOGNITION				20,035.00		-		
TOTAL FUND	\$ 71,6	602.45	\$	104,965,436.43	\$	102,101,507.72	\$	2,935,531.16
DEVELOPMENTAL DISABILITIES FUND								
DEA 3145 DIVISION OF DEVELOPMENTAL DISABILITIES			\$	125.00	\$	-		
DEA 3145 DIVISION OF CHILDREN YOUTH AND FAMILIES	;			1,416.02		-		
DEA 3145 DIVISION OF AGING AND COMMUNITY SERVIC	ES			640.00		3,256.47		
DEA 3146 NON-APPROPRIATED FIDUCIARY ACTIVITY	¢	004 CE	<u></u>	10,828.86	¢	11,799.05	¢	264 270 04
TOTAL FUND	\$ 366,3	324.65	\$	13,009.88	\$	15,055.52	\$	364,279.01
REVENUE FROM STATE OR LOCAL AGENCY								
DEA 3193 ADMINISTRATION			\$	1,297,364.80	\$	689,053.87		
DEA 3193 GAAP REVENUE OFFSET TOTAL FUND	\$ 2,336,1	99 74	\$	21,528.00	\$	- 689,053.87	\$	2.966.027.67
TOTAL FUND	φ 2,330,1	00.74	φ	1,318,692.60	φ	069,055.07	æ	2,900,027.07
RISK MANAGEMENT FUND								
DEA 4216 RISK MANAGEMENT FUND	\$ 271,5	500.00	\$	-	\$	-	\$	271,500.00
TOTAL FUND								
STATEWIDE COST ALLOCATION PLAN								
DEA 1030 STATEWIDE COST ALLOCATION PLAN			\$	1,000,000.00	\$	1,000,000.00		
TOTAL FUND	\$	-	\$	1,000,000.00	\$	1,000,000.00	\$	-
BIOMEDICAL RESEARCH COMMISSION								
DISEASE CONTROL RESEARCH FUND DIA 2090 UNRESTRICTED RESEARCH ADMINISTRATION	1		\$	2,228,352.41	\$	36.000.00		
DIA 2090 UNRESTRICTED RESEARCH ADMINISTRATION DIA 2090 DESIGNATED RESEARCH PROGRAMS & PROJ			φ	18,311.63	φ	1,618,965.88		
TOTAL FUND	\$ 5,399,0	36.60	\$	2,246,664.04	\$	1,654,965.88	\$	5,990,734.76
DEPARTMENT OF ENVIRONMENTAL QUALITY								
FEDERAL GRANT FUND								
EVA 8000 REVENUE COLLECTIONS I (NON-APPROP FUN			\$	(3,204.68)	\$	-		
EVA 8001 REVENUE COLLECTIONS I (NON-APPROP FUN	DS)			397,617.11		-		
EVA 8001 ADMIN GRANTS				-		25.00		
EVA 8001 ADMINISTRATIVE PROGRAM GRANTS EVA 8002 REVENUE COLLECTIONS I (NON-APPROP FUN	IDS)			- 4,617,623.66		384,348.14		
EVA 8002 AIR QUALITY PROGRAM GRANTS				-		3,902,488.51		
EVA 8003 REVENUE COLLECTIONS I (NON-APPROP FUN	DS)			2,717,828.78		-		
EVA 8003 WASTE PROGRAM GRANTS				-		2,502,126.96		
EVA 8004 REVENUE COLLECTIONS I (NON-APPROP FUN	DS)			2,851,484.44		-		
EVA 8004 WATER QUALITY PROGRAM GRANTS				-		2,900,298.09		
EVA 8005 REVENUE COLLECTIONS I (NON-APPROP FUN EVA 8005 REGIONAL GRANTS	103)			74,980.11		- 86,405.15		
EVA 8071 REVENUE COLLECTIONS I (NON-APPROP FUN	DS)			1,259,484.18				
EVA 8071 WASTE PROGRAM GRANTS				-		1,412,271.67		
EVA 8101 REVENUE COLLECTIONS I (NON-APPROP FUN	DS)			62,024.79		-		
EVA 8101 WASTE PROGRAM GRANTS				-		64,217.04		
EVA 8241 REVENUE COLLECTIONS I (NON-APPROP FUN	DS)			664,532.72		-		

	FUND BALANCE JULY, 1 2010		EVENUES AND RANSFERS IN		ENDITURES AND ANSFERS OUT		ND BALANCE JNE 30, 2011
EVA 8241 WASTE PROGRAM GRANTS		_	-		627,821.15		
EVA 8302 REVENUE COLLECTIONS I (NON-APPROP FUNE	DS)		749,928.56		-		
EVA 8302 WASTE PROGRAM GRANTS EVA 8811 REVENUE COLLECTIONS I (NON-APPROP FUNI			- 4,264,358.22		758,099.62		
EVA 8811 WATER QUALITY PROGRAM GRANTS	(50)		4,204,336.22		- 4,409,031.94		
EVA 8811 GAAP REVENUE OFFSET			(1,085,000.00)		-		
TOTAL FUND	\$ (273,439.11) \$	16,571,657.89	\$	17,047,133.27	\$	(748,914.49)
DEQ GRANT FUND							
EVA 8010 REVENUE COLLECTIONS		\$	0.20	\$	-		
EVA 8040 ADMIN FED GRANTS		Ψ	-	Ψ	(1,186,499.18)		
EVA 8040 AIR FED GRANTS			-		1,186,499.18		
EVA 8050 WATER FED GRANTS			-		(379,079.49)		
EVA 8050 WATER FED GRANTS			-		(318,191.52)		
EVA 8050 WATER FED GRANTS			-		697,271.01		
EVA 8070 WASTE FED GRANTS			-		(4,134,303.68)		
EVA 8070 WASTE FED GRANTS			-		4,134,303.68		
EVA 8110 WASTE FED GRANTS EVA 8110 WASTE FED GRANTS			-		(1,634,219.38)		
EVA 8110 WASTE FED GRANTS EVA 8160 ADMIN FED GRANTS			-		1,634,219.38 862,381.07		
EVA 8160 WASTE FED GRANTS			-		(801,717.77)		
EVA 8160 WASTE FED GRANTS			-		(60,663.30)		
EVA 8530 REVENUE COLLECTIONS			(0.20)		-		
TOTAL FUND	\$ 4,057.61	\$	-	\$	-	\$	4,057.61
		\$		\$	7,721.22		
EVA 2449 ADMINISTRATIVE PROGRAMS EVA 2449 REVENUE COLLECTIONS II(NON-APPROP FUNI	15)	ψ	- 8,468.75	φ	-		
TOTAL FUND	\$ 211.80	\$	8,468.75	\$	7,721.22	\$	959.33
INTERGOVERNMENTAL AND							
INTERAGENCY SERVICE AGREEMENT FUND							
EVA 2500 INTERGOVERNMENTAL AGREEMENTS		\$	-	\$	95.77		
EVA 9500 INTERGOVERNMENTAL AGREEMENTS			460,621.23		3,549,435.92		
EVA 9500 REVENUE COLLECTIONS II(NON-APPROP FUNE TOTAL FUND	\$ 232,259.34	\$	2,860,950.24 3,321,571.47	\$	- 3,549,531.69	\$	4,299.12
	÷ 101,200.04	—	0,021,07111	Ψ	0,010,001.00	—	4,200112
FEDERAL ECONOMIC RECOVERY FUND							
EVA 8006 AIR QUALITY PROGRAMS		\$	-	\$	182,961.18		
EVA 8006 WASTE PROGRAMS			-		1,576,562.44		
EVA 8006 WATER QUALITY PROGRAMS			-		79,893.48		
EVA 8006 REVENUE COLLECTIONS I (NON-APPROP FUNE	DS)		2,165,709.60		-		
EVA 8006 GAAP REVENUE OFFSET TOTAL FUND	\$ (506,604.27	\$	75,000.00 2,240,709.60	\$	- 1,839,417.10	¢	(105 311 77)
	φ (000,004.21)	Ψ	2,240,703.00	Ψ	1,000,417.10	Ψ	(105,311.77)
INDIRECT COST FUND							
EVA 7000 REVENUE COLLECTIONS (APPROP FUNDS)		\$	4,035,956.61	\$	-		
EVA 7000 APPROPRIATED ACTIVITY			-		5,138,335.03		
EVA 7000 CASH TRANSFER TO GENERAL FUND	• • • • • • • • • • • • • • • • • • • •	_	1,300,000.00	_	-		
TOTAL FUND	\$ 1,292,577.22	\$	5,335,956.61	\$	5,138,335.03	\$	1,490,198.80
INDIRECT COST RECOVERY FUND							
EVA 9000 REVENUE COLLECTIONS II(NON-APPROP FUNI	DS)	\$	-	\$	4,032,471.67		
EVA 9000 FEDERAL INDIRECT COST RECOVERY	-,	Ψ	-	Ŷ	(4,379,089.77)		
TOTAL FUND	\$ (356,824.90) \$	-	\$	(346,618.10)	\$	(10,206.80)
-							
		•	~~~~	^			
EVA 9210 INTERFUND TRANSFERS TOTAL FUND	\$ 92,696.06	\$	22.92	\$ \$	-	¢	92,718.98
	Ψ <u>32,030.00</u>	φ	22.32	Ψ	-	φ	52,110.30

		BALANCE (, 1 2010		EVENUES AND RANSFERS IN		PENDITURES AND RANSFERS OUT		IND BALANCE UNE 30, 2011
ARIZONA HEALTH CARE COST CONTAINMENT SYSTE	EM							
TOBACCO PRODUCTS TAX FUND								
HCA 1303 PROP 204 AHCCCS COLLECTIONS			\$	-	\$	2,737,179.67		
HCA 1303 REINSURANCE			·	-	•	(350,718.51)		
HCA 1303 TOBACCO PRODUCTS TAX FUND				42,510,300.08		-		
HCA 1303 INTEREST EARNINGS				866.90		-		
HCA 1304 TOBACCO PRODUCTS TAX EHS				19,919,641.72		691,298.77		
	¢	266 640 20	¢	-	¢	59,590,800.00	÷	20 000 07
TOTAL FUND	\$	266,619.30	\$	62,430,808.70	\$	62,668,559.93	\$	28,868.07
AHCCCS FUND								
HCA 2120 DISPROPORTIONATE SHARE			\$	-	\$	87,578,591.34		
HCA 2120 ACUTE FEDERAL REVENUE AND EXPENSE			4	,972,053,897.00		622,364,104.98		
HCA 2120 ACUTE COUNTY REVENUE				37,821,214.60		-		
HCA 2120 ACUTE MISC REVENUE				3,640,549.81		-		
HCA 2120 SBS ADMINISTRATION FEE				410,651.49		226,360.00		
HCA 2120 CHILDRENS MEDICAL SUPPORT COLLECTION	S			1,049.94		-		
HCA 2120 FREEDOM TO WORK REV/EXP				35,956.37		-		
HCA 2120 100% FPL EXPANSION REVENUE HCA 2120 INTEREST EARNINGS				- 11,248.87		333,140,243.63		
HCA 2120 INTEREST EARNINGS HCA 2301 APPROPRIATED ACTIVITY				650,029.19		- 3,982,914,871.75		
HCA 2120 INTERFUND TRANSFERS				0.13		20,000.00		
TOTAL FUND	\$31,	357,586.74	\$5	,014,624,597.40	\$	5,026,244,171.70	\$	19,738,012.44
AZ LONG-TERM CARE SYSTEM FUND								
HCA 2223 LTC FED REVENUE - DES - DD			\$	-	\$	630,939,306.07		
HCA 2223 LTC FED REVENUE AND EXPENSE			1	,458,767,288.93		15,504,798.66		
HCA 2223 LTC COUNTY REVENUE				188,919,801.59		-		
HCA 2223 LTC MISC REVENUE HCA 2223 INTEREST EARNINGS				1,856,711.52		-		
HCA 2223 INTEREST EARNINGS HCA 2223 APPROPRIATED ACTIVITY				9,516.48 2,615,416.00		- 1,003,146,228.52		
TOTAL FUND	\$ 22.	437,646.42	\$1	,652,168,734.52	\$	1,649,590,333.25	\$	25,016,047.69
					_		_	
CHILDRENS HEALTH INSURANCE PROGRAM			•		•			
HCA 2410 KIDS CARE FEDERAL REVENUE			\$	40,417,925.00	\$	13,818.81		
				107,711.58		-		
HCA 2410 KIDSCARE PREMIUM REV/EXP HCA 2410 HIFA PARENTS REV/EXP				5,552,345.99 6,756.54		-		
HCA 2410 APPROPRIATED ACTIVITY				-		46,263,993.35		
TOTAL FUND	\$2,	122,842.43	\$	46,084,739.11	\$	46,277,812.16	\$	1,929,769.38
		<u> </u>	_				_	
ARIZONA TOBACCO LITIGATION SETTLEMENT FD								
HCA 2468 ATLS REVENUES			\$	99,129,973.12	\$	-		
HCA 2468 INTEREST EARNINGS				153.15		-		
	¢	31,465.48	¢	- 99,130,126.27	¢	99,161,580.62	¢	44.42
TOTAL FUND	\$	31,403.40	\$	99,130,120.27	\$	99,161,580.62	\$	11.13
BUDGET NEUTRALITY COMPLIANCE FUND								
HCA 2478 COUNTY CONTRIBUTION EXPANSION BNCF			\$	3,117,300.00	\$	-		
HCA 2478 INTEREST EARNINGS				1,750.24		-		
HCA 2478 APPROPRIATED ACTIVITY				-		3,095,895.66		
TOTAL FUND	\$	757,920.83	\$	3,119,050.24	\$	3,095,895.66	\$	781,075.41
INTERGOVERNMENTAL AND INTERAGENCY SERVICE AGREEMENT FUND								
HCA 2500 HEALTH-E-ARIZONA			\$	214,410.28	\$	214,627.85		
HCA 2500 HEALTH-E-ARIZONA HCA 2500 FIRST THINGS FIRST			φ	43,150.00	φ	214,027.85		
HCA 2500 ADHS PASARR PASS THROUGH				53,500.00		56,873.03		
HCA 2500 ADHS LICENSURE & CERTIFICATION PASS TH	RU			712,650.00		706,664.03		
HCA 2500 ADHS BEHAVORIAL HEALTH BFFS				79,084,693.79		79,388,058.52		
HCA 2500 SM PASS-THRU DHS BHS SERVICES SFY2010				(121,848.79)		135,660.51		

	FUND BALANCE JULY, 1 2010		EVENUES AND RANSFERS IN		ENDITURES AND ANSFERS OUT		IND BALANCE UNE 30, 2011
HCA 2500 SM PASS-THRU DHS CRS SERVICES SFY2010			312,119.10		1,185,486.39		
HCA 2500 SM PASS-THRU DHS BHS SERVICES SFY2011			349,357,649.20		347,198,205.17		
HCA 2500 SM PASS-THRU DHS CRS SERVICES SFY2011			29,664,065.12		29,664,064.42		
HCA 2500 SM PASS-THRU DES SERVICES SFY2010			244,024,243.43		243,985,734.25		
HCA 2500 DES TARGETED CASE MANAGEMENT SFY2011			1,550,000.00		1,551,016.40		
HCA 2500 ADOC INMATE PROGRAMMATIC			1,000,000.00		1,488,631.04		
HCA 2500 ADOC PRISONER 100%			24,796,361.27		27,237,331.58		
HCA 2500 SM PASS-THRU DES SERVICES FY2009			128,332.29		396,315.04		
HCA 2500 TOBACCO CESSATION ISA			952,485.04		952,486.04		
HCA 2500 ADES TALX TRANSFERS			328,104.00		459,956.05		
HCA 2500 COUNTY SERVICE AGREEMENT MISC TRANSA	CTS		46,829,733.15		46,829,733.14		
HCA 2500 MARICOPA CNTY MED SVCS CTY JAIL INMATES	6		128,430.75		136,663.78		
HCA 2500 PIMA COUNTY MED SVCS CTY JAIL INMATES			-		79,747.71		
HCA 2500 PINAL COUNTY MED SRVCS CTY JAIL INMATES	5		3,815.41		26,660.76		
HCA 2500 COCHISE COUNTY MED SVCS CTY JAIL INMATE	ES		5,541.00		6,495.99		
HCA 2500 COCONINO COUNTY MED SVC CTY JAIL INMAT	E		-		18,056.24		
HCA 2500 YUMA COUNTY MED SVC CTY JAIL INMATES			6,000.00		8,011.87		
HCA 2500 GILA COUNTY MED SVS CTY JAIL INMATES			74,000.00		29,347.31		
HCA 2500 DISPROPORTIONATE SHARE HOSPITAL PROGI	RAM		3,460,847.76		3,460,847.76		
HCA 2500 100% MARICOPA COUNTY INMATES			7,123,079.08		7,511,772.89		
HCA 2500 AZ JUVENILE DEPT OF COR 100% STATE JDOC			268,842.06		246,093.68		
TOTAL FUND	\$ 31,657,632.04	\$	790,000,203.94	\$	792,996,116.47	\$	28,661,719.51
HOSPITAL LOAN RESIDENCY FUND							
HCA 2532 HOSPITAL LOAN RESIDENCY PROGRAM		\$	100,000.00	\$	_		
HCA 2532 HOSPITAL LOAN RESIDENCE PROGRAM HCA 2532 GAAP REVENUE OFFSET		φ	(100,000.00)	φ	-		
TOTAL FUND	\$ 900,000.00	\$	(100,000.00)	\$		\$	900,000.00
•••••••••••	• ••••	—		<u> </u>		<u> </u>	,
PRESCRIPTION DRUG REBATE FUND							
HCA 2546 DRUG REBATE BASE CAP OFFSET		\$	-	\$	122,176,335.87		
HCA 2546 PRESCRIPTION DRUG REBATE			-		(168,562,011.72)		
HCA 2546 APPROPRIATED ACTIVITY			-		10,000,000.00		
TOTAL FUND	\$-	\$	-	\$	(36,385,675.85)	\$	36,385,675.85
FEDERAL ECONOMIC RECOVERY FUND							
HCA 2999 NON APPROPRIATED CAPITATION DEFERRAL		\$	_	\$	34,995,062.30		
HCA 2999 ALTCS CAPITATION COUNTY ARRA REDUCTION	N	Ψ	_	Ψ	56,770,324.13		
HCA 2999 COUNTY SERVICE AGREEMENT MISC TRANSA			13,519,639.63		13,531,781.81		
HCA 2999 RURAL HOSPITAL REIMBURSEMENT	010		-		1,248,080.83		
HCA 2999 LTC MISC REVENUE			219,598.15		-		
HCA 2999 ARRA LONG TERM CARE FED REV & EXPENSE			185,617,614.34		84,918,015.77		
HCA 2999 ACUTE MISC REVENUE			290,730.07		-		
HCA 2999 ARRA ACUTE FEDERAL REVENUE AND EXPENS	SF		548,828,552.09		76,592,682.85		
HCA 2999 ARRA EXPANSION FEDERAL REVENUE & EXPE			-		41,683,904.74		
HCA 2999 APPROPRIATED ACTIVITY			-		438,905,437.27		
TOTAL FUND	\$ 1,565,226.69	\$	748,476,134.28	\$	748,645,289.70	\$	1,396,071.27
DEPARTMENT OF HEALTH SERVICES							
FEDERAL GRANT FUND							
FEDERAL GRANTS ACCOUNT							
HSA 2000 INTEREST EARNINGS		\$	5,439.52	\$	-		
HSA 2000 AUDIT CLEARING					_		
			(8,824.31)		-		
HSA 2000 H1N1 PANFLU HEALTHCARE PREPAREDNESS			(8,824.31) 608,356.87		592,488.59		
			608,356.87				
HSA 2000 HINI PH EMERGENCY PREPAREDNESS			608,356.87 7,627,928.32		6,616,393.13		
	5		608,356.87 7,627,928.32 160,528.93		6,616,393.13 167,418.56		
HSA 2000 HINI PH EMERGENCY PREPAREDNESS HSA 2000 AZ EARLY HEARING DECTION INTERVENTION HSA 2000 COLORECTAL CANCER SCRN W/I CHRONIC DIS			608,356.87 7,627,928.32 160,528.93 921,283.85		6,616,393.13 167,418.56 906,666.06		
HSA 2000 HINI PH EMERGENCY PREPAREDNESS HSA 2000 AZ EARLY HEARING DECTION INTERVENTION HSA 2000 COLORECTAL CANCER SCRN W/I CHRONIC DIS HSA 2000 NAL ASSOCIATION OF ST MNTL HLTH PGM DIR			608,356.87 7,627,928.32 160,528.93 921,283.85 132,600.00		6,616,393.13 167,418.56 906,666.06 223,818.37		
HSA 2000 HINI PH EMERGENCY PREPAREDNESS HSA 2000 AZ EARLY HEARING DECTION INTERVENTION HSA 2000 COLORECTAL CANCER SCRN W/I CHRONIC DIS HSA 2000 NAL ASSOCIATION OF ST MNTL HLTH PGM DIR HSA 2000 AZ SUICIDE PREVENTION PROJECT			608,356.87 7,627,928.32 160,528.93 921,283.85 132,600.00 199,837.66		6,616,393.13 167,418.56 906,666.06 223,818.37 203,428.49		
 HSA 2000 HINI PH EMERGENCY PREPAREDNESS HSA 2000 AZ EARLY HEARING DECTION INTERVENTION HSA 2000 COLORECTAL CANCER SCRN W/I CHRONIC DIS HSA 2000 NAL ASSOCIATION OF ST MNTL HLTH PGM DIR HSA 2000 AZ SUICIDE PREVENTION PROJECT HSA 2000 DOJ AZ SEXUAL ASSAULT SVCS FORMULA GRI 			608,356.87 7,627,928.32 160,528.93 921,283.85 132,600.00 199,837.66 123,578.89		6,616,393.13 167,418.56 906,666.06 223,818.37 203,428.49 127,919.85		
 HSA 2000 HINI PH EMERGENCY PREPAREDNESS HSA 2000 AZ EARLY HEARING DECTION INTERVENTION HSA 2000 COLORECTAL CANCER SCRN W/I CHRONIC DIS HSA 2000 NAL ASSOCIATION OF ST MNTL HLTH PGM DIR HSA 2000 AZ SUICIDE PREVENTION PROJECT HSA 2000 DOJ AZ SEXUAL ASSAULT SVCS FORMULA GRI HSA 2000 INTERVENTION STANDARD RISK FACTOR 			608,356.87 7,627,928.32 160,528.93 921,283.85 132,600.00 199,837.66 123,578.89 1,772.94		6,616,393.13 167,418.56 906,666.06 223,818.37 203,428.49 127,919.85 1,772.94		
 HSA 2000 HINI PH EMERGENCY PREPAREDNESS HSA 2000 AZ EARLY HEARING DECTION INTERVENTION HSA 2000 COLORECTAL CANCER SCRN W/I CHRONIC DIS HSA 2000 NAL ASSOCIATION OF ST MNTL HLTH PGM DIR HSA 2000 AZ SUICIDE PREVENTION PROJECT HSA 2000 DOJ AZ SEXUAL ASSAULT SVCS FORMULA GRI 	NT		608,356.87 7,627,928.32 160,528.93 921,283.85 132,600.00 199,837.66 123,578.89		6,616,393.13 167,418.56 906,666.06 223,818.37 203,428.49 127,919.85		

HSA 2000 RVAN WHITE PART B SUPPLEMENTAL 228,199,78 228,199,78 HSA 2000 ADP SHORTFALL RELEF 222,649,16 222,649,16 HSA 2000 SPECUL PROLETS OF NAL SIGNIFICANCE 21,114,32 21,114,32 HSA 2000 SPECUL PROLETS OF NAL SIGNIFICANCE 21,114,32 21,114,32 HSA 2000 SPECUL PROLETS OF NAL SIGNIFICANCE 21,114,32 151,933,31 HSA 2000 SPECUL PROLETS OF NAL SIGNIFICANCE 68,224,25 146,230,07 HSA 2000 WE TECHNOL OF GRAAT 173,734,02 157,1734,02 HSA 2000 WE TECHNOL OF GRAAT 71,374,02 157,1734,02 HSA 2000 WE TECHNOL DESTRUCTENTENNO 71,373,42 157,1734,02 HSA 2000 WE TECHNOL DESTRUCTENTENNO 71,373,42 145,4734 HSA 2000 VE NAMUNTES GUTLINE 45,650,35 45,641,7 HSA 2000 REVEAUL CERSTONS BUTY EDU PRG 80,603,376 69,633,76 HSA 2000 REVEAUL CERSTONS BUTY EDU PRG 224,515,19 24,464,89 HSA 2000 REVEAUL CERSTONS BUTY EDU PRG 20,653,37 146,630,09 HSA 2000 REVEAUL CERSTONS BUTY EDU PREVEAUL 188,066,33 146,640,09 HSA 2000 REVEAUL CERSTONS BUTY EDU PREVEAUL 188,066,33 146			FUND BALAN JULY, 1 201		EXPENDITURES AND TRANSFERS OUT	FUND BALANCE JUNE 30, 2011
HSA 200 SPECIAL PROJECTS OF NAL SIGNIFICANCE 21,114.02 21,114.02 HSA 200 STEADTHNING HI-TO INTERTING 151,933.81 151,933.81 HSA 200 WIC TECHNOR CORE NUERS 66,224.25 145,230.81 HSA 200 WIC TECHNOR CORE OF ALLERS 66,224.25 145,230.81 HSA 200 WIC TECHNOR CORE OF ALLERS 67,314.02 165,710.82 HSA 200 WIC TECHNOR CORE OF ALLERS 86,633.76 86,633.76 HSA 200 WIC TECHNOR CORE OF ALLERS 86,633.76 89,633.76 HSA 200 WIC TECHNOR CORE OF ALLERS 86,633.76 89,633.76 HSA 200 WIC TECHNOR CORE OF ALLERS 88,633.76 89,633.76 HSA 200 AZ HELTHY COMMUNTES BITES 140,237.54 140,277.54 HSA 200 DOW MUTE TTLE HIVE CORE OF ALLERS 26,000.00 20,000.00 HSA 200 AZ HELTHY COMMUNTES BITES 26,000.00 20,000.00 HSA 200 AZ HELTHY COMMUNTES BITES 26,000.00 20,000.00 HSA 200 AZ HELTHY COMMUNTES BITES 26,000.01 20,000.00 HSA 200 AZ HELTHY COMMUNTES BITES	HSA	2000	RYAN WHITE PART B SUPPLEMENTAL	288,199.78	288,199.78	
HSA 2000 STRENGTHENING PHIFOR IMPROVED HITHOUTC 94,333.87 85,550 HSA 2000 STRENGTHENING PHIFOR IMPROVED HITHOUTC 151,333.81 151,333.81 HSA 2000 INSPECTION OF TOBACCO RETALLERS 66,224.25 145,330.7 HSA 2000 INSPECTION OF TOBACCO RETALLERS 66,224.25 145,330.7 HSA 2000 INSPECTION OF TOBACCO RETALLERS 66,224.25 145,331.7 HSA 2000 INSPECTION OF TERNOTHENING 71,303.4 145,331.7 HSA 2000 INSPECTION OF TERNOTHENING 71,303.4 45,451.7 HSA 2000 INTRO CORE SURVEILLANCE 86,853.3 45,451.7 HSA 2000 CUNCIL OF STATE & TERNITORIL EPIS 24,515.05 24,643.9 HSA 2000 CUNCIL OF STATE & TERNITORIL EPIS 25,620.31 22,065.2 HSA 2000 CUNCIL OF STATE & TERNITORIK 86,645.9 16,84,430.9 HSA 2000 CUNCIL OF STATE & TERNITORIK 186,845.4 184,84,430.9 HSA 2000 APHLILAS STETEM INFROVINT PGM 50,916.81 41,277.58 HSA 2000 APHLILAS STETEM INFROVINT PGM 170,413 (70,413) HSA 2000 APHLILAS STETEM INFROVINT PGM 23,312,24 24,323,33 HSA 2000 APHLILAS STERNETH MERCENT SINTIA 233,122.4	HSA	2000	ADAP SHORTFALL RELIEF	262,549.16	262,549.16	
HSA 2000 EVAPANDED HV TESTING 151.493.81 151.933.81 HSA 2000 INSECTION OF TORACCO RETALERS 66.242.42 145.838.07 HSA 2000 REACH CORE 37.312.22 37.508.44 HSA 2000 ELG BUILDING AND STRENGTHEINING 71.913.32 71.203.44 HSA 2000 HVADDS CORE SURVELLANCE 88.633.76 88.633.76 HSA 2000 ALTHY COMMUNITES BURFSE 180.65.33 185.065.00 HSA 2000 ALTHY COMMUNITES BURFSE 28.000.27 44.43 HSA 2000 ALTHY COMMUNITES BURFSE 28.000.20 22.000.20 HSA 2000 ALTHY COMMUNITES BURFSE 28.000.20 22.000.20 HSA 2000 COLUCL OF STATE A TERNTORING HERES 28.000.20 22.000.20 HSA 2000 DATA ALTHY COMMUNITES BURFS 28.000.20 22.000.00 HSA 2000 DATA HY COMMUNITES TORONAND FREWARTS 28.000.00 20.000.00 HSA 2000 DATA ALTHY COMMUNITES TORONAND FREWARTS 18.01.00 14.277.58 HSA 2000 DATA HY COMMUNITES TORONAND FREWARTS 18.02.00 10.01.00.01.00.01.00.01.00.01.00.00.00.0	HSA	2000	SPECIAL PROJECTS OF NAL SIGNIFICANCE	21,114.92	21,114.92	
HSA 2000 INSPECTION OF TOBACCO RETAILERS 69,224.25 1468,307 HSA 2000 IECHONCOCK ORNT 176,741.02 36,699.44 HSA 2000 IECUMDIOS AND STEINGTHEINIG 77,191.32 77,203.44 HSA 2000 IECUMDIOS AND STEINGTHEINIG 71,317.22 36,669.44 HSA 2000 IECUMDIOS AND STEINGTHEINIG 71,203.44 HSA 2000 IECUMDIOS CORE SURVELINCE 89,853.76 88,653.76 HSA 2000 ALTHY COMMUNITIES QUITLINE 46,550.35 440,237.54 HSA 2000 CINCUL OF STATE ERRITORIAL EPIS 24,656.00 50,000.00 HSA 2000 CINCUL OF STATE ERRITORIAL EPIS 24,804.89 44,277.88 HSA 2000 MULTI STATE EVAL OF BRTH DEFECTS NIRSK - 8,816.91 HSA 2000 MULTI STATE EVAL OF BRTH DEFECTS NIRSK - 8,816.91 HSA 2000 MULTI STATE EVAL OF BRTH DEFECTS NIRSK - 8,816.91 HSA 2000 MULTI STATE EVAL OF BRTH DEFECTS NIRSK - 8,816.91 HSA 2000 MULTI STATE EVAL OF BRTH DEFECTS NIRSK - 8,816.91 HSA 2000 MULTI STATE EVAL OF BRTH DEFECTS NIRSK - 8,916.91	HSA	2000	STRENGTHENING PHI FOR IMPROVED HLTH OUTC	94,333.97	85,950.50	
HSA 2000 WC TECHNOLOGY GRANT 176,734.02 166,710.82 HSA 2000 ELG BULDING AND STRENGTHENING 71,913.32 71,203.34 HSA 2000 FLORAULA RESPONSIBLITY EDU PROS 556.27 454.31 HSA 2000 PLORAULA RESPONSIBLITY EDU PROS 556.27 454.31 HSA 2000 AZMAL RESPONSIBLITY EDU PROS 555.375 454.61.27 HSA 2000 AZMALTY COMMUNITES BRFSS 140.237.54 140.237.54 HSA 2000 COUNCIL OF STATE & TERNITORIAL EPIS 25.60.01 25.000.00 HSA 2000 COUNCIL OF STATE & TERNITORIAL EPIS 25.80.01 44.50.65.2 HSA 2000 DIVELLANCE FOM ANNOLINCEMENT BRFSS 25.62.031 42.90.05.62 HSA 2000 DIVELLANCE FOM ANNOLINCEMENT BRFSS 25.62.031 41.277.78 HSA 2000 ATHUTY COMMUNITY STIME INFORMAL 15.86.44 41.277.78 HSA 2000 ATHUTY COMMUNITS TORE INFORMENT BRFSS 25.62.031 42.90.43.9 HSA 2000 ATHUTY COMMUNITS TORE INFORMENT BRFSS 25.62.031 41.277.58 HSA 2000 ATHUTY COMMUNITS TORE INFORMENT BRFSS 25.62.031 41.91.77 HSA 2000 ATHUTY COMMUNITITS TORE UNPORT <td>HSA</td> <td>2000</td> <td>EXPANDED HIV TESTING</td> <td>151,993.81</td> <td>151,993.81</td> <td></td>	HSA	2000	EXPANDED HIV TESTING	151,993.81	151,993.81	
HSA 2000 REACH CORE 37.312.22 39.560.94 HSA 2000 ELC BULINDR AND STRENGTH'EINING 77.191.32 77.203.44 HSA 2000 ELC BULINDR AND STRENGTH'EINING 77.191.32 77.203.44 HSA 2000 ALLINDR CORE SURVELLANCE 85.83.76 89.63.3.76 HSA 2000 AZHLITH' COMMUNTES QUITINE 46.550.35 44.0.237.54 HSA 2000 AZHLITHY COMMUNTES BRFSS 140.237.54 140.237.64 HSA 2000 CALLOL OF STATE E TRENTRONAL EINS 24.904.89 24.904.89 HSA 2000 CALLALLANCE FOR MANDUNCKEMET BRFSS 26.000.00 50.000.00 HSA 2000 AZHLITHY COMMUNTER BRFSS 26.906.81 12.2805.52 HSA 2000 ALLITHY COMMUNTER STOBEDBA PREVACTRL 1.806.5406.44 14.404.306.5 HSA 2000 AZHLITHY COMMUNTERSTOBEDBA PREVACTRL 1.806.5406.44 1.406.430.5 HSA 2000 UNERATED COMMUNTESTOBEDBA PREVACTRL 1.806.5406.44 1.406.305.5 HSA 2000 UNERATED COMMUNTESTOBEDBA PREVACTRL 1.806.5406.44 1.406.305.5 HSA 2000 UNERATED COMMUNTEST STOBEDBA PREVACTRL 1.806.5406.44 1.406.305.5 HSA 2000 UNERATED COMMUNTEST STOBEDBA PREVACTRL 1.806.5406.44 1.406.315.5 HSA 2000 UNERATED COMMUNTE	HSA	2000	INSPECTION OF TOBACCO RETAILERS	69,224.25	145,839.07	
HSA 2000 REACH CORE 37,312.22 38,689.44 HSA 2000 LEUDING AND STRENGTHEINING 71,191.32 71,203.44 HSA 2000 PERSONAL RESPONSIBILITY EDU PRG 526.27 443.41 HSA 2000 ALTLITHY COMMUNTES GUITLINE 46,550.35 454,612.77 HSA 2000 RYAN WHITE TITLE I HIV CARE REBATE 185,055.33 185,055.00 HSA 2000 CHARCULOF STATE ERRITORIAL EPIS 24,615.09 24,904.89 HSA 2000 CHARCULOF STATE ERRITORIAL EPIS 26,615.00 50,000.00 HSA 2000 CHARCULOF STATE ERRITORIAL EPIS 26,616.81 41,277.68 HSA 2000 MULTI STATE EVAL OF BRTH ERRITORIAL EPIS 50,016.81 41,277.68 HSA 2000 MULTI STATE EVAL OF BRTH ERRITORIAL EPIS 50,4718.75 489.88.60 HSA 2000 MULTI STATE EVAL OF BRTH EVALTRI 1,865,446.44 1,846.40.55 HSA 2000 LINERATED COMMUNITY SIN INFLEMENTATION (70.91.3) (70.81.3)						
HSA 2000 ELC BULLDIX AND STRENGTHENING 11 91 92 17 191 92 17 191 92 HSA 2000 FIX-SOUAR. RESPONSEILLY FED UPG 526.27 45.31 HSA 2000 ALTHY COMMUNITES UNTINE 46,550.35 45,401.27 HSA 2000 ALTHY COMMUNITES UNTINE 140,237.54 140,237.54 140,237.54 HSA 2000 CALWITY COMMUNITES UNTINE 145,065.33 145,065.30 145,006.33 HSA 2000 CALWORL OF STATE & TERNITORIAL EPIS 24,515.09 24,904.89 HSA 2000 SURVELLANCE FOM ANNOUNCEMENT REFSS 25,60.31 22,206.52 HSA 2000 ALT INTY COMMUNITIES TOBINA BREVACTRL 1,865.946.44 1,846,430.95 HSA 2000 ALT INTY COMMUNITIES TOBINA BREVACTRL 1,865.946.44 1,846,430.95 HSA 2000 ADULT BLOOD CLEAD EPI SURV PROS 19,384.00 20,111.52 HSA 2000 ADULT BLOOD LEAD EPI SURV PROS 19,384.00 20,111.52 HSA 2000 ADULT BLOOD LEAD EPI SURV PROS 19,384.00 20,323.53 HSA 2000 ADULT BLOOD LEAD EPI SURV PROS 10,02.425.07 620.202.42 HSA 2000 ADULT BLOOD LEAD EPI SURV PROS 10,02.420.01 160.325.33 HSA 2000 FIRST PEPCICE CATWITES 11,272.25 17,168.50 HSA 2000 FIRST PREFORED CATWIT HER INTATION (700.13	HSA	2000	REACH CORE	37,312.22	36,569.94	
HSA 2000 PRESONAL RESPONSIBILITY EDU PRG 52.62 44.63.1 SA 2000 HUNDS CORE SUPVELLANCE 69.633.76 69.63.76 HSA 2000 ALT-HY COMMUNITES OUTLINE 46.550.35 45.401.27 HSA 2000 ALT-HY COMMUNITES BURES 140.237.54 140.237.54 HSA 2000 CUNCL OF STATE A TERRITORILLE'S 24.404.89 HSA 2000 EMERGENCY RESPONSE 50.000.00 30.000.00 HSA 2000 ALVENULLANCE FOR MANCOUNCE HET REPRS 50.000.00 30.000.01 HSA 2000 ALT-HY COMMUNITES TOBURA PREVECTIL 1.865.946.44 1.84.64.09.95 HSA 2000 ALT-HY COMMUNITES TOBURA PREVECTIL 1.865.946.44 1.84.64.09.95 HSA 2000 ALT-HY COMMUNITES TOBURA PREVECTIL 1.865.946.44 1.84.64.09.95 HSA 2000 DUS ALS ALS ALS ALS ALS ALS ALS ALS ALS AL						
HSA 2000 HVAIDS CODE SURVEILLANCE 98 633.76 98 633.76 HSA 2000 AZH-THY COMMUNTES DITLINES 46 4550.35 45 4612.7 HSA 2000 AZH-THY COMMUNTES DITLINES 140 237.54 140 237.54 HSA 2000 FUNV CARE REBATE 185 065.00 185 065.00 HSA 2000 CUNNCL OF STATE & TERRITORIAL EPIS 24 515.09 24 99.89 HSA 2000 SURVELLANCE POM ANNOLINCEMENT BRESS 25 620.31 22 200.52 HSA 2000 AVENELLANCE POM ANNOLINCEMENT BRESS 25 650.31 22 490.52 HSA 2000 AVENTES TOBENDA BREVELTS IN NISK 8 816.91 HSA 2000 AVENTES TOBENDA BREVENTS 1865.946.44 18.445.40.95 HSA 2000 INTEGRATE OCOMMUNTY SYS IMPLEMENTATION (709.13) (709.13) HSA 2000 AVENTES DEPOIDE POLICITY 233 132.54 240.32.53 HSA 2000 FIRST TIME MOTHERMOODINEW PARENTS INTIA 233 132.54 2203.52 171.685.96 HSA 2000 FIRST TIME MOTHERMOODINEW PARENTS INTIA 233 132.54 220.52 171.685.96 HSA 2000 FIRST TIME MOTHERMOODINEW PARENTS INTIA						
HSA 2000 AZH_LTHY COMMUNITIES OUTLINE 46,550.35 45,461.27 HSA 2000 AZH_LTHY COMMUNITIES BREAS 140,237.54 140,237.54 HSA 2000 CINCL OF STATE A TERRITORIAL PINS 24,461.69 24,494.89 HSA 2000 CINCL OF STATE A TERRITORIAL PINS 50,000.00 30,000.00 HSA 2000 MULTI STATE EVAL OF BRTH DEFECTS N RISK - 8,810.91 HSA 2000 AZH_LTHY COMMUNITES TOBURA PIRSYS 50,016.81 41,277.58 HSA 2000 AZH_LTHY COMMUNITES TOBURA PIREVECTRL 1,865,946.44 1,844,300.95 HSA 2000 AZH_LTHY COMMUNITY SYS IMPLEMENTATION (770.13) (770.13) HSA 2000 UNESCORDER HLTH IMPCV INITATIVE 504,710.75 49,334.00 20,161.52 HSA 2000 TAPESTRY PROJECT 632,256.70 620,224.53 3,400.96 HSA 2000 TAPESTRY PROJECT 632,256.70 630,204.82 440.327.54 HSA 2000 TAPESTRY PROJECT SURV PRANENTS INTIA 1,577.402.40 1,632.54.33 HSA 2000 TAPESTRY PROJECT SUR	HSA	2000	HIV/AIDS CORE SURVEILLANCE			
HSA 2000 EVAN WHITE TITLE II HIV CARE REPARTE 185,085.03 182,000 HSA 2000 ENERGENCY RESPONSE 50,000,00 50,000,00 HSA 2000 ENERGENCY RESPONSE 52,600,31 52,220 HSA 2000 ENERGENCY RESPONSE 52,600,31 52,200,52 HSA 2000 AULTI STATE EVAL OF BRTH DEFECTS N RISK - 8,816,03 HSA 2000 INLERSYSTEM MPROVINT FEOR 50,16,64,14 1,846,430,95 HSA 2000 INSERVIC DEOMMUNTIES TOBOLAB PREVACTEL 1,865,846,44 1,846,430,95 HSA 2000 INSERVIC DEOMEDIA PREVACTEL 1,865,846,44 1,846,430,95 HSA 2000 INSERVIC DEOMEDIA PREVACTIVES 19,344,00 20,161,52 HSA 2000 INSERVIC DEOMEDIA PREVACTIVES 10,127,82 171,1086,50 HSA 2000 INSERVIC DEVINTES 11,278,25 171,868,50 HSA 2000 INSERVIC DEVINTES 10,22,467 20,000,23,33 HSA 2000 INSERVIC DEVINTES 22,867,000 20,014,82 HSA 2000 INSERVIC DEVINTES 10,02,443,23 1,046,433,37 HSA 2000 <						
HSA 2000 CUNNCIL OF STATE & TERRITORIAL EPIS 24,515.09 24,904.89 HSA 2000 SURVEILLANCE FOM ANNOUNCEMENT BRFSS 25,620.31 22,805.52 HSA 2000 APHLLAB SYSTEM IMPROVIMIT PCM 50,916.81 41,277.58 HSA 2000 APHLLAB SYSTEM IMPROVIMIT PCM 50,916.81 41,277.58 HSA 2000 INEGRATED COMMINITY SYS IMPROVIMIT PCM 50,916.81 41,277.58 HSA 2000 INEGRATED COMMINITY SYS IMPLEMENTATION (709.13) (709.13) HSA 2000 INEGRATED COMMINITY SYS IMPLEMENTATION (709.13) 20,016.15.2 HSA 2000 INEGRATED COMMINITY SYS IMPLEMENTATION (709.13) 20,016.15.2 HSA 2000 INEGRATED COMMINITY SYS IMPLEMENTATION (709.13) 20,016.15.2 HSA 2000 INFERST TIME MOTHERPOOINER PARENTS INITIA 238,132.54 240,323.53 HSA 2000 TARESTIME MOTHERPOONER PARENTS INITIA 238,102.54 240,323.53 HSA 2000 TORETORIES RESED BITH DEFECTS SURV POMS 117,402.40 118,254.38 HSA 2000 TREPROFINA READENESS I (116,722.46) (32,733.2) HSA 2000 TREPROFINA READENESS I (116,722.46) (32,733.2) HSA 2000 TREPROFINA READENESS INTO DEFECT SURV POMS 43,491.17 148,450.15 <tr< td=""><td>HSA</td><td>2000</td><td>AZ HLTHY COMMUNITIES BRFSS</td><td>140,237.54</td><td>140,237.54</td><td></td></tr<>	HSA	2000	AZ HLTHY COMMUNITIES BRFSS	140,237.54	140,237.54	
HSA 2000 CUNNCIL OF STATE & TERRITORIAL EPIS 24,515.09 24,904.89 HSA 2000 SURVEILLANCE FOM ANNOUNCEMENT BRFSS 25,620.31 22,805.52 HSA 2000 APHLLAB SYSTEM IMPROVIMIT PCM 50,916.81 41,277.58 HSA 2000 APHLLAB SYSTEM IMPROVIMIT PCM 50,916.81 41,277.58 HSA 2000 INEGRATED COMMINITY SYS IMPROVIMIT PCM 50,916.81 41,277.58 HSA 2000 INEGRATED COMMINITY SYS IMPLEMENTATION (709.13) (709.13) HSA 2000 INEGRATED COMMINITY SYS IMPLEMENTATION (709.13) 20,016.15.2 HSA 2000 INEGRATED COMMINITY SYS IMPLEMENTATION (709.13) 20,016.15.2 HSA 2000 INEGRATED COMMINITY SYS IMPLEMENTATION (709.13) 20,016.15.2 HSA 2000 INFERST TIME MOTHERPOOINER PARENTS INITIA 238,132.54 240,323.53 HSA 2000 TARESTIME MOTHERPOONER PARENTS INITIA 238,102.54 240,323.53 HSA 2000 TORETORIES RESED BITH DEFECTS SURV POMS 117,402.40 118,254.38 HSA 2000 TREPROFINA READENESS I (116,722.46) (32,733.2) HSA 2000 TREPROFINA READENESS I (116,722.46) (32,733.2) HSA 2000 TREPROFINA READENESS INTO DEFECT SURV POMS 43,491.17 148,450.15 <tr< td=""><td></td><td></td><td></td><td></td><td></td><td></td></tr<>						
HSA 2000 EMERGENCY RESPONSE 50.000.00 HSA 2000 MULTI STATE EVAL OF BRTH DEFECTS N RISK - 8.816.91 HSA 2000 AULTI STATE EVAL OF BRTH DEFECTS N RISK - 8.816.91 HSA 2000 ALL LAB SYSTEM IMPROVIMIT FEOTOM 50.916.64.4 1.846.430.95 HSA 2000 AZ HLTHY COMMUNITIES-TOBONAB PREVACTEL 1.865.946.44 1.846.430.95 HSA 2000 ADMEXICO BORDER HLTH IMPROV INITIATIVE 504.719.75 409.398.60 HSA 2000 ADMEXICO BORDER HLTH IMPROV INITIATIVE 504.719.75 409.398.60 HSA 2000 ADMEXICO BORDER HLTH IMPROV INITIATIVE 504.719.75 409.398.60 HSA 2000 FIRST TIMUE HOLDEL COLD ELOD ELOD 622.266.70 620.024.82 HSA 2000 FIRST TIMUE HOLDEL COLD ELOD 0.02 (63.09.91) HSA 2000 FIRST HY FROLECT 0.02 (63.09.91) HSA 2000 FIRST HY FROLECT 0.02 (63.09.91) HSA 2000 FIRST HY FROLECT 0.02 (63.09.91) HSA 2000 HIVALINS SURVEILLANCE II 1.010.198.43 971.044.62 HSA 2000 </td <td></td> <td></td> <td></td> <td></td> <td></td> <td></td>						
HSA 200 BURVELLANCE PGM ANNOUNCEMENT BRESS 25,620.31 22,805.52 SA 200 APPLIL AB SYSTEM IMPROVINAT PGM 50,916.81 41,277.58 SA 200 INTEGRATED COMMUNT PSM IMPROVINAT PGM 50,916.81 41,277.58 SA 200 INTEGRATED COMMUNT YSM IMPLEMENTATION (709.13) (709.13) HSA 200 INTEGRATED COMMUNT YSM IMPLEMENTATION (709.13) 499,398.60 HSA 2000 INTEGRATED COMMUNT YSM IMPLEMENTATION (709.13) 200 HSA 2000 INTEGRATED COMMUNT YSM IMPLEMENTATION (709.13) 499,398.60 HSA 2000 INTEGRATES PECIFIC ACTIVITIES 118,426.24 240,323.33 HSA 2000 TAPESTIME MOTHERHODOMENE PARENTS INITIA 223,825.4 240,323.33 HSA 2000 TAPESTIME MOTHERHODOMENE PARENTS INITIA 238,125.4 240,323.33 HSA 2000 TAPESTIME MOTHERHODOMENE PARENTS INITIA 238,126.4 240,428.2 HSA 2000 TAPESTIME MOTHERHODOMENE PARENTS INITIA 238,149.4 186.4 HSA 2000 TAPESTIME MOTHERONOMERENDOMENT PARENTS INITIA 238,149.4 186.4 HSA 2000 TAPESTIME MOTHERO						
HSA 2000 MULT STATE EVAL OF BRTH DEFECTS N RISK 8.816.91 HSA 2000 APLILIAS SYSTEM IMPROVIMIT FOM 5.916.16 41.277.58 HSA 2000 APLILIAS SYSTEM IMPROVIMIT FOM 5.916.16 41.277.58 HSA 2000 INTEGRATED COMMUNITY SYS IMPLEMENTATION (709.13) (709.13) HSA 2000 ISMEXICO BORDER HLITH IMPROV INITIATIVE 5.947.19.75 499.338.60 HSA 2000 ISMEXICO BORDER HLITH IMPROV INITIATIVE 5.937.19.25 171.468.50 HSA 2000 ISMEXICO BORDER HLITH IMPROVINITIATIVE 5.932.132.54 240.323.53 HSA 2000 ISMEXICO BORDER HLITH IMPROVED 6.322.56.70 6.20.024.82 HSA 2000 ISMEXICO BORDER HLITH IMPROVEDED 0.0.2 (630.99) HSA 2000 ISMEXICO BORDER HERNENCES II (101.199.43 971.044.62 HSA 2000 ISMEXICO BORDER HERNENCES II 1.052.452.03 1.005.491.36 HSA 2000 ISMEXICO BORDER HERNENCES II 1.052.452.03 1.005.491.36 HSA 2000 ISMEXICO BORDER HERNENCES II 1.052.452.03 1.005.491.36 HSA 2000 ISMEXICO BORDER HERNENCES ENTROL 2						
HSA 200 APHL LAS SYSTEM IMPROVINT FOM 50.916.81 41.277.58 KA 2000 INTEGRATED COMMUNITY SYS IMPLEMENTATION (709.13) (709.13) HSA 2000 USMEXICO BORDER HLTH IMPROV INITIATIVE 504.719.75 499.338.60 KA 2000 ADULT BLOOD LEAD EPI SURV PRASS 13.364.400 20.161.52 HSA 2000 ATSDINSITE SPECIFIC ACTIVITIES 181.278.25 214.02.33.3 HSA 2000 TAPESTRY PROJECT 633.236.70 620.024.82 HSA 2000 TREPSTOR PROJECT SURV PORIS 117.402.0 168.24.23 HSA 2000 TREPSTOR HERCHOODINEY PRENETS INITIA 233.256.70 620.024.82 HSA 2000 TREPSTOR HERCHOODINEY PRENETS INITIA 233.256.70 620.024.82 HSA 2000 TREPSTOR HERCHOODINEY PRENETS SURV POMS 0.02 (630.99) HSA 2000 TREPSTORS PREPARENENESS III 1,100.19.43.3 971,044.62 HSA 2000 HORZON DERATHERENDS PEER COUNSELING 2.263.292.65 2.960.048.66 HSA 2000 HUNURZATIONS: VACINES EXPRENDINS 2.363.926.53 2.960.048.66 HSA 2000 HUNURZATIONS: VACINES EXPRENDINS						
HSA 200 AZ HLTHY COMMUNITIES TOBUIAB PREVACITL 1,865,946,44 1,846,400,85 SA 2000 INSMEXICO BORDER HLTH IMPROVINITIATIVE 504,719,75 499,398,60 HSA 2000 ADULT BLOOD LEAD EPI SURV PRGS 19,364,00 20,161,52 HSA 2000 FIRST TIME MOTHERHODINEW PARENTS INITIA 238,132,54 240,323,53 HSA 2000 FIRST TIME MOTHERHODINEW PARENTS INITIA 238,132,54 240,323,53 HSA 2000 FIRST TIME MOTHERHODINEW PARENTS INITIA 238,132,54 240,323,53 HSA 2000 FIRST TIME MOTHERHODINEW PARENTS INITIA 238,132,54 240,323,53 HSA 2000 FIRST TIME MOTHERHODINEW PARENTS INITIA 238,142,64 240,323,53 HSA 2000 FIRST TIME MOTHERHODINEW PARENTS INITIA 238,149,64 240,373,32 HSA 2000 FIRST YERDICA HALTHERUS-COMUNINTY FOCUSED 0.0 20,217,332 HSA 2000 INDERRONIN RESPONSE PREPARENDINES INITIA 238,349,36 244,517,20 HSA 2000 INDERRONIN RESPONSE PREPARENDINES INITIA 238,349,36 243,373,32 HSA 2000 INDERRONIN RESPONSE PREPARENDINES INITIA 238,349,36 244,515,20						
HSA 2000 INTEGRATED COMMUNITY SYS IMPLEMENTATION (709.13) (709.13) HSA 2000 ADULT BLOOD LEAD EPI SURV PRGS 19.364.00 20.161.52 HSA 2000 ATSDR3ITE SPECIFIC ACTIVITIES 181.276.25 171.866.00 HSA 2000 TASDR3ITE SPECIFIC ACTIVITIES 181.276.25 420.323.53 HSA 2000 TAPESTRY PROJECT 632.256.70 620.024.82 HSA 2000 TAPESTRY PROJECT 632.256.70 620.024.82 HSA 2000 STEPS TO A HEALTHIERUSCOMMUNITY FOCUSED 0.02 (63.099) HSA 2000 DETERTORISM RESPONSE REPREPAREDNESS II 10.67.62.86) (3.273.32) HSA 2000 DETERTORISM RESPONSE REPREPAREDNESS II 10.01.994.33 971.046.62 HSA 2000 IPDEMILOCISY & LAB CAPACITY FOR INF DIS 2.863.326.53 2.906.040.96 HSA 2000 INDEXASE STROKE PREVENTION 228.349.265.33 2.906.040.96 HSA 2000 INDEXASE STROKE PREVENTION 2.863.3249.96 2.44.553.63 HSA 2000 INDEXASE STROKE PREVENTION 2.863.3249.96 2.44.555.63 HSA 2000 INDEXASE STROKE PREVENTION 2.863.2				,		
HSA 2000 USMEXICO BORDER HLTH IMPROY INITIATIVE 504,719.75 490,398.60 HSA 2000 AUDUT FALCOD LEAD EN SURV PRGS 19,394.00 20,161.52 HSA 2000 FIRST TIME MOTHERHODINEW PARENTS INITIA 233,132.54 240,323.53 HSA 2000 FIRST TIME MOTHERHODINEW PARENTS INITIA 233,132.54 240,323.53 HSA 2000 FOPULATION BASED BIRTH DEFECTS SURV PGMS 177,402.40 168.264.38 HSA 2000 BIOTERRORISM RESPONSE PREPAREDNESS II (15,762.86) (3,377.32) HSA 2000 BIOTERRORISM RESPONSE PREPAREDNESS II 1,010,199.43 971,044.62 HSA 2000 BIOTERRORISM RESPONSE PREPAREDNESS II 1,052,420.33 1,006,491.36 HSA 2000 BIOTERRORISM RESPONSE EXPIRED & WASTED 25,437.2 25,437.2 HSA 2000 BIOMOLOGY & LAB CAPACITY PRINF DIS 1,052,434.96 234,453.63 HSA 2000 INMURERAL NEMBORN HEARING SCREENING 241.17 r.0 84,456.99 HSA 2000 BIOTERRORISM HEARING SCREENING 241.17 r.0 84,763.37 HSA 2000 DAIST HEART DOST OR COMMUNITY CARE 20,000.0 64,28.83 HSA 2000 <td></td> <td></td> <td></td> <td></td> <td>, ,</td> <td></td>					, ,	
HSA 2000 ADULT BLOOD LEAD EPI SURV PRGS 19,364.00 20,161.52 HSA 2000 ATSDRUSTE SPECIFIC ACTIVITIES 181,278.25 171,868.50 HSA 2000 FIRST TIME MOTHERHODONEW PARENTS INITIA 23,132.54 240,323.53 HSA 2000 FIRST TIME MOTHERHODONEW PARENTS INITIA 23,132.54 240,323.53 HSA 2000 STEPS TO A HEALTHIERUS COMMUNITY FOCUSED 0.02 (63,099) HSA 2000 EUCTRONGING RESPONSE REFERENCESS II (15,762.86) (3,273.32) HSA 2000 EUCTRONGING RESPONSE REFERENCESS II 1.010,199.43 971,044.62 HSA 2000 EUCTRONIC DEATH REGISTRATION PROCESS - 3.491.17 HSA 2000 EDEMOLOGY & LAB CAPACITY FOR INF DIS 1.052,452.03 1.005,491.36 SA 2000 FINPREVENTION PROJECTS 2.663,3262.53 2.2950,400.96 HSA 2000 IMMURZATIONS' VACCINES EXPREVENTION 238,349.96 234,553.63 HSA 2000 INMURZATIONS' VACCINES EXPREVENTION 238,349.96 234,553.63 HSA 2000 INMURZATIONS' VACCINES EXPREVENTION 241,317.02 399,382.00 HSA 2000 INMURZATIONS' VACCINES EXPREVENTION 263,263.75 8.627,932.52 HSA 2000 INMURZATIONS' VACCINES EXPREVENTION 241,317.02 399,382.00 <tr< td=""><td></td><td></td><td></td><td>, ,</td><td>· · · · · ·</td><td></td></tr<>				, ,	· · · · · ·	
HSA 2000 ATSDRSITE SPECIFIC ACTIVITIES 111,278.25 171,888.50 HSA 2000 TAPESTTIME MOTHERHODDNEW PARENTS INITIA 238,132.54 240,323.53 HSA 2000 TAPESTRY PROJECT 632,256.70 620,024.82 HSA 2000 TAPESTRY PROJECT 632,256.70 620,024.82 HSA 2000 BIOTERRORISM RESPONSE PREPAREDNESS II 177,402.40 168,224.38 HSA 2000 BIOTERRORISM RESPONSE PREPAREDNESS II (15,762.86) (3,273.32) HSA 2000 ELECTRONIC DEATH REGISTRATION PROCESS - 3,491.17 HSA 2000 ENDERSTREEDING PEER COUNSELING 883,056.61 749,515.29 HSA 2000 ENDERSTREEDING PEER COUNSELING 883,0266.01 749,515.29 HSA 2000 INUVRESAL NEWDORN HEARING SCREENING 22,83,326.53 2,950,400.96 HSA 2000 INUVRESAL NEWDORN HEARING SCREENING 421,317.02 399,382.00 HSA 2000 UNDERSTRE FERN FOR MICRO THREAT AGENTS 663,208.89 644,356.99 HSA 2000 UNDERSTRE FERN FOR MICRO THREAT AGENTS 663,208.89 644,356.99 HSA 2000 UNDERSTREEDONGON HAREAT NORE OTHREAT AGENTS 663,208.89 644,356.99 HSA 2000 DUNGE A ALCOHOL SVOS INFO SYSTEMS (DASIS) 71,377.00 84,763.37 <td< td=""><td></td><td></td><td></td><td></td><td></td><td></td></td<>						
HSA 2000 FIRST TIME MOTHERHODONEW PARENTS INITIA 238,122,54 240,032,53 HSA 2000 TAPESTRY PROJECT 632,256,70 620,024,82 HSA 2000 STEPS TO A HEALTHIERUS-COMMUNITY FOCUSED 0.02 (630,99) HSA 2000 STEPS TO A HEALTHIERUS-COMMUNITY FOCUSED 0.02 (630,99) HSA 2000 ELECTRONIC DEATH REGISTRATION PROCESS - 3,491,17 HSA 2000 BREASTFEEDING PEER COUNSELING 853,056,01 749,515,29 HSA 2000 BREASTFEEDING PEER COUNSELING 283,83,926,53 2,950,408,96 HSA 2000 TATE HEART DISEASE A STROKE PREVENTION 238,349,96 234,553,63 HSA 2000 UNIVERSULTIVOR INFOLECTS 2,83,439,96 234,553,63 HSA 2000 UNIVERSULTIVOR INFO SCREENING 421,317,02 399,382,00 HSA 2000 UNIVERSULTION FOR COMMUNITY CARE 200,000 6,128,83 A000 UNIVERSUL NEWBORN HEARIN SCREENING 421,317,02 399,382,00 HSA 2000 OLMSTEAD COLLITION FOR COMMUNITY CARE 200,000 6,128,83 A000 UNIVERSUL NEWBORN HEARING SCREENING 9,146,367,15 8,627,932,52 HSA 2000 OLMSTEAD COLLITION FOR COMMUNITY CARE 200,000 6,128,83 A000 CAPSENDERS FARMERS MARKET FOOD </td <td></td> <td></td> <td></td> <td></td> <td></td> <td></td>						
HSA 2000 TAPESTRY PROJECT 632/266,70 620.024,82 HSA 2000 STEPS TO A HEALTHIERUS-COMMUNITY FOCUSED 0.02 (630.99) HSA 2000 BIOTERRORISM RESPONSE PREPAREDNESS II (15,72.86) (3,273.32) HSA 2000 BIOTERRORISM RESPONSE PREPAREDNESS II (10,10.99.43) 971.044.62 HSA 2000 HIVAIDS SURVEILLANCE II 1.010.199.43 971.044.62 HSA 2000 PIDEMIOLOGY LAG CANCITY FOR INF DIS 1.052.452.03 1.005.491.36 HSA 2000 HIV PREVENTION PROJECTS 2.863.926.53 2.980.408.96 HSA 2000 HIV PREVENTION PROJECTS 2.833.349.96 224.553.63 HSA 2000 IMMUNIZATIONS: VACCINES EXPIRED & WASTED - 25.243.72 HSA 2000 LINVERSAL NEWBORN HEART HEARTING RECENTISC 2.83.349.96 244.556.63 HSA 2000 LINVERSAL NEWBORN HEART AGENTS 663.208.89 644.356.99 HSA 2000 LINSTERN FOR MICH THERET AGENTS 68.208.80 644.356.99 HSA						
HSA 2000 POPULATION BASED BIRTH DEFECTS SURV PGMS 177,402 (630.99) HSA 2000 BIOTERRORISM RESPONSE PREPAREDNESS II (15,762.86) (3,273.32) HSA 2000 BIOTERRORISM RESPONSE PREPAREDNESS II (15,762.86) (3,273.32) HSA 2000 BICTERRORISM RESPONSE PREPAREDNESS II (15,762.86) (3,273.32) HSA 2000 BREASTREEDING PEER COUNSELING 853.086.01 749,515.29 HSA 2000 HIV/AIDS SURVELLANCE II 1.005,491.36 (30,5491.36) SA 2000 HIV REVENTION PROJECTS 2.863,926.53 2.950,408.96 SA 2000 HIV REVENTION PROJECTS 2.863,926.53 2.950,408.96 SA 2000 UNIVERSAL NEWBORN HEARING SCREENING 421.317.02 399,332.00 HSA 2000 DUNIVERSAL NEWBORN HEARING SCREENING 414.367.15 86.273.82 HSA 2000 DUNIVERSAL NEWBORN HEARING SCREENING 91.146.367.15 86.273.92.52 HSA 2000 DUNIVERSAL NEWBORN HEARING SCREENING 91.415.37 44.753.37 HSA 2000 DUNIVERSAL NEWBORN HEARING SCREENING 91.46.367.15 86.273.32.52 HSA 2000 DUSTERORORI						
HSA 2000 STEPS TO A HEALTHIERUS-COMMUNITY FOCUSED 0.02 (630.99) HSA 2000 BLOTERRORISM RESPONSE PREPAREDNESS II (15,762.86) (3,273.32) HSA 2000 BLECTRONIC DEATH REGISTRATION PROCESS 3.491.17 HSA 2000 BREASTFEEDING PEER COUNSELING 853.056.01 749.515.29 HSA 2000 BREASTFEEDING PEER COUNSELING 2.853.926.53 2.960.408.96 HSA 2000 TUV PREVENTION PROJECTS 2.863.926.53 2.960.408.96 HSA 2000 INUVRIZATIONS: VACINES EXPIRED & WASTED 25.243.72 HSA 2000 UNIVERSAL NEWDORN HEARING SCREENING 421.317.02 393.382.00 HSA 2000 UNIVERSAL NEWDORN HEARING SCREENING 21.377.00 84.763.37 HSA 2000 UNIVERSAL NEWDORN HEARING SCREENING 21.377.00 84.763.37 HSA 2000 DING & ALCOHOL SVCS INFO SYSTEMS (DASIS) 71.377.00 84.763.37 HSA 2000 DARG & ALCOHOL SVCS INFO SYSTEMS (DASIS) 71.377.00 84.763.37 HSA 2000 DARG & ALCOHOL SVCS INFO SYSTEMS (DASIS) 71.377.00 84.763.37 HSA 2000 CAP SENIORS FARMERS MARKET FOOD 80.895.00 80.895.00 HSA 2000 TARMERS MARKET FORD 7.032.646.18 6.534.391.91 HSA 2000 NATIONAL DEATH INFRASTRUCTURE						
HSA 2000 BIOTERRORISM RESPONSE PREPAREDNESS II (15,762.86) (3,273.32) HSA 2000 ELECTRONIC DEATH REGISTRATION PROCESS 3,491.17 HSA 2000 BREASTREEDING PEER COUNSELING 853.056.01 749.515.29 HSA 2000 HIV ADDS SURVEILLANCE II 1,052.452.03 1,005.491.36 HSA 2000 HIV REVENTION PROJECTS 2,863.926.53 2,960.408.96 HSA 2000 HIV REVENTION PROJECTS 2,863.926.53 2,960.408.96 HSA 2000 HIV REVENTION PROJECTS 2,863.926.53 2,960.408.96 HSA 2000 HIV REVENTION PROJECTS 2,863.926.53 2,960.435.63 HSA 2000 UNIVERSAL NEWBORN HEARING SCREENING 421.317.02 399.382.00 HSA 2000 UNIVERSAL NEWBORN HEARING SCREENING 421.317.02 399.382.00 HSA 2000 DUNG FARCINCOMMURATION FOR COMMUNITY CARE 20.000.00 6.128.83 HSA 2000 DUNG FARMERS MARKET FOOD 80.895.00 80.895.00 HSA 2000 CAP SENIORS				,		
HSA 2000 ELECTRONIC DEATH REGISTRATION PROCESS 3,491.17 HSA 2000 BREASTFEEDING PEER COUNSELING 853,056.01 749,515.29 HSA 2000 BREASTFEEDING PEER COUNSELING 853,056.01 749,515.29 HSA 2000 BREASTFEEDING PEER COUNSELING 2,863,926.53 2,950,408.96 HSA 2000 STATE HEART DISEASE & STROKE PREVENTION 238,349.96 234,553.63 HSA 2000 UNVERSAL NEWBORN HEARING SCREENING 421,317.02 399,382.00 HSA 2000 UNG & ALCOHOL SVCS INFO SYSTEMS (DASIS) 71,377.00 84,763.37 HSA 2000 DEIG & ALCOHOL SVCS INFO SYSTEMS (DASIS) 71,377.00 86,763.37 HSA 2000 PARICE SARMERES MARKET ADMIN 19,145.25 17,7574.00<						
HSA 2000 HW/MDS SURVEILLANCE II 1,010,199.43 971,044.62 HSA 2000 EPIDEMICLOGY & LAB CAPACITY FOR INF DIS 1,052,452.03 1,005,491.36 HSA 2000 FIV PREVENTION PROJECTS 2,863,3926.53 2,950,408.96 HSA 2000 IMV PREVENTION PROJECTS 2,863,349.96 234,553,63 HSA 2000 IMVUNIZATIONS: VACCINES EXPIRED &						
HSA 2000 BREASTFEEDING PEER COUNSELING 853,066.01 749,515.29 HSA 2000 PIDEMIOLOGY & LAB CAPACITY FOR INF DIS 1,052,452.03 1,005,491.36 SA 2000 INV PREVENTION PROJECTS 2,863,326.53 2,980,408.96 HSA 2000 IMMUNIZATIONS, VACCINES EXPIRED & WASTED - 25,243.72 HSA 2000 UNVERSAL NEWBORN HEARING SCREENING 421,317.02 399,382.00 HSA 2000 UNVERSAL NEWBORN HEARING SCREENING 663,208.89 644,366.99 HSA 2000 UNSTEAD COALITION FOR COMMUNITY CARE 20,000.00 6,128.83 A2000 DRUG & ALCOHOL SVCS INFO SYSTEMS (DASIS) 71,377.00 84,763.37 HSA 2000 CAP SENIORS FARMERS MARKET FOOD 80,985.00 80,895.00 HSA 2000 CAP SENIORS FARMERS MARKET FOOD 80,895.00 80,895.00 HSA 2000 CAP SENIORS FARMERS MARKET ADMIN 19,185.25 71,574.00 HSA 2000 CAP SENIORS FARMERS MARKET ADMIN 19,185.25 80,755.41 HSA 2000 MATHENTID DAT INFRASTRUCTURE 16,205.72 208,911.28						
HSA 2000 EPIDEMIOLOGY & LAB CAPACITY FOR INF DIS 1,052,452.03 1,005,491.36 HSA 2000 HIV PREVENTION PROJECTS 2,283,39.06 234,553.63 HSA 2000 IMMUNIZATIONS: VACCINES EXPIRED & WASTED - 25,243.72 HSA 2000 UNIVERSAL NEWBORN HEARING SCREENING 421,317.02 399,382.00 HSA 2000 UDAT SIS FERN FOR MICON THREAT AGENTS 663,208.89 644,356.99 HSA 2000 OLMSTEAD COALITION FOR COMMUNITY CARE 20,000.00 6,128.83 HSA 2000 DRUG & ALCOHOL SVCS INFO SYSTEMS (DASIS) 71,377.00 84,763.37 HSA 2000 CAP SENIORS FARMERS MARKET FOOD 80,895.00 80,895.00 HSA 2000 CAP SENIORS FARMERS MARKET ADMIN 19,185.25 17,574.00 HSA 2000 STATE MENTAL HEALTH DATA INFRASTRUCTURE 186,205.72 208,911.28 HSA 2000 NATIONAL DEATH INDEX 29,415.00 64,320.99 HSA 2000 NATIONAL DEATH INDEX 29,415.00 64,920.99 HSA 2000 NATIONAL DEATH INDEX 29,415.00 64,920.99						
HSA 2000 HIV PREVENTION PROJECTS 2,863,926.53 2,950,408.96 HSA 2000 STATE HEART DISEASE & STROKE PREVENTION 238,349.96 234,553.63 HSA 2000 UNIVERSAL NEWBORN HEARING SCREENING 421,317.02 339,382.00 HSA 2000 UNIVERSAL NEWBORN HEARING SCREENING 421,317.02 339,382.00 HSA 2000 USDA FSIS FERN FOR MICRO THREAT AGENTS 663,208.89 644,356.99 HSA 2000 OLMSTEAD COLLITION FOR COMMUNITY CARE 20,000.00 6,128.83 HSA 2000 DOLTERORISM HOSPITAL REPAREDNESS PROGM 9,146,367.15 8,627,932.52 HSA 2000 CAP SENIORS FARMERS MARKET FOOD 80,895.00 80,895.00 HSA 2000 CAP SENIORS FARMERS MARKET TODD 19,185.25 17,574.00 HSA 2000 CAP SENIORS FARMERS MARKET TODT 7,032,646.18 6,534,391.91 HSA 2000 NATIONAL DEATH INDTX 29,415.00 64,920.99 HSA 2000 NATIONAL DEATH INDEX 29,415.00 64,920.99 HSA						
HSA 2000 STATE HEART DISEASE & STROKE PREVENTION 238,349.96 234,553.63 HSA 2000 IMMUNIZATIONS: VACCINES EXPIRED & WASTED - 25,243.72 HSA 2000 UNIVERSAL NEWBORN HEARING SCREENING 421,317.02 399,382.00 HSA 2000 UNIVERSAL NEWBORN HEARING SCREENING 663,208.89 664,356.99 HSA 2000 DRUG & ALCOHOL SVCS INFO SYSTEMS (DASIS) 71,377.00 84,763.37 HSA 2000 BIOTERRORISM HOSPITAL PREPAREDNESS PROGM 9,146,367.15 8,627,932.52 HSA 2000 CAP SENIORS FARMERS MARKET FOOD 80,895.00 80,895.00 HSA 2000 FARMERS MARKET ADMIN 19,185.25 17,574.00 HSA 2000 FARMERS MARKET 85,916.58 85,175.41 HSA 2000 FARMERS MARKET 186,205.72 208,911.28 HSA 2000 VITAL STATISTICS CO-OP PROGRAM 277,020.00 466,700.29 HSA 2000 VITAL STATISTICS CO-OP PROGRAM 211,412,15.32 1,184.872.25 HSA 2000 VATIONAL DEATH INDEX 29,415.00 64,920.99						
HSA 2000 IMMUNIZATIONS: VACCINES EXPIRED & WASTED - 25,243,72 HSA 2000 UNIVERSAL NEWBORN HEARING SCREENING 421,317.02 399,382.00 HSA 2000 UDAN FSIS FERN FOR MICRO THREAT AGENTS 663,208.89 644,365.99 HSA 2000 DRUG & ALCOHOL SVCS INFO SYSTEMS (DASIS) 71,377.00 84,763.37 HSA 2000 CAP SENIORS FARMERS MARKET FODD 80.895.00 80.895.00 HSA 2000 CAP SENIORS FARMERS MARKET ADMIN 19,185.25 17,574.00 HSA 2000 STATE MENTAL HEALTH DATA INFRASTRUCTURE 186,205.72 208,911.28 HSA 2000 NATIONAL DEATH INDEX 29,415.00 64,920.99 HSA 2000 VITAL STATISTICS CO-OP PROGRAM 277,020.00 466,700.29 HSA 2000 VITAL STATISTICS CO-OP PROGRAM 29,415.00 64,920.99 HSA 2000 VITAL STATISTICS CO-OP PROGRAM 29,415.00 64,920.99 HSA 2000 VITAL STATISTICS CO-OP PROGRAM 200.32,598.64 446.700.29 HSA 2000 VITAL STATISTICS CO-OP PROGRAM 200.32,598.64 446.700.29 <td></td> <td></td> <td></td> <td></td> <td></td> <td></td>						
HSA 2000 UNIVERSAL NEWBORN HEARING SCREENING 421,317.02 399,382.00 HSA 2000 USDA FSIS FERN FOR MICRO THREAT AGENTS 663,208.89 664,356.99 HSA 2000 DRUG & ALCOHOL SVCS INFO SYSTEMS (DASIS) 71,377.00 84,763.37 HSA 2000 BIOTERRORISM HOSPITAL PREPAREDNESS PROGM 9,146,367.15 8,627,932.52 HSA 2000 CAP SENIORS FARMERS MARKET FOOD 80,895.00 80,895.00 HSA 2000 CAP SENIORS FARMERS MARKET ADMIN 19,185.25 17,574.00 HSA 2000 FARENERS MARKET 85,916.58 85,175.41 HSA 2000 CAP SENIORS FARMERS MARKET 186,205.72 208,911.28 HSA 2000 WCH BLOCK GRANT 7,032,646.18 6,534.391.91 HSA 2000 NATIONAL DEATH INDEX 29,415.00 64,920.99 HSA 2000 EXUALLY TRISMITTED DESEASE CONTROL 1,141,215.32 1,184,872.25 HSA 2000 EXUMENT HEALTH BLOCK GRANT 1,351,329.93 1,332,598.64 HSA 2000 EXUMENT HEALTH BLOCK GRANT 1,361,329.931.82 811,439.33 <t< td=""><td></td><td></td><td></td><td></td><td></td><td></td></t<>						
HSA 2000 USDA FSIS FERN FOR MICRO THREAT AGENTS 663,208.89 644,356.99 HSA 2000 OLMSTEAD COALITION FOR COMMUNITY CARE 20,000.00 6,128.83 HSA 2000 BIOTERRORISM HOSPITAL PREPAREDNESS PROGM 9,146,367.15 8,627,932.52 HSA 2000 CAP SENIORS FARMERS MARKET FOOD 80,895.00 80,895.00 HSA 2000 CAP SENIORS FARMERS MARKET ADMIN 19,185.25 17,574.10 HSA 2000 CAP SENIORS FARMERS MARKET ADMIN 19,185.25 17,574.10 HSA 2000 FARMERS MARKET 85,916.58 85,175.41 HSA 2000 STATE MENTAL HEALTH DATA INFRASTRUCTURE 186,205.72 208,911.28 HSA 2000 NTIAL STATISTICS CO-OP PROGRAM 27,032,646.18 6,534,391.91 HSA 2000 NATIONAL DEATH INDEX 29,415.00 64,920.99 HSA 2000 NATIONAL DEATH INDEX 29,415.00 64,920.99 HSA 2000 NATIONAL DEATH INDEX 29,415.00 64,920.99 HSA 2000 PREVENTIVE HEALTH BLOCK GRANT 1,351,329.93 1,332,598.64 <td< td=""><td></td><td></td><td></td><td></td><td></td><td></td></td<>						
HSA 2000 OLMSTEAD COALITION FOR COMMUNITY CARE 20,000.00 6,128.83 HSA 2000 DRUG & ALCOHOL SVCS INFO SYSTEMS (DASIS) 71,377.00 84,763.37 HSA 2000 BIOTERRORISM HOSPITAL PREPAREDNESS PROGM 9,146,367.15 8,627,932.52 HSA 2000 CAP SENIORS FARMERS MARKET FOOD 80,895.00 80,895.00 HSA 2000 FARMERS MARKET 65,916.58 865,175.41 HSA 2000 FARMERS MARKET 86,916.58 865,175.41 HSA 2000 STATE MENTAL HEALTH DATA INFRASTRUCTURE 186,205.72 208,911.28 HSA 2000 WITAL STATISTICS CO-OP PROGRAM 277,020.00 466,700.29 HSA 2000 NATIONAL DEATH INDEX 29,415.00 64,920.99 HSA 2000 NEXUALLY TRNSMITTED DESEASE CONTROL 1,141,215.32 1,184,872.25 HSA 2000 PREVENTIVE HEALTH BLOCK GRANT 1,351,329.93 1,332,598.64 HSA 2000 PREVENTIVE HEALTH BLOCK GRANT 1,351,558.04 3,263,928.27 HSA 2000 CLINICAL LABORATORY IMPROVEMENT PROGRAM 209,324.52 201,687.62						
HSA 2000 DRUG & ALCOHOL SVCS INFO SYSTEMS (DASIS) 71,377.00 84,763.37 HSA 2000 BIOTERRORISM HOSPITAL PREPAREDNESS PROGM 9,146,367.15 8,627,932.52 HSA 2000 CAP SENIORS FARMERS MARKET FOOD 80,895.00 80,895.00 HSA 2000 CAP SENIORS FARMERS MARKET ADMIN 19,185.25 17,574.00 HSA 2000 STATE MENTAL HEALTH DATA INFRASTRUCTURE 186,205.72 208,911.28 HSA 2000 MCH BLOCK GRANT 7,032,646.18 6,534,391.91 HSA 2000 NATIONAL DEATH INDEX 29,415.00 64,920.99 HSA 2000 NATIONAL DEATH INDEX 29,415.00 64,920.99 HSA 2000 PREVENTIVE HEALTH BLOCK GRANT 1,351,329.33 1,332,588.64 HSA 2000 PREVENTIVE HEALTH BLOCK GRANT 1,351,329.33 1,332,588.64 HSA 2000 PREVENTIVE HEALTH BLOCK GRANT 1,361,329.33 1,332,588.64 HSA 2000 PREVENTIVE HEALTH BLOCK GRANT 1,361,329.33 1,332,588.64 HSA 2000 PREVENTIVE HEALTH BLOCK GRANT 1,361,391.358.04 3,263,988.27				,	,	
HSA 2000 BIOTERRORISM HOSPITAL PREPAREDNESS PROGM 9,146,367.15 8,627,932.52 HSA 2000 CAP SENIORS FARMERS MARKET FOOD 80,895.00 80,895.00 HSA 2000 CAP SENIORS FARMERS MARKET ADMIN 19,185.25 17,574.00 HSA 2000 FARMERS MARKET 85,916.58 85,175.41 HSA 2000 STATE MENTAL HEALTH DATA INFRASTRUCTURE 186,205.72 206,911.28 HSA 2000 MCH BLOCK GRANT 7,032,646.18 6,534,391.91 HSA 2000 VITAL STATISTICS CO-OP PROGRAM 29,415.00 64,920.99 HSA 2000 NATIONAL DEATH INDEX 29,415.00 64,920.99 HSA 2000 NATIONAL DEATH INDEX 29,415.00 64,920.99 HSA 2000 EXUALLY TRNSMITTED DESEASE CONTROL 1,141,215.32 1,184,872.25 HSA 2000 ENUMERATION AT BIRTH 251,583.65 205,381.91 HSA 2000 CLINICAL LABORATORY IMPROVEMENT PROGRAM 29,324.52 201,687.62 HSA 2000 HCFA SURV AND CERT/TITLE 18 3,501,558.04 3,263,928.27 HSA						
HSA 2000 CAP SENIORS FARMERS MARKET FOOD 80,895.00 HSA 2000 CAP SENIORS FARMERS MARKET ADMIN 19,185.25 17,574.00 HSA 2000 FARMERS MARKET 85,916.58 85,175.41 HSA 2000 STATE MENTAL HEALTH DATA INFRASTRUCTURE 186,205.72 208,911.28 HSA 2000 MCH BLOCK GRANT 7,032,646.18 6,534,391.91 HSA 2000 NATIONAL DEATH INDEX 29,415.00 64,920.99 HSA 2000 SEXUALLY TRNSMITTED DESEASE CONTROL 1,141,215.32 1,184,872.25 HSA 2000 SEXUALLY TRNSMITTED DESEASE CONTROL 1,3151,329.93 1,332,598.64 HSA 2000 PREVENTIVE HEALTH BLOCK GRANT 1,351,329.93 1,332,598.64 HSA 2000 PREVENTIVE HEALTH BLOCK GRANT 1,351,329.93 1,332,598.64 HSA 2000 RERATION AT BIRTH 201,627 201,687.62 HSA 2000 REVENTIVE HEALTH BLOCK GRANT 1,351,329.93 1,332,598.64 HSA 2000 REVENTIVE HEALTH BLOCK GRANT 1,351,329.93 1,332,598.64 HSA 2000				,		
HSA 2000 CAP SENIORS FARMERS MARKET ADMIN 19,185.25 17,574.00 HSA 2000 FARMERS MARKET 85,916.58 85,175.41 HSA 2000 STATE MENTAL HEALTH DATA INFRASTRUCTURE 186,205.72 208,911.28 HSA 2000 WCH BLOCK GRANT 7,032,646.18 6,534,391.91 HSA 2000 WTAL STATISTICS CO-OP PROGRAM 277,020.00 466,700.29 HSA 2000 NATIONAL DEATH INDEX 29,415.00 64,920.99 HSA 2000 NATIONAL DEATH INDEX 29,415.00 64,920.99 HSA 2000 ENUMERATION AT BIRTH 251,583.65 205,381.91 HSA 2000 PREVENTIVE HEALTH BLOCK GRANT 1,351,329.93 1,332,598.64 HSA 2000 CLINICAL LABORATORY IMPROVEMENT PROGRAM 209,324.52 201,687.62 HSA 2000 CLINICAL LABORATORY IMPROVEMENT PROGRAM 209,324.52 201,687.62 HSA 2000 HCFA SURV AND CERT/TITLE 19 869,531.82 811,439.33 HSA 2000 HCFA SURVEY AND CERT/TITLE 19 139,806.58 133,383.25 HSA 2000 </td <td></td> <td></td> <td></td> <td></td> <td></td> <td></td>						
HSA 2000 FARMERS MARKET 85,916.58 85,175.41 HSA 2000 STATE MENTAL HEALTH DATA INFRASTRUCTURE 186,205.72 208,911.28 HSA 2000 MCH BLOCK GRANT 7,032,646.18 6,534,391.91 HSA 2000 VITAL STATISTICS CO-OP PROGRAM 277,020.00 466,700.29 HSA 2000 NATIONAL DEATH INDEX 29,415.00 64,920.99 HSA 2000 SEXUALLY TRNSMITTED DESEASE CONTROL 1,141,215.32 1,184,872.25 HSA 2000 ENUMERATION AT BIRTH 251,583.65 205,381.91 HSA 2000 PREVENTIVE HEALTH BLOCK GRANT 1,351,329.93 1,332,598.64 HSA 2000 REVENTIVE HEALTH BLOCK GRANT 1,351,529.93 1,386.56 HSA 2000 REVENTIVE HEALTH BLOCK GRANT 1,360,928.27 HSA 2000 NEVENTIVE HEALTH BLOCK GRANT 139,806.58 133,383.25 HSA 2000 HCFA SURVEY AND CERT/TITLE 19 869,531.82 811,439.33 HSA 2000 BCS PARTNERSHIP GRANT 139,806.58 133,803.25 HSA 2000 KC PARTNERSHIP GRA						
HSA 2000 STATE MENTAL HEALTH DATA INFRASTRUCTURE 186,205.72 208,911.28 HSA 2000 MCH BLOCK GRANT 7,032,646.18 6,534,391.91 HSA 2000 VITAL STATISTICS CO-OP PROGRAM 277,020.00 466,700.29 HSA 2000 NATIONAL DEATH INDEX 29,415.00 64,920.99 HSA 2000 SEXUALLY TRNSMITTED DESEASE CONTROL 1,141,215.32 1,184,872.25 HSA 2000 ENUMERATION AT BIRTH 251,583.65 205,381.91 HSA 2000 PREVENTIVE HEALTH BLOCK GRANT 1,351,329.93 1,332,598.64 HSA 2000 AZ BROWNFIELD LAND REUSE PROJECT - (201.03) HSA 2000 HCFA SURV AND CERT/TITLE 18 3,501,558.04 3,263,928.27 HSA 2000 HCFA SURV AND CERT/TITLE 19 869,531.82 811,439.33 HSA 2000 EMSC PARTNERSHIP GRANT 139,806.58 133,383.25 HSA 2000 RYAN WHITE TITLE II HIV CARE 14,808,666.14 13,800,087.99 HSA 2000 RYAN WHITE TITLE II HIV CARE 872,975.00 872,975.00 HSA <						
HSA 2000 MCH BLOCK GRANT 7,032,646.18 6,534,391.91 HSA 2000 VITAL STATISTICS CO-OP PROGRAM 277,020.00 466,700.29 HSA 2000 NATIONAL DEATH INDEX 29,415.00 64,920.99 HSA 2000 EXUALLY TRNSMITTED DESEASE CONTROL 1,141,215.32 1,184,872.25 HSA 2000 ENUMERATION AT BIRTH 251,583.65 205,381.91 HSA 2000 PREVENTIVE HEALTH BLOCK GRANT 1,351,329.93 1,332,598.64 HSA 2000 AZ BROWNFIELD LAND REUSE PROJECT - (201.03) HSA 2000 HCFA SURV AND CERT/TITLE 18 3,501,558.04 3,263,928.27 HSA 2000 HCFA SURVEY AND CERT/TITLE 19 869,531.82 811,439.33 HSA 2000 EMSC PARTNERSHIP GRANT 139,806.58 133,383.25 HSA 2000 RYAN WHITE TITLE II HIV CARE 14,808,666.14 13,800,087.99 HSA 2000 WCI INFRASTRUCTURE 872,975.00 872,975.00 HSA 2000 WIC INFRASTRUCTURE 873,62.68 66,153.24 HSA 2000 WIC INFRA						
HSA 2000 VITAL STATISTICS CO-OP PROGRAM 277,020.00 466,700.29 HSA 2000 NATIONAL DEATH INDEX 29,415.00 64,920.99 HSA 2000 SEXUALLY TRNSMITTED DESEASE CONTROL 1,141,215.32 1,184,872.25 HSA 2000 PREVENTIVE HEALTH BLOCK GRANT 1,351,329.93 1,332,598.64 HSA 2000 AZ BROWNFIELD LAND REUSE PROJECT - (201.03) HSA 2000 HINCAL LABORATORY IMPROVEMENT PROGRAM 209,324.52 201,687.62 HSA 2000 HCFA SURV AND CERT/TITLE 18 3,501,558.04 3,263,928.27 HSA 2000 HCFA SURV AND CERT/TITLE 19 869,531.82 811,439.33 HSA 2000 EMSC PARTNERSHIP GRANT 139,806.58 133,383.25 HSA 2000 RYAN WHITE TITLE II HIV CARE 14,808,666.14 13,800,087.99 HSA 2000 WCI INFRASTRUCTURE 872,975.00 872,975.00 HSA 2000 WCI INFRASTRUCTURE 872,975.00 872,975.00 HSA 2000 SEXUAL VIOLENCE PREVENTION AND EDUCATION 663,203.06 658,886.29 HSA						
HSA 2000 NATIONAL DEATH INDEX 29,415.00 64,920.99 HSA 2000 SEXUALLY TRNSMITTED DESEASE CONTROL 1,141,215.32 1,184,872.25 HSA 2000 ENUMERATION AT BIRTH 251,583.65 205,381.91 HSA 2000 PREVENTIVE HEALTH BLOCK GRANT 1,351,329.93 1,332,598.64 HSA 2000 AZ BROWNFIELD LAND REUSE PROJECT - (201.03) HSA 2000 CLINICAL LABORATORY IMPROVEMENT PROGRAM 209,324.52 201,687.62 HSA 2000 HCFA SURVY AND CERT/TITLE 18 3,501,558.04 3,263,928.27 HSA 2000 HCFA SURVY AND CERT/TITLE 19 869,531.82 811,439.33 HSA 2000 EMSC PARTNERSHIP GRANT 139,806.58 133,383.25 HSA 2000 RYAN WHITE TITLE II HIV CARE 144,808,666.14 13,800,087.99 HSA 2000 VIC INFRASTRUCTURE 872,975.00 872,975.00 HSA 2000 STATE OUTCOMES MEASUREMENT MGT SYSTEM 28,362.68 66,153.24 HSA 2000 VIC COMMODITY SUPPORT FOOD PROGRAM 955,550.61 934,323.78 HSA 2000 PH BIOTERRORISM RESPONSE PREPAREDNESS II 11,264,386.26 12,935,200.50						
HSA 2000 SEXUALLY TRNSMITTED DESEASE CONTROL 1,141,215.32 1,184,872.25 HSA 2000 ENUMERATION AT BIRTH 251,583.65 205,381.91 HSA 2000 PREVENTIVE HEALTH BLOCK GRANT 1,351,329.93 1,332,598.64 HSA 2000 AZ BROWNFIELD LAND REUSE PROJECT - (201.03) HSA 2000 CLINICAL LABORATORY IMPROVEMENT PROGRAM 209,324.52 201,687.62 HSA 2000 HCFA SURV AND CERT/TITLE 18 3,501,558.04 3,263,928.27 HSA 2000 HCFA SURVEY AND CERT/TITLE 19 869,531.82 811,439.33 HSA 2000 EMSC PARTNERSHIP GRANT 139,806.58 133,383.25 HSA 2000 RYAN WHITE TITLE II HIV CARE 144,808,666.14 13,800,087.99 HSA 2000 NC ON THE MOVE FOR HEALTHY AGING 144,737.62 150,512.79 HSA 2000 STATE OUTCOMES MEASUREMENT MGT SYSTEM 28,362.68 66,153.24 HSA 2000 SEXUAL VIOLENCE PREVENTION AND EDUCATION 663,203.06 658,886.29 HSA 2000 WIC COMMODITY SUPPORT FOOD PROGRAM 955,550.61 934,323.78 </td <td></td> <td></td> <td></td> <td></td> <td></td> <td></td>						
HSA 2000 ENUMERATION AT BIRTH 251,583.65 205,381.91 HSA 2000 PREVENTIVE HEALTH BLOCK GRANT 1,351,329.93 1,332,598.64 HSA 2000 AZ BROWNFIELD LAND REUSE PROJECT - (201.03) HSA 2000 CLINICAL LABORATORY IMPROVEMENT PROGRAM 209,324.52 201,687.62 HSA 2000 HCFA SURV AND CERT/TITLE 18 3,501,558.04 3,263,928.27 HSA 2000 HCFA SURVEY AND CERT/TITLE 19 869,531.82 811,439.33 HSA 2000 EMSC PARTNERSHIP GRANT 139,806.58 133,383.25 HSA 2000 RYAN WHITE TITLE II HIV CARE 14,808,666.14 13,800,087.99 HSA 2000 AZ ON THE MOVE FOR HEALTHY AGING 144,737.62 150,512.79 HSA 2000 WIC INFRASTRUCTURE 872,975.00 872,975.00 HSA 2000 STATE OUTCOMES MEASUREMENT MGT SYSTEM 28,362.68 66,153.24 HSA 2000 WIC COMMODITY SUPPORT FOOD PROGRAM 955,550.61 934,323.78 HSA 2000 WIC COMMODITY SUPPORT FOOD PROGRAM 955,550.61 12,935,200.50 </td <td></td> <td></td> <td></td> <td></td> <td>,</td> <td></td>					,	
HSA 2000 PREVENTIVE HEALTH BLOCK GRANT 1,351,329.93 1,332,598.64 HSA 2000 AZ BROWNFIELD LAND REUSE PROJECT - (201.03) HSA 2000 CLINICAL LABORATORY IMPROVEMENT PROGRAM 209,324.52 201,687.62 HSA 2000 HCFA SURV AND CERT/TITLE 18 3,501,558.04 3,263,928.27 HSA 2000 HCFA SURVEY AND CERT/TITLE 19 869,531.82 811,439.33 HSA 2000 EMSC PARTNERSHIP GRANT 139,806.58 133,383.25 HSA 2000 RYAN WHITE TITLE II HIV CARE 14,808,666.14 13,800,087.99 HSA 2000 AZ ON THE MOVE FOR HEALTHY AGING 144,737.62 150,512.79 HSA 2000 WIC INFRASTRUCTURE 872,975.00 872,975.00 HSA 2000 STATE OUTCOMES MEASUREMENT MGT SYSTEM 28,362.68 66,153.24 HSA 2000 SEXUAL VIOLENCE PREVENTION AND EDUCATION 663,203.06 658,886.29 HSA 2000 WIC COMMODITY SUPPORT FOOD PROGRAM 955,550.61 934,323.78 HSA 2000 PH BIOTERRORISM RESPONSE PREPAREDNESS II 11,264,386.26 12,935,200.						
HSA 2000 AZ BROWNFIELD LAND REUSE PROJECT - (201.03) HSA 2000 CLINICAL LABORATORY IMPROVEMENT PROGRAM 209,324.52 201,687.62 HSA 2000 HCFA SURV AND CERT/TITLE 18 3,501,558.04 3,263,928.27 HSA 2000 HCFA SURVEY AND CERT/TITLE 19 869,531.82 811,439.33 HSA 2000 EMSC PARTNERSHIP GRANT 139,806.58 133,383.25 HSA 2000 RYAN WHITE TITLE II HIV CARE 14,808,666.14 13,800,087.99 HSA 2000 AZ ON THE MOVE FOR HEALTHY AGING 144,737.62 150,512.79 HSA 2000 WIC INFRASTRUCTURE 872,975.00 872,975.00 HSA 2000 STATE OUTCOMES MEASUREMENT MGT SYSTEM 28,362.68 66,153.24 HSA 2000 SEXUAL VIOLENCE PREVENTION AND EDUCATION 663,203.06 658,886.29 HSA 2000 WIC COMMODITY SUPPORT FOOD PROGRAM 955,550.61 934,323.78 HSA 2000 PH BIOTERRORISM RESPONSE PREPAREDNESS II 11,264,386.26 12,935,200.50						
HSA 2000 CLINICAL LABORATORY IMPROVEMENT PROGRAM 209,324.52 201,687.62 HSA 2000 HCFA SURV AND CERT/TITLE 18 3,501,558.04 3,263,928.27 HSA 2000 HCFA SURVY AND CERT/TITLE 19 869,531.82 811,439.33 HSA 2000 EMSC PARTNERSHIP GRANT 139,806.58 133,383.25 HSA 2000 RYAN WHITE TITLE II HIV CARE 14,808,666.14 13,800,087.99 HSA 2000 AZ ON THE MOVE FOR HEALTHY AGING 144,737.62 150,512.79 HSA 2000 WIC INFRASTRUCTURE 872,975.00 872,975.00 HSA 2000 STATE OUTCOMES MEASUREMENT MGT SYSTEM 28,362.68 66,153.24 HSA 2000 SEXUAL VIOLENCE PREVENTION AND EDUCATION 663,203.06 658,886.29 HSA 2000 WIC COMMODITY SUPPORT FOOD PROGRAM 955,550.61 934,323.78 HSA 2000 PH BIOTERRORISM RESPONSE PREPAREDNESS II 11,264,386.26 12,935,200.50				1,351,329.93		
HSA 2000 HCFA SURV AND CERT/TITLE 18 3,501,558.04 3,263,928.27 HSA 2000 HCFA SURVEY AND CERT/TITLE 19 869,531.82 811,439.33 HSA 2000 EMSC PARTNERSHIP GRANT 139,806.58 133,383.25 HSA 2000 RYAN WHITE TITLE II HIV CARE 14,808,666.14 13,800,087.99 HSA 2000 AZ ON THE MOVE FOR HEALTHY AGING 144,737.62 150,512.79 HSA 2000 WIC INFRASTRUCTURE 872,975.00 872,975.00 HSA 2000 STATE OUTCOMES MEASUREMENT MGT SYSTEM 28,362.68 66,153.24 HSA 2000 SEXUAL VIOLENCE PREVENTION AND EDUCATION 663,203.06 658,886.29 HSA 2000 WIC COMMODITY SUPPORT FOOD PROGRAM 955,550.61 934,323.78 HSA 2000 PH BIOTERRORISM RESPONSE PREPAREDNESS II 11,264,386.26 12,935,200.50				-	· · · ·	
HSA 2000 HCFA SURVEY AND CERT/TITLE 19 869,531.82 811,439.33 HSA 2000 EMSC PARTNERSHIP GRANT 139,806.58 133,383.25 HSA 2000 RYAN WHITE TITLE II HIV CARE 14,808,666.14 13,800,087.99 HSA 2000 AZ ON THE MOVE FOR HEALTHY AGING 144,737.62 150,512.79 HSA 2000 WIC INFRASTRUCTURE 872,975.00 872,975.00 HSA 2000 STATE OUTCOMES MEASUREMENT MGT SYSTEM 28,362.68 66,153.24 HSA 2000 SEXUAL VIOLENCE PREVENTION AND EDUCATION 663,203.06 658,886.29 HSA 2000 WIC COMMODITY SUPPORT FOOD PROGRAM 955,550.61 934,323.78 HSA 2000 PH BIOTERRORISM RESPONSE PREPAREDNESS II 11,264,386.26 12,935,200.50	HSA	2000	CLINICAL LABORATORY IMPROVEMENT PROGRAM		,	
HSA 2000 EMSC PARTNERSHIP GRANT 139,806.58 133,383.25 HSA 2000 RYAN WHITE TITLE II HIV CARE 14,808,666.14 13,800,087.99 HSA 2000 AZ ON THE MOVE FOR HEALTHY AGING 144,737.62 150,512.79 HSA 2000 WIC INFRASTRUCTURE 872,975.00 872,975.00 HSA 2000 STATE OUTCOMES MEASUREMENT MGT SYSTEM 28,362.68 66,153.24 HSA 2000 SEXUAL VIOLENCE PREVENTION AND EDUCATION 663,203.06 658,886.29 HSA 2000 WIC COMMODITY SUPPORT FOOD PROGRAM 955,550.61 934,323.78 HSA 2000 PH BIOTERRORISM RESPONSE PREPAREDNESS II 11,264,386.26 12,935,200.50				, ,		
HSA 2000 RYAN WHITE TITLE II HIV CARE 14,808,666.14 13,800,087.99 HSA 2000 AZ ON THE MOVE FOR HEALTHY AGING 144,737.62 150,512.79 HSA 2000 WIC INFRASTRUCTURE 872,975.00 872,975.00 HSA 2000 STATE OUTCOMES MEASUREMENT MGT SYSTEM 28,362.68 66,153.24 HSA 2000 SEXUAL VIOLENCE PREVENTION AND EDUCATION 663,203.06 658,886.29 HSA 2000 WIC COMMODITY SUPPORT FOOD PROGRAM 955,550.61 934,323.78 HSA 2000 PH BIOTERRORISM RESPONSE PREPAREDNESS II 11,264,386.26 12,935,200.50				869,531.82	811,439.33	
HSA 2000 AZ ON THE MOVE FOR HEALTHY AGING 144,737.62 150,512.79 HSA 2000 WIC INFRASTRUCTURE 872,975.00 872,975.00 HSA 2000 STATE OUTCOMES MEASUREMENT MGT SYSTEM 28,362.68 66,153.24 HSA 2000 SEXUAL VIOLENCE PREVENTION AND EDUCATION 663,203.06 658,886.29 HSA 2000 WIC COMMODITY SUPPORT FOOD PROGRAM 955,550.61 934,323.78 HSA 2000 PH BIOTERRORISM RESPONSE PREPAREDNESS II 11,264,386.26 12,935,200.50	HSA	2000	EMSC PARTNERSHIP GRANT			
HSA 2000 WIC INFRASTRUCTURE 872,975.00 872,975.00 HSA 2000 STATE OUTCOMES MEASUREMENT MGT SYSTEM 28,362.68 66,153.24 HSA 2000 SEXUAL VIOLENCE PREVENTION AND EDUCATION 663,203.06 658,886.29 HSA 2000 WIC COMMODITY SUPPORT FOOD PROGRAM 955,550.61 934,323.78 HSA 2000 PH BIOTERRORISM RESPONSE PREPAREDNESS II 11,264,386.26 12,935,200.50				, ,	, ,	
HSA 2000 STATE OUTCOMES MEASUREMENT MGT SYSTEM 28,362.68 66,153.24 HSA 2000 SEXUAL VIOLENCE PREVENTION AND EDUCATION 663,203.06 658,886.29 HSA 2000 WIC COMMODITY SUPPORT FOOD PROGRAM 955,550.61 934,323.78 HSA 2000 PH BIOTERRORISM RESPONSE PREPAREDNESS II 11,264,386.26 12,935,200.50	HSA	2000	AZ ON THE MOVE FOR HEALTHY AGING	144,737.62	150,512.79	
HSA 2000 SEXUAL VIOLENCE PREVENTION AND EDUCATION 663,203.06 658,886.29 HSA 2000 WIC COMMODITY SUPPORT FOOD PROGRAM 955,550.61 934,323.78 HSA 2000 PH BIOTERRORISM RESPONSE PREPAREDNESS II 11,264,386.26 12,935,200.50				872,975.00	872,975.00	
HSA 2000 WIC COMMODITY SUPPORT FOOD PROGRAM 955,550.61 934,323.78 HSA 2000 PH BIOTERRORISM RESPONSE PREPAREDNESS II 11,264,386.26 12,935,200.50	HSA	2000	STATE OUTCOMES MEASUREMENT MGT SYSTEM	28,362.68	66,153.24	
HSA 2000 PH BIOTERRORISM RESPONSE PREPAREDNESS II 11,264,386.26 12,935,200.50	HSA	2000	SEXUAL VIOLENCE PREVENTION AND EDUCATION	663,203.06	658,886.29	
	HSA	2000	WIC COMMODITY SUPPORT FOOD PROGRAM	955,550.61	934,323.78	
HSA 2000 ORAL HEALTH WORKFORCE ACTIVITIES 381,240.35 369,125.17	HSA	2000	PH BIOTERRORISM RESPONSE PREPAREDNESS II	11,264,386.26	12,935,200.50	
	HSA	2000	ORAL HEALTH WORKFORCE ACTIVITIES	381,240.35	369,125.17	

	FUND BALANCE JULY, 1 2010	REVENUES AND TRANSFERS IN	EXPENDITURES AND TRANSFERS OUT	FUND BALANCE JUNE 30, 2011
HSA 2000 ADULT VIRAL HEPATITIES C PREV COORD	·	86,225.82	82,643.07	
HSA 2000 PATH FORMULA GRANT		1,097,584.01	1,124,929.40	
HSA 2000 AZ CHILDHOOD LEAD POISONING 2006-2012		108,007.43	96,351.19	
HSA 2000 STATE PARTNERSHIP MINORITY HEALTH INF	RA	80,558.21	77,710.61	
HSA 2000 SAPT BLOCK GRANT (PROGRAMMATIC)		36,794,948.78	36,179,039.72	
HSA 2000 ORAL HEALTH WORKFORCE ANALYSIS		(19.36)	(594.73)	
HSA 2000 AZ FOOD SAFETY & SECURITY MONITORING		264,335.28	249,949.09	
HSA 2000 CMHS BLOCK GRANT (PROGRAMMATIC)		9,265,246.05	9,279,993.10	
HSA 2000 HEALTH ELIMINATING HEALTH DISPARITIES		3,500.00	-	
HSA 2000 DEATH REPORTING/VITAL RECORDS		-	22,978.09	
HSA 2000 FAMILY VIOLENCE		1,903,945.49	1,946,682.44	
HSA 2000 PUBLIC HEALTH INJURY SURVEILLANCE PRE	VEN	125,702.72	119,201.65	
HSA 2000 PRIMARY CARE OFFICES		190,295.33	193,545.94	
HSA 2000 AZ STATE SYSTEMS DEVELOPMENT INITIATIV	/E	108,466.66	105,601.16	
HSA 2000 ADHS TUBERCULOSIS ELIMINATION LAB		1,558,085.85	1,502,358.27	
HSA 2000 TUBERCULOSIS ELIMINATION LAB		38.15	(4,330.62)	
HSA 2000 WOMEN, INFANTS & CHILDREN (WIC)		122,401,724.75	122,463,221.67	
HSA 2000 ELECTRONIC DEATH REPORTING/VITAL RECO	ORDS	52,903.08	80,172.63	
HSA 2000 ABSTINENCE EDUCATION GRANT PROGRAM		21,598.42	19,142.53	
HSA 2000 IMMUNIZATION AND VACCINES FOR CHILDRE	IN	5,641,396.08	5,313,852.10	
HSA 2000 NATIONAL CANCER PREVENTION & CONTROL	L PRG	2,803,967.23	2,799,384.20	
HSA 2000 AZ CHILD-ADOLESCENT STATE INFRASTRUC	TURE	274,793.39	260,389.89	
HSA 2000 STATE LOAN AND PAYMENT PGM		56,450.00	56,450.00	
HSA 2008 APPROPRIATED ACTIVITY		1,007,550.45	954,383.30	
HSA 2000 INTERFUND TRANSFERS		81,689.87	25,000.00	
TOTAL FEDERAL GRANTS ACCOUNT	\$ (3,346,956.18)	\$ 259,850,982.32	\$ 257,374,478.15	\$ (870,452.01)
WIC REBATE ACCOUNT				
HSA 2100 WOMEN, INFANTS & CHILDREN (WIC)		\$ 38,975,620.33	\$ 36,049,917.59	
TOTAL WIC REBATE ACCOUNT	\$ 182,276.61	\$ 38,975,620.33	\$ 36,049,917.59	\$ 3,107,979.35
TOTAL FUND	\$ (3,164,679.57)	\$ 298,826,602.65	\$ 293,424,395.74	\$ 2,237,527.34
STATEWIDE DONATIONS				
HSA 2025 EMPLOYEE RECOGNITION COMMITTEE		\$ 2,674.86	\$ 2,426.46	
	\$ 3,024.79	\$ 2,674.86 \$ 2,674.86	\$ 2,426.46 \$ 2,426.46	\$ 3,273.19
HSA 2025 EMPLOYEE RECOGNITION COMMITTEE TOTAL FUND	\$ 3,024.79			\$ 3,273.19
HSA 2025 EMPLOYEE RECOGNITION COMMITTEE TOTAL FUND DEPARTMENT OF HEALTH SERVICES AGREEMENT	\$ 3,024.79	\$ 2,674.86	\$ 2,426.46	\$ 3,273.19
HSA 2025 EMPLOYEE RECOGNITION COMMITTEE TOTAL FUND DEPARTMENT OF HEALTH SERVICES AGREEMENT HSA 2144 INTEREST EARNINGS	\$ 3,024.79	\$ 2,674.86 \$ (196.00)		\$ 3,273.19
HSA 2025 EMPLOYEE RECOGNITION COMMITTEE TOTAL FUND DEPARTMENT OF HEALTH SERVICES AGREEMENT HSA 2144 INTEREST EARNINGS HSA 2144 INTEREST EARNINGS	\$ 3,024.79	\$ 2,674.86 \$ (196.00) 196.00	\$ <u>2,426.46</u> \$- -	\$ 3,273.19
HSA 2025 EMPLOYEE RECOGNITION COMMITTEE TOTAL FUND DEPARTMENT OF HEALTH SERVICES AGREEMENT HSA 2144 INTEREST EARNINGS	<u>\$ 3,024.79</u> \$ -	\$ 2,674.86 \$ (196.00)	\$ 2,426.46	<u>\$ 3,273.19</u> \$ -
HSA 2025 EMPLOYEE RECOGNITION COMMITTEE TOTAL FUND DEPARTMENT OF HEALTH SERVICES AGREEMENT HSA 2144 INTEREST EARNINGS HSA 2144 INTEREST EARNINGS TOTAL FUND	\$ <u>3,024.79</u> \$-	\$ 2,674.86 \$ (196.00) 196.00	\$ <u>2,426.46</u> \$- -	<u>\$ 3,273.19</u> \$ -
HSA 2025 EMPLOYEE RECOGNITION COMMITTEE TOTAL FUND DEPARTMENT OF HEALTH SERVICES AGREEMENT HSA 2144 INTEREST EARNINGS HSA 2144 INTEREST EARNINGS TOTAL FUND SERIOUS MENTAL ILLNESS SERVICES FUND	<u>\$ 3,024.79</u> \$ -	\$ 2,674.86 \$ (196.00) 196.00 \$ -	\$ <u>2,426.46</u> \$- -	<u>\$ 3,273.19</u> \$ -
HSA 2025 EMPLOYEE RECOGNITION COMMITTEE TOTAL FUND DEPARTMENT OF HEALTH SERVICES AGREEMENT HSA 2144 INTEREST EARNINGS HSA 2144 INTEREST EARNINGS TOTAL FUND SERIOUS MENTAL ILLNESS SERVICES FUND HSA 2464 SMI-TOBACCO LITIGATION	\$ -	\$ 2,674.86 \$ (196.00) 196.00 \$ - \$ 20.17	\$ <u>2,426.46</u> \$- <u>-</u> \$- \$-	<u>\$ -</u>
HSA 2025 EMPLOYEE RECOGNITION COMMITTEE TOTAL FUND DEPARTMENT OF HEALTH SERVICES AGREEMENT HSA 2144 INTEREST EARNINGS HSA 2144 INTEREST EARNINGS TOTAL FUND SERIOUS MENTAL ILLNESS SERVICES FUND	\$ <u>3,024.79</u> \$- \$2,807.94	\$ 2,674.86 \$ (196.00) 196.00 \$ -	\$ <u>2,426.46</u> \$- -	\$ 3,273.19 \$ - \$ 2,828.11
HSA 2025 EMPLOYEE RECOGNITION COMMITTEE TOTAL FUND DEPARTMENT OF HEALTH SERVICES AGREEMENT HSA 2144 INTEREST EARNINGS HSA 2144 INTEREST EARNINGS TOTAL FUND SERIOUS MENTAL ILLNESS SERVICES FUND HSA 2464 SMI-TOBACCO LITIGATION TOTAL FUND	\$ -	\$ 2,674.86 \$ (196.00) 196.00 \$ - \$ 20.17	\$ <u>2,426.46</u> \$- <u>-</u> \$- \$-	<u>\$ -</u>
HSA 2025 EMPLOYEE RECOGNITION COMMITTEE TOTAL FUND DEPARTMENT OF HEALTH SERVICES AGREEMENT HSA 2144 INTEREST EARNINGS HSA 2144 INTEREST EARNINGS TOTAL FUND SERIOUS MENTAL ILLNESS SERVICES FUND HSA 2464 SMI-TOBACCO LITIGATION	\$ -	\$ 2,674.86 \$ (196.00) 196.00 \$ - \$ 20.17	\$ <u>2,426.46</u> \$- <u>-</u> \$- \$-	<u>\$ -</u>
HSA 2025 EMPLOYEE RECOGNITION COMMITTEE TOTAL FUND DEPARTMENT OF HEALTH SERVICES AGREEMENT HSA 2144 INTEREST EARNINGS HSA 2144 INTEREST EARNINGS TOTAL FUND SERIOUS MENTAL ILLNESS SERVICES FUND HSA 2464 SMI-TOBACCO LITIGATION TOTAL FUND INTERGOVERNMENTAL AND	\$ -	\$ 2,674.86 \$ (196.00) 196.00 \$ - \$ 20.17	\$ 2,426.46 \$ - - \$ - \$ - \$ - \$ -	<u>\$ -</u>
HSA 2025 EMPLOYEE RECOGNITION COMMITTEE TOTAL FUND DEPARTMENT OF HEALTH SERVICES AGREEMENT HSA 2144 INTEREST EARNINGS TOTAL FUND SERIOUS MENTAL ILLNESS SERVICES FUND HSA 2464 SMI-TOBACCO LITIGATION TOTAL FUND INTERGOVERNMENTAL AND INTERGOVERNMENTAL AND INTERAGENCY SERVICE AGREEMENT FUND	\$ -	\$ 2,674.86 \$ (196.00) <u>196.00</u> \$ - <u>\$ 20.17</u> <u>\$ 20.17</u>	\$ 2,426.46 \$ - - \$ - \$ - \$ - \$ -	<u>\$ -</u>
HSA 2025 EMPLOYEE RECOGNITION COMMITTEE TOTAL FUND DEPARTMENT OF HEALTH SERVICES AGREEMENT HSA 2144 INTEREST EARNINGS TOTAL FUND SERIOUS MENTAL ILLNESS SERVICES FUND HSA 2464 SMI-TOBACCO LITIGATION TOTAL FUND INTERGOVERNMENTAL AND INTERGOVERNMENTAL AND INTERGOVERNMENTAL AND HSA 2500 LIQUOR SERVICE FEES/SPECIAL EVENT	\$ -	\$ 2,674.86 \$ (196.00) <u>196.00</u> \$ - <u>\$ 20.17</u> <u>\$ 20.17</u>	\$ 2,426.46 \$ - \$ - \$ - \$ - \$ - \$ - \$ - \$ -	<u>\$ -</u>
HSA 2025 EMPLOYEE RECOGNITION COMMITTEE TOTAL FUND DEPARTMENT OF HEALTH SERVICES AGREEMENT HSA 2144 INTEREST EARNINGS TOTAL FUND SERIOUS MENTAL ILLNESS SERVICES FUND HSA 2464 SMI-TOBACCO LITIGATION TOTAL FUND INTERGOVERNMENTAL AND INTERGOVERNMENTAL AND INTERAGENCY SERVICE AGREEMENT FUND HSA 2500 LIQUOR SERVICE FEES/SPECIAL EVENT HSA 2500 AGENCY RESIDUAL ACCOUNTS	\$ -	\$ 2,674.86 \$ (196.00) <u>196.00</u> \$ - <u>\$ 20.17</u> <u>\$ 20.17</u>	\$ 2,426.46 \$ - - \$ - \$ - \$ - \$ - \$ - \$ -	<u>\$ -</u>
HSA 2025 EMPLOYEE RECOGNITION COMMITTEE TOTAL FUND DEPARTMENT OF HEALTH SERVICES AGREEMENT HSA 2144 INTEREST EARNINGS TOTAL FUND SERIOUS MENTAL ILLNESS SERVICES FUND HSA 2464 SMI-TOBACCO LITIGATION TOTAL FUND INTERGOVERNMENTAL AND INTERGOVERNMENTAL AND INTERAGENCY SERVICE AGREEMENT FUND HSA 2500 LIQUOR SERVICE FEES/SPECIAL EVENT HSA 2500 AGENCY RESIDUAL ACCOUNTS HSA 2500 CASH TRANSFER TO GENERAL FUND	\$ -	\$ 2,674.86 \$ (196.00) <u>196.00</u> \$ - <u>\$ 20.17</u> <u>\$ 20.17</u> \$ 20.17 \$ - -	\$ 2,426.46 \$ - - \$ - \$ - \$ - \$ - \$ - \$ -	<u>\$ -</u>
HSA 2025 EMPLOYEE RECOGNITION COMMITTEE TOTAL FUND DEPARTMENT OF HEALTH SERVICES AGREEMENT HSA 2144 INTEREST EARNINGS HSA 2144 INTEREST EARNINGS TOTAL FUND SERIOUS MENTAL ILLNESS SERVICES FUND HSA 2464 SMI-TOBACCO LITIGATION TOTAL FUND INTERGOVERNMENTAL AND INTERGOVERNMENTAL AND INTERAGENCY SERVICE AGREEMENT FUND HSA 2500 LIQUOR SERVICE FEES/SPECIAL EVENT HSA 2500 AGENCY RESIDUAL ACCOUNTS HSA 2500 CASH TRANSFER TO GENERAL FUND HSA 2500 AZBIOMEDICAL RESEARCH COMMISSION	\$ -	\$ 2,674.86 \$ (196.00) 196.00 \$ - \$ 20.17 \$ 20.17 \$ 20.17 \$ 20.17 \$ 20.17 \$ 20.17	\$ 2,426.46 \$ - \$ - \$ - \$ - \$ - \$ - \$ - \$ -	<u>\$ -</u>
HSA 2025 EMPLOYEE RECOGNITION COMMITTEE TOTAL FUND DEPARTMENT OF HEALTH SERVICES AGREEMENT HSA 2144 INTEREST EARNINGS HSA 2144 INTEREST EARNINGS TOTAL FUND SERIOUS MENTAL ILLNESS SERVICES FUND HSA 2464 SMI-TOBACCO LITIGATION TOTAL FUND INTERGOVERNMENTAL AND INTERGOVERNMENTAL AND INTERAGENCY SERVICE AGREEMENT FUND HSA 2500 LIQUOR SERVICE FEES/SPECIAL EVENT HSA 2500 AGENCY RESIDUAL ACCOUNTS HSA 2500 CASH TRANSFER TO GENERAL FUND HSA 2500 AZBIOMEDICAL RESEARCH COMMISSION HSA 2500 FIRST THINGS FIRST LOAN REPAYMENT	\$ -	\$ 2,674.86 \$ (196.00) 196.00 \$ - \$ 20.17 \$	\$ 2,426.46 \$ - \$ - \$ - \$ - \$ - \$ - \$ - \$ -	<u>\$ -</u>
HSA 2025 EMPLOYEE RECOGNITION COMMITTEE TOTAL FUND DEPARTMENT OF HEALTH SERVICES AGREEMENT HSA 2144 INTEREST EARNINGS HSA 2144 INTEREST EARNINGS TOTAL FUND SERIOUS MENTAL ILLNESS SERVICES FUND HSA 2464 SMI-TOBACCO LITIGATION TOTAL FUND INTERGOVERNMENTAL AND INTERGOVERNMENTAL AND HSA 2500 LIQUOR SERVICE FEES/SPECIAL EVENT HSA 2500 AGENCY RESIDUAL ACCOUNTS HSA 2500 CASH TRANSFER TO GENERAL FUND HSA 2500 AGENCY RESIDUAL ACCOUNTS HSA 2500 AGENCY RESIDUAL ACCOUNTS HSA 2500 AGENCY RESIDUAL ACCOUNTS HSA 2500 AGENCY RESIDUAL ACCOUNTS HSA 2500 FIRST THINGS FIRST LOAN REPAYMENT HSA 2500 AHCCCS LINKAGE PROGRAM	\$ -	\$ 2,674.86 \$ (196.00) <u>196.00</u> \$ - <u>\$ 20.17</u> \$ 20.17 \$ 20.10 \$ 20.17 \$ 20.17 \$ 20.17 \$ 20.10 \$ 20.17 \$ 20.10 \$ 20.17 \$ 20.17 \$ 20.17 \$ 20.10 \$ 20.17 \$ 20.10 \$ 20.10	\$ 2,426.46 \$ - \$ - \$ - \$ - \$ - \$ - \$ - \$ -	<u>\$ -</u>
HSA 2025 EMPLOYEE RECOGNITION COMMITTEE TOTAL FUND DEPARTMENT OF HEALTH SERVICES AGREEMENT HSA 2144 INTEREST EARNINGS HSA 2144 INTEREST EARNINGS TOTAL FUND SERIOUS MENTAL ILLNESS SERVICES FUND HSA 2464 SMI-TOBACCO LITIGATION TOTAL FUND INTERGOVERNMENTAL AND INTERGOVERNMENTAL AND INTERAGENCY SERVICE AGREEMENT FUND HSA 2500 LIQUOR SERVICE FEES/SPECIAL EVENT HSA 2500 AGENCY RESIDUAL ACCOUNTS HSA 2500 CASH TRANSFER TO GENERAL FUND HSA 2500 AGENCY RESIDUAL ACCOUNTS HSA 2500 ACCCS LINKAGE PROGRAM HSA 2500 DEQ/LAB	\$ -	\$ 2,674.86 \$ (196.00) 196.00 \$ - \$ 20.17 \$ 20.10 \$ 20.10 \$ 20.10 \$ 20.10 \$ 20.10 \$ 20.10 \$ 20.10 \$ 20.10 \$ 20.93 \$ 15,000.00 \$ 285,000.00	\$ 2,426.46 \$ - \$ - \$ - \$ - \$ - \$ - \$ - \$ -	<u>\$ -</u>
HSA 2025 EMPLOYEE RECOGNITION COMMITTEE TOTAL FUND DEPARTMENT OF HEALTH SERVICES AGREEMENT HSA 2144 INTEREST EARNINGS HSA 2144 INTEREST EARNINGS TOTAL FUND SERIOUS MENTAL ILLNESS SERVICES FUND HSA 2464 SMI-TOBACCO LITIGATION TOTAL FUND INTERGOVERNMENTAL AND INTERAGENCY SERVICE AGREEMENT FUND HSA 2500 LIQUOR SERVICE FEES/SPECIAL EVENT HSA 2500 CASH TRANSFER TO GENERAL FUND HSA 2500 AGENCY RESIDUAL ACCOUNTS HSA 2500 AZBIOMEDICAL RESEARCH COMMISSION HSA 2500 FIRST THINGS FIRST LOAN REPAYMENT HSA 2500 AHCCCS LINKAGE PROGRAM HSA 2500 ASH RENTAL INCOME	\$ -	\$ 2,674.86 \$ (196.00) 196.00 \$ - \$ 20.17 \$ 20.93 \$ 15,000.00 \$ 257,247.96	\$ 2,426.46 \$ - \$ - \$ - \$ - \$ - \$ - \$ - \$ -	<u>\$ -</u>
HSA 2025 EMPLOYEE RECOGNITION COMMITTEE TOTAL FUND DEPARTMENT OF HEALTH SERVICES AGREEMENT HSA 2144 INTEREST EARNINGS HSA 2144 INTEREST EARNINGS TOTAL FUND SERIOUS MENTAL ILLNESS SERVICES FUND HSA 2464 SMI-TOBACCO LITIGATION TOTAL FUND INTERGOVERNMENTAL AND INTERAGENCY SERVICE AGREEMENT FUND HSA 2500 LIQUOR SERVICE FEES/SPECIAL EVENT HSA 2500 CASH TRANSFER TO GENERAL FUND HSA 2500 CASH TRANSFER TO GENERAL FUND HSA 2500 AGENCY RESIDUAL ACCOUNTS HSA 2500 ACSI THINGS FIRST LOAN REPAYMENT HSA 2500 AHCCCS LINKAGE PROGRAM HSA 2500 ASH RENTAL INCOME HSA 2500 ASH RENTAL INCOME HSA 2500 CRS/AHCCCS MED MATCH	\$ - \$ 2,807.94	\$ 2,674.86 \$ (196.00) 196.00 \$ - \$ 20.17 \$ 20.93) \$ 15,000.00 \$ 257,247.96 \$ 61,730,479.42	\$ 2,426.46 \$ - \$ - \$ - \$ - \$ - \$ - \$ - \$ -	<u>\$ -</u>
 HSA 2025 EMPLOYEE RECOGNITION COMMITTEE TOTAL FUND DEPARTMENT OF HEALTH SERVICES AGREEMENT HSA 2144 INTEREST EARNINGS HSA 2144 INTEREST EARNINGS TOTAL FUND SERIOUS MENTAL ILLNESS SERVICES FUND HSA 2464 SMI-TOBACCO LITIGATION TOTAL FUND INTERGOVERNMENTAL AND INTERAGENCY SERVICE AGREEMENT FUND HSA 2500 LIQUOR SERVICE FEES/SPECIAL EVENT HSA 2500 CASH TRANSFER TO GENERAL FUND HSA 2500 AGENCY RESIDUAL ACCOUNTS HSA 2500 FIRST THINGS FIRST LOAN REPAYMENT HSA 2500 ACCCS LINKAGE PROGRAM HSA 2500 ASH RENTAL INCOME HSA 2500 CRS/AHCCCS MED MATCH HSA 2500 AHCCCS/CRS ADMIN MATCH 	\$ - \$ 2,807.94	\$ 2,674.86 \$ (196.00) 196.00 \$ - \$ 20.17 \$	\$ 2,426.46 \$	<u>\$ -</u>
 HSA 2025 EMPLOYEE RECOGNITION COMMITTEE TOTAL FUND DEPARTMENT OF HEALTH SERVICES AGREEMENT HSA 2144 INTEREST EARNINGS HSA 2144 INTEREST EARNINGS TOTAL FUND SERIOUS MENTAL ILLNESS SERVICES FUND HSA 2464 SMI-TOBACCO LITIGATION TOTAL FUND INTERGOVERNMENTAL AND INTERAGENCY SERVICE AGREEMENT FUND HSA 2500 LIQUOR SERVICE FEES/SPECIAL EVENT HSA 2500 CASH TRANSFER TO GENERAL FUND HSA 2500 AGENCY RESIDUAL ACCOUNTS HSA 2500 AGENCY RESIDUAL ACCOUNTS HSA 2500 FIRST THINGS FIRST LOAN REPAYMENT HSA 2500 DEQ/LAB HSA 2500 CRS/AHCCCS MED MATCH HSA 2500 AHCCCS/TITLE XIX/CRS ADMIN 50%ST 50%FE 	\$ - \$ 2,807.94	\$ 2,674.86 \$ (196.00) 196.00 \$ - \$ 20.17 \$	\$ 2,426.46 \$	<u>\$ -</u>
 HSA 2025 EMPLOYEE RECOGNITION COMMITTEE TOTAL FUND DEPARTMENT OF HEALTH SERVICES AGREEMENT HSA 2144 INTEREST EARNINGS HSA 2144 INTEREST EARNINGS TOTAL FUND SERIOUS MENTAL ILLNESS SERVICES FUND HSA 2464 SMI-TOBACCO LITIGATION TOTAL FUND INTERGOVERNMENTAL AND INTERAGENCY SERVICE AGREEMENT FUND HSA 2500 LIQUOR SERVICE FEES/SPECIAL EVENT HSA 2500 AGENCY RESIDUAL ACCOUNTS HSA 2500 ACCCS LINKAGE PROGRAM HSA 2500 DEQ/LAB HSA 2500 ASH RENTAL INCOME HSA 2500 ACCCS/CRS ADMIN MATCH HSA 2500 AHCCCS/TITLE XIX/CRS ADMIN 50%ST 50%FE HSA 2500 DOC/DHS SERVICE AGREEMENT 	\$ - \$ 2,807.94	\$ 2,674.86 \$ (196.00) 196.00 \$ - \$ 20.17 \$	\$ 2,426.46 \$	<u>\$ -</u>
 HSA 2025 EMPLOYEE RECOGNITION COMMITTEE TOTAL FUND DEPARTMENT OF HEALTH SERVICES AGREEMENT HSA 2144 INTEREST EARNINGS HSA 2144 INTEREST EARNINGS TOTAL FUND SERIOUS MENTAL ILLNESS SERVICES FUND HSA 2464 SMI-TOBACCO LITIGATION TOTAL FUND INTERGOVERNMENTAL AND INTERAGENCY SERVICE AGREEMENT FUND HSA 2500 LIQUOR SERVICE FEES/SPECIAL EVENT HSA 2500 AGENCY RESIDUAL ACCOUNTS HSA 2500 AGENCY RESIDUAL ACCOUNTS HSA 2500 AGENCY RESIDUAL ACCOUNTS HSA 2500 ACSH TRANSFER TO GENERAL FUND HSA 2500 ACSH TRANSFER TO GENERAL FUND HSA 2500 ACSH TRANSFER TO AD REPAYMENT HSA 2500 ACCCS LINKAGE PROGRAM HSA 2500 ASH RENTAL INCOME HSA 2500 ACCCS/CRS ADMIN MATCH HSA 2500 AHCCCS/TITLE XIX/CRS ADMIN 50%ST 50%FE HSA 2500 AHCCCS/PASARR 	\$ - \$ 2,807.94	\$ 2,674.86 \$ (196.00) 196.00 \$ - \$ 20.17 \$	\$ 2,426.46 \$	<u>\$ -</u>

	FUND BALANCE JULY, 1 2010	REVENUES AND TRANSFERS IN	EXPENDITURES AND TRANSFERS OUT	FUND BALANCE JUNE 30, 2011
HSA 2500 DES/DAAS REFUGEE HEALTH COORDINATOR	· · · ·	117,403.28	104,451.86	· · · · · · · · · · · · · · · · · · ·
HSA 2500 AHCCCS/CRS TITLE 19 PREMIUM TAX		1,327,900.57	1,311,832.58	
HSA 2500 AHCCCS/HCCRS/TITLE XIX/ST M		757,429.37	658,148.74	
HSA 2500 AHCCCS IGA/EXCESS FED AUTH		985,378.93	657,206.13	
HSA 2500 PIMA CNTY BRD SUPERVISORS		3,064,936.00	3,064,936.00	
HSA 2500 DES CHILD SUPPORT/VITAL RECORDS 1		-	(484.61)	
HSA 2500 MARICOPA CNTY MENTAL HLTH		4,856,576.00	4,856,576.00	
HSA 2500 AHCCCS/TITLE XIX ADMIN/CHILD SED SVCS		385,980,817.53	384,268,997.07	
HSA 2500 AHCCCS/TITLE XIX/CAP/SMI/SVCS		536,339,036.17	527,309,446.60	
HSA 2500 AHCCCS/TITLE XIX/MH SA SVCS HSA 2500 AHCCS/CONTRACT COMPLIANCE TITLE XIX/AE	NM	293,417,427.39 3,765,605.11	291,181,247.03 4.016.974.97	
HSA 2500 ARICOS/CONTRACT COMPLIANCE THE XX/AL	זאנ	39,483,497.00	39,483,497.00	
HSA 2500 MARICOPA COUNTY RYAN WHITE ADAP PROG	RAM	512,608.00	768,826.00	
HSA 2500 AHCCCS MEDICAID SUPPLEMENT (SF+FF)			1,467.87	
HSA 2500 NGIT FETAL ALCOHOL SPEC DISRDR (SAMHSA	A)	138,177.79	138,339.92	
HSA 2500 LOCAL ALCOHOLISM RECEPTION CTR		200,000.00	200,000.00	
HSA 2500 DES/DDD AZ LONG TERM CARE SYSTEM		27,364,567.28	28,116,966.36	
HSA 2500 DOE/ASH SCHOOL		86,389.65	125,178.10	
HSA 2500 DOE COORDINATED SCHOOL HEALTH PROGR	AM	58,483.30	66,687.87	
HSA 2500 STATE HOSPITAL PREPAREDNESS		125,000.00	81,632.96	
HSA 2500 TITLE XXI - KIDS CARE - BHS		6,753,126.98	8,489,768.66	
HSA 2500 TITLE XXI/KIDS CARE/IMMUNIZATION		771,699.11	370,379.69	
HSA 2500 SMI VOCATIONAL REHAB ESTABLISHMENT		11,483.83	5,722.47	
HSA 2500 AHCCS/TITLE XIX/ADMIN		7,428,733.18	18,478,827.05	
HSA 2500 IMMUNIZATION REGISTRY HSA 2500 TITLE XXI-KIDS CARE-CRS		46,181.41 2,035,196.33	157,105.11 1,989,856.04	
HSA 2500 HEALTHY CHILD CARE ARIZONA CAMPAIGN		2,035,190.55	(13,205.16)	
HSA 2500 AHCCCS/T19 PROP 204/CRS		2,139,989.94	2,066,247.04	
HSA 2500 ED OF CHILDREN W/DISB IDEA		2,396.70	2,396.70	
HSA 2500 AHCCCS T21 MEDICAID SPECIAL EXEMPTION		25,761,362.11	25,748,032.46	
HSA 2500 TITLE XXI - PREMIUM TAX -CRS		41,534.62	41,534.62	
HSA 2500 AHCCCS/T19 PROP 204 PREMIUM TAX		43,673.30	43,673.27	
HSA 2500 STATE LOTTERY GAMES ALLOCATION ARS 5-5	522	6,640,636.00	5,241,505.78	
HSA 2500 SVC COORDINATION SPINAL & HEAD INJURIES	6	-	127.76	
HSA 2500 MENTAL HLTH SVCS FOR VOC REHAB ELIGIBL	E	20,913.91	1,319.65	
HSA 2500 TITLE XIX ADMIN ADDITIONAL		34,016,911.83	60,498,108.92	
HSA 2500 GOVS OFFICE CHILDREN YOUTH N FAMILIES		15,629.19	25,410.00	
HSA 2500 LEARNING MANAGEMENT SYSTEM		5,190.50	33,406.63	
HSA 2500 DEVELOPMENT OF HOUSING FOR SMI HSA 2500 AHCCCS/TITLE XIX/BHS ADMIN 50%ST 50%FEE	`	2,000,000.00	1,139,147.90	
HSA 2500 ARCCCS/TITLE XIX/BHS ADMIN 50%ST 50%FEL)	271,321.04 13,227,252.20	151,752.10 12,363,455.04	
TOTAL FUND	\$ 65.377.617.54	\$ 1,463,803,221.37	\$ 1,491,927,414.62	\$ 37,253,424.29
	• •••,••••,•••••	\$ 1,100,000,221101	• .,	+ 01,200,121.20
CREDIT CARD CLEARING FUND				
HSA 2600 PAYMENT CARD CLEARING		\$ 2,182.03	\$-	
TOTAL FUND	\$ 3,212.45	\$ 2,182.03	\$-	\$ 5,394.48
FEDERAL ECONOMIC RECOVERY FUND				
HSA 2999 EPI LAB CAPACITY ARRA - HAI		\$ 44,521.34	\$ 42,241.79	
HSA 2999 EPI LAB CAPACITY ARRA 317 - MCV		24,221.64	22,813.08	
HSA 2999 ARRA - STATE PRIMARY CARE OFFICES		86,337.80	81,581.91	
HSA 2999 ARRA 317 IMMUN N VACC FOR CHILDREN		170,945.70	336,409.30	
HSA 2999 ARRA 317 IMMUN N VACC FOR CHILDREN IIS HSA 2999 317 IMMUN N VACC FOR CHILDREN GRANTS		92,763.14 413,152.29	91,755.43 408,029.14	
HSA 2999 ARRA WIC MIS TECH GRANT		1,444,633.07	1,442,611.00	
HSA 2999 ARRA ASC HAI		247,353.21	258,854.11	
HSA 2999 ARRA AZ HEALTHY COMMUNITY		917,248.42	906,328.19	
HSA 2999 ARRA AZ LIVING WELL EXPANSION GRANT		287,616.82	306,207.88	
HSA 2999 ARRA IT ELC		116,755.16	114,534.45	
HSA 2999 ARRA AZ HEALTHY COMMUNITIES		88,969.69	88,969.69	
HSA 2999 ARRA AZ EHR AND IMM		411,436.37	406,494.50	
HSA 2999 ISA/IGA ARRA	• • • • • • • • • • • • • • • • • • • •	-	341,374.10	• (00 (=0 0.0)
TOTAL FUND	\$ 402,771.28	\$ 4,345,954.65	\$ 4,848,204.57	\$ (99,478.64)

		ND BALANCE ULY, 1 2010		VENUES AND		NDITURES AND	-	ND BALANCE INE 30, 2011
ORAL HEALTH FUND HSA 3038 DENTAL HEALTH SERVICES TOTAL FUND	\$	674,208.73	\$ \$	190,227.32 190,227.32	\$ \$	226,011.65 226,011.65	\$	638,424.40
VITAL RECORDS ELECTRONIC SYSTEMS FUND HSA 3039 VITAL RECORDS ELECTRONIC SYSTEMS HSA 3039 APPROPRIATED ACTIVITY TOTAL FUND	\$	14,912.64	\$ \$	402,877.87	\$ \$	175,023.48 175,023.48	\$	242,767.03
HEARING AND SPEECH PROFESSIONALS FUND HSA 3041 DEPOSITS FOR ADHS HSA 3041 APPROPRIATED ACTIVITY TOTAL FUND	\$	255,390.15	\$	446,421.62 - 446,421.62	\$ \$	- 342,265.86 342,265.86	\$	359,545.91
ARIZONA STATE HOSPITAL FUND HSA 3120 TITLE XIX SPECIAL REVENUE FUND HSA 3120 COMPETENCY RESTORATION TREATMENT HSA 3120 APPROPRIATED ACTIVITY TOTAL FUND	\$	4,789,058.72	\$	2,739,983.70 4,210,955.50 306,791.05 7,257,730.25	\$	8,088,291.04 8,088,291.04	\$	3,958,497.93
DHS INTERNAL SERVICES HSA 4202 SPECIAL PURCHASING TOTAL FUND	\$	102,641.63	\$ \$		\$ \$	(20,687.23) (20,687.23)	\$	123,328.86
INDIRECT COST FUND HSA 9001 DEPOSITS FOR ADHS HSA 9001 CASH TRANSFER TO GENERAL FUND HSA 9001 INTERFUND TRANSFERS			\$	9,313,655.05 - 25,000.00	\$	- 1,289,900.00 -		
HSA 9001 APPROPRIATED ACTIVITY TOTAL FUND	\$	2,635,385.45	\$	194,283.72 9,532,938.77	\$	7,992,578.34 9,282,478.34	\$	2,885,845.88
ARIZONA COMMISSION OF INDIAN AFFAIRS								
ARIZONA COMMISSION OF INDIAN AFFAIRS STATEWIDE DONATIONS FUND IAA 2025 OTHER DONATIONS TOTAL FUND	\$	285.22	\$	4,325.00 4,325.00	\$	4,343.16 4,343.16	\$	267.06
STATEWIDE DONATIONS FUND IAA 2025 OTHER DONATIONS		285.22 2,228.11				,	\$	267.06 2,228.11
STATEWIDE DONATIONS FUND IAA 2025 OTHER DONATIONS TOTAL FUND			\$		\$,		
STATEWIDE DONATIONS FUND IAA 2025 OTHER DONATIONS TOTAL FUND IAA 4013 INDIAN AFFAIRS COMM PUBLICATIONS F ARIZONA INDIAN TOWN HALL FUND IAA 4014 AZ INDIAN TOWN HALL	U_\$	2,228.11	\$	4,325.00	\$	4,343.16	\$	2,228.11
STATEWIDE DONATIONS FUND IAA 2025 OTHER DONATIONS TOTAL FUND IAA 4013 INDIAN AFFAIRS COMM PUBLICATIONS F ARIZONA INDIAN TOWN HALL FUND IAA 4014 AZ INDIAN TOWN HALL TOTAL FUND	U_\$	2,228.11	\$	4,325.00	\$	4,343.16	\$	2,228.11
STATEWIDE DONATIONS FUND IAA 2025 OTHER DONATIONS TOTAL FUND IAA 4013 INDIAN AFFAIRS COMM PUBLICATIONS F ARIZONA INDIAN TOWN HALL FUND IAA 4014 AZ INDIAN TOWN HALL TOTAL FUND ARIZONA PIONEERS' HOME EMPLOYEE RECOGNITION FUND PIA 2449 EMPLOYEE RECOGNITION PROGRAM	U \$ \$	2,228.11 122.40	\$ \$ \$	4,325.00 - 10,150.00 10,150.00 5,819.49	\$ \$ \$	4,343.16 - 10,150.00 10,150.00 5,717.17	\$	2,228.11
STATEWIDE DONATIONS FUND IAA 2025 OTHER DONATIONS TOTAL FUND IAA 4013 INDIAN AFFAIRS COMM PUBLICATIONS F ARIZONA INDIAN TOWN HALL FUND IAA 4014 AZ INDIAN TOWN HALL FUND IAA 4014 AZ INDIAN TOWN HALL TOTAL FUND ARIZONA PIONEERS' HOME EMPLOYEE RECOGNITION FUND PIA 2449 EMPLOYEE RECOGNITION PROGRAM TOTAL FUND	U \$ \$	2,228.11 122.40	\$ \$ \$	4,325.00 - 10,150.00 10,150.00 5,819.49	\$ \$ \$	4,343.16 - 10,150.00 10,150.00 5,717.17	\$	2,228.11
STATEWIDE DONATIONS FUND IAA 2025 OTHER DONATIONS TOTAL FUND IAA 4013 INDIAN AFFAIRS COMM PUBLICATIONS F ARIZONA INDIAN AFFAIRS COMM PUBLICATIONS F ARIZONA INDIAN TOWN HALL FUND IAA 4014 AZ INDIAN TOWN HALL FUND IAA 4014 AZ INDIAN TOWN HALL FUND ARIZONA PIONEERS' HOME EMPLOYEE RECOGNITION FUND PIA 2449 EMPLOYEE RECOGNITION PROGRAM TOTAL FUND DEPARTMENT OF VETERANS SERVICES MILITARY INSTALLATION FUND VSA 1010 MILITARY INSTALLATION VSA 1010 MILITARY INSTALLATION	U \$ \$	2,228.11 122.40 8,446.86	\$ \$ \$ \$ \$ \$	4,325.00 - 10,150.00 10,150.00 5,819.49 5,819.49 - -	\$ \$ \$ \$ \$ \$ \$ \$	4,343.16 - - 10,150.00 10,150.00 5,717.17 5,717.17 979,648.99 2,363,339.32	\$	2,228.11
STATEWIDE DONATIONS FUND IAA 2025 OTHER DONATIONS TOTAL FUND IAA 4013 INDIAN AFFAIRS COMM PUBLICATIONS F ARIZONA INDIAN AFFAIRS COMM PUBLICATIONS F ARIZONA INDIAN TOWN HALL FUND IAA 4014 AZ INDIAN TOWN HALL FUND IAA 4014 AZ INDIAN TOWN HALL FUND ARIZONA PIONEERS' HOME EMPLOYEE RECOGNITION FUND PIA 2449 EMPLOYEE RECOGNITION PROGRAM TOTAL FUND DEPARTMENT OF VETERANS SERVICES MILITARY INSTALLATION FUND VSA 1010 MILITARY INSTALLATION VSA 2000 FEDERAL GRANT FUND VSA 2000 FEDERAL GRANTS	\$ \$	2,228.11 122.40 8,446.86 3,342,988.31	\$ \$ \$ \$ \$ \$ \$ \$ \$ \$ \$ \$ \$ \$	4,325.00 - 10,150.00 10,150.00 5,819.49 5,819.49 - - - - 5,819.49	w w	4,343.16 - - - - - - - - - - - - - - - - - - -	\$ \$ \$	2,228.11 122.40 8,549.18

		ND BALANCE JLY, 1 2010		EVENUES AND RANSFERS IN		ENDITURES AND		ND BALANCE JNE 30, 2011
INTERGOVERNMENTAL AND INTERAGENCY SERVICE AGREEMENTS VSA 2500 INTERAGENCY SERVICE AGREEMENTS TOTAL FUND	\$	541,169.32	\$	-	\$	539,108.48 539,108.48	\$	2,060.84
FEDERAL ECONOMIC RECOVERY FUND VSA 2999 FEDERAL GRANTS TOTAL FUND	\$	18,690.21	\$ \$	12,958,450.71 12,958,450.71	\$ \$	12,977,140.92 12,977,140.92	\$	
INSPECTION AND REGULATION								
RADIATION REGULATORY AGENCY								
SERVICE FEES INCREASE FUND AEA 1050 APPROPRIATED ACTIVITY TOTAL FUND	\$	291,126.82	\$ \$	555,980.37 555,980.37	\$ \$	476,667.35 476,667.35	\$	370,439.84
FEDERAL GRANT FUND AEA 2000 RADIATION MEASUREMENT LABORATORY AEA 2000 EMERGENCY RESPONSE AEA 2000 RADIOACTIVE MATERIALS AEA 2000 X-RAY COMPLIANCE	•		\$	- 13,785.22 93,559.76 149,376.86	\$	11,986.76 13,630.71 93,005.56 136,474.89		
TOTAL FUND NUCLEAR EMERGENCY MANAGEMENT FUND AEA 2138 RADIATION MEASUREMENT LABORATORY TOTAL FUND	<u>\$</u> \$	24,660.02 33,956.59	\$	256,721.84 639,830.42 639,830.42	\$ \$	255,097.92 653,184.19 653,184.19	<u>\$</u> \$	26,283.94
	Ť		<u> </u>				<u> </u>	
ARIZONA DEPARTMENT OF AGRICULTURE								
FEDERAL GRANT FUNDAHA2000ANIMAL PRODUCTS FOOD SAFETYAHA2000FRESH PRODUCE STANDARDIZATIONAHA2000NON FOOD PRODUCT QUALITY ASSURANCEAHA2000ANIMAL DISEASE, OWNERSHIP & WELFARE FAHA2000PEST EXCLUSIONAHA2000PESTICIDE COMPLIANCE AND WORKER SAFEAHA2000STATE AGRICULTURAL LABORATORYAHA2000AGRICULTURAL CONSULTATION AND TRAINING	ΞTY		\$	423,684.00 26,190.56 8,673.30 168,436.08 1,888,295.00 19,930.00 598,432.84 189,735.47 917,561.15	\$	420,170.00 29,452.21 8,960.37 166,705.41 1,896,715.92 19,930.00 538,821.22 177,354.39 987,774.74		
AHA 2000 COTTON COUNCIL TOTAL FUND	\$	759,011.61	\$	1,320,856.00 5,561,794.40	\$	1,320,856.00 5,566,740.26	\$	754,065.75
LIVESTOCK AND CROP CONSERVATION FUND AHA 2378 LIVESTOCK AND CROP CONSERVATION AHA 2378 AGRICULTURAL CONSULTATION AND TRAINII TOTAL FUND	NG \$	4,764,783.91	\$ \$	2,042,890.37 2,042,890.37	\$	23,256.91 1,449,080.00 1,472,336.91	\$	5,335,337.37
AGRICULTURE ADMINISTRATIVE SUPPORT FUND AHA 2436 COMMODITY DEVELOPMENT AND PROMOTIC TOTAL FUND	0N \$	63,047.00	\$ \$	38,800.00 38,800.00	\$ \$	41,746.81 41,746.81	\$	60,100.19
EQUINE INSPECTION FUND AHA 2489 ANIMAL DISEASE, OWNERSHIP & WELFARE F TOTAL FUND	ROT \$	853.42	\$ \$	1,035.00 1,035.00	\$	1,640.00 1,640.00	\$	248.42
INDIRECT COST RECOVERY FUND AHA 9000 ANIMAL PRODUCTS FOOD SAFETY AHA 9000 PESTICIDE COMPLIANCE AND WORKER SAFE AHA 9000 ADMINISTRATIVE SERVICES TOTAL FUND	ETY \$	237,594.52	\$	67,307.00 58,867.88 11,071.65 137,246.53	\$ \$	14,356.75 78,152.19 92,508.94	\$	282,332.11

STATE BOARD OF APPRAISAL		ND BALANCE ULY, 1 2010		EVENUES AND RANSFERS IN		ENDITURES AND	ND BALANCE JNE 30, 2011
INTER-GOVERNMENTAL AND INTERAGENCY SERVICE AGREEMENT FUND	\$	800.00	\$	-	\$	<u> </u>	\$ 800.00
DEPARTMENT OF FINANCIAL INSTITUTIONS							
INTERGOVERNMENTAL AND INTERAGENCY SERVICE AGREEMENT FUND BDA 2500 SUPERVISION OPERATIONS TOTAL FUND	\$	806.51	\$	74,010.44 74,010.44	\$	71,421.24 71,421.24	\$ 3,395.71
ARIZONA STATE BOARD OF NURSING							
FEDERAL GRANT FUND BNA 2000 CNA PROGRAMS TOTAL FUND	\$	0.14	\$	481,921.11 481,921.11	\$	481,921.07 481,921.07	\$ 0.18
CORPORATION COMMISSION							
FEDERAL GRANT FUND CCA 2000 PIPELINE SAFETY DIV - FEDERAL PROGRAMS TOTAL FUND	\$	974,169.00	\$	1,064,215.00 1,064,215.00	\$ \$	874,945.56 874,945.56	\$ 1,163,438.44
INTERGOVERNMENTAL AND INTERAGENCY SERVICE AGREEMENT FUND CCA 2500 OTHER AGENCY REIMBURSEMENTS TOTAL FUND	\$	3,042.00	\$	2,843.02 2,843.02	\$ \$		\$ 5,885.02
FEDERAL ECONOMIC RECOVERY FUND CCA 2999 ARRA AZ ELECTRICITY DOCKETS ADMIN TOTAL FUND	\$	56,899.08	\$ \$	255,679.00 255,679.00	\$ \$	291,318.11 291,318.11	\$ 21,259.97
INDUSTRIAL COMMISSION							
FEDERAL GRANT FUNDICA2000 BUREAU OF LABOR STATISTICSICA2000 OSHA - CONSULTATION AGREEMENTS 21DICA2000 OCCUPATIONAL SAFETY AND HEALTH ACT 23TOTAL FUND	3G \$	2,019,490.91	\$	83,246.25 761,330.44 3,805,308.33 4,649,885.02	\$	82,418.26 613,773.85 3,964,180.02 4,660,372.13	\$ 2,009,003.80
DEPARTMENT OF INSURANCE							
FEDERAL GRANT FUND IDA 2000 FEDERAL GRANTS TOTAL FUND	\$	<u> </u>	\$	245,306.35 245,306.35	\$	245,283.26 245,283.26	\$ 23.09
CAPTIVE INSURANCE REGULATORY SUPERVISION F IDA 2377 CAPTIVE INSURER OVERSIGHT IDA 2337 APPROPRIATED ACTIVITY TOTAL FUND	UND	63,118.40	\$ \$	524,800.00 - 524,800.00	\$	150,558.78 65,400.00 215,958.78	\$ 371,959.62
INSURANCE TAX PREMIUM CLEARING FUND IDA 3727 PREMIUM TAX REVENUES: NON-REVERTING IDA 3727 REVENUE OFF-SET TOTAL FUND	\$	34,009.00	\$	166,908.35 (1,003.59) 165,904.76	\$ \$	-	\$ 199,913.76
DEPARTMENT OF LIQUOR LICENSES AND CONTROL							
LIQUOR LICENSES FUND LLA 1996 REVENUE COLLECTIONS LLA 1996 APPROPRIATED ACTIVITY LLA 1996 CASH TRANSFER TO GENERAL FUND TOTAL FUND	\$	9,830.86	\$	2,939,286.50 4,682.64 - 2,943,969.14	\$	2,670,807.31 214,700.00 2,885,507.31	\$ 68,292.69

		FUND BALANCE JULY, 1 2010		REVENUES AND TRANSFERS IN		ENDITURES AND	FUND BALANCE JUNE 30, 2011	
FEDERAL GRANT FUND LLA 2000 UNDERAGE OJJDP TOTAL FUND	\$	15,259.35	\$ \$	99,814.80 99,814.80	\$ \$	111,455.12 111,455.12	\$	3,619.03
DPS FBI FINGERPRINTING LLA 2159 FBI FINGERPRINTING TOTAL FUND	\$	242,772.00	\$	(1,074.00) (1,074.00)	\$ \$		\$	241,698.00
STATE MINE INSPECTOR								
FEDERAL GRANT FUNDMIA2000MINE SAFETY AND HEALTH ACTMIA2000ABANDONED MINE INVENTORY MITIGATIONMIA2400NON-APPROP SPECIAL REVENUE ACTIVITYTOTAL FUND	\$	20,008.18	\$	254,343.00 135,483.26 70,303.78 460,130.04	\$ \$	245,714.82 135,490.14 58,938.43 440,143.39	\$	39,994.83
DEPARTMENT OF FIRE, BUILDING AND LIFE SAFETY								
FEDERAL GRANT FUND MMA 2000 FEDERAL GRANTS TOTAL FUND	\$	86,660.23	\$	187,908.54 187,908.54	\$ \$	195,828.60 195,828.60	\$	78,740.17
DPS FBI FINGERPRINTING MMA 2159 DPS FINGERPRINT PROCESSING TOTAL FUND	\$	8,639.72	\$ \$	(17.05) (17.05)	\$ \$		\$	8,622.67
INTERGOVERNMENTAL AND INTERAGENCY SERVICE AGREEMENT FUND MMA 2500 INTERAGENCY FUND TOTAL FUND	\$	<u> </u>	\$ \$	42,500.00 42,500.00	\$ \$	27,812.22 27,812.22	\$	14,687.78
NATUROPATHIC PHYSICIANS MEDICAL BOARD								
DPS FBI FINGERPRINTING NBA 2159 NON-APPROPRIATED TOTAL FUND	\$	930.15	\$ \$	841.00 841.00	\$ \$	-	\$	1,771.15
ARIZONA STATE BOARD OF PHARMACY								
FEDERAL GRANT FUND PMA 2000 MEDICAL GAS TOTAL FUND	\$	1,568.05	\$	1,950.00 1,950.00	\$ \$	3,431.20 3,431.20	\$	86.85
ARIZONA DEPARTMENT OF RACING								
DPS FBI FINGERPRINTING RCA 2159 FINGERPRINT PROCESSING TOTAL FUND	\$	2,657.62	\$ \$	(1,033.00) (1,033.00)	\$ \$		\$	1,624.62
REAL ESTATE DEPARTMENT								
REAL ESTATE DEPT EDUCATION REVOLVING FUND REA 4011 EDUCATIONAL PROGRAMS TOTAL FUND EDUCATION	\$	27,413.50	\$ \$	10,356.13 10,356.13	\$ \$	8,641.80 8,641.80	\$	29,127.83
ARIZONA BOARD OF REGENTS								
FEDERAL GRANT FUND BRA 2000 IMPROVING TEACHER QUALITY GRANT TOTAL FUND	\$	67,666.97	\$ \$	822,724.54 822,724.54	\$ \$	838,923.09 838,923.09	\$	51,468.42

		ND BALANCE ULY, 1 2010		EVENUES AND RANSFERS IN		ENDITURES AND ANSFERS OUT	ND BALANCE JNE 30, 2011
MATH SCIENCE SPECIAL EDUCATION TEACHER STUDENT LOAN FUND BRA 2358 MATH/SCIENCE TEACHER COSTS COMPENSA TOTAL FUND	TION \$	303,149.00	\$ \$	186,953.78 186,953.78	\$ \$	225,967.00 225,967.00	\$ 264,135.78
EARLY CHILDHOOD DEVELOP AND HEALTH BOARD							
FEDERAL GRANT FUND CDA 2000 ECDH FUND - NON-APPROPRIATED TOTAL FUND	\$		\$ \$	128,193.90 128,193.90	\$ \$	91,265.16 91,265.16	\$ 36,928.74
FEDERAL ECONOMIC RECOVERY FUND CDA 2999 ECDH FUND - NON-APPROPRIATED TOTAL FUND	\$		\$ \$	446,079.60 446,079.60	\$ \$	374,258.15 374,258.15	\$ 71,821.45
BOARD FOR CHARTER SCHOOLS							
CHARTER ARIZONA ONLINE PROCESSING FUND CSA 2319 CHARTER AZ ONLINE INSTRUCTION PROCESS TOTAL FUND	SING		\$ \$	57,085.58 57,085.58	\$	48,085.58 48,085.58	\$ 9,000.00
DEPARTMENT OF EDUCATION							
ACADEMIC CONTESTS FUND EDA 1006 GF SMALL PASS-THRU PROGRAMS TOTAL FUND	\$	20,767.22	\$	<u> </u>	\$	(245.88) (245.88)	\$ 21,013.10
CHARTER SCHOOLS STIMULUS FUND	\$	3,567.45	\$	-	\$	-	\$ 3,567.45
SPECIAL EDUCATION FUNDEDA1009GF SPECIAL EDUCATION VOUCHER PROGRAMEDA1009CASH TRANSFER TO GENERAL FUNDEDA1009INTERFUND TRANSFERSEDA1010GF SPECIAL EDUCATION VOUCHER PROGRAMTOTAL FUND		3,748,856.33	\$	11,657,624.33 - 23,584,475.67 35,242,100.00	\$	6,513,294.14 2,700,000.00 1,520,200.00 25,218,572.23 35,952,066.37	\$ 3,038,889.96
FEDERAL GRANT FUNDEDA2000EDUCATION FOR THE DISADVANTAGEDEDA2000NO CHILD LEFT BEHIND PROGRAMSEDA2000SPECIAL EDUCATION PROGRAMSEDA2000VOCATIONAL AND ADULT EDUCATION PROGREDA2000CHILD NUTRITION SERVICESEDA2000FEDERAL CONSOLIDATED ADMINISTRATIONEDA2000OTHER FEDERAL PROGRAMSEDA2000OTHER FINANCING SOURCESTOTAL FUND	RAMS	1,843,231.12	\$	297,911,652.07 113,269,614.48 170,062,807.38 39,933,611.61 349,232,881.10 4,647,039.19 6,485,867.84 92.00 981,543,565.67	\$	297,866,687.10 112,996,335.12 169,953,768.71 40,061,901.45 349,252,676.23 4,670,125.70 6,314,257.62 - - 981,115,751.93	\$ 2,271,044.86
STATEWIDE DONATIONS EDA 2025 PRIVATE DONATIONS AND ISA MONIES TOTAL FUND	\$	422,786.78	\$ \$	209,399.11 209,399.11	\$ \$	146,368.36 146,368.36	\$ 485,817.53
ARIZONA YOUTH FARM LOAN FUND EDA 2136 PRIVATE DONATIONS AND ISA MONIES TOTAL FUND	\$	432,161.43	\$ \$	2,606.53 2,606.53	\$ \$	95,000.00 95,000.00	\$ 339,767.96
RESEARCHED-BASED SYSTEMATIC PHONICS INSTRUCTION FUND	\$	3,041.79	\$	-	\$		\$ 3,041.79
ENGLISH LEARNER CLASS PERSONNEL BONUS FUN EDA 2485 ENGLISH LEARNER CLASSROOM BONUS FUN TOTAL FUND		136,868.76	\$ \$	2,923.59 2,923.59	\$ \$	111,505.77 111,505.77	\$ 28,286.58

	-	ID BALANCE ILY, 1 2010		EVENUES AND RANSFERS IN		ENDITURES AND	-	ND BALANCE INE 30, 2011
INTERGOVERNMENTAL AND INTERAGENCY SERVICE AGREEMENT FUND EDA 2500 PRIVATE DONATIONS AND ISA MONIES EDA 2500 VOCATIONAL AND ADULT EDUCATION PROGE EDA 2500 OTHER FEDERAL PROGRAMS TOTAL FUND	RAMS	385,563.48	\$	7,285,887.86 314,842.86 88,400.00 7,689,130.72	\$	6,883,938.18 294,167.14 147,763.10 7,325,868.42	\$	748,825.78
STATEWIDE COMPENSATORY INSTRUCTION FUND EDA 2528 ELL- COMPENSATORY INSTRUCTION 07 TOTAL FUND	\$	6,467.83	\$ \$	-	\$	(18,531.40) (18,531.40)	\$	24,999.23
ARIZONA SCHOLARSHIPS FOR PUPILS WITH DISABILITIES FUND	\$	729,947.68	\$		\$		\$	729,947.68
ARIZONA STRUCTURED ENGLISH IMMERSION FUND EDA 2535 SEI-ENGLISH LANGUAGE INSTRUCTION FY09 TOTAL FUND	\$	246,019.34	\$ \$	8,796,137.66 8,796,137.66	\$ \$	(2,859,307.42) (2,859,307.42)	\$	11,901,464.42
FEDERAL ECONOMIC RECOVERY FUNDEDA2999EDUCATION FOR THE DISADVANTAGEDEDA2999NO CHILD LEFT BEHIND PROGRAMSEDA2999SPECIAL EDUCATION PROGRAMSEDA2999VOCATIONAL AND ADULT EDUCATION PROGREDA2999CHILD NUTRITION SERVICESTOTAL FUND	RAMS	10,191.20	\$	264,777,051.72 13,898,982.74 65,199,016.14 554,524.00 (6,331.71) 344,423,242.89	\$	264,778,402.43 13,882,680.44 65,199,016.14 554,524.00 (15.27) 344,414,607.74	\$	18,826.35
DOE INTERNAL SERVICES FUND EDA 4209 AGENCY CHARGEBACKS EDA 4209 WORKSHOPS AND CONFERENCES EDA 4209 PRINTING AND PUBLICATIONS EDA 4209 PRIVATE DONATIONS AND ISA MONIES EDA 4209 CASH TRANSFER TO GENERAL FUND TOTAL FUND	\$	547,856.91	\$	(1,296.98) 3,638,696.99 6,266.57 3,260.00 791,900.00 4,438,826.58	\$	(152,498.99) 3,213,326.41 3,823.13 49,721.21 791,900.00 3,906,271.76	\$	1,080,411.73
EDUCATION COMMODITY FUND EDA 4210 PRIVATE DONATIONS AND ISA MONIES TOTAL FUND	\$	282,537.28	\$ \$	17,848.63 17,848.63	\$ \$	143,121.29 143,121.29	\$	157,264.62
INDIRECT COST RECOVERY FUND EDA 9000 AGENCY CHARGEBACKS EDA 9000 CASH TRANSFER TO GENERAL FUND TOTAL FUND	\$	351,958.83	\$ \$	4,707,060.89 - 4,707,060.89	\$ \$	3,664,285.18 488,600.00 4,152,885.18	\$	906,134.54
ARIZONA HISTORICAL SOCIETY								
HISTORICAL SOCIETY PRESERVATION RESTORE FUI HIA 2125 PRESERVATION & RESTORATION PROGRAM TOTAL FUND	ND \$	30,777.73	\$ \$	28,683.70 28,683.70	\$	16,632.72 16,632.72	\$	42,828.71
PERMANENT ARIZONA HISTORICAL SOCIETY REVOLVING FUND HIA 2900 CAD - PAPAGO PARK MUSEUM HIA 2901 NAD - FLAGSTAFF MUSEUM HIA 2902 SAD - TUCSON MUSEUM HIA 2903 SAD - TUCSON MUSEUM HIA 2904 ADMISSIONS REVENUE HIA 2905 ADMISSIONS REVENUE TOTAL FUND	\$	(42,237.67)	\$	14,787.24 28,918.57 0.40 159,996.27 173,205.54 203,475.35 580,383.37	\$	15,130.20 19,346.58 15.15 95,187.21 161,646.15 201,745.56 493,070.85	\$	45,074.85
ARIZONA HISTORICAL SOCIETY SPECIAL PROGRAM PAYROLL TRUST FUND	\$	(4,567.81)	\$		\$		\$	(4,567.81)

		ID BALANCE JLY, 1 2010		VENUES AND ANSFERS IN		ENDITURES AND		ND BALANCE NE 30, 2011
ARIZONA COMMISSION ON THE ARTS								
FEDERAL GRANT FUND HUA 2001 BASIC STATE GRANTS 2006 TOTAL FUND	\$	10,228.71	\$ \$	938,600.00 938,600.00	\$ \$	900,330.36 900,330.36	\$	48,498.35
THE ARTS FUND HUA 2116 LOCAL GRANTS TOTAL FUND	\$	18,938.59	\$ \$	45,666.96 45,666.96	\$ \$	60,859.51 60,859.51	\$	3,746.04
FEDERAL ECONOMIC RECOVERY FUND HUA 2999 NEA ARRA GRANT TOTAL FUND	\$	14,977.67	\$ \$	49,700.00 49,700.00	\$ \$	64,677.67 64,677.67	\$	-
ARIZONA ARTS TRUST FUND HUA 3014 ADVANCEMENT OF ARTS GRANTS HUA 3014 CASH TRANSFER TO GENERAL FUND CCA 3014 APPROPRIATED ACTIVITY TOTAL FUND	\$	163,701.95	\$	1,593,105.00 - - 1,593,105.00	\$	1,067,876.34 115,400.00 52,664.89 1,235,941.23	\$	520,865.72
ARIZONA ARTS ENDOWMENT FUND HUA 3106 ARTS ENDOWMENT PRINCIPAL HUA 3106 ART ORGANIZATIONS PROJECT GRANTS HUA 3106 CASH TRANSFER TO GENERAL FUND TOTAL FUND	c	9,891,925.36	\$	4,130.99 - - 4,130.99	\$	- 11,456.35 9,884,600.00 9,896,056.35		
TOTAL FORD	φ	9,091,923.30	ψ	4,130.99	ψ	9,090,030.33	φ	-
BOARD OF MEDICAL STUDENT LOANS								
MEDICAL STUDENT LOAN FUND MSA 3306 MEDICAL STUDENT LOANS REVENUE TOTAL FUND	\$	41,561.15	\$ \$	5,235.50 5,235.50	\$ \$	-	\$	46,796.65
COMMISSION FOR POSTSECONDARY EDUCATION								
FEDERAL GRANT FUND PEA 2000 FEDERAL GRANTS TOTAL FUND	\$		\$ \$	1,404,741.18 1,404,741.18	\$ \$	125,116.94 125,116.94	\$	1,279,624.24
PRIVATE POSTSECONDARY EDUCATION STUDENT FINANCIAL ASSISTANCE FUND PEA 2128 PPE STUDENT FINANCIAL ASSISTANCE PROG TOTAL FUND	RAM	4,752.58	\$ \$	5,435.39 5,435.39	\$ \$	5,961.35 5,961.35	\$	4,226.62
EARLY GRADUATION SCHOLARSHIP FUND PEA 2364 EARLY GRADUATION SCHOLARSHIP PROGRA PEA 2364 CASH TRANSFER TO GENERAL FUND TOTAL FUND	.M \$	1,071,590.55	\$ \$	10,010.08 - 10,010.08	\$ \$	75,202.29 291,800.00 367,002.29	\$	714,598.34
POSTSECONDARY EDUCATION GRANT FUND PEA 2530 POSTSECONDARY EDUCATION GRANT PROG TOTAL FUND	RAM \$	(4,972.32)	\$ \$	-	\$ \$	(34,118.50) (34,118.50)	\$	29,146.18
ARIZONA STATE SCHOOLS FOR THE DEAF AND THE	BLIN	D						
FEDERAL GRANT FUND SDA 2000 TUCSON CAMPUS - FEDERAL GRANTS SDA 2000 PHOENIX CAMPUS - FEDERAL GRANTS SDA 2000 COOPERATIVES - FEDERAL GRANTS SDA 2000 PRESCHOOL / OUTREACH - FEDERAL GRANTS SDA 2000 AGENCY / STATEWIDE - FEDERAL GRANTS TOTAL FUND FEDERAL GRANTS	S _ \$	373,807.95	\$	233,230.77 1,439,063.59 169,995.56 714,083.23 606,249.06 3,162,622.21	\$	137,940.68 1,355,852.58 219,425.29 833,302.52 141,558.96 2,688,080.03	\$	848,350.13

	FUND BALANCE JULY, 1 2010		EVENUES AND RANSFERS IN		ENDITURES AND	ND BALANCE INE 30, 2011
STATE GRANTS SDA 2011 TUCSON CAMPUS - NON-FEDERAL GRANTS SDA 2011 PHOENIX CAMPUS - NON-FEDERAL GRANTS SDA 2011 COOPERATIVES - NON-FEDERAL GRANTS SDA 2011 PRESCHOOL /OUTREACH - NON-FEDERAL GRAN SDA 2011 AGENCY / STATEWIDE - NON-FEDERAL GRAN		\$	14,587.72 (874.38) (345.60) 11,485.98 1,432.14	\$	14,077.17 500.00 151.79 9,884.35 127.13	
TOTAL FUND	\$ 15,274.12	\$	26,285.86	\$	24,740.44	\$ 16,819.54
INTERGOVERNMENTAL AND INTERAGENCY SERVICE AGREEMENT FUND	\$ 45,989.27	\$		\$		\$ 45,989.27
TRUST FUND SDA 3148 TRUST FUNDS NON-APPROPRIATED SDA 3148 PHOENIX CAMPUS - TRUST FUNDS SDA 3148 COOPERATIVES - TRUST FUNDS SDA 3148 PRESCHOOL / OUTREACH - TRUST FUNDS TOTAL FUND	\$ (3,690.93)	\$ \$	156,700.00 - - 156,700.00	\$	87,839.04 31,112.79 7,551.08 9,734.68 136,237.59	\$ 16,771.48
SCHOOL FOR THE DEAF AND BLIND COOPERATIVE SERVICES FUND SDA 4221 NORTH CENTRAL REGIONAL COOPERATIVE SDA 4221 SOUTHEAST REGIONAL COOPERATIVE SDA 4221 DESERT VALLEY REGIONAL COOPERATIVE SDA 4221 EASTERN HIGHLANDS REGIONAL COOPERAT SDA 4221 TECHNICAL ASSISTANCE TO SCHOOLS SDA 4221 GAAP EXPENDITURE OFFSET TOTAL FUND	IVE \$ 5,245,909.33	\$	3,807,979.77 5,719,215.56 3,919,755.34 1,505,305.35 100,000.00 - 15,052,256.02	\$	4,403,423.33 6,165,364.69 4,236,308.03 1,644,626.24 100,933.58 (121,452.57) 16,429,203.30	\$ 3,868,962.05
ENTERPRISE FUND SDA 4222 TUCSON CAMPUS - ENTERPRISE SDA 4222 PHOENIX CAMPUS - ENTERPRISE SDA 4222 AGENCY / STATEWIDE - ENTERPRISE TOTAL FUND	\$ 158,492.58	\$	97,448.28 650.00 - 98,098.28	\$	66,956.45 - 402.00 67,358.45	\$ 189,232.41
SCHOOL FACILITIES BOARD						
ARIZONA ENERGY AND WATER SAVINGS GRANT FUND						
SFA 2351 ENERGY AND WATER SAVINGS PROGRAM TOTAL FUND	\$ 154,319.14	\$ \$	-	\$ \$	32,626.09 32,626.09	\$ 121,693.05
LEASE TO OWN FUND (SCHOOL FACILITIES BOARD) SFA 2373 2003 COP DEBT SERVICE TOTAL FUND	\$ 279,688.88	\$ \$	63,520,100.00 63,520,100.00	\$ \$	63,480,811.81 63,480,811.81	\$ 318,977.07
BUILDING RENEWAL GRANT FUND SFA 2392 BUILDING RENEWAL GRANT TOTAL FUND	\$ 2,909,110.31	\$ \$	2,667,900.00 2,667,900.00	\$	3,012,374.97 3,012,374.97	\$ 2,564,635.34
DEFICIENCIES CORRECTION FUND SFA 2455 DEFICIENCIES CORRECTIONS TOTAL FUND	\$ 468,570.44	\$ \$	200.00 200.00	\$ \$	445,232.19 445,232.19	\$ 23,538.25
NEW SCHOOL FACILITIES FUND SFA 2460 NEW SCHOOL FACILITIES SFA 2460 FULL-DAY KINDERGARTEN TOTAL FUND	\$ 2,087,581.06	\$ \$	22,190,359.75 1,558,877.73 23,749,237.48	\$ \$	19,452,989.59 - 19,452,989.59	\$ 6,383,828.95
BUILDING RENEWAL FUND	\$ 5,001.00	\$		\$	-	\$ 5,001.00
EMERGENCY DEFICIENCIES CORRECTION FUND SFA 2484 EMERGENCY DEFICIENCIES CORRECTIONS TOTAL FUND	\$ 345,085.52	\$ \$	200,000.00 200,000.00	\$ \$	110,561.83 110,561.83	\$ 434,523.69

	-	ID BALANCE LY, 1 2010		EVENUES AND RANSFERS IN		ENDITURES AND ANSFERS OUT	ND BALANCE JNE 30, 2011
FEDERAL ECONOMIC RECOVERY FUND SFA 2999 ARRA TOTAL FUND	\$	78,359.34	\$ \$	8,755,647.88 8,755,647.88	\$ \$	8,356,796.85 8,356,796.85	\$ 477,210.37
SCHOOL IMPROVEMENT REVENUE BOND DEBT SERV SFA 5010 SCHOOL FACILITIES REV BOND DEBT SERVIC SFA 5010 CASH TRANSFER TO GENERAL FUND TOTAL FUND	E	UND 9,765,704.54	\$	67,800,341.40 - 67,800,341.40	\$	63,613,594.24 500,000.00 64,113,594.24	\$ 23,452,451.70
SCHOOL FACILITIES REVENUE BOND DEBT FUND	\$	299.65	\$	-	\$	-	\$ 299.65
STATE SCHOOL TRUST REVENUE BOND DEBT SERVE SFA 5030 STATE SCHOOL TRUST REV BOND DEBT SVC SFA 5030 CASH TRANSFER TO GENERAL FUND TOTAL FUND		IND 11,419.37	\$	24,316,069.75 - 24,316,069.75	\$ \$	24,258,152.50 50,348.55 24,308,501.05	\$ 18,988.07
PROTECTION AND SAFETY							
AUTOMOBILE THEFT AUTHORITY							
FEDERAL GRANT FUND ATA 2000 'WATCH YOUR CAR' PROGRAM GRANTS TOTAL FUND	\$	2,343.31	\$		\$ \$	2,343.31 2,343.31	\$
BOARD OF FINGERPRINTING							
BOARD OF FINGERPRINTING FUND BFA 2435 FINGERPRINT EXCEPTION PROGRAM BFA 2435 CASH TRANSFER TO GENERAL FUND TOTAL FUND	\$	181,692.06	\$ \$	931,203.00 - 931,203.00	\$ \$	454,129.22 100,000.00 554,129.22	\$ 558,765.84
DEPARTMENT OF CORRECTIONS							
FEDERAL GRANT FUNDDCA2000FEDERAL GRANTS-DIRECTOR'S OFC & ADM SDCA2000FEDERAL GRANTS - OFFENDER OPERATIONSDCA2000FEDERAL GRANTS - PROGRAM SERVICESDCA2000FEDERAL GRANTS-SUPPORT SVCS INCL PRO TOTAL FUND		107,724.01	\$ \$	54,941.00 10,696,549.99 (49,587.33) 1,009,867.73 11,711,771.39	\$	54,941.28 10,696,198.77 (11,812.47) 951,375.69 11,690,703.27	\$ 128,792.13
STATE EDUCATION FUND FOR CORRECTIONAL EDUCATION DCA 2107 APPROPRIATED ACTIVITY TOTAL FUND	\$	589,973.83	\$ \$	679,538.40 679,538.40	\$	413,918.64 413,918.64	\$ 855,593.59
TRANSITION OFFICE FUND DCA 2379 APPROPRIATED ACTIVITY TOTAL FUND	\$	461,675.63	\$	884,888.81 884,888.81	\$	180,000.00 180,000.00	\$ 1,166,564.44
EMPLOYEE RECOGNITION FUND	\$	156.51	\$		\$		\$ 156.51
INTERGOVERNMENTAL AND INTERAGENCY SERVICE AGREEMENTS FUND DCA 2500 INTER-GOV'TAL & INTERAGY SRVC AGREEME TOTAL FUND	NTS	10,883.37	\$ \$	107,421.65 107,421.65	\$	110,453.42 110,453.42	\$ 7,851.60
CREDIT CARD CLEARING FUND DCA 2600 INTERFUND TRANSFERS TOTAL FUND	\$	45.40	\$		\$ \$	45.40 45.40	\$
FEDERAL ECONOMIC RECOVERY FUND DCA 2999 FEDERAL GRANTS - OFFENDER OPERATIONS DCA 2999 FEDERAL GRANTS - PROGRAM SERVICES DCA 2999 FEDERAL GRANTS-SUPPORT SVCS INCL PRO TOTAL FUND			\$ \$	273,669.23 49,587.33 4,000.00 327,256.56	\$	273,669.23 36,816.61 10,096.71 320,582.55	\$ 6,674.01

See accompanying notes to financial statements.

		ID BALANCE JLY, 1 2010	REVENUES AND TRANSFERS IN			NDITURES AND	FUND BALANCE JUNE 30, 2011	
DEPARTMENT OF CORRECTIONS FUND DCA 3147 DONATIONS TOTAL FUND	\$	1,377.07	\$ \$	65,377.17 65,377.17	\$ \$	65,377.17 65,377.17	\$	1,377.07
RISK MANAGEMENT INSURANCE								
REIMBURSEMENT FUND DCA 3748 RISK MANAGEMENT INSURANCE REIMBURSE TOTAL FUND	MENTS	5 268,319.27	\$ \$	456,530.30 456,530.30	\$ \$	326,854.43 326,854.43	\$	397,995.14
			<u>^</u>	(010,005,00)	٠			
DCA 9000 4000 BEDS START UP DCA 9000 INDIRECT COSTS			\$	(819,385.39) 1,522,304.75	\$	- 690,991.80		
DCA 9000 FEDERAL GRANTS-DIRECTOR'S OFC & ADM S TOTAL FUND	\$ \$	897,412.48	\$	55,604.05 758,523.41	\$	20,498.37 711,490.17	\$	944,445.72
DEPARTMENT OF JUVENILE CORRECTIONS								
FEDERAL GRANT FUND DJA 2000 SECURE CARE DJA 2000 ADMINISTRATION			\$	817,871.98 49,647.76	\$	914,915.40 46,094.86		
DJA 2000 EDUCATION TOTAL FUND	\$	467,438.55	\$	607,359.60 1,474,879.34	\$	681,612.77 1,642,623.03	\$	299,694.86
STATEWIDE DONATIONS								
DJA 2025 SECURE CARE TOTAL FUND	\$	13,059.71	\$ \$	3,998.00 3,998.00	\$ \$	4,840.77 4,840.77	\$	12,216.94
STATE EDUCATION FUND FOR COMMITTED YOUTH DJA 2323 OPERATING REVENUE			\$	2,028,737.50	\$			
DJA 2323 APPROPRIATED ACTIVITY TOTAL FUND	\$	822,584.97	\$	2,028,737.50	\$	2,170,846.56 2,170,846.56	\$	680,475.91
EMPLOYEE RECOGNITION FUND								
DJA 2449 ADMINISTRATION TOTAL FUND	\$		\$ \$	594.41 594.41	\$ \$	-	\$	594.41
DEPARTMNET OF JUVENILE CORRECTIONS RESTITUTION FUND								
DJA 2476 ADMINISTRATION DJA 2476 CASH TRANSFER TO GENERAL FUND			\$	36,753.72	\$	- 13,600.00		
TOTAL FUND	\$	10,272.47	\$	36,753.72	\$	13,600.00	\$	33,426.19
INDIRECT COST RECOVERY FUND DJA 9000 ADMINISTRATION			\$	45,938.22	\$	-		
TOTAL FUND	\$	79,785.50	\$	45,938.22	\$	-	\$	125,723.72
ARIZONA CRIMINAL JUSTICE COMMISSION								
FEDERAL GRANT FUND								
FEDERAL GRANTS JCA 2000 CRIME VICTIMS			\$	210,603.89	\$	208,446.69		
JCA 2000 CRIME CONTROL			Ŷ	704,720.00	Ŷ	706,106.00		
JCA 2000 STATISTICAL ANALYSIS CENTER				283,000.48		280,555.48		
JCA 2000 CJ SYSTEMS IMPROVEMENT & INFO TECHNO TOTAL FEDERAL GRANTS	LUGY		\$	1,650,443.50 2,848,767.87	\$	1,684,735.50 2,879,843.67		
JUSTICE ASSISTANCE GRANT PROGRAM								
JCA 2002 CRIME CONTROL			\$	5,894,397.97	\$	1,319,152.83		
JCA 2002 CJ SYSTEMS IMPROVEMENT & INFO TECHNO TOTAL JUSTICE ASSISTANCE GRANT PROGRA			\$	309,889.30 6,204,287.27	\$	19,679.00 1,338,831.83		
TOTAL FUND	\$	6,921,212.52	\$	9,053,055.14	\$	4,218,675.50	\$	11,755,592.16

	FUND BALANCE JULY, 1 2010		EVENUES AND RANSFERS IN		ENDITURES AND ANSFERS OUT	FUND BALANCE JUNE 30, 2011		
FEDERAL ECONOMIC RECOVERY FUND JCA 2998 CRIME CONTROL	007	\$	63,609.08	\$	10,391,298.60			
JCA 2998 CJ SYSTEMS IMPROVEMENT & INFO TECHNOI TOTAL FUND	\$ 14,204,402.59	\$	3,227.10 66,836.18	\$	621,692.00 11,012,990.60	\$	3,258,248.17	
DEPARTMENT OF EMERGENCY AND MILITARY AFFAI	RS							
MILITARY INSTALLATION FUND								
MAA 1010 MILITARY INSTALLATION	•	\$	5,167,979.68	\$	-	•		
TOTAL FUND	\$ -	\$	5,167,979.68	\$	-	\$	5,167,979.68	
FEDERAL GRANT FUND FEDERAL GRANTS-EMERGENCY MANAGEMENT								
MAA 2001 RESPONSE AND RECOVERY		\$	3,995,116.52	\$	4,004,778.73			
MAA 2001 MITIGATION AND PREPAREDNESS			10,176,311.96		10,396,491.17			
MAA 2001 GAAP REVENUE OFFSET		¢	(42,000.00)	ŕ	-			
TOTAL FEDERAL GRANTS-EMERGENCY MANAG	JEMEN I	\$	14,129,428.48	\$	14,401,269.90			
FEDERAL GRANTS-MILITARY AFFAIRS								
MAA 2002 NONAPPROPRIATED FUND		\$	-	\$	(100,000.00)			
MAA 2002 MA FEDERAL FUNDING - ARMY NAT'L GUARD MAA 2002 MA FEDERAL FUNDING - AIR NAT'L GUARD			49,267,821.53 148,582.44		20,052,253.02 8,158,523.69			
MAA 2002 MA FEDERAL FUNDING - MILITARY CONSTRUCT	CTN		-		20,702,215.50			
MAA 2002 MA FEDERAL FUNDING - PROJECT CHALLENG	iΕ		579,268.00		1,093,874.26			
TOTAL FEDERAL GRANTS-MILITARY AFFAIRS		\$	49,995,671.97	\$	49,906,866.47			
FEDERAL SUPPORT								
MAA 2100 INDIRECT COSTS		\$	-	\$	174,722.89			
FEDERAL COOPERATIVE AGREEMENT INCOME MAA 2200 MA FEDERAL FUNDING - ARMY NAT'L GUARD MAA 2200 INDIRECT COSTS TOTAL FEDERAL COOPERATIVE AGREEMENT II	NCOME	\$	(37,451.14) 805,986.42 768,535.28	\$	- 851,500.09 851,500.09			
TOTAL FUND	\$ 7,564,652.81	\$	64,893,635.73	\$	65,334,359.35	\$	7,123,929.19	
STATEWIDE DONATIONS	\$ 6,075.01	\$		\$		<u> </u>	6,075.01	
	\$ 0,075.01	Ψ		Ψ		\$	0,075.01	
CAMP NAVAJO FUND MAA 2106 CAMP NAVAJO		¢	12 204 201 01	¢	11 525 940 66			
TOTAL FUND	\$ 308,579.45	\$	12,384,381.01 12,384,381.01	\$ \$	11,535,849.66 11,535,849.66	\$	1,157,110.80	
			<u> </u>			_	· · ·	
NUCLEAR EMERGENCY MANAGEMENT FUND MAA 2138 STATE OFF-SITE EMERGENCY PLANS		\$	510,714.00	\$	497.320.17			
MAA 2138 MARICOPA COUNTY OFF-SITE EMERGENCY P	LANS	Ψ	418,829.00	Ψ	418,829.00			
TOTAL FUND	\$ 5,888.63	\$	929,543.00	\$	916,149.17	\$	19,282.46	
NATIONAL GUARD FUND								
MAA 2140 ARMORY RENTALS		\$	116,024.85	\$	99,882.83			
TOTAL FUND	\$ 96,115.62	\$	116,024.85	\$	99,882.83	\$	112,257.64	
INDIRECT COST RECOVERY FUND								
MAA 9000 INDIRECT COSTS		\$	795,863.06	\$	683,164.26			
TOTAL FUND	\$-	\$	795,863.06	\$	683,164.26	\$	112,698.80	
DEPARTMENT OF PUBLIC SAFETY								
FEDERAL GRANT FUND		_						
PSA 2000 HIGHWAY PATROL DIVISION		\$	2,350,419.84	\$	2,011,651.44			
PSA 2000 COMMERCIAL VEHICLE ENFORCEMENT		Ψ	8,832,839.28	Ψ	8,661,064.59			
PSA 2000 CRIMINAL INVESTIGATIONS			4,482,812.34		4,291,025.84			
PSA 2000 ROCKY MOUNTAIN INFORMATION NETWORK			5,371,579.00		5,516,815.33			
PSA 2000 GITEM GROUP			198,456.71		176,822.97			
PSA 2000 AGENCY SUPPORT DIVISION PSA 2000 DIRECTOR'S OFFICE DIVISION			2,885.30 7,543,046.00		- 7,554,755.54			
			.,,		.,,			

		ND BALANCE JLY, 1 2010		EVENUES AND RANSFERS IN		ENDITURES AND ANSFERS OUT		ND BALANCE JNE 30, 2011
PSA 2000 SCIENTIFIC ANALYSIS				3,316,842.33		2,798,756.98		
PSA 2000 COMMUNICATIONS GROUP				967,896.31		1,036,002.08		
PSA 2000 RECORDS AND IDENTIFICATION BUREAU TOTAL FUND	¢	770 005 44	¢	30,813.00	¢	22,503.56	¢	4 709 446 90
TOTAL FUND	\$	770,225.11	\$	33,097,590.11	\$	32,069,398.33	\$	1,798,416.89
SAFETY ENFORCE AND TRANS INFRASTRUCTURE								
DPS 2108 APPROPRIATED ACTIVITY			\$	1,518,799.99	\$	1,518,799.99		
TOTAL FUND	\$	-	\$	1,518,799.99	\$	1,518,799.99	\$	-
			۴	co coo co	¢	405 044 44		
PSA 2322 HIGHWAY PATROL DIVISION PSA 2322 CRIMINAL INVESTIGATIONS			\$	63,639.62 51,174.95	\$	125,214.44 51,174.95		
PSA 2322 ROCKY MOUNTAIN INFORMATION NETWORK				3,737.01		3,798.41		
PSA 2322 AGENCY SUPPORT DIVISION				(277,168.30)		-		
PSA 2322 DIRECTOR'S OFFICE DIVISION				497,885.79		149,372.27		
PSA 2322 CRIMINAL JUSTICE SUPPORT DIVISION				277,168.30		-		
PSA 2322 TECHNICAL SERVICES DIVISION				30,645.16		300,974.35		
PSA 2322 SCIENTIFIC ANALYSIS PSA 2322 LOGISTICAL SUPPORT				380,213.00 201,221.00		457,460.55 167,004.96		
PSA 2322 CASH TRANSFER TO GENERAL FUND				-		206,100.00		
TOTAL FUND	\$	526,732.47	\$	1,228,516.53	\$	1,461,099.93	\$	294,149.07
SEX OFFENDER MONITORING FUND			•		•			
PSA 2372 SEX OFFENDER NOTIFICATION(REVENUES OF PSA 2372 CASH TRANSFER TO GENERAL FUND	NLY)		\$	7,345.30	\$	- 16,600.00		
TOTAL FUND	\$	9,254.70	\$	7,345.30	\$	16,600.00	\$	-
	<u> </u>	0,20 0		1,010100	—	10,000.00	—	
CRIME LABORATORY OPERATIONS FUND								
PSA 2394 CRIME LAB OPERATIONS FUND (REV COLL)			\$	14,615,267.53	\$	-		
PSA 2394 APPROPRIATED ACTIVITY	¢	057.045.00	<u>_</u>	199,319.53	¢	13,653,300.00	¢	0.040.000.00
TOTAL FUND	\$	857,015.00	\$	14,814,587.06	\$	13,653,300.00	\$	2,018,302.06
BOARD OF FINGERPRINTING FUND								
PSA 2435 LICENSING AND REGULATORY BUREAU			\$	859,369.00	\$	931,203.00		
TOTAL FUND	\$	72,338.00	\$	859,369.00	\$	931,203.00	\$	504.00
MOTORCYCLE SAFETY EDUCATION FUND								
PSA 2479 INTERFUND TRANSFERS			\$	20,000.00	\$	-		
PSA 2479 APPROPRIATED ACTIVITY			Ψ	-	Ŷ	20,389.78		
TOTAL FUND	\$	389.78	\$	20,000.00	\$	20,389.78	\$	-
DEPARTMENT OF PUBLIC SAFETY LICENSING FUND PSA 2490 LICENSING AND REGULATORY BUREAU			\$	1,234,990.00	\$	1,000,321.58		
PSA 2490 CASH TRANSFER TO GENERAL FUND			Ψ	-	Ŷ	263,000.00		
TOTAL FUND	\$	96,993.21	\$	1,234,990.00	\$	1,263,321.58	\$	68,661.63
SERVICE AGREEMENT FUND PSA 2500 HIGHWAY PATROL DIVISION			\$	2,808,456.96	\$	2,744,583.57		
PSA 2500 CRIMINAL INVESTIGATIONS			Ψ	3,828,862.40	Ŷ	3,399,109.24		
PSA 2500 DIRECTOR'S OFFICE DIVISION				1,822.70		1,822.70		
PSA 2500 SCIENTIFIC ANALYSIS				-		335.46		
PSA 2500 COMMUNICATIONS GROUP				-		1,022,424.91		
PSA 2500 LOGISTICAL SUPPORT				-		116,400.40		
PSA 2500 COMMUNICATIONS GROUP TOTAL FUND	\$	2,786,644.18	\$	- 6,639,142.06	\$	(29,792.95) 7,254,883.33	\$	2,170,902.91
. JINE I OND	Ÿ	_,, 00,044.10	Ψ	0,000,142.00	Ψ	1,201,000.00	Ψ	_,,
FEDERAL ECONOMIC RECOVERY FUND								
PSA 2999 CRIMINAL INVESTIGATIONS			\$	987,564.56	\$	987,564.56		
PSA 2999 DIRECTOR'S OFFICE DIVISION				525,924.00		525,924.00		
PSA 2999 SCIENTIFIC ANALYSIS PSA 2999 LOGISTICAL SUPPORT				1,119,000.23 450,000.00		1,310,165.04 465,395.32		
TOTAL FUND	\$	378,172.93	\$	3,082,488.79	\$	3,289,048.92	\$	171,612.80
	÷	,	-	, , , , , , , , , , , , , , , , , , , ,	_	,,.	<u> </u>	,

See accompanying notes to financial statements.

ARIZONA HIGHWAY USER REVENUE FUND PSA 3113 APPROPRIATED ACTIVITY \$ 77,703,611.61 \$ 77,703,611.61 TOTAL FUND \$ - \$ 77,703,611.61 \$ 77,703,611.61	
RISK MANAGEMENT FUND	
PSA 4216 RISK MANAGEMENT FUND \$ - \$ 292,122.9	3
PSA 4216 INTERFUND TRANSFERS 296,200.00 -	
TOTAL FUND <u>\$ 146,400.22</u> <u>\$ 296,200.00</u> <u>\$ 292,122.9</u>	\$ 150,477.29
INDIRECT COST RECOVERY FUND	
PSA 9000 HIGHWAY PATROL DIVISION \$ - \$ 425.0)
PSA 9000 COMMERCIAL VEHICLE ENFORCEMENT - 37,064.1)
PSA 9000 AVIATION - 64,685.9	
PSA 9000 CRIMINAL INVESTIGATIONS - 19,869.6	
PSA 9000 DIRECTOR'S OFFICE DIVISION 1,178,546.86 400,121.5 PSA 9000 SCIENTIFIC ANALYSIS - 66,287.7	
PSA 9000 LOGISTICAL SUPPORT - 78,116.6	
PSA 9000 RECORDS AND IDENTIFICATION BUREAU - 54,842.4	
PSA 9000 CASH TRANSFER TO GENERAL FUND - 446,300.0)
TOTAL FUND \$ 2,383,920.99 \$ 1,178,546.86 \$ 1,167,713.03	\$ 2,394,754.80
TRANSPORTATION	
DEPARTMENT OF TRANSPORTATION	
GRANT ANTICIPATION NOTES FUND	
DTA 3846 BOND PROCEEDS GANS 2009A \$ 265,850.80 \$ 55,615,489.7 DTA 3849 BOND PROCEEDS GANS 2011A 171,759,582.87 15,678,811.6	
DTA 3849 BOND PROCEEDS GANS 2011A 171,759,582.87 15,678,811.6 DTA 5052 DEBT SERVICE GANS SERIES 2003A 19,238,500.64 19,238,500.04	
DTA 5055 DEBT SERVICE GANS 2004A 5,851,661.52 5,851,20	
DTA 5057 DEBT SERVICE GANS 2004B 14,851,597.95 14,850,500.0	
DTA 5062 DEBT SERVICE GANS 2008A 42,821,320.99 42,820,600.0)
DTA 5065 DEBT SERVICE GANS 2009A 2,642,825.00 2,642,825.00	
DTA 5068 DEBT SERVICE GANS 2011A 3,422,285.24 3,422,285.24 3,422,285.24	
DTA 2463 NON-APPROP SR ACTIVITY 91,016,478.38 88,826,291.8 TOTAL FUND \$ 55,903,839.95 \$ 351,870,103.39 \$ 248,946,884.6	
	* 100,021,000.00
BOND PROCEEDS DTA 3845 BOND PROCEEDS HURF 2008B SERIES \$ 528,048.84 \$ 74,482,911.74	1
DTA 3847 BOND PROCEEDS RARF 2009 SERIES 213,133.75 103,540,328.4	
DTA 3848 BOND PROCEEDS RARF 2010 SERIES 207,013,157.35 83,131,630.1	
TOTAL FUND \$ 196,657,453.82 \$ 207,754,339.94 \$ 261,154,870.33	\$ 143,256,923.44
HIGHWAY DEBT SERVICE	
DTA 5002 BOND DEBT SVC HURF 2001 \$ 9,668,795.34 \$ 9,581,137.5)
DTA 5003 BOND DEBT SVC HURF 1999 SERIES - 79,162.8)
DTA 5004 BOND DEBT SVC HURF 2002 4,162,623.29 1,968,805.0	
DTA 5005 DEBT SVC HURF REFUNDING 2002A 4,158,463.83 3,824,162.5	
DTA 5006 BOND DEBT SVC HURF 2002 SERIES 8,692,746.18 7,237,450.0	
DTA 5007 DEBT SERVICE HURF 2003 SERIES 4,495,330.00 4,481,400.0 DTA 5018 HURF BOND DEBT SVC 1993A - 553,232.3	
DTA 5053 BOND DEBT SVC HURF 2003A SERIES 8,709,332.44 7,106,335.0	
DTA 5054 DEBT SVC HURF REFUNDING 2004A 47,059,112.48 57,141,000.0	
DTA 5056 DEBT SERVICE HURF 2004B 11,321,690.43 9,413,000.0)
DTA 5058 DEBT SVC HURF REFUNDING 2005A 14,291,650.03 14,278,087.5	
DTA 5059 DEBT SVC HURF 2005B SERIES 7,010,682.06 5,922,550.0	
DTA 5060 DEBT SERVICE HURF 2006 SERIES 17,974,623.72 16,106,200.0 DTA 5062 SERVICE HURF 2008 SERIES 8,724,021.28 0,622,002.72	
DTA 5063 SERVICE HURF 2008A SERIES 8,734,031.38 9,632,993.79 DTA 5064 SERVICE HURF 2008B SERIES 8,195,978.91 9,036,500.00	
TOTAL FUND \$ 29,649,856.34 \$ 154,475,060.09 \$ 156,362,016.5	-

		ND BALANCE JLY, 1 2010		EVENUES AND RANSFERS IN		ENDITURES AND ANSFERS OUT		ND BALANCE JNE 30, 2011
DEBT SERVICE DTA 5061 BOND DEBT SVC RARF 2007 SERIES DTA 5066 BOND DEBT SERVICE RARF 2009 SERIES DTA 5067 BOND DEBT SERVICE RARF 2010 SERIES TOTAL FUND	\$	232,632.78	\$	30,961,804.00 40,521,621.52 16,958,873.20 88,442,298.72	\$	31,015,800.00 40,522,137.50 16,928,022.97 88,465,960.47	\$	208,971.03
NATURAL RESOURCES	<u> </u>		<u> </u>		<u> </u>		<u> </u>	
OFFICE OF THE STATE FORESTER								
COOPERATIVE FORESTRY FUND FOA 2233 CO-OP FEDERAL GRANTS FOA 2233 CASH TRANSFER TO GENERAL FUND FOA 2234 OTHER FORESTRY PROGRAMS FOA 2235 CO-OP INMATE FIRE CREWS LDA 2233 COOPERATIVE FORESTRY FUND TOTAL FUND	¢	2,960,146.55	\$	4,990,921.64 - 100,000.00 1,758,955.89 (4,000.00) 6,845,877.53	\$	5,388,997.11 45,400.00 24,887.34 1,407,833.80 - 6,867,118.25	\$	2,938,905.83
INTERGOVERNMENTAL AND INTERAGENCY	4	2,900,140.33	φ	0,043,077.33	Ψ	0,007,110.25	4	2,930,903.03
SERVICE AGREEMENT FUND FOA 2500 FIRE SUPPRESSION OPERATING EXPENSES TOTAL FUND	\$	128,736.58	\$ \$	-	\$ \$	0.07 0.07	\$	128,736.51
FEDERAL ECONOMIC RECOVERY FUND FOA 2999 ARRA FUNDS TOTAL FUND	\$		\$	1,001,230.42 1,001,230.42	\$ \$	971,619.28 971,619.28	\$	29,611.14
ARIZONA GAME AND FISH DEPARTMENT								
CREDIT CARD REVENUE CLEARING FUND	\$	86,080.72	\$	_	\$	-	\$	86,080.72
INTERGOVERNMENTAL AND INTERAGENCY SERVICE AGREEMENT FUND GFA 2500 ADMINISTRATION TOTAL FUND	\$		\$	12,200.00 12,200.00	\$	10,185.00 10,185.00	\$	2,015.00
WILDLIFE HABITAT RESTORATION AND ENHANCEMENT FUND GFA 2536 REVENUE COLLECTIONS - APPROP FUNDS TOTAL FUND	\$	404.91	\$	2.18 2.18	\$	-	\$	407.09
FEDERAL ECONOMIC RECOVERY FUND GFA 2999 WILDLIFE MANAGEMENT TOTAL FUND	\$	20,561.85	\$	184,169.57 184,169.57	\$	169,284.90 169,284.90	\$	35,446.52
INDIRECT COST RECOVERY FUND GFA 9000 ADMINISTRATION TOTAL FUND	\$	110,458.07	\$	3,233,705.56 3,233,705.56	\$	2,480,280.65 2,480,280.65	\$	863,882.98
ARIZONA GEOLOGICAL SURVEY								
FEDERAL GRANT FUND GSA 2000 GEOLOGICAL INVESTIGATION FEDERAL GRA GSA 2001 GEOLOGICAL INVESTIGATION FEDERAL GRA TOTAL FUND		175,203.59	\$ \$	461,303.28 (150,321.73) 310,981.55	\$ \$	441,021.00 (27,749.37) 413,271.63	\$	72,913.51
FEDERAL ECONOMIC RECOVERY FUND GSA 2999 GEOLOGICAL INVESTIGATION FEDERAL GRA TOTAL FUND	NTS \$		\$ \$	3,721,540.62 3,721,540.62	\$ \$	3,669,484.87 3,669,484.87	\$	52,055.75
INDIRECT COST RECOVERY FUND GSA 9000 VEHICLE RENTAL TOTAL FUND	\$	93,518.00	\$	752,820.16 752,820.16	\$ \$	565,815.81 565,815.81	\$	280,522.35

		IND BALANCE ULY, 1 2010		REVENUES AND TRANSFERS IN		EXPENDITURES AND TRANSFERS OUT		ND BALANCE JNE 30, 2011
STATE LAND DEPARTMENT								
SERVICE FEES INCREASE FUND LDA 1050 APPROPRIATED ACTIVITY TOTAL FUND	\$	-	\$ \$	600,000.00 600,000.00	\$ \$	600,000.00 600,000.00	\$	
LAND - INTERAGENCY AGREEMENTS LDA 2212 LAND AGREEMENTS TOTAL FUND	\$	231,695.59	\$	65,225.00 65,225.00	\$ \$	89,207.26 89,207.26	\$	207,713.33
STATE PARKS HERITAGE FUND LDA 2296 APPROPRIATED ACTIVITY TOTAL FUND	\$	9,434.56	\$ \$	3,145.00 3,145.00	\$ \$		\$	12,579.56
STATE LAND DEPARTMENT FUNDLDA2451STATE LAND DEPARTMENT FUNDLDA2452PREPAID FEESLDA2453PREPAID FEESLDA2454PREPAID FEESLDA2454PREPAID FEESLDA2454PREPAID FEESLDA2454PREPAID FEESLDA2454PREPAID FEESLDA2454PREPAID FEES	\$	185,361.57	\$	68,833.64 265,775.00 153.50 334,762.14	\$	64,979.43 204,750.00 - - 269,729.43	\$	250,394.28
FEDERAL ECONOMIC RECOVERY FUND LDA 2999 ARRA TOTAL FUND	\$		\$	498,765.38 498,765.38	\$	498,765.38 498,765.38	\$	<u> </u>
RESOURCE ANALYSIS REVOLVING LDA 4009 GIS PROJECTS TOTAL FUND	\$	221,654.11	\$ \$	247,423.72 247,423.72	\$ \$	204,013.16 204,013.16	\$	265,064.67
DUE DILIGENCE FUND	\$	26,688.98	\$	-	\$	-	\$	26,688.98
RISK MANAGEMENT FUND	\$	292,991.21	\$	_	\$	-	\$	292,991.21
DEPARTMENT OF MINES AND MINERALS								
FEDERAL GRANT FUND MNA 2000 FEDERAL GRANTS TOTAL FUND	\$		\$	65,642.42 65,642.42	\$ \$	58,151.83 58,151.83	\$	7,490.59
NAVIGABLE STREAM ADJUDICATION COMMISSION								
INTERGOVERNMENTAL AND INTERAGENCY SERVICE AGREEMENT FUND NSA 2500 INTER-AGENCY SERVICE AGREEMENT FUND TOTAL FUND ARIZONA STATE PARKS BOARD	\$		\$	80,000.00 80,000.00	\$	80,000.00 80,000.00	\$	
FEDERAL GRANT FUNDPRA2000FED HPF SHPO OPERATIONS & SUPPORTPRA2000FED HPF PASS THRU GRANTSPRA2000FED RECREATIONAL TRAILS PROGRAMPRA2000FED LWCF PASS THRU GRANTSPRA2000FED GRANTS & PROJECTS TO STATE PARKSTOTAL FUND	\$	999,912.88	\$	954,447.98 72,135.25 506,210.51 174,392.58 502,755.64 2,209,941.96	\$ \$	699,622.94 72,135.25 506,210.51 174,392.58 550,633.28 2,002,994.56	\$	1,206,860.28
STATE PARKS ENHANCEMENTPRA2202ENHANCEMENT FUND REVENUESPRA2202EF SAN RAFAEL FILMINGPRA2202APPROPRIATED ACTIVITYPRA2202INTERFUND TRANSFERSTOTAL FUND	\$	5,335,171.47	\$	9,820,817.91 (2,250.00) 1,901.66 - - 9,820,469.57	\$	8,949,154.55 50.00 8,949,204.55	\$	6,206,436.49
	_	<u> </u>		<u> </u>			<u> </u>	<u> </u>

	IND BALANCE IULY, 1 2010		EVENUES AND RANSFERS IN		ENDITURES AND	FUND BALANCE JUNE 30, 2011	
LAND CONSERVATION FUND PRA 2431 LCF PASS THRU GRANTS PRA 2434 LCF ADMINISTRATION TOTAL FUND	\$ 105,417,253.34	\$ \$	20,000,000.00 1,024,810.59 21,024,810.59	\$ \$	43,982,615.74 256,414.54 44,239,030.28	\$	82,203,033.65
PARTNERSHIP FUND							
PRA 2448 NON-FEDERAL IGA PROJECTS TO STATE PAR PRA 2448 NON FEDERAL GRANTS TO STATE PARKS PRA 2448 SURCHARGE ADMINISTRATION PRA 2448 CASH TRANSFER TO GENERAL FUND		\$	467,427.44 27,950.57 51,891.90 -	\$	503,185.91 3,325.62 20,885.06 68,300.00		
TOTAL FUND	\$ 279,383.01	\$	547,269.91	\$	595,696.59	\$	230,956.33
SPB PUBLICATIONS PRA 4010 GIFT SHOP PROGRAM PRA 4010 INTEREST EARNINGS PRA 4010 CASH TRANSFER TO GENERAL FUND TOTAL FUND	\$ 141,132.93	\$	372,816.51 985.70 - 373,802.21	\$	305,340.26 - 60,200.00 365,540.26	\$	149,394.88
TOTAL FOND	\$ 141,132.33	φ	373,002.21	φ	303,340.20	φ	149,394.00
DEPARTMENT OF WATER RESOURCES							
FLOOD WARNING SYSTEM FUND							
WCA 1021 DAM SAFETY & FLOOD WARNING TOTAL FUND	\$ 38,965.53	\$ \$	74,265.45 74,265.45	\$ \$	62,679.49 62,679.49	\$	50,551.49
FEDERAL GRANT FUND WCA 2000 GROUNDWATER MANAGEMENT WCA 2000 DAM SAFETY & FLOOD WARNING TOTAL FUND	\$ (170.64)	\$ \$	15,000.00 389,338.95 404,338.95	\$ \$	- 386,816.33 386,816.33	\$	17,351.98
STATEWIDE DONATIONS WCA 2026 AGENCY SUPPORT WCA 2026 COLORADO RIVER MANAGEMENT WCA 2026 HYDROLOGY TOTAL FUND	\$ 136,619.26	\$	21,000.00 - 17,100.00 38,100.00	\$	23,030.00 20,221.94 21,660.00 64,911.94	\$	109,807.32
INTERGOVERNMENTAL AND INTERAGENCY SERVICE AGREEMENT FUND WCA 2500 COLORADO RIVER MANAGEMENT WCA 2500 STATEWIDE PLANNING WCA 2500 HYDROLOGY WCA 2500 DAM SAFETY & FLOOD WARNING TOTAL FUND	\$ 470,155.51	\$	110,000.00 249,700.00 125,505.00 485,205.00	\$	13,397.90 40,766.87 279,784.69 133,723.23 467,672.69	\$	487,687.82
INDIRECT COST RECOVERY FUND WCA 9000 AGENCY SUPPORT WCA 9000 CASH TRANSFER TO GENERAL FUND TOTAL FUND	\$ 1,234,197.96	\$ \$	1,001,795.98 - 1,001,795.98	\$ \$	1,430,298.89 357,400.00 1,787,698.89	\$	448,295.05

THIS PAGE INTENTIONALLY

LEFT BLANK

	-	ND BALANCE ULY, 1 2010		EVENUES AND RANSFERS IN		ENDITURES AND ANSFERS OUT	-	IND BALANCE JNE 30, 2011
GENERAL GOVERNMENT								
DEPARTMENT OF ADMINISTRATION								
CAPITOL POLICE ADMINISTRATIVE TOWING FUND								
ADA 1999 CAPITOL POLICE ADM TOWING FUND TOTAL FUND	\$	72,305.30	\$ \$	46,005.00 46,005.00	\$ \$	87,109.21 87,109.21	\$	31,201.09
EMERGENCY TELECOM SERVICES REVOLVING FUN ADA 2176 911 EMERGENCY TELECOMMUNICATION ADA 2176 CASH TRANSFER TO GENERAL FUND ADA 2176 GAAP EXPENDITURE OFFSET TOTAL FUND	ID \$	7,183,171.85	\$	16,632,656.94 - - 16,632,656.94	\$	17,152,716.71 2,448,800.00 <u>1,364.47</u> 19,602,881.18	\$	4,212,947.61
	<u> </u>	.,,	<u> </u>		-	,	<u> </u>	.,,••
AIR QUALITY FUND ADA 2226 APPROPRIATED ACTIVITY ADA 2226 INTERFUND TRANSFERSS TOTAL FUND	\$	142,503.21	\$ \$	1,652.00 714,100.00 715,752.00	\$ \$	734,193.56 - 734,193.56	\$	124,061.65
STATE EMPLOYEE TRAVEL REDUCTION FUND								
ADA 2261 TRAVEL REDUCTION MAGAZINE ADA 2261 CASH TRANSFER TO GENERAL FUND	¢	050 000 70	\$	525,074.54	\$	404,350.10 36,100.00	•	007 404 44
TOTAL FUND	\$	252,836.70	\$	525,074.54	\$	440,450.10	\$	337,461.14
ATTORNEY GENERAL (DEPT OF LAW)								
CONSUMER PROTECTION FRAUD REVOLVING FUNE AGA 6211 REVENUE COLLECTIONS AGA 6211 APPROPRIATED ACTIVITY TOTAL FUND) <u>\$</u>	6,582,705.60	\$ \$	2,564,372.92 1,397.50 2,565,770.42	\$ \$	6,395,552.17 6,395,552.17	\$	2,752,923.85
ANTITRUST ENFORCEMENT REVOLVING FUND AGA 6311 REVENUE COLLECTIONS AGA 6312 REVENUE COLLECTIONS AGA 6312 APPROPRIATED ACTIVITY			\$	149,181.70 (77,622.36)	\$	- - 151 250 82		
TOTAL FUND	\$	89,259.45	\$	195.00 71,754.34	\$	151,350.83 151,350.83	\$	9,662.96
PROSECUTING ATTORNEYS ADVISORY COUNCIL TF	RAINII	NG						
AGA 2361 CRIMINAL DIVISION TOTAL FUND	\$	542,336.59	\$ \$	1,369,193.73 1,369,193.73	\$ \$	1,491,810.02 1,491,810.02	\$	419,720.30
ATTORNEY GENERAL CJEF DISTRIBUTIONS AGA 2362 CRIMINAL DIVISION AGA 2362 APPROPRIATED ACTIVITY	¢	4 077 000 04	\$	4,087,334.03	\$	5,026,056.07 334,500.00	¢	2 200 00
TOTAL FUND	\$	1,277,022.04	\$	4,087,334.03	\$	5,360,556.07	\$	3,800.00
ANTI-RACKETEERING REVOLVING FUND AGA 2130 CRIMINAL DIVISION AGA 8001 CRIMINAL DIVISION AGA 8002 CRIMINAL DIVISION			\$	18,222,259.28 151,455.86 103,415.60	\$	12,983,835.28 - 696,938.93		
AGA 8004 PUBLIC ADVOCACY DIVISION AGA 8202 CRIMINAL DIVISION AGA 8203 CRIMINAL DIVISION				262.10 39.46 3,642,061.00		3,413.62 - 2,161,152.00		
AGA 8207 CRIMINAL DIVISION AGA 8209 CRIMINAL DIVISION AGA 8213 CRIMINAL DIVISION AGA 8214 CRIMINAL DIVISION				7,278.66 43,590.54 266.99 0.12		26,500.00 27,520.91 -		
AGA 8215 CRIMINAL DIVISION AGA 8217 CRIMINAL DIVISION				8.43 178,269.27		-		

	FUND BALANCE JULY, 1 2010	REVENUES AND TRANSFERS IN	EXPENDITURES AND TRANSFERS OUT	FUND BALANCE JUNE 30, 2011
AGA 8219 CRIMINAL DIVISION		0.24	-	
AGA 8220 CRIMINAL DIVISION		31,657.37	-	
AGA 9000 ARRF - ANTI-RACKETEERING (RICO)		-	(10,750.00)	
AGA 9000 CRIMINAL DIVISION		2,089,818.99	3,696,589.23	
AGA 9109 CRIMINAL DIVISION		129.99	-	
AGA 9119 CRIMINAL DIVISION		99.04	-	
AGA 9124 CRIMINAL DIVISION		1,702,786.00	1,609,480.27	
AGA 9125 CRIMINAL DIVISION		234.24	1,673.00	
AGA 9132 CRIMINAL DIVISION		549.56	-	
AGA 9134 CRIMINAL DIVISION		257.59	-	
AGA 9137 CRIMINAL DIVISION		23,523.31	-	
AGA 9139 CRIMINAL DIVISION		12.32	-	
AGA 9140 CRIMINAL DIVISION		486.47	-	
AGA 9141 CRIMINAL DIVISION		450.80	-	
AGA 9142 CRIMINAL DIVISION		(744.96)	-	
AGA 9150 CRIMINAL DIVISION		118.63	-	
AGA 9151 CRIMINAL DIVISION		13.21	-	
AGA 9152 CRIMINAL DIVISION		325.81	-	
AGA 9153 CRIMINAL DIVISION		1.64	-	
AGA 9154 CRIMINAL DIVISION		12.57	-	
AGA 9156 CRIMINAL DIVISION		25,585.36	95,459.24	
AGA 9160 CRIMINAL DIVISION		4,911.70	-	
AGA 9162 CRIMINAL DIVISION		144.04	-	
AGA 9165 CRIMINAL DIVISION		18.90	-	
AGA 9167 CRIMINAL DIVISION		6.08	-	
AGA 9172 CRIMINAL DIVISION		3,318.12	-	
AGA 9174 CRIMINAL DIVISION		80.27	-	
AGA 9176 CRIMINAL DIVISION		222.66	-	
AGA 9177 CRIMINAL DIVISION		(8,262.57)	-	
AGA 9178 CRIMINAL DIVISION		45,348.85	-	
AGA 9180 CRIMINAL DIVISION		20,646.80	-	
AGA 9202 CRIMINAL DIVISION		6,519.25	-	
AGA 9203 CRIMINAL DIVISION		5,987,299.67	5,055,714.29	
AGA 9206 CRIMINAL DIVISION		303.11	-	
AGA 9207 CRIMINAL DIVISION		1,631,505.42	788,447.70	
AGA 9208 CRIMINAL DIVISION		(2,183.40)	-	
AGA 9210 CRIMINAL DIVISION		2,551,381.82	1,589,576.82	
AGA 9211 CRIMINAL DIVISION		112,577.16	-	
AGA 9213 CRIMINAL DIVISION		11.31	-	
AGA 9214 CRIMINAL DIVISION		158,300.04	135,000.00	
AGA 9215 CRIMINAL DIVISION		97,585.76	32,422.55	
AGA 9220 CRIMINAL DIVISION		10,290.34	-	
AGA 9222 CRIMINAL DIVISION		74,757.39	-	
AGA 9223 CRIMINAL DIVISION		1.79	-	
AGA 9224 CRIMINAL DIVISION		3,785.82	1,397.02	
AGA 9400 CRIMINAL DIVISION		649.56	2,349.45	
AGA 9425 CRIMINAL DIVISION		458.30	-	
AGA 9900 PUBLIC ADVOCACY DIVISION		2.69	-	
AGA 9000 GAAP EXPENDITURE OFFSET		-	10,750.00	
AGA 9000 GAAP REVENUE OFFSET		10,750.00	-	
AGA 2131A INTERFUND TRANSFERSS	¢ 00.047.044.00	- <u> </u>	12,333.87	¢ 00.000.400.00
TOTAL FUND	\$ 30,317,311.63	\$ 36,934,656.37	\$ 28,919,804.18	\$ 38,332,163.82
ATTORNEY GENERAL COLLECTION ENFORCEMENT				
AGA 3211 REVENUE COLLECTIONS		\$ 3,938,640.15	\$-	
AGA 3212 REVENUE COLLECTIONS		267,449.67	-	
AGA 3213 REVENUE COLLECTIONS		1,069,977.02	-	
AGA 3211 APPROPRIATED ACTIVITY		(1,048,352.89)	3,342,747.22	
TOTAL FUND	\$ 1,385,515.64	\$ 4,227,713.95	\$ 3,342,747.22	\$ 2,270,482.37

		ND BALANCE ULY, 1 2010		EVENUES AND RANSFERS IN		ENDITURES AND	JND BALANCE UNE 30, 2011
MOTOR CARRIER SAFETY REVOLVING FUND	\$	13,633.45	\$	-	\$	-	\$ 13,633.45
COLORADO RIVER LAND CLAIMS REVOLVING FD	\$	12,250.67	\$	-	\$	-	\$ 12,250.67
CRIMINAL CASE PROCESSING FUND AGA 7361 CRIMINAL DIVISION TOTAL FUND	\$	75,750.76	\$ \$	87,929.65 87,929.65	\$ \$	80,093.71 80,093.71	\$ 83,586.70
VICTIMS RIGHTS FUND AGA 7511 APPROPRIATED ACTIVITY TOTAL FUND	\$	3,941,579.27	\$ \$	3,546,519.73 3,546,519.73	\$ \$	3,370,055.98 3,370,055.98	\$ 4,118,043.02
RISK MANAGEMENT FUND AGA 4216 APPROPRIATED ACTIVITY AGA 4216 INTERFUND TRANSFERS AGA 4216 GAAP EXPENDITURE OFFSET TOTAL FUND	\$	1,307,407.69	\$	8,593,023.37 - 8,593,023.37	\$ \$	8,700,219.83 - 2,638.93 8,702,858.76	\$ 1,197,572.30
AG LEGAL SERVICES COST ALLOCATION FUND AGA 4240 REVENUE COLLECTIONS AGA 4240 APPROPRIATED ACTIVITY TOTAL FUND	\$	260,263.59	\$ \$	6,108,711.01 (45.26) 6,108,665.75	\$ \$	- 5,694,621.15 5,694,621.15	\$ 674,308.19
CITIZENS CLEAN ELECTION COMMISSION							
CITIZENS CLEAN ELECTION FUND ECA 2425 CIVIL AND CRIMINAL FINE SURCHARGES ECA 2425 DOR \$5 CHECK OFF BOX ECA 2425 QUALIFYING CONTRIBUTIONS ECA 2425 OTHER REVENUE ECA 2425 ADMINISTRATIVE AND ENFORCEMENT ECA 2425 VOTER EDUCATION ECA 2425 PUBLIC CAMPAIGN FUNDING TOTAL FUND	\$	32,099,174.10	\$	10,228,981.92 6,199,220.37 121,558.75 121,848.70 13,149.38 - - 16,684,759.12	\$	- - - 10,823,384.62 14,922,791.72 6,146,163.39 31,892,339.73	\$ 16,891,593.49
DEPARTMENT OF COMMERCE							
LOTTERY FUND EPA 2122 APPROPRIATED ACTIVITY TOTAL FUND	\$	28,043.26	\$ \$	237,869.16 237,869.16	\$ \$	202,720.10 202,720.10	\$ 63,192.32
COMMERCE WORKSHOPS EPA 2149 BUSINESS ATTRACTION MARKETING EPA 2149 STRATEGIC RESEARCH & INVESTMENT EPA 2149 OPERATIONS EPA 2149 INTEREST EARNINGS EPA 2149 GAAP REVENUE OFFSETS EPA 2149 INTERFUND TRANSFERSS TOTAL FUND	<u>\$</u>	121,636.30	\$	17,933.00 - 51,000.00 (137.92) 675.00 28,337.75 97,807.83	\$	16,100.00 1.12 109,514.11 - - 125,615.23	\$ 93,828.90
COMMERCE AND ECONOMIC DEVELOPMENT COMMISSION FUNDEPA2245STRATEGIC RESEARCH & INVESTMENTEPA2245INTEREST EARNINGSEPA2245CEDC FUND -NON APPROPRIATEDEPA2245APPROPRIATED ACTIVITYEPA2245INTERFUND TRANSFERSSEPA2245GAAP REVENUE OFFSETEPA2245GAAP EXPENDITURE OFFSETEPA2245GAAP EXPENDITURE OFFSET	\$	11,278,387.24	\$	4,186,419.38 (732.82) 22,222.20 27,796.41 18,005,339.82 (248,870.55) - 21,992,174.44	\$	44,912.64 - - 3,948,580.44 15,309,612.79 - 5,268,584.67 24,571,690.54	\$ 8,698,871.14

	FUND BALANCE JULY, 1 2010	REVENUES AND TRANSFERS IN	EXPENDITURES AND TRANSFERS OUT	FUND BALANCE JUNE 30, 2011	
RECYCLING FUND EPA 2289 BUSINESS ATTRACTION MARKETING TOTAL FUND	\$ 1,929.47	\$ (1,929.47) \$ (1,929.47)	\$ \$	<u> </u>	
OIL OVERCHARGE FUND EPA 3171 ENERGY PROGRAMS EPA 3171 INTEREST EARNINGS EPA 3171 INTERFUND TRANSFERSS EPA 3171 GAAP REVENUE OFFSET EPA 3171 GAAP EXPENDITURE OFFSET TOTAL FUND	\$ 1,155,824.38	\$ 15,883.42 (2,001.10) 2,883,433.51 4,103.42 - \$ 2,901,419.25	\$ 450,758.18 - 1,494,685.36 - 792.00 \$ 1,946,235.54	\$ 2,111,008.09	
COMMERCE DONATIONS FUND EPA 3189 BUSINESS ATTRACTION MARKETING EPA 3189 WORKFORCE & BUSINESS DEVELOPMENT EPA 3189 STRATEGIC RESEARCH & INVESTMENT EPA 3189 ENERGY PROGRAMS EPA 3189 OPERATIONS EPA 3189 INTEREST EARNINGS TOTAL FUND	\$ 582,489.05	\$ 14,206.75 43,173.14 578,360.00 46,000.00 (185.47) \$ 681,554.42	\$ 136,818.71 196,366.31 2,015.28 411,680.46 46,000.00 - \$ 792,880.76	\$ 471,162.71	
GOVERNOR'S OFFICE OF HIGHWAY SAFETY					
STATE HIGHWAY WORK ZONE SAFETY FUND GHA 2480 HIGHWAY SAFETY AWARENESS PROGRAMS TOTAL FUND	\$ 10,533.58	\$ 5,451.30 \$ 5,451.30	<u>\$</u> - \$-	\$ 15,984.88	
GOVERNOR'S OFFICE					
COUNTY FAIRS LIVESTOCK AGRICULTURE PROMOTION FUND GVA 2037 LIVESTOCK AND AGRICULTURE PROMOTION GVA 2038 NON-APPROP OTHER GOVERNMENTAL ACT TOTAL FUND		\$ 1,779,500.00 - - \$ 1,779,500.00	\$ 1,799,156.70 8.03 \$ 1,799,164.73	\$ 566,413.56	
DRUG TREATMENT AND EDUCATION FUND GVA 2277 PARENTS' COMMISSION ON DRUG EDUCATION TOTAL FUND	DN \$356,025.55	\$ 2,927,877.00 \$ 2,927,877.00	\$ 2,823,693.41 \$ 2,823,693.41	\$ 460,209.14	
PREVENTION OF CHILD ABUSE FUND GVA 2439 SPECIAL LICENSE PLATES DONATIONS TOTAL FUND	\$ 195,366.11	\$ 413,983.08 \$ 413,983.08	\$ 422,593.10 \$ 422,593.10	\$ 186,756.09	
ARIZONA DEPARTMENT OF HOUSING					
ARIZONA DEPARTMENT OF HOUSING PROGRAM FURHDA2200HPF PROGRAMS AND OPERATIONSHDA2200CASH TRANSFER TO GENERAL FUNDHDA2201HPF EMPLOYEE RECOGNITION PROGRAMTOTAL FUND	ND <u>\$ 1,844,608.71</u>	\$ 6,147,553.28 - 500.00 \$ 6,148,053.28	\$ 2,723,454.82 2,413,700.00 490.47 \$ 5,137,645.29	\$ 2,855,016.70	
HOUSING TRUST FUND HDA 2235 HTF CONTRACTS HDA 2235 HTF CONTRACTS HDA 2235 APPROPRIATED ACTIVITY HDA 2235 CASH TRANSFER TO GENERAL FUND TOTAL FUND	\$ 23,512,752.62	\$ (453.39) 11,199,407.90 - - - - - - - - - - - - - - - - - - -	\$ - 6,872,950.09 927,265.38 6,000,000.00 \$ 13,800,215.47	\$ 20,911,491.66	

ULY, 1 2010	BALANCE REVENUES AND EXPENDITURES AND 7, 1 2010 TRANSFERS IN TRANSFERS OUT			FUND BALANCE JUNE 30, 2011		
4,394,138.62	\$	- 3,935,077.66 - 3,935,077.66	\$	1,600,000.00 1,337,477.00 2,000,000.00 4,937,477.00	\$	3,391,739.28
\$ 642,345.89	\$	673,071.39 (4,973.77) 4,973.77 - - 673,071.39	\$	- 642,345.89 - 673,071.39 1,315,417.28	\$	
\$ 1,945,396.52	\$ \$	(1,999.14) (1,999.14)	\$ \$	1,943,397.38 1,943,397.38	\$	
\$ 1,895,837.68	\$ \$	(1,895,837.68) (1,895,837.68)	\$ \$		\$	
\$ 3,358,088.12	\$	2,631,631.10 5,020,405.42 2,261,628.00 139,462.64 - - 10,053,127.16	\$	- 2,337,751.56 6,416,993.94 462,200.00 9,216,945.50	\$	4,194,269.78
9,525,252.70	\$	11,317,531.63 913,476.51 2,722,899.23 473,009.30 2,153,416.93 10,156.80 226.00 17,590,716.40	\$	(6,099.23) - 912,880.67 2,766,718.90 495,896.23 10,647,332.07 - - 14,816,728.64	\$	12,299,240.46
\$ 303,915.10	\$	2,381,449.01 159,049.28 2,540,498.29	\$ \$	- 1,884,300.89 1,884,300.89	\$	960,112.50
\$ 416,048.09	\$	20,991.98 75,796.02 235,689.16 - 332,477.16	\$	846.06 - - 321,105.13 321,951.19	\$	426,574.06
\$ \$ NOR ME \$	SN \$ 4,394,138.62 \$ 642,345.89 \$ 1,945,396.52 \$ 1,895,837.68 \$ 1,895,837.68 \$ 3,358,088.12 IOR ME \$ 9,525,252.70 \$ 303,915.10	\$ 4,394,138.62 \$ \$ 4,394,138.62 \$ \$ 642,345.89 \$ \$ 642,345.89 \$ \$ 1,945,396.52 \$ \$ 1,945,396.52 \$ \$ 1,895,837.68 \$ \$ 3,358,088.12 \$ \$ 3,358,088.12 \$ \$ 3,358,088.12 \$ \$ 3,358,088.12 \$ \$ 3,358,088.12 \$ \$ 3,358,088.12 \$ \$ 3,358,088.12 \$ \$ 3,358,088.12 \$ \$ 3,358,088.12 \$ \$ 3,033,915.10 \$ \$ 303,915.10 \$ \$ 303,915.10 \$	N 3,935,077.66 \$ 4,394,138.62 \$ 3,935,077.66 \$ 673,071.39 (4,973.77) \$ 642,345.89 \$ 673,071.39 \$ 1,945,396.52 \$ (1,999.14) \$ 1,945,396.52 \$ (1,999.14) \$ 1,945,396.52 \$ (1,999.14) \$ 1,945,396.52 \$ (1,999.14) \$ 1,945,396.52 \$ (1,999.14) \$ 1,995,837.68 \$ (1,895,837.68) \$ 1,895,837.68 \$ (1,895,837.68) \$ 1,895,837.68 \$ (1,895,837.68) \$ 1,895,837.68 \$ (1,895,837.68) \$ 1,895,837.68 \$ (1,895,837.68) \$ 1,895,837.68 \$ (1,895,837.68) \$ 1,895,837.68 \$ (1,895,837.68) \$ 1,895,837.68 \$ (1,895,837.68) \$ 1,895,837.68 \$ (1,895,837.68) \$ 1,895,837.68 \$ (1,895,837.68) \$ 2,631,631.10 \$ (1,895,837.68) \$ 2,631,631.10 \$ (1,895,837.68) \$ 1,0053,127.16 \$ (1,395,837.68) \$ 10,053,127.16 \$ (1,395,837.68) \$ 10,053,127.16 \$ (2,631,631.10) \$ 10,053,127.16 \$ (2,631,631.10) \$ 10,053,127.16 \$ (2,631	$\begin{array}{c c c c c c c c c c c c c c c c c c c $	$\begin{array}{c ccccccccccccccccccccccccccccccccccc$	$\begin{array}{c ccccccccccccccccccccccccccccccccccc$

	FUND BALANCE JULY, 1 2010	REVENUES AND TRANSFERS IN	EXPENDITURES AND TRANSFERS OUT	FUND BALANCE JUNE 30, 2011
DRUG TREATMENT AND EDUCATION FUND SPA 2277 DRUG EDUCATION PROGRAMS SPA 2277 APPROPRIATED ACTIVITY TOTAL FUND	<u>\$ 1,073,523.51</u>	\$ 8,304,907.02 32,988.75 \$ 8,337,895.77	\$ 6,855,713.26 531,100.00 \$ 7,386,813.26	\$ 2,024,606.02
STATE AID TO THE COURTS FUND SPA 2446 INTEREST EARNINGS SPA 2446 APPROPRIATED ACTIVITY TOTAL FUND	<u>\$ 148,713.07</u>	\$ 3,059.84 2,765,615.87 \$ 2,768,675.71	\$ - 2,702,231.00 \$ 2,702,231.00	\$ 215,157.78
ALTERNATIVE DISPUTE RESOLUTION FUND SPA 3245 COUNTIES - REVENUE COLLECTOR SPA 3245 ALTERNATIVE DISPUTE RESOLUTION PROG SPA 3245 INTEREST EARNINGS SPA 3245 CASH TRANSFER TO GENERAL FUND TOTAL FUND	RAMS \$ 319,435.45	\$ 376,642.53 1,233.40 2,335.72 - \$ 380,211.65	\$ - 158,022.99 - 74,700.00 \$ 232,722.99	\$ 466,924.11
SUPERIOR COURT				
SUPREME COURT CJEF DISBURSEMENTSSPA2075SUPREME COURT REVENUE COLLECTIONSSPA2075DRUG CONTROL SYSTEM IMPROVEMENTSSPA2076APPROPRIATED ACTIVITYSPA2075CASH TRANSFER TO GENERAL FUNDTOTAL FUND	\$ 3,358,088.12	\$ 7,652,036.52 2,261,628.00 139,462.64 - \$ 10,053,127.16	\$ - 2,337,751.56 6,416,993.94 462,200.00 \$ 9,216,945.50	\$ 4,194,269.78
GRANTSSPA2084SUPREME COURT OTHER FUNDSSPA2084COUNTIES - REVENUE COLLECTORSPA2084MUNICIPAL COURT SURCHARGESPA2084JUDICIAL FEDERAL GRANTSSPA2084JUDICIAL STATE & PRIVATE GRANTS-SUPERSPA2084JUDICIAL STATE & PRIVATE GRANTS-SUPERSPA2084INTEREST EARNINGSSPA2084GAAP REVENUE OFFSETTOTAL FUND		<pre>\$ - 11,317,531.63 913,476.51 2,722,899.23 473,009.30 2,153,416.93 10,156.80 226.00 \$ 17,590,716.40</pre>	\$ (6,099.23) - 912,880.67 2,766,718.90 495,896.23 10,647,332.07 - - - \$ 14,816,728.64	\$ 12,299,240.46
DRUG TREATMENT AND EDUCATION FUND SPA 2277 DRUG EDUCATION PROGRAMS SPA 2277 APPROPRIATED ACTIVITY TOTAL FUND	\$ 1,073,523.51	\$ 8,304,907.02 32,988.75 \$ 8,337,895.77	\$ 6,855,713.26 531,100.00 \$ 7,386,813.26	\$ 2,024,606.02
PHOTO ENFORCEMENT FUND SPA 2390 APPROPRIATED ACTIVITY SPA 2390 CASH TRANSFER TO GENERAL FUND TOTAL FUND	\$ 2,709,717.79	\$ 1,403,651.16 - \$ 1,403,651.16	\$ 2,692,971.93 1,400,000.00 \$ 4,092,971.93	\$ 20,397.02
SECRETARY OF STATE				
NOTARY BOND FUND STA 2387 NOTARY BOND STA 2387 CASH TRANSFER TO GENERAL FUND STA 2388 NOTARY BOND EXPENDITURES TOTAL FUND	\$ 101,552.57	\$ 127,880.77 - 26,364.32 \$ 154,245.09	\$ 82,354.76 57,400.00 69,069.89 \$ 208,824.65	\$ 46,973.01

		IND BALANCE		EVENUES AND RANSFERS IN		ENDITURES AND	IND BALANCE UNE 30, 2011
STANDING POLITICAL COMMITTEE ADMIN FUND STA 2426 CAMPAIGN FINANCE LAW ADMINISTRATION TOTAL FUND	\$	46,314.14	\$ \$	14,103.93 14,103.93	\$ \$	45,363.82 45,363.82	\$ 15,054.25
HEALTH CARE DIRECTIVES REGISTRY FUND STA 2508 ADVANCED DIRECTIVES REGISTRY ADMIN TOTAL FUND	\$	320.96	\$ \$	-	\$ \$	320.95 320.95	\$ 0.01
ELECTION TRAINING FUND STA 2521 ELECTION CERTIFICATION TRAINING TOTAL FUND	\$		\$ \$	300.00 300.00	\$ \$	-	\$ 300.00
STATE TREASURER							
STATE TREASURER OPERATING FUND TRA 3795 APPROPRIATED ACTIVITY TOTAL FUND	\$		\$ \$	2,513,082.29 2,513,082.29	\$ \$	2,512,671.66 2,512,671.66	\$ 410.63
HEALTH AND WELFARE							
DEPARTMENT OF ECONOMIC SECURITY							
SPECIAL ADMINISTRATION FUND DEA 2066 APPROPRIATED ACTIVITY TOTAL FUND	\$	603,137.97	\$ \$	1,545,382.45 1,545,382.45	\$ \$	1,793,566.48 1,793,566.48	\$ 354,953.94
DEPT OF MENTAL RETARDATION CAP INV FUND DEA 2093 DIVISION OF DEVELOPMENTAL DISABILITIES TOTAL FUND	\$	189,677.93	\$ \$	53,525.00 53,525.00	\$ \$		\$ 243,202.93
DOMESTIC VIOLENCE SHELTER FUND DEA 2160 APPROPRIATED ACTIVITY TOTAL FUND	\$	394,280.88	\$ \$	2,765,253.84 2,765,253.84	\$ \$	2,220,166.50 2,220,166.50	\$ 939,368.22
CHILD ABUSE PREVENTION FUND DEA 2162 APPROPRIATED ACTIVITY TOTAL FUND	\$	1,951,208.99	\$	702,209.90 702,209.90	\$ \$	118,300.00 118,300.00	\$ 2,535,118.89
CHILDREN AND FAMILY SERVICES TRAINING PROGRAM FUND DEA 2173 APPROPRIATED ACTIVITY			\$	118,760.06	\$	57,154.25	
DEA 2173 INTERFUND TRANSFERS TOTAL FUND	\$	163,217.36	\$	- 118,760.06	\$	48,873.66 106,027.91	\$ 175,949.51
CHILD PASSENGER RESTRAINT FUND DEA 2192 DIVISION OF BENEFITS AND MED ELIGIBILITY TOTAL FUND	(\$	15,586.09	\$	180,114.57 180,114.57	\$	116,018.74 116,018.74	\$ 79,681.92
PUBLIC ASSISTANCE COLLECTIONS FUND DEA 2217 APPROPRIATED ACTIVITY DEA 2217 INTERFUND TRANSFERS			\$	6,000.00 -	\$	292,589.81 0.31	
TOTAL FUND	\$	296,994.27	\$	6,000.00	\$	292,590.12	\$ 10,404.15
SPINAL AND HEAD INJURIES TRUST FUND DEA 2335 APPROPRIATED ACTIVITY TOTAL FUND	\$	920,687.86	\$ \$	2,665,820.77 2,665,820.77	\$ \$	2,827,723.90 2,827,723.90	\$ 758,784.73
NEIGHBORS HELPING NEIGHBORS DEA 2348 DIVISION OF AGING AND COMMUNITY SERVI TOTAL FUND	CES \$	122,306.83	\$	33,099.43 33,099.43	\$ \$	62,385.55 62,385.55	\$ 93,020.71

		ND BALANCE ULY, 1 2010		EVENUES AND RANSFERS IN		ENDITURES AND ANSFERS OUT	IND BALANCE UNE 30, 2011
SPECIAL OLYMPICS TAX REFUND FUND DEA 3207 DDD SPECIAL OLYMPICS 700 TOTAL FUND	\$	43,653.00	\$ \$	72,927.89 72,927.89	\$ \$	107,514.89 107,514.89	\$ 9,066.00
COMMISSION FOR DEAF AND HARD OF HEARING							
TELECOMMUNICATION FUND FOR THE DEAF DFA 2047 REVENUE COLLECTIONS DFA 2047 APPROPRIATED ACTIVITY DFA 2047 CASH TRANSFER TO GENERAL FUND TOTAL FUND	\$	2,356,061.79	\$ \$	6,475,134.45 - - 6,475,134.45	\$	3,286,868.86 1,982,700.00 5,269,568.86	\$ 3,561,627.38
COMMISSION FOR THE DEAF AND HARD OF HEARIN	(\$	11,145.76	\$		\$		\$ 11,145.76
BIOMEDICAL RESEARCH COMMISSION							
HEALTH RESEARCH FUND DIA 2096 HEALTH RESEARCH TOTAL FUND	\$	2,427,578.82	\$	8,498,253.37 8,498,253.37	\$ \$	7,469,833.98 7,469,833.98	\$ 3,455,998.21
DEPARTMENT OF ENVIRONMENTAL QUALITY							
EMISSIONS INSPECTION FUNDEVA2220REVENUE COLLECTIONS (APPROP FUNDS)EVA2220APPROPRIATED ACTIVITYEVA2220CASH TRANSFER TO GENERAL FUNDEVA2220GAAP EXPENDITURE OFFSETTOTAL FUND	\$	3,239,239.31	\$	36,338,746.69 - - 36,338,746.69	\$	- 24,611,898.07 8,449,700.00 (395,000.00) 32,666,598.07	\$ 6,911,387.93
HAZARDOUS WASTE MANAGEMENT FUND EVA 3330 REVENUE COLLECTIONS (APPROP FUNDS) EVA 3330 APPROPRIATED ACTIVITY TOTAL FUND	\$	845,487.38	\$	1,213,258.36 - 1,213,258.36	\$ \$	- 1,089,389.21 1,089,389.21	\$ 969,356.53
INTERGOVERNMENTAL AGREEMENTS FUND	\$	12,933.85	\$	-	\$	-	\$ 12,933.85
WATER QUALITY ASSURANCE REVOLVING FUND EVA 3640 WQARF PRIORITY SITES EVA 3660 REVENUE COLLECTIONS I (NON-APPROP FU EVA 4000 WQARF REMEDIATION EVA 4000 REVENUE COLLECTIONS I (NON-APPROP FU EVA 4000 CASH TRANSFER TO GENERAL FUND EVA 4010 WQARF PRIORITY SITES EVA 4010 REVENUE COLLECTIONS I (NON-APPROP FU EVA 4000 GAAP EXPENDITURE OFFSET TOTAL FUND	NDS)		\$	30,000.00 - 11,593,635.81 - 3,695,572.08 - 15,319,207.89	\$	21,559.45 - 5,714,749.30 3,585,000.00 371,300.00 3,435,983.77 - 75,000.00 13,203,592.52	\$ 7,175,795.10
SMALL WATER SYSTEM FUND	\$	2.41	\$	-	\$	-	\$ 2.41
AIR QUALITY FUND EVA 2000 REVENUE COLLECTIONS (APPROP FUNDS) EVA 2240 REVENUE COLLECTIONS (APPROP FUNDS) EVA 2000 APPROPRIATED ACTIVITY EVA 2000 INTERFUND TRANSFERS TOTAL FUND	\$	365,374.09	\$	8,022,324.46 124.75 952.97 - 8,023,402.18	\$	- 4,169,939.55 2,124,400.00 6,294,339.55	\$ 2,094,436.72

		ND BALANCE JLY, 1 2010		EVENUES AND RANSFERS IN		ENDITURES AND ANSFERS OUT		ND BALANCE JNE 30, 2011
CLEAN WATER REVOLVING FUND EVA 4316 REVENUE COLLECTIONS (APPROP FUNDS) EVA 4316 APPROPRIATED ACTIVITY			\$	3,968,315.42 153,114.02	\$	- 4,162,500.74		
TOTAL FUND	\$	281,933.56	\$	4,121,429.44	\$	4,162,500.74	\$	240,862.26
UNDERGROUND STORAGE TANK REVOLVING EVA 3401 WASTE PROGRAMS			\$	-	\$	439,468.87		
EVA 3401 ADEQ UST EVA 3401 REVENUE COLLECTIONS I (NON-APPROP FU	NDS)			- 645,356.90		(25.00)		
EVA 3406 WASTE PROGRAMS EVA 3406 REVENUE COLLECTIONS I (NON-APPROP FU EVA 3407 WASTE PROGRAMS	NDS)			- 14,654,839.88 -		9,010,795.44 3,390,000.00 13,616,635.23		
EVA 3407 REVENUE COLLECTIONS I (NON-APPROP FU EVA 3450 WASTE PROGRAMS EVA 3450 REVENUE COLLECTIONS I (NON-APPROP FU	,			17,691,252.96 - 2,633.64		- 337,067.01		
EVA 2271A CASH TRANSFER TO GENERAL FUND EVA 3406 GAAP EXPENDITURE OFFSET	,			-		6,847,900.00 (1,290,000.00)		
TOTAL FUND	\$ 1	1,378,957.55	\$	32,994,083.38	\$	32,351,841.55	\$	12,021,199.38
RECYCLING FUND EVA 3242 REVENUE COLLECTIONS (APPROP FUNDS)			\$	1,894,984.94	\$	-		
EVA 3242 CASH TRANSFER TO GENERAL FUND TOTAL FUND	\$	1,745.82	\$	- 1,894,984.94	\$	1,576,800.00 1,576,800.00	\$	319,930.76
VOLUNTARY LAWN AND GARDEN								
EQUIPMENT EMISSIONS REDUCTION FUND	\$	1,658.94	\$	-	\$	-	\$	1,658.94
MONITORING ASSISTANCE FUND EVA 4220 WATER QUALITY PROGRAMS			\$	-	\$	663,180.99		
EVA 4220 REVENUE COLLECTIONS I (NON-APPROP FU EVA 4220 CASH TRANSFER TO GENERAL FUND	NDS)			1,008,213.00		- 427,400.00		
TOTAL FUND	\$	740,606.77	\$	1,008,213.00	\$	1,090,580.99	\$	658,238.78
PERMIT ADMINISTRATION FUND EVA 2200 REVENUE COLLECTIONS (APPROP FUNDS)			\$	8,399,152.98	\$	-		
EVA 2200 APPROPRIATED ACTIVITY EVA 2200 CASH TRANSFER TO GENERAL FUND				102,872.29 -		5,207,936.47 2,198,100.00		
TOTAL FUND	\$	1,104,398.40	\$	8,502,025.27	\$	7,406,036.47	\$	2,200,387.20
VOLUNTARY VEHICLE REPAIR RETROFIT PROGRAM FUND					•			
EVA 2365 REVENUE COLLECTIONS I (NON-APPROP FU EVA 2365 CASH TRANSFER TO GENERAL FUND	NDS)		\$	1,007,288.34 -	\$	- 747,200.00		
TOTAL FUND	\$	-	\$	1,007,288.34	\$	747,200.00	\$	260,088.34
INSTITUTIONAL AND ENGINEERING CONTROL FUND EVA 4240 WASTE PROGRAMS EVA 4240 REVENUE COLLECTIONS II(NON-APPROP FU			\$	-	\$	8,981.23		
EVA 4240 CASH TRANSFER TO GENERAL FUND		120 594 69	¢	9,245.40 37,300.00	¢	- 168,242.73	¢	(02.99)
TOTAL FUND	\$	130,584.68	\$	46,545.40	\$	177,223.96	\$	(93.88)
VOLUNTARY REMEDIATION FUND EVA 4230 WASTE PROGRAMS EVA 4230 REVENUE COLLECTIONS II(NON-APPROP FU	NDS)		\$	- 251,887.27	\$	168,703.18 -		
EVA 4230 CASH TRANSFER TO GENERAL FUND TOTAL FUND	\$	564,854.74	\$	- 251,887.27	\$	333,900.00 502,603.18	\$	314,138.83

	FUND BALANCE JULY, 1 2010		EVENUES AND RANSFERS IN		ENDITURES AND	-	IND BALANCE JNE 30, 2011
SPECIFIC SITE JUDGMENT FUNDEVA 3013REVENUE COLLECTIONS II(NON-APPROP FLEVA 3014REVENUE COLLECTIONS II(NON-APPROP FLEVA 3120REVENUE COLLECTIONS II(NON-APPROP FLEVA 3510REVENUE COLLECTIONS II(NON-APPROP FLEVA 3510CASH TRANSFER TO GENERAL FUNDEVA 3810WASTE PROGRAMS	JNDS) JNDS)	\$	82,909.35 83,448.82 43,307.79 - - -	\$	- - (640,000.00) 40,000.00 12,521.16		
EVA 3810 REVENUE COLLECTIONS II(NON-APPROP FL EVA 3810 CASH TRANSFER TO GENERAL FUND EVA 3510 GAAP EXPENDITURE OFFSET	JNDS)		-		249,290.36 40,000.00 600,000.00		
TOTAL FUND	\$ 2,146,065.18	\$	209,665.96	\$	301,811.52	\$	2,053,919.62
SOLID WASTE FEE FUND EVA 3110 REVENUE COLLECTIONS (APPROP FUNDS) EVA 3110 APPROPRIATED ACTIVITY TOTAL FUND	\$ 6,654.37	\$ \$	1,399,492.19 347,000.00 1,746,492.19	\$ \$	- 1,519,513.25 1,519,513.25	\$	233,633.31
USED OIL FUND EVA 3500 REVENUE COLLECTIONS (APPROP FUNDS) EVA 3500 APPROPRIATED ACTIVITY		\$	296.16 -	\$	- 13,131.87		
TOTAL FUND	\$ 54,224.36	\$	296.16	\$	13,131.87	\$	41,388.65
WATER QUALITY FEE FUND EVA 4100 REVENUE COLLECTIONS (APPROP FUNDS) EVA 4100 APPROPRIATED ACTIVITY		\$	5,237,723.48 -	\$	- 5,195,658.36		
TOTAL FUND	\$ 459,797.48	\$	5,237,723.48	\$	5,195,658.36	\$	501,862.60
ARIZONA HEALTH CARE COST CONTAINMENT SYST	EM						
TOBACCO TAX AND HEALTH CARE FUND HCA 1306 TOBACCO TAX & HEALTH CARE FUND HCA 1306 INTEREST EARNINGS HCA 1306 APPROPRIATED ACTIVITY		\$	76,027,583.75 1,491.98	\$	35,519,923.71 - 38,295,750.00		
TOTAL FUND	\$ 2,836,796.51	\$	76,029,075.73	\$	73,815,673.71	\$	5,050,198.53
TOBACCO PRODUCTS TAX FUND HCA 1304 TOBACCO PRODUCTS TAX EHS HCA 1304 INTEREST EARNINGS HCA 1303 TOBACCO PRODUCTS TAX FUND-204 PROTE HCA 1310A APPROPRIATED ACTIVITY TOTAL FUND	ECTION \$ 266,619.30	\$	19,913,809.28 5,832.44 42,511,166.98 - 62,430,808.70	\$	691,298.77 - 2,386,461.16 59,590,800.00 62,668,559.93	\$	28,868.07
FEDERAL GRANT FUNDHCA 2000CMS MEDICAID HEALTH INFO XCHG UTILITYHCA 2000CENTER FOR MEDICARE & MEDICAID SVCSHCA 2000HEALTH INSURANCE EXCHANGE 937719HCA 2000ADHS ASIIS IMMUNIZATION REGISTRYHCA 2000COUNTY SERVICE AGREEMENT MISC TRANSHCA 2000DISPROPORTIONATE SHARE HOSPITAL PRO TOTAL FUND	SACTS		(27,283.58) 1,412,698.64 140,925.00 49,317.59 116,243,661.40 6,643,817.24 124,463,136.29	\$	(27,283.58) 1,479,708.19 140,925.00 49,317.59 116,392,555.61 6,643,817.24 124,679,040.05	\$	(170,166.15)
STATEWIDE DONATIONS HCA 2025 EMPLOYEE RECOGNITION COMMITTEE HCA 2025 REVOLVING FUND TOTAL FUND	\$ 15,217.11	\$	6,960.10 - 6,960.10	\$	12,757.18 200.00 12,957.18	\$	9,220.03
INTERGOVERNMENTAL SERVICE FUND HCA 2439 HAPA HCA 2442 HAPA-ASA3 HCA 2442 INTEREST EARNINGS		\$	294,480.00 6,807,795.85 6,656.94	\$	(474,079.00) 6,452,717.89 -		
HCA 2439 APPROPRIATED ACTIVITY TOTAL FUND	\$ 1,249,620.83	\$	- 7,108,932.79	\$	653,500.00 6,632,138.89	\$	1,726,414.73

	FUND BALANCE JULY, 1 2010	REVENUES AND TRANSFERS IN	EXPENDITURES AND TRANSFERS OUT	FUND BALANCE JUNE 30, 2011
TRAUMA AND EMERGENCY SERVICES FUND HCA 2494 TRIBAL GAMING TRAUMA & EMERGENCY SE HCA 2494 INTEREST EARNINGS		\$ 19,393,760.97 19,222.48	\$ 16,505,245.40	¢ 0.005.000.00
TOTAL FUND	\$ 5,377,891.81	\$ 19,412,983.45	\$ 16,505,245.40	\$ 8,285,629.86
HOSPITAL LOAN RESIDENCY FUND HCA 2532 HOSPITAL LOAN RESIDENCY PROGRAM HCA 2532 GAAP REVENUE OFFSET TOTAL FUND	\$ 900,000.00	\$ 100,000.00 (100,000.00) \$ -	\$	\$ 900,000.00
THIRD PARTY LIABILITY FUND HCA 3791 THIRD PARTY LIABILITY HCA 3791 INTEREST EARNINGS HCA 3791 CASH TRANSFER TO GENERAL FUND TOTAL FUND	\$ 731,168.67	\$ 8,624,921.82 3,118.92 - \$ 8,628,040.74	\$ 7,728,699.69 - 711,700.00 \$ 8,440,399.69	\$ 918,809.72
SERVICE FEES INCREASE FUND HCA 1050 APPROPRIATED ACTIVITY TOTAL FUND	\$ 53,605.24	\$ (200.00) \$ (200.00)	\$ 52,334.27 \$ 52,334.27	\$ 1,070.97
DEPARTMENT OF HEALTH SERVICES				
TOBACCO TAX AND HEALTH CARE FUNDHSA 1308INVESTMENT EARNINGSHSA 1308TOBACCO TAX & HEALTH CAREHSA 1344APPROPRIATED ACTIVITYTOTAL FUND	\$ 7,310,268.21	\$ 18,211,221.82 - 35,153,052.59 \$ 53,364,274.41	<pre>\$ 15,184,511.43 937,108.14 35,555,514.93 \$ 51,677,134.50</pre>	\$ 8,997,408.12
HEALTH SERVICES LICENSING FUND HSA 1995 DEPOSITS FOR ADHS HSA 1995 APPROPRIATED ACTIVITY TOTAL FUND	<u>\$ 1,587,197.08</u>	\$ 7,724,015.00 368,195.76 \$ 8,092,210.76	\$- 7,963,634.58 \$7,963,634.58	\$ 1,715,773.26
POISON CONTROL FUND	\$ 40.80	\$-	\$-	\$ 40.80
EMERGENCY MEDICAL SERVICES OPERATING FUND HSA 2171 DEPOSITS FOR ADHS HSA 2171 APPROPRIATED ACTIVITY TOTAL FUND	\$ 548,759.07	\$ 5,925,050.24 - \$ 5,925,050.24	\$ - 4,148,435.77 \$ 4,148,435.77	\$ 2,325,373.54
NEWBORN SCREENING PROGRAM FUND HSA 2184 NEWBORN SCREENING PROGRAM HSA 2184 APPROPRIATED ACTIVITY TOTAL FUND	\$ 370,580.99	\$ 5,381,583.89 650,804.86 \$ 6,032,388.75	\$- 5,031,360.32 \$5,031,360.32	\$ 1,371,609.42
SUBSTANCE ABUSE SERVICES FUND HSA 2227 DEPOSITS FOR ADHS HSA 2319 DEPOSITS FOR ADHS HSA 2227A APPROPRIATED ACTIVITY TOTAL FUND	\$ 1,374,347.74	\$ 1,717,928.55 1,137,220.31 - \$ 2,855,148.86	\$ - 2,250,000.00 \$ 2,250,000.00	\$ 1,979,496.60
NURSING CARE INST RESIDENT PROTECTION REVOLVING FUND HSA 2329 NURSING CARE REVOLVING FUND TOTAL FUND	\$ 465,662.79	\$ 719,758.39 \$ 719,758.39	\$	\$ 1,185,421.18
RISK ASSESSMENT FUND HSA 2427 CASH TRANSFER TO GENERAL FUND HSA 2427 DEQ/RISK ASSESSMENT TOTAL FUND	\$ 3,673.87	\$ 86,156.19 \$86,156.19	\$ 500.00 15,937.69 \$ 16,437.69	\$ 73,392.37

		D BALANCE LY, 1 2010		VENUES AND ANSFERS IN		NDITURES AND		ND BALANCE NE 30, 2011
BREAST AND CERVICAL CANCER SPECIAL PLATE HSA 3011 ADOT DONATE BREAST CERVICAL CANCER I TOTAL FUND	PLATE \$	391,648.63	\$ \$	198,050.00 198,050.00	\$	189,780.24 189,780.24	\$	399,918.39
SMOKE-FREE ARIZONA FUND								
HSA 2541 PROP 201 SMOKE FREE ARIZONA ACT TOTAL FUND	\$	313,965.63	\$ \$	3,070,863.33 3,070,863.33	\$ \$	2,672,758.45 2,672,758.45	\$	712,070.51
MEDICAL MARIJUANA FUND								
HSA 2544 DEPOSITS FOR ADHS			\$	956,797.42	\$	-		
HSA 2544 PROP 203 AZ MEDICAL MARIJUANA ACT				(2,784.00)		655,719.57		
TOTAL FUND	\$	-	\$	954,013.42	\$	655,719.57	\$	298,293.85
DHS DONATIONS								
HSA 3010 ASH PATIENT BENEFIT FUND			\$	106,535.71	\$	103,695.97		
HSA 3010 SEXUALLY VIOLENT PERSON RESIDENT WEL	FARE		+	5,203.49	•	2,379.74		
HSA 3010 DR LOUIS RESTRICTED DONATIONS				302.00		-		
HSA 3010 CRS SPECIAL DONATIONS				1,128.91		296,597.25		
HSA 3010 CHOLESTEROL STANDARDS				92.58		-		
HSA 3010 DIETETIC EDUCATION				39.73		-		
HSA 3010 MC DONALD DONATIONS				68.13		-		
HSA 3010 TECHNICIAN EDUCATION				4.44		-		
HSA 3010 DENTAL PROGRAM DONATIONS				3.49		-		
HSA 3010 NICP DONATIONS HSA 3010 HONEYWELL DONATIONS				81.97		-		
HSA 3010 PUBLIC HEALTH WEEK				94.07 36.13		-		
HSA 3010 ASARCO DONATIONS				287.12		-		
HSA 3010 STATE HOSPITAL DONATIONS				4,270.71		2,140.17		
HSA 3010 STATE HOSPITAL SECC DONATIONS				434.68		_,		
HSA 3010 MARCH OF DIMES AZ CHAPTER DONATIONS				-		256.55		
HSA 3010 AZDHS DONATIONS ACCOUNTS				17,435.00		2,000.00		
HSA 3010 SAFE KIDS CAMPAIGN AZ COALITION				-		1,150.00		
HSA 3010 EDUCATION TO IMPROVE DATA COLLECTION	I EMS			-		225.29		
HSA 3010 DENTAL SEALANT PROGRAM FOR MOHAVE				-		3,575.00		
HSA 3010 DENTAL SEALANT PROGRAM FOR MARICOP		(-		12,194.00		
HSA 3010 ACS MAKING STRIDES AGAINST BREAST CAI	NCER			-		5,804.67		
HSA 3010 COLON CANCER ALLIANCE				24,061.84		468.42		
HSA 3010 HEALTHY PEOPLE 2020 PROJECT HSA 3010 EATING SMART FROM THE START				7,000.00 1,500.00		80.04 997.16		
HSA 3010 ASTHO HEALTH IMPACT ASSESSMENT				7,500.00		7,000.00		
HSA 3010 THOMSON REUTERS HCUP				5,000.00		1,492.19		
HSA 3010 NAPHSIS EVVE				28,878.45		-		
TOTAL FUND	\$	972,691.04	\$	209,958.45	\$	440,056.45	\$	742,593.04
ENVIRONMENTAL LABORATORY LICENSURE REVOLVING FUND HSA 3017 APPROPRIATED ACTIVITY			\$	827,737.58	\$	715,314.33		
TOTAL FUND	\$	479,169.48	\$	827,737.58	\$	715,314.33	\$	591,592.73
CHILD FATALITY REVIEW FUND HSA 3036 DEPOSITS FOR ADHS HSA 3036 APPROPRIATED ACTIVITY			\$	304,444.50 -	\$	99,100.00		
TOTAL FUND	\$	208,256.92	\$	304,444.50	\$	99,100.00	\$	413,601.42
MEDICAL SERVICES STABILIZATION FUND HSA 1339 PRIOR YEAR ADJUSTMENT			\$	_	\$	76.13		
TOTAL FUND	\$	76.13	\$	-	\$	76.13	\$	-
	<u> </u>		<u> </u>				<u> </u>	

	FUND BALANCE JULY, 1 2010		EVENUES AND RANSFERS IN		ENDITURES AND	-	IND BALANCE UNE 30, 2011
PIONEERS' HOME							
 ARIZONA PIONEERS HOME FUND PIA 3143 INTEREST EARNINGS PIA 3143 SPECIAL DONATIONS PIA 3144 SPECIAL DONATIONS TOTAL FUND 	\$ 86,331.19	\$	174.70 1,321.68 39,225.00 40,721.38	\$ \$	3,739.97 29,684.97 33,424.94	\$	93,627.63
DEPARTMENT OF VETERANS SERVICES							
STATE VETERANS CONSERVATORSHIP FUND VSA 2077 VETERANS CONSERVATORSHIP-REV COLLE VSA 2077 APPROPRIATED ACTIVITY TOTAL FUND	CTOR \$ 205,429.83	\$	610,368.05 - 610,368.05	\$ \$	- 607,596.93 607,596.93	\$	208,200.95
MILITARY FAMILY RELIEF FUND VSA 2339 MILITARY FAMILY RELIEF DONATIONS VSA 2339 INTERFUND TRANSFERS TOTAL FUND	\$ 2,133,729.35	\$ \$	1,030,722.53 - 1,030,722.53	\$ \$	233,430.77 269,160.96 502,591.73	\$	2,661,860.15
SOUTHERN AZ VETERANS CEMETERY TRUST VSA 2499 SO AZ VETERANS' CEMETERY OPERATIONS TOTAL FUND INSPECTION AND REGULATION	\$ 52,846.20	\$ \$	126,003.46 126,003.46	\$ \$	98,652.83 98,652.83	\$	80,196.83
BOARD OF ACCOUNTANCY							
BOARD OF ACCOUNTANCY FUND ABA 2001 REVENUE COLLECTIONS ABA 2011 APPROPRIATED ACTIVITY TOTAL FUND	\$ 1,126,776.96	\$ \$	1,763,008.47 - 1,763,008.47	\$ \$	- 1,497,926.89 1,497,926.89	\$	1,391,858.54
RADIATION REGULATORY AGENCY							
STATE RADIOLOGIC TECHNOLOGIST CERTIFICATION AEA 2061 REVENUE COLLECTIONS AEA 2061 APPROPRIATED ACTIVITY TOTAL FUND	N FUND \$ 106,263.64	\$ \$	240,620.30 - 240,620.30	\$ \$	- 269,890.96 269,890.96	\$	76,992.98
LASER SAFETY FUND AEA 2388 REVENUE COLLECTIONS TOTAL FUND	\$ -	\$ \$	14,295.00 14,295.00	\$ \$	-	\$	14,295.00
ARIZONA DEPARTMENT OF AGRICULTURE							
SERVICE FEES INCREASE FUND AHA 1050 SERVICE FEES INCREASE FUND AHA 1050 APPROPRIATED ACTIVITY TOTAL FUND	\$ 1,376.81	\$ \$	185,250.00 185,250.00	\$ \$	185,889.03 185,889.03	\$	737.78
AGRICULTURAL CONSULTING TRAINING FUND AHA 1239 AGRICULTURAL CONSULTATION AND TRAIN TOTAL FUND	ING \$65,330.30	\$ \$	-	\$ \$	15,595.14 15,595.14	\$	49,735.16
COMMERCIAL FEED FUND AHA 2012 APPROPRIATED ACTIVITY TOTAL FUND	\$ 146,604.32	\$ \$	274,302.74 274,302.74	\$ \$	304,690.80 304,690.80	\$	116,216.26

		ND BALANCE JLY, 1 2010		EVENUES AND RANSFERS IN		NDITURES AND	-	IND BALANCE JNE 30, 2011
COTTON RESEARCH AHA 2013 COTTON COUNCIL AHA 2013 INTEREST EARNINGS			\$	2,399,204.29 3,878.86	\$	1,683,149.12		
TOTAL FUND	\$	389,474.40	\$	2,403,083.15	\$	- 1,683,149.12	\$	1,109,408.43
STATE EGG INSPECTION FUND AHA 2022 EGG INSPECTION (USDA COOP AGREEMENT	Г)		\$	337,372.71	\$	-		
AHA 2022 APPROPRIATED ACTIVITY TOTAL FUND	\$	355,145.12	\$	388,527.13 725,899.84	\$	795,929.23 795,929.23	\$	285,115.73
PESTICIDE FUND AHA 2051 APPROPRIATED ACTIVITY			\$	501,888.65	\$	498,566.88		
TOTAL FUND	\$	155,295.32	\$	501,888.65	\$	498,566.88	\$	158,617.09
DANGEROUS PLANTS, PESTS, AND DISEASES FUND AHA 2054 APPROPRIATED ACTIVITY TOTAL FUND	\$	172,429.88	\$ \$	73,419.16 73,419.16	\$ \$	138,090.00 138,090.00	\$	107,759.04
SEED LAW FUND AHA 2064 APPROPRIATED ACTIVITY TOTAL FUND	\$	129,290.14	\$ \$	9,826.99 9,826.99	\$ \$	55,000.00 55,000.00	\$	84,117.13
LIVESTOCK CUSTODY FUND AHA 2065 APPROPRIATED ACTIVITY TOTAL FUND	\$	95,185.95	\$ \$	114,104.32 114,104.32	\$ \$	73,439.30 73,439.30	\$	135,850.97
FERTILIZER MATERIALS FUND AHA 2081 APPROPRIATED ACTIVITY TOTAL FUND	\$	140,987.72	\$ \$	254,777.86 254,777.86	\$ \$	311,832.00 311,832.00	\$	83,933.58
BEEF COUNCIL FUND AHA 2083 ANIMAL DISEASE, OWNERSHIP & WELFARE I TOTAL FUND	PROT \$	10,549.65	\$ \$	268,039.42 268,039.42	\$ \$	267,450.70 267,450.70	\$	11,138.37
ARIZONA FEDERAL-STATE INSPECTION FUND AHA 2113 FRESH PRODUCE STANDARDIZATION TOTAL FUND	\$	1,698,865.20	\$ \$	3,549,626.34 3,549,626.34	\$ \$	3,307,360.59 3,307,360.59	\$	1,941,130.95
ARIZONA GRAIN RESEARCH FUND AHA 2201 ARIZONA GRAIN COUNCIL TOTAL FUND	\$	71,726.92	\$ \$	119,448.95 119,448.95	\$ \$	166,792.73 166,792.73	\$	24,383.14
ARIZONA ICEBERG LETTUCE RESEARCH AHA 2259 AZ ICEBERG LETTUCE RESEARCH COUNCIL TOTAL FUND	\$	50,131.60	\$	93,293.10 93,293.10	\$ \$	127,621.45 127,621.45	\$	15,803.25
CITRUS, FRUIT, AND VEGETABLE REVOLVING FUND AHA 2260 APPROPRIATED ACTIVITY TOTAL FUND	\$	146,326.05	\$ \$	342,099.65 342,099.65	\$ \$	372,467.77 372,467.77	\$	115,957.93
AQUACULTURE FUND AHA 2297 APPROPRIATED ACTIVITY TOTAL FUND	\$	12,791.21	\$ \$	5,577.82 5,577.82	\$ \$	9,200.00 9,200.00	\$	9,169.03
AZ PROTECTED NATIVE PLANT FUND AHA 2298 APPROPRIATED ACTIVITY TOTAL FUND	\$	81,785.86	\$ \$	76,689.37 76,689.37	\$ \$	122,297.22 122,297.22	\$	36,178.01
AZ CITRUS RESEARCH COUNCIL AHA 2299 AZ CITRUS RESEARCH COUNCIL TOTAL FUND	\$	30,213.41	\$ \$	31,611.74 31,611.74	\$ \$	35,009.60 35,009.60	\$	26,815.55

	-	ND BALANCE JLY, 1 2010		VENUES AND ANSFERS IN		NDITURES AND	 ND BALANCE INE 30, 2011
AGRICULTURAL PRODUCTS MARKETING AHA 2368 FRESH PRODUCE STANDARDIZATION TOTAL FUND	\$	51,814.68	\$ \$	280,680.42 280,680.42	\$	183,895.02 183,895.02	\$ 148,600.08
AZ AGRICULTURE PROTECTION FUND	\$	11.10	\$	-	\$	-	\$ 11.10
COMMODITY PROMOTION FUND AHA 2458 COMMODITY DEVELOPMENT AND PROMOTI TOTAL FUND	ON \$	7,150.39	\$ \$	8,020.37 8,020.37	\$ \$	6,257.81 6,257.81	\$ 8,912.95
AGRICULTURE DESIGNATED MONIES FUND AHA 3011 ANIMAL PRODUCTS FOOD SAFETY AHA 3011 NON FOOD PRODUCT QUALITY ASSURANCE AHA 3011 ANIMAL DISEASE, OWNERSHIP & WELFARE AHA 3011 PEST EXCLUSION AHA 3011 ADMINISTRATIVE SERVICES AHA 3011 STATE AGRICULTURAL LABORATORY AHA 3011 AGRICULTURAL CONSULTATION AND TRAIN TOTAL FUND	PROT	422,653.10	\$	39,624.00 34,172.97 112,157.53 122,746.15 49,358.93 126,373.60 484,433.18	\$	9,000.00 8,483.60 12,613.07 111,812.44 109,360.85 88,623.44 139,716.05 479,609.45	\$ 427,476.83
ACUPUNCTURE BOARD OF EXAMINERS							
ACUPUNCTURE BOARD OF EXAMINERS ANA 2412 REVENUE COLLECTIONS ANA 2412 APPROPRIATED ACTIVITY TOTAL FUND	\$	39,453.98	\$ \$	140,741.50 - 140,741.50	\$	- 121,021.34 121,021.34	\$ 59,174.14
STATE BOARD OF APPRAISAL							
BOARD OF APPRAISAL FUND APA 2270 FEDERAL REGISTRY FEES COLLECTED APA 2270 REVENUE COLLECTIONS APA 2270 APPROPRIATED ACTIVITY TOTAL FUND	\$	200,059.79	\$	(3,530.00) 649,090.54 1,859.48 647,420.02	\$	- 605,736.62 605,736.62	\$ 241,743.19
BOARD OF ATHLETIC TRAINING							
ATHLETIC TRAINING FUND BAA 2583 REVENUE COLLECTIONS BAA 2583 APPROPRIATED ACTIVITY TOTAL FUND	\$	-	\$ \$	271,588.53 - 271,588.53	\$	- 95,658.92 95,658.92	\$ 175,929.61
BOARD OF BARBERS							
BOARD OF BARBERS FUND BBA 2007 REVENUE COLLECTIONS BBA 2007 APPROPRIATED ACTIVITY TOTAL FUND	\$	133,874.98	\$ \$	361,709.13 - 361,709.13	\$	- 259,662.47 259,662.47	\$ 235,921.64
DEPARTMENT OF FINANCIAL INSTITUTIONS							
MORTGAGE RECOVERY FUND BDA 1997 MORTGAGE RECOVERY FUND TOTAL FUND	\$	213,000.17	\$ \$	364,951.42 364,951.42	\$	-	\$ 577,951.59

		JND BALANCE JULY, 1 2010		EVENUES AND RANSFERS IN		NDITURES AND		IND BALANCE JNE 30, 2011
FINANCIAL SERVICES FUND BDA 1998 REVENUE COLLECTIONS BDA 1998 APPROPRIATED ACTIVITY	•		\$	1,723,075.00	\$	432,933.09	•	0.004.000.44
TOTAL FUND	\$	1,404,086.50	\$	1,723,075.00	\$	432,933.09	\$	2,694,228.41
BANKING DEPARTMENT REVOLVING FUND BDA 2126 SUPERVISION TOTAL FUND	\$	152,339.13	\$ \$	930,624.22 930,624.22	\$ \$	506,893.16 506,893.16	\$	576,070.19
ARIZONA ESCROW RECOVERY FUND BDA 2341 ESCROW RECOVERY BDA 2341 CASH TRANSFER TO GENERAL FUND BDA 2351 ESCROW RECOVERY			\$	125,333.13 - 33,151.81	\$	- 264,480.00 -		
BDA 2351 CASH TRANSFER TO GENERAL FUND TOTAL FUND	\$	582,766.13	\$	- 158,484.94	\$	66,120.00 330,600.00	\$	410,651.07
DEPARTMENT RECEIVERSHIP REVOLVING FUND BDA 3023 RECEIVERSHIPS TOTAL FUND	\$	13,062.63	\$	1,275,536.80 1,275,536.80	\$	1,285,520.31 1,285,520.31	\$	3,079.12
BOARD OF BEHAVIORAL HEALTH EXAMINERS								
	_							
BOARD OF BEHAVIORAL HEALTH EXAMINERS FUNI BHA 2256 REVENUE COLLECTIONS BHA 2256 APPROPRIATED ACTIVITY TOTAL FUND	ر \$	940,532.64	\$	1,427,683.25 - 1,427,683.25	\$	- 1,237,433.44 1,237,433.44	\$	1,130,782.45
BOARD OF NURSING								
STATEWIDE DONATIONS BNA 2025 BNA PRIVATE GRANTS AND DONATIONS TOTAL FUND	\$	-	\$ \$	131,331.57 131,331.57	\$ \$	121,962.61 121,962.61	\$	9,368.96
BOARD OF NURSING FUNDBNA2044REVENUE COLLECTIONSBNA2044BNA PRIVATE GRANTS AND DONATIONSBNA2044NCSBN CRE GRANTBNA2044INTEREST EARNINGSBNA2044APPROPRIATED ACTIVITYBNA2044INTERFUND TRANSFERSTOTAL FUND	\$	1,483,682.65	\$	4,273,382.17 (126,331.57) - (8.24) - - 4,147,042.36	\$	- 593.85 (593.85) - 4,186,585.64 3,338.10 4,189,923.74	\$	1,440,801.27
BOARD OF COSMETOLOGY								
BOARD OF COSMETOLOGY FUND CBA 2017 INVESTIGATION & HEARING COST RECOVER CBA 2017 NON-APPROPRIATED CBA 2017 APPROPRIATED ACTIVITY CBA 2017 INTERFUND TRANSFERS TOTAL FUND	RY \$	1,108,781.54	\$	146,331.00 2,536,708.43 1,690.00 500.00 2,685,229.43	\$	20,367.75 - 1,717,109.46 - 1,737,477.21	\$	2,056,533.76
CORPORATION COMMISSION								
STATEWIDE DONATIONS CCA 2025 SECURITIES DIVISION - PRIVATE GRANTS TOTAL FUND	\$	31,170.29	\$	(9,280.64) (9,280.64)	\$	21,889.65 21,889.65	\$	_
UTILITY SITING FUND CCA 2076 UTILITIES DIVISION - LINE SITING FUNDS TOTAL FUND	\$	37,344.91	\$ \$	37,230.81 37,230.81	\$ \$	14,045.28 14,045.28	\$	60,530.44

	-	ND BALANCE JLY, 1 2010		EVENUES AND RANSFERS IN		ENDITURES AND ANSFERS OUT	-	ND BALANCE JNE 30, 2011
UTILITY REGULATION REVOLVING FUND CCA 2172 REVENUE COLLECTIONS CCA 2172 APPROPRIATED ACTIVITY CCA 2172 CASH TRANSFER TO GENERAL FUND			\$	15,969,752.37 4,467.00 -	\$	- 13,333,059.76 1,090,500.00		
TOTAL FUND	\$	4,991,006.14	\$	15,974,219.37	\$	14,423,559.76	\$	6,541,665.75
PIPELINE SAFETY REVOLVING FUND	\$	144,156.48	\$	-	\$	-	\$	144,156.48
RESIDENTIAL UTILITY CONSUMER OFFICE REVOLVING FUND CCA 2175 REVENUE COLLECTIONS TOTAL FUND	\$	248,075.69	\$	(247,261.43) (247,261.43)	\$	<u> </u>	\$	814.26
COMMERCE AND ECONOMIC DEVELOPMENT COMMISSION FUND CCA 2245 REVENUE COLLECTIONS TOTAL FUND	\$		\$	80,734.62 80,734.62	\$		\$	80,734.62
SECURITIES REGULATORY AND ENFORCEMENT FU CCA 2264 APPROPRIATED ACTIVITY TOTAL FUND	ND \$	871,295.34	\$ \$	4,798,797.96 4,798,797.96	\$	4,390,327.55 4,390,327.55	\$	1,279,765.75
UTILITY SURETY FUND CCA 2321 UTILITY SURETY COLLECTIONS TOTAL FUND	\$	80.00	\$ \$	40.00 40.00	\$ \$	-	\$	120.00
PUBLIC ACCESS FUND CCA 2334 CORPORATIONS DIVISION - ADVANCE ACCO CCA 2333 APPROPRIATED ACTIVITY TOTAL FUND	DUNTS	681,767.43	\$ \$	(123,207.30) 7,516,420.88 7,393,213.58	\$ \$	- 5,651,833.07 5,651,833.07	\$	2,423,147.94
INVESTMENT MANAGEMENT REGULATORY AND ENFORCEMENT FUND CCA 2404 APPROPRIATED ACTIVITY TOTAL FUND	\$	289,913.91	\$	2,248,002.03 2,248,002.03	\$	1,797,918.89 1,797,918.89	\$	739,997.05
BOARD OF CHIROPRACTIC EXAMINERS								
BOARD OF CHIROPRACTIC EXAMINERS FUND CEA 2010 REVENUE COLLECTIONS CEA 2010 APPROPRIATED ACTIVITY TOTAL FUND	\$	216,647.40	\$ \$	413,374.88 - 413,374.88	\$ \$	- 404,723.33 404,723.33	\$	225,298.95
CONSTABLE ETHICS STDS AND TRAINING BOARD								
CONSTABLE ETHICS STANDARDS AND TRAINING CNA 2346 CONSTABLE ETHICS STANDARDS & TRNG E CNA 2346 CASH TRANSFER TO GENERAL FUND CNA 2347 CONSTABLE ETHICS STANDARDS & TRNG E CNA 2347 CASH TRANSFER TO GENERAL FUND TOTAL FUND		277,120.36	\$	221,740.23 - 55,391.22 - 277,131.45	\$	149,236.06 80,000.00 40,335.22 20,000.00 289,571.28	\$	264 690 62
	Ψ	211,120.30	Ψ	211,101.40	Ψ	209,071.20	—	264,680.53
BOARD OF DISPENSING OPTICIANS								
BOARD OF DISPENSING OPTICIANS FUNDDOA 2046NON-APPROPRIATEDDOA 2046APPROPRIATED ACTIVITYTOTAL FUND	\$	110,839.00	\$ \$	155,447.00 - 155,447.00	\$ \$	- 130,198.54 130,198.54	\$	136,087.46

	FUND BALANCE JULY, 1 2010	REVENUES AND TRANSFERS IN	EXPENDITURES AND TRANSFERS OUT	FUND BALANCE JUNE 30, 2011	
BOARD OF DENTAL EXAMINERS					
DENTAL BOARD FUND DXA 2020 REVENUE COLLECTIONS DXA 2020 APPROPRIATED ACTIVITY TOTAL FUND	\$ 842,596.25	\$ 1,783,646.41 - \$ 1,783,646.41	\$ - 1,027,864.99 \$ 1,027,864.99	\$ 1,598,377.67	
BOARD OF FUNERAL DIRECTORS AND EMBALMER	S				
BOARD OF FUNERAL DIRECTORS AND EMBALMERSFDA 2026INTEREST EARNINGSFDA 2026REVENUE COLLECTIONSFDA 2026APPROPRIATED ACTIVITYTOTAL FUND	\$ FUND \$ 252,970.49	\$ 1,462.51 319,265.85 - \$ 320,728.36	\$ - 	\$ 279,380.73	
DEPARTMENT OF GAMING					
LOTTERY FUND GMA 2122 APPROPRIATED ACTIVITY TOTAL FUND	\$ 382.09	\$ 300,000.00 \$ 300,000.00	\$ 300,000.00 \$ 300,000.00	\$ 382.09	
PERMANENT TRIBAL-STATE COMPACT FUND GMA 2340 REVENUE - CERTIFICATION GMA 2340 APPROPRIATED ACTIVITY TOTAL FUND	\$ 2,406,644.87	\$ 1,546,978.43 - \$ 1,546,978.43	\$ - 1,592,620.08 \$ 1,592,620.08	\$ 2,361,003.22	
ARIZONA BENEFITS FUND GMA 2350 AZ BENEFITS FUND - REVENUE CLEARING / GMA 2350 APPROPRIATED ACTIVITY TOTAL FUND	ACCT \$ 748,385.72	\$ 9,575,684.39 780.46 \$ 9,576,464.85	\$ - 9,664,657.49 \$ 9,664,657.49	\$ 660,193.08	
STATE BOARD OF HOMEOPATHIC AND INTEGRATE	D MEDICAL EXAMIN	ERS			
BOARD OF HOMEOPATHIC MED EXAMINERS FUND HEA 2041 NON-APPROPRIATED HEA 2041 APPROPRIATED ACTIVITY TOTAL FUND	\$ 43,464.93	\$ 89,443.16 - \$ 89,443.16	\$ - 103,242.08 \$ 103,242.08	\$ 29,666.01	
INDUSTRIAL COMMISSION OF ARIZONA					
INDUSTRIAL COMMISSION REVOLVING FUND ICA 2002 EDUCATION AND TRAINING ICA 2002 WAGE CLAIMS TOTAL FUND	\$ 197,718.42	\$ 147,105.14 738.90 \$ 147,844.04	\$ 126,161.31 796.16 \$ 126,957.47	\$ 218,604.99	
ADMINISTRATIVE FUND ICA 2177 REVENUE COLLECTIONS ICA 2177 APPROPRIATED ACTIVITY ICA 2177 CASH TRANSFER TO GENERAL FUND TOTAL FUND	\$ 2,301,984.32	\$ 21,299,488.44 306.00 - \$ 21,299,794.44	\$ 1,350,000.00 15,904,684.83 3,673,900.00 \$ 20,928,584.83	\$ 2,673,193.93	
DEPARTMENT OF INSURANCE					
TOBACCO TAX FUND	\$ 97,884.21	\$-	\$-	\$ 97,884.21	
INSURANCE EXAMINERS REVOLVING FUND IDA 2034 INSURANCE INDUSTRY EXAMINATIONS IDA 2034 CASH TRANSFER TO GENERAL FUND TOTAL FUND	\$ 331,874.18	\$ 6,241,085.49 - \$ 6,241,085.49	\$ 5,073,301.13 926,500.00 \$ 5,999,801.13	\$ 573,158.54	

		D BALANCE .Y, 1 2010	REVENUES AND TRANSFERS IN		EXPENDITURES AND TRANSFERS OUT		-	ND BALANCE JNE 30, 2011
ARIZONA PROPERTY-CASUALTY INS GUAR IDA 2114 PROPERTY AND CASUALTY INSURED PROTE TOTAL FUND	CTION	46,319.59	\$ \$	381,835.32 381,835.32	\$ \$	382,564.68 382,564.68	\$	45,590.23
LIFE AND DISABILITY INSURANCE GUARANTY IDA 2154 LIFE AND DISABILITY INSURED PROTECTION TOTAL FUND	\$	36,516.52	\$ \$	221,194.65 221,194.65	\$	222,944.42 222,944.42	\$	34,766.75
INSURANCE DEPARTMENT FINGERPRINTING FUND IDA 2163 FINGERPRINT CD CRIMINAL BACKGRND PRO IDA 2163 INTERFUND TRANSFERS TOTAL FUND	CESS	11,088.00	\$ \$	8,928.00 - 8,928.00	\$ \$	168.00 168.00	\$	19,848.00
ASSESSMENT FUND FOR VOLUNTARY PLANS IDA 2073 LIABILITY INSURANCE VOLUNTARY PLAN AD IDA 2073 CASH TRANSFER TO GENERAL FUND IDA 2073 GAAP REVENUE OFFSET	MIN		\$	184,200.00 - (1,400.00)	\$	146,290.97 30,000.00		
TOTAL FUND	\$	34,995.20	\$	182,800.00	\$	176,290.97	\$	41,504.23
HEALTH CARE APPEALS FUND IDA 2467 HEALTH CARE APPEALS EVALUATION IDA 2467 CASH TRANSFER TO GENERAL FUND IDA 2467 GAAP REVENUE OFFSET			\$	268,883.00 - (1,400.00)	\$	235,598.49 25,000.00 -		
TOTAL FUND	\$	22,947.93	\$	267,483.00	\$	260,598.49	\$	29,832.44
FINANCIAL SURVEILLANCE FUND IDA 2473 FIN SURVEILLANCE OF DOMESTIC INSURER IDA 2473 CASH TRANSFER TO GENERAL FUND TOTAL FUND	s _ \$	37,432.90	\$	395,250.00 - 395,250.00	\$	387,964.94 31,600.00 419,564.94	\$	13,117.96
RECEIVERSHIP LIQUIDATION IDA 3104 RECEIVERSHIP ADMINISTRATION TOTAL FUND	\$	13.06	\$ \$	44,213.04 44,213.04	\$	44,257.42 44,257.42	\$	(31.32)
DEPARTMENT OF LIQUOR LICENSES AND CONTROL								
ANTI-RACKETEERING REVOLVING FUND LLA 3066 RICO TOTAL FUND	\$	28,641.64	\$ \$	-	\$ \$	18,896.34 18,896.34	\$	9,745.30
LICENSE FEES-AUDIT-ENFORCEMENT SURCHARGE LLA 3008 STATE SPECIAL COLLECTIONS LLA 3010 AUDIT SURCHARGE LLA 3011 ENFORCEMENT SURCHARGE - ENFORCEME LLA 3012 ENF SURCHARGE - MULTIPLE COMPLAINTS LLA 3015 LIQUOR LICENSE LOTTERY TOTAL FUND		529,500.55	\$	2,941,391.50 165,030.00 404,880.00 356,700.00 - 3,868,001.50	\$	2,939,286.50 170,402.20 267,949.74 264,422.88 6,735.00 3,648,796.32	\$	748,705.73
ARIZONA MEDICAL BOARD								
ARIZONA MEDICAL BOARD FUND MEA 2038 REVENUE COLLECTIONS MEA 2038 APPROPRIATED ACTIVITY MEA 2038 INTERFUND TRANSFERS TOTAL FUND	<u>\$ 1</u>	<u>,958,379.05</u>	\$ \$	6,345,885.21 10,320.83 34,405.85 6,390,611.89	\$	- 4,904,266.72 - 4,904,266.72	\$	3,444,724.22
STATE MINE INSPECTOR								
FEDERAL GRANT FUND MIA 2400 MINE SAFETY AND HEALTH ACT MIA 2000 NON-APPROP OTHER GOVERNMENTAL ACTI TOTAL FUND	VITY \$	20,008.18	\$ \$	70,303.78 389,826.26 460,130.04	\$ \$	58,938.43 381,204.96 440,143.39	\$	39,994.83

		ND BALANCE ULY, 1 2010		VENUES AND ANSFERS IN		NDITURES AND		IND BALANCE JNE 30, 2011
ABANDONED MINE SAFETY MIA 2408 ABANDONED MINE SAFETY TOTAL FUND	\$	184,263.31	\$ \$	-	\$ \$	15,261.73 15,261.73	\$	169,001.58
AGGREGATE MINING RECLAMATION FUND MIA 2511 LAND RECLAMATION MIA 2511 APPROPRIATED ACTIVITY TOTAL FUND	\$	163,878.00	\$ \$	15,200.00 - 15,200.00	\$ \$	28,587.60 28,587.60	\$	150,490.40
DEPARTMENT OF FIRE, BUILDING AND LIFE SAFET	Y							
ARSON DETECTION REWARD MMA 2169 ARSON REWARD PAYOUTS TOTAL FUND	\$	55,514.09	\$	4,484.48 4,484.48	\$ \$	1,927.77 1,927.77	\$	58,070.80
FIRE BUILDING LIFE SAFETY FUND MMA 2211 FIRE SCHOOL OPERATING MMA 2211 CERTIFICATE AND CLASS FEES MMA 2211 CASH TRANSFER TO GENERAL FUND TOTAL FUND	\$	57,467.66	\$	- 8,630.00 - 8,630.00	\$	9,200.00 (1,251.95) 55,457.61 63,405.66	\$	2,692.00
MOBILE HOME RELOCATION MMA 2237 RELOCATION - 90% - INVESTED MMA 2237 RELOCATION - 10% - PAYOUTS MMA 2237 INTEREST EARNINGS	<u> </u>	<u>,</u> _	\$	585,526.53 63,868.50 44,778.83	\$	203,425.75 654,939.20		<u> </u>
TOTAL FUND	\$	7,184,719.00	\$	694,173.86	\$	858,364.95	\$	7,020,527.91
CONDO AND PLANNED COMMUNITY HEARING OFFI	C_\$	728.94	\$	-	\$	-	\$	728.94
NATUROPATHIC PHYSICIANS MEDICAL BOARD								
NATUROPATH PHYSICIANS BOARD OF MEDICAL EXAMINERS FUND NBA 2042 NON-APPROPRIATED NBA 2043 NON-APPROPRIATED			\$	203,951.10 599,343.93	\$	-		
NBA 2042A APPROPRIATED ACTIVITY TOTAL FUND	\$	328,013.96	\$	- 803,295.03	\$	600,736.23 600,736.23	\$	530,572.76
BOARD OF EXAMINERS OF NURSING CARE INSTITU				ND ASSISTED L	IVING F	ACILITY MANAGE	RS	
NURSING CARE INSTITUTION ADMIN-ACHMC NCA 2043 INTEREST EARNINGS			\$	345.11	\$	-		
NCA 2043 NON-APPROPRIATED NCA 2043 APPROPRIATED ACTIVITY TOTAL FUND	\$	67,194.60	\$	439,968.49 - 440,313.60	\$	- 338,618.24 338,618.24	\$	168,889.96
STATE BOARD OF OPTOMETRY								
BOARD OF OPTOMETRY FUND OBA 2023 REVENUE COLLECTIONS OBA 2023 APPROPRIATED ACTIVITY TOTAL FUND	\$	98,439.05	\$ \$	215,441.85 - 215,441.85	\$ \$	- 199,359.46 199,359.46	\$	114,521.44
ARIZONA BOARD OF OSTEOPATHIC EXAMINERS								
BOARD FUND OSA 2048 REVENUE COLLECTIONS OSA 2048 APPROPRIATED ACTIVITY TOTAL FUND	\$	726,847.24	\$ \$	495,362.29 7,753.95 503,116.24	\$ \$	- 659,783.48 659,783.48	\$	570,180.00

	FUND BALANCE JULY, 1 2010		EVENUES AND RANSFERS IN	EXPENDITURES AND TRANSFERS OUT			FUND BALANCE JUNE 30, 2011	
BOARD OF OCCUPATIONAL EXAMINERS			-					
OCCUPATIONAL THERAPY FUND OTA 2263 OCCUPATIONAL THERAPY REVENUE OTA 2263 BOARD OF ATHLETIC TRAINING REVENUE OTA 2264 BOARD OF ATHLETIC TRAINING REVENUE OTA 2263A APPROPRIATED ACTIVITY TOTAL FUND	<u>\$ 397,958.58</u>	\$	170,409.90 (3,777.00) 4,557.00 - 171,189.90	\$	362,979.94 362,979.94	\$	206,168.54	
ARIZONA STATE BOARD OF PHARMACY								
ARIZONA STATE BOARD OF PHARMACY FUND PMA 2052 REVENUE COLLECTION PHARMACY BOARD PMA 2052 APPROPRIATED ACTIVITY TOTAL FUND	FUND \$ 1,161,074.89	\$	2,671,004.50 - 2,671,004.50	\$ \$	2,053,254.94 2,053,254.94	\$	1,778,824.45	
CONTROLLED SUBSTANCES PRESCRIPTION MONITORING FUND PMA 2359 PRESCRIPTION MONITORING PROGRAM TOTAL FUND	\$ 40,533.12	\$	370,298.00 370,298.00	\$	234,632.09 234,632.09	\$	176,199.03	
STATE BOARD OF PODIATRY EXAMINERS								
PODIATRY FUND POA 2055 NON-APPROPRIATED POA 2055 APPROPRIATED ACTIVITY TOTAL FUND	\$ 112,020.33	\$ \$	124,508.36 2,905.00 127,413.36	\$ \$	121,870.00 121,870.00	\$	117,563.69	
BOARD OF PHYSICAL THERAPY EXAMINERS								
BOARD OF PHYSICAL THERAPY FUNDPTA 2053INTEREST EARNINGSPTA 2053REVENUE COLLECTIONSPTA 2053APPROPRIATED ACTIVITYTOTAL FUND	\$ 304,384.18	\$	490.00 581,354.54 4,707.53 586,552.07	\$	341,040.79 341,040.79	\$	549,895.46	
BOARD FOR PRIVATE POSTSECONDARY EDUCATIO	N							
BOARD FOR PRIVATE POSTSECONDARY EDUCATION FUND PVA 2056 REVENUE COLLECTIONS PVA 2056 APPROPRIATED ACTIVITY TOTAL FUND	\$ 373,406.71	\$	529,020.00 - 529,020.00	\$	- 329,448.95 329,448.95	\$	572,977.76	
BOARD OF RESPIRATORY CARE EXAMINERS BOARD OF RESPIRATORY CARE EXAMINERS RBA 2269 REVENUE COLLECTIONS RBA 2269 APPROPRIATED ACTIVITY TOTAL FUND	\$ 252,080.53	\$	294,134.09 - 294,134.09	\$		\$	280,489.80	
ARIZONA DEPARTMENT OF RACING								
GREYHOUND RCA 2015 GREYHOUND ADOPTION PROGRAM RCA 2015 RACEHORSE ADOPTION PROGRAM TOTAL FUND	\$ 1,532.38	\$	760.00 1,960.00 2,720.00	\$	975.00 2,727.00 3,702.00	\$	550.38	
RACING ADMINISTRATION FUND RCA 2018 ADMINISTRATION OF CFR - REVENUE TOTAL FUND	\$ 31,783.22	\$	(8,073.08) (8,073.08)	\$ \$	-	\$	23,710.14	

	FUND BALANCE JULY, 1 2010		REVENUES AND TRANSFERS IN			ENDITURES AND ANSFERS OUT	-	IND BALANCE UNE 30, 2011
COUNTY FAIR RACING	\$	95,299.66	\$	-	\$	-	\$	95,299.66
ARIZONA BREEDERS AWARD FUND RCA 2206 BREEDERS AWARDS TOTAL FUND	\$	(111,698.04)	\$ \$	1,500.00 1,500.00	\$ \$	(117,070.32) (117,070.32)	\$	6,872.28
COUNTY FAIRS RACING BETTERMENT FUND RCA 2207 COUNTY FAIR RACING BETTERMENT TOTAL FUND	\$	72,299.59	\$ \$	(12.21) (12.21)	\$ \$	<u> </u>	\$	72,287.38
AZ STALLION AWARD FUND RCA 2315 STALLION AWARDS TOTAL FUND	\$	6,582.77	\$ \$	6,585.29 6,585.29	\$ \$	6,568.40 6,568.40	\$	6,599.66
RACING INVESTIGATION FUND RCA 2369 RACING INVESTIGATION TOTAL FUND	\$	309.77	\$ \$	19,168.88 19,168.88	\$ \$	18,186.49 18,186.49	\$	1,292.16
UNARMED COMBAT EVENTS FUND RCA 2393 UNARMED COMBAT TOTAL FUND	\$	2,230.07	\$ \$	9,000.00 9,000.00	\$ \$	21,056.02 21,056.02	\$	(9,825.95)
REAL ESTATE DEPARTMENT								
CONDOMINIUM RECOVERY FUND REA 2331 CONDOMINIUM RECOVERY FUND TOTAL FUND	\$	17,111.00	\$ \$	7,200.00 7,200.00	\$ \$		\$	24,311.00
REGISTRAR OF CONTRACTORS								
REGISTRAR OF CONTRACTORS FUND RGA 2406 REVENUE COLLECTIONS RGA 2406 APPROPRIATED ACTIVITY TOTAL FUND	\$	5,692,794.27		10,419,648.23 280.00 10,419,928.23	\$ \$	- 8,151,960.09 8,151,960.09	\$	7,960,762.41
RESIDENTIAL CONTRACTORS RECOVERY FUND RGA 3155 RECOVERY FUND PROGRAM TOTAL FUND	\$	1,518,581.58	\$ \$	4,769,267.08 4,769,267.08	\$ \$	6,183,898.13 6,183,898.13	\$	103,950.53
OFFICE OF PEST MANAGEMENT								
SERVICE FEES INCREASE FUND SBA 1050 REVENUE COLLECTIONS SBA 1050 APPROPRIATED ACTIVITY TOTAL FUND	\$		\$ \$	346,446.00 - 346,446.00	\$ \$	- 341,821.59 341,821.59	\$	4,624.41
FEDERAL GRANT FUND SBA 2000 CERTIFICATION SBA 2000 ENFORCEMENT TOTAL FUND	\$	10,726.90	\$ \$	30,000.00 47,250.00 77,250.00	\$ \$	30,000.00 51,665.35 81,665.35	\$	6,311.55
PEST MANAGEMENT FUND SBA 2050 REVENUE COLLECTIONS SBA 2050 APPROPRIATED ACTIVITY TOTAL FUND	\$	225,866.36	\$ \$	1,723,685.98 - 1,723,685.98	\$ \$	- 1,726,836.13 1,726,836.13	\$	222,716.21

	FUND BALANCE JULY, 1 2010	REVENUES AND TRANSFERS IN	EXPENDITURES AND TRANSFERS OUT	FUND BALANCE JUNE 30, 2011		
STATE BOARD OF PSYCHOLOGIST EXAMINERS						
BOARD OF PSYCHOLOGIST EXAMINERS FUND SYA 2058 REVENUE COLLECTIONS SYA 2059 REVENUE COLLECTIONS SYA 2058A APPROPRIATED ACTIVITY TOTAL FUND	\$ 212,692.41	\$ 638,150.18 33,555.98 2,580.90 \$ 674,287.06	\$ - 329,779.00 \$ 329,779.00	\$ 557,200.11		
STATE BOARD OF TECHNICAL REGISTRATION						
TECHNICAL REGISTRATION FUND TEA 2070 REVENUE COLLECTIONS TEA 2070 INTEREST EARNINGS TEA 2071 INVESTIGATIONS TEA 2070 APPROPRIATED ACTIVITY TOTAL FUND	<u>\$ 1,058,696.74</u>	\$ 1,825,436.42 (267.48) 8,092.00 - \$ 1,833,260.94	\$ - - 10,910.22 1,558,676.36 \$ 1,569,586.58	\$ 1,322,371.10		
RESIDENTIAL UTILITY CONSUMER OFFICE						
RESIDENTIAL UTILITY CONSUMER OFFICE REVOLVING FUND UOA 2175 REVENUE COLLECTIONS UOA 2175 APPROPRIATED ACTIVITY TOTAL FUND	\$ 181,486.70	\$ 1,311,481.39 - \$ 1,311,481.39	\$ - 1,084,214.80 \$ 1,084,214.80	\$ 408,753.29		
ARIZONA STATE VETERINARY MEDICAL EXAMINING	BOARD					
VETERINARY MEDICAL EXAMINING BOARD FUND VTA 2078 REVENUE COLLECTIONS VTA 2078 APPROPRIATED ACTIVITY TOTAL FUND	\$ 523,912.03	\$ 1,043,514.96 - \$ 1,043,514.96	\$	\$ 1,121,609.60		
DEPARTMENT OF WEIGHTS AND MEASURES						
AIR QUALITY FUND WMA 2226 AIR QUALITY FUND WMA 2226 APPROPRIATED ACTIVITY WMA 2226 INTERFUND TRANSFERS TOTAL FUND	\$ 1,089,697.93	\$ - 1,410,300.00 \$ 1,410,300.00	\$ 1,438,918.32 - \$ 1,438,918.32	\$ 1,061,079.61		
MOTOR VEHICLE LIABILITY INS ENFORCEMENT WMA 2285 REVENUE COLLECTIONS WMA 2285 APPROPRIATED ACTIVITY TOTAL FUND	\$ 31,172.01	\$ 324,200.00 - \$ 324,200.00	\$ - 323,737.60 \$ 323,737.60	\$ 31,634.41		
EDUCATION						
ARIZONA BOARD OF REGENTS						
TECHNOLOGY AND RESEARCH INITIATIVE FUND BRA 2472 TECHNOLOGY AND RESEARCH INITIATIVE TOTAL FUND	\$ 1.00	\$ 53,771,135.81 \$ 53,771,135.81	\$ 53,771,135.81 \$ 53,771,135.81	\$ 1.00		
EARLY CHILDHOOD DEVELOP AND HEALTH BOARD						
 EARLY CHILD DEVELOPMENT AND HEALTH FUND CDA 2542 ECDH FUND - NON-APPROPRIATED CDA 2543 ECDH FUND - NON-APPROPRIATED CDA 2544 ECDH FUND - NON-APPROPRIATED TOTAL FUND 	\$ 424,251,146.44	\$ 119,605,456.54 13,598,110.61 2,675.00 \$ 133,206,242.15	\$ 91,589,065.24 14,685,056.48 121.76 \$ 106,274,243.48	\$ 451,183,145.11		

	FUND BA	-		VENUES AND ANSFERS IN				ND BALANCE NE 30, 2011
DEPARTMENT OF EDUCATION								
AMERICAN COMPETITIVENESS PROJECT FUND	\$	839.96	\$	-	\$	-	\$	839.96
GOLDEN RULE SPECIAL PLATE FUND EDA 2366 GOLDEN RULE LICENSE PLATES TOTAL FUND	<u>\$ 14,</u>	715.00	\$ \$	175,933.00 175,933.00	\$ \$	172,152.00 172,152.00	\$	18,496.00
TEACHER CERTIFICATION FUND EDA 2399 APPROPRIATED ACTIVITY TOTAL FUND	\$	_	\$ \$	2,721,170.48 2,721,170.48	\$	2,673,200.00 2,673,200.00	\$	47,970.48
ASSISTANCE FOR EDUCATION EDA 2420 CONTRIBUTIONS TO PUBLIC SCHOOLS TOTAL FUND	\$ 368,	950.99	\$	73,643.75 73,643.75	\$		\$	442,594.74
FAILING SCHOOLS TUTORING FUND EDA 2470 APPROPRIATED ACTIVITY TOTAL FUND	\$ 1,355,	742.57	\$ \$	1,500,353.77 1,500,353.77	\$ \$	1,502,482.97 1,502,482.97	\$	1,353,613.37
CLASSROOM SITE FUND EDA 2471 CSF PROPOSITION 301 MONIES TOTAL FUND	<u>\$ 19,456,</u>	285.08		52,390,349.10 52,390,349.10	\$	271,846,178.94 271,846,178.94	\$	455.24
INSTRUCTIONAL IMPROVEMENT FUND EDA 2492 IIF PROPOSITION 202 MONIES TOTAL FUND	<u> </u>	326.26		38,863,619.09 38,863,619.09	\$ \$	49,568,442.33 49,568,442.33	\$	9,503.02
CHARACTER EDUCATION SPECIAL PLATE FUND EDA 2522 CHARACTER EDUCATION SPECIAL PLATE FUND		560.23	\$ \$	41,327.00 41,327.00	\$	41,990.00 41,990.00	\$	10,897.23
STATEWIDE SPECIAL PLATES FUND EDA 2651 AGRICULTURAL YOUTH SPECIAL PLATES TOTAL FUND	\$	-	\$ \$	11,679.00 11,679.00	\$	11,679.00 11,679.00	\$	
DOE PRODUCTION REVOLVING FUND EDA 4211 AGENCY CHARGEBACKS EDA 4211 CASH TRANSFER TO GENERAL FUND TOTAL FUND	\$ 75,	616.19	\$ \$	1,436,640.46 355,800.00 1,792,440.46	\$	1,040,012.96 355,800.00 1,395,812.96	\$	472,243.69
ARIZONA HISTORICAL SOCIETY								
MINES AND MINERAL RESOURCES FUND HIA 3156 ADMISSIONS REVENUE TOTAL FUND	\$	-	\$	589,700.00 589,700.00	\$ \$	589,700.00 589,700.00	\$	-
COMMISSION FOR POSTSECONDARY EDUCATION								
POSTSECONDARY EDUCATION FUND PEA 2403 PAUL DOUGLAS TEACHER SCHOLARSHIP RI PEA 2403 APPROPRIATED ACTIVITY TOTAL FUND		717.35	\$ \$	2,884,520.73 2,884,520.73	\$ \$	98,658.70 2,876,293.03 2,974,951.73	\$	242,286.35
FAMILY COLLEGE SAVINGS PROGRAM TRUST FUND PEA 3122 FAMILY COLLEGE SAVINGS PROG OPERATII TOTAL FUND		-	\$ \$	201,912.83 201,912.83	\$	149,562.49 149,562.49	\$	52,350.34
AZ STATE SCHOOLS FOR THE DEAF AND BLIND								
TELECOMMUNICATION FUND FOR THE DEAF	\$4,	997.34	\$		\$		\$	4,997.34

	ID BALANCE ILY, 1 2010		EVENUES AND RANSFERS IN		ENDITURES AND ANSFERS OUT	FUND BALANCE JUNE 30, 2011	
SCHOOL FOR THE DEAF AND BLIND CLASSROOM SITE FUND SDA 2486 TUCSON CAMPUS - PROP 301 SDA 2486 PHOENIX CAMPUS - PROP 301 SDA 2486 COOPERATIVES - PROP 301 SDA 2486 PRESCHOOL / OUTREACH - PROP 301	 <u> </u>	\$	-	\$	462,806.85 691,787.81 380,034.90 55,271.47		
SDA 2486 AGENCY / STATEWIDE - PROP 301 TOTAL FUND	\$ 933,054.12	\$	1,462,298.25 1,462,298.25	\$	- 1,589,901.03	\$	805,451.34
INSTRUCTIONAL IMPROVEMENT FUND SDA 2492 TUCSON CAMPUS - PROP 202 SDA 2492 PHOENIX CAMPUS - PROP 202 SDA 2492 COOPERATIVES - PROP 202 SDA 2492 PRESCHOOL / OUTREACH - PROP 202 SDA 2492 AGENCY / STATEWIDE - PROP 202 TOTAL FUND	\$ 271,157.38	\$	(10,305.40) 14,394.24 12,838.14 1,740.86 (18,667.84)	\$	18,999.77 8,868.16 - - 27,867.93	\$	243,289.45
PROTECTION AND SAFETY							
AUTOMOBILE THEFT AUTHORITY							
AUTOMOBILE THEFT AUTHORITY FUND ATA 2060 REVENUE COLLECTIONS ATA 2060 APPROPRIATED ACTIVITY TOTAL FUND	\$ 221,387.75	\$ \$	5,165,135.18 - 5,165,135.18	\$ \$	- 5,165,631.57 5,165,631.57	\$	220,891.36
DEPARTMENT OF CORRECTIONS							
CORRECTIONS FUND DEPARTMENT OF ADMINISTRATION ADA 2088 APPROPRIATED ACTIVITY		\$	677.26	\$	621,073.87		
DEPARTMENT OF CORRECTIONS DCA 2088 APPROPRIATED ACTIVITY		\$	-	\$	24,398,130.63		
DEPARTMENT OF REVENUE RVA 2088 REVENUE COLLECTIONS		\$	28,452,582.25	\$	-		
TOTAL FUND	\$ 770,990.64	\$	28,453,259.51	\$	25,019,204.50	\$	4,205,045.65
ALCOHOL ABUSE TREATMENT FUND DCA 2204 APPROPRIATED ACTIVITY TOTAL FUND	\$ 189,485.63	\$ \$	515,427.17 515,427.17	\$ \$		\$	704,912.80
TRANSITION PROGRAM DRUG TREATMENT FUND DCA 2383 APPROPRIATED ACTIVITY TOTAL FUND	\$ 131,035.89	\$ \$	2,068,668.00 2,068,668.00	\$ \$	573,480.62 573,480.62	\$	1,626,223.27
COMMUNITY CORRECTIONS ENHANCEMENT FUND DCA 2395 COMMUNITY CORRECTIONS ENHANCEMENT TOTAL FUND	\$ <u> </u>	\$ \$	359,795.43 359,795.43	\$ \$	18,115.23 18,115.23	\$	341,680.20
PRISON CONSTRUCTION AND OPERATIONS FUND DCA 2504 APPROPRIATED ACTIVITY TOTAL FUND	\$ 585,787.51	\$ \$	12,326,698.35 12,326,698.35	\$ \$	7,499,400.00 7,499,400.00	\$	5,413,085.86
INMATE STORE PROCEEDS FUND DCA 2505 INMATE STORE PRIVATIZATION PROCEEDS TOTAL FUND	\$ 59,969.02	\$ \$	367,728.35 367,728.35	\$ \$	5,263.04 5,263.04	\$	422,434.33

		ND BALANCE ULY, 1 2010		EVENUES AND RANSFERS IN		ENDITURES AND		IND BALANCE JNE 30, 2011
STATE DOC REVOLVING FUND DCA 2515 TRANSITION PROGRAM DCA 2515 4000 BEDS START UP			\$	3,307,458.59	\$	2,612,056.70 34,943.39		
TOTAL FUND	\$	781,402.84	\$	3,307,458.59	\$	2,647,000.09	\$	1,441,861.34
DOC SPECIAL SERVICES FUND								
DCA 3187 SPECIAL SERVICES - EDUC AND OPERATION TOTAL FUND	NS \$	1,062,644.25	\$ \$	4,380,579.98 4,380,579.98	\$ \$	2,564,839.88 2,564,839.88	\$	2,878,384.35
DEPARTMENT OF JUVENILE CORRECTIONS								
FEDERAL GRANT FUND								
DJA 2001 ADMINISTRATION TOTAL FUND	\$	9,000.00	\$ \$	-	\$ \$	9,000.00 9,000.00	\$	
JUVENILE CORRECTIONS CJEF DIST								
DJA 2281 OPERATING REVENUE			\$	703,808.31	\$	-		
DJA 2281 APPROPRIATED ACTIVITY TOTAL FUND	\$	80,683.83	\$	130,600.00 834,408.31	\$	<u>682,196.00</u> 682,196.00	\$	232,896.14
	-		+		<u> </u>	,	-	,
STATE ED SYS FOR COMMITTED YOUTH CLASS DJA 2487 EDUCATION			\$	133,451.62	\$	108,792.38		
TOTAL FUND	\$	223,388.76	φ \$	133,451.62	\$	108,792.38	\$	248,048.00
INSTRUCTIONAL IMPROVEMENT FUND								
DJA 2492 EDUCATION			\$	-	\$	16,612.01		
TOTAL FUND	\$	24,007.41	\$	-	\$	16,612.01	\$	7,395.40
DEPARTMENT OF JUVENILE CORRECTIONS FUND								
DJA 3024 ADMINISTRATION	¢	405 205 00	\$ \$	56,227.10	\$	45,795.79	۴	445 707 07
TOTAL FUND	\$	105,305.96	Þ	56,227.10	\$	45,795.79	\$	115,737.27
ARIZONA CRIMINAL JUSTICE COMMISSION								
CRIMINAL JUSTICE ENHANCEMENT FUND								
JCA 2134 CRIMINAL JUSTICE ENHANCEMENT FUND			\$	686,322.39	\$	-		
JCA 2134 CRIME CONTROL JCA 2134 STATISTICAL ANALYSIS CENTER				5,199,333.76 109,500.00		2,998,251.14 45,336.79		
JCA 2134 CJ SYSTEMS IMPROVEMENT & INFO TECHN	IOLOG	βY		913,476.52		964,055.24		
JCA 2134 DRUG ENFORCEMENT ACCOUNT JCA 2134 APPROPRIATED ACTIVITY				57,468.85 -		57,468.85 2,855,253.29		
TOTAL FUND	\$	1,181,674.10	\$	6,966,101.52	\$	6,920,365.31	\$	1,227,410.31
VICTIM COMPENSATION AND ASSISTANCE FUND								
JCA 2198 APPROPRIATED ACTIVITY			\$	3,992,569.33	\$	3,549,815.91		
TOTAL FUND	\$	2,438,762.69	\$	3,992,569.33	\$	3,549,815.91	\$	2,881,516.11
DRUG AND GANG PREVENTION								
RESOURCE CENTER FUND JCA 2280 APPROPRIATED ACTIVITY			\$	615,102.88	\$	421,488.09		
TOTAL FUND	\$	109,332.48	\$	615,102.88	\$	421,488.09	\$	302,947.27
DRIVING UNDER INFLUENCE ABATEMENT FUND								
JCA 2422 OVERSIGHT COUNCIL ON DUI ABATEMENT			\$	1,436,028.69	\$	96,989.01		
JCA 2422 CASH TRANSFER TO GENERAL FUND TOTAL FUND	\$	143,898.50	\$	- 1,436,028.69	\$	962,800.00 1,059,789.01	\$	520,138.18
		<u> </u>				i		<u> </u>
STATE AID TO COUNTY ATTORNEYS FUND JCA 2443 FTG REVENUE COLLECTOR			\$	873,185.70	\$	-		
JCA 2443 APPROPRIATED ACTIVITY				170,900.28		1,052,500.00		
TOTAL FUND	\$	58,843.96	\$	1,044,085.98	\$	1,052,500.00	\$	50,429.94

	FUND BALANCE JULY, 1 2010	REVENUES AND TRANSFERS IN	EXPENDITURES AND TRANSFERS OUT	FUND BALANCE JUNE 30, 2011	
STATE AID TO INDIGENT DEFENSE FUND JCA 2445 FTG REVENUE COLLECTOR JCA 2445 APPROPRIATED ACTIVITY TOTAL FUND	\$ 200,492.14	\$ 827,858.44 162,156.43 \$ 990,014.87	\$ - 1,075,200.00 \$ 1,075,200.00	\$ 115,307.01	
DEPARTMENT OF EMERGENCY AND MILITARY AFFA	AIRS				
EMERGENCY MANAGEMENT TRAINING FUND	\$ 2,484.43	\$-	<u>\$</u>	\$ 2,484.43	
FREEDOM ACADEMY MAA 2104 FREEDOM ACADEMY TOTAL FUND	\$ 3,672.82	<u>\$</u> - \$-	\$ 44.70 \$ 44.70	\$ 3,628.12	
MORALE WELFARE AND RECREATIONAL FUND MAA 2124 MWR PROGRAMS TOTAL FUND	\$ 1,226.32	\$ 10,729.79 \$ 10,729.79	\$ 4,070.00 \$ 4,070.00	\$ 7,886.11	
NATIONAL GUARD RELIEF FUND MAA 2349 NATIONAL GUARD MEMBERS FAMILY ASSIS TOTAL FUND	⊤ \$2,626.00	\$ \$	\$ (41,750.79) \$ (41,750.79)	\$ 44,376.79	
EMERGENCY RESPONSE FUND MAA 3031 REVENUE COLLECTIONS MAA 3031 APPROPRIATED ACTIVITY TOTAL FUND	<u>\$ 17,940.55</u>	\$ 85,109.49 2,600.00 \$ 87,709.49	\$ - 105,650.04 \$ 105,650.04	<u>\$ </u>	
DEPARTMENT OF PUBLIC SAFETY					
STATE HIGHWAY FUND PSA 2030 APPROPRIATED ACTIVITY TOTAL FUND	<u> </u>	\$ 41,521,200.00 \$ 41,521,200.00	\$ 41,521,200.00 \$ 41,521,200.00	<u>\$</u>	
ARIZONA HIGHWAY PATROL FUND PSA 2032 REVENUE COLLECTOR - HIGHWAY PATROL PSA 2032 APPROPRIATED ACTIVITY TOTAL FUND	FUND <u>\$ 2,873,290.54</u>	\$ 19,898,094.51 337,833.95 \$ 20,235,928.46	\$ - 19,685,316.06 \$ 19,685,316.06	\$ 3,423,902.94	
DEPT OF PUBLIC SAFETY PEACE OFFICERS TRAINI PSA 2049 AZ POLICE OFFICER STANDARDS AND TRAI PSA 2049 CASH TRANSFER TO GENERAL FUND TOTAL FUND		\$ 7,274,143.10 \$ 7,274,143.10	\$ 6,187,233.40 925,300.00 \$ 7,112,533.40	\$ 2,345,361.43	
DPS JOINT FUND CONTROL PSA 2085 DPS JOINT FUND TOTAL FUND	\$ 746,526.62	\$ 171,847,202.95 \$ 171,847,202.95	\$ 173,318,423.36 \$ 173,318,423.36	\$ (724,693.79)	
RECORDS PROCESSING FUNDPSA2278AGENCY SUPPORT DIVISIONPSA2278DIRECTOR'S OFFICE DIVISIONPSA2278SCIENTIFIC ANALYSISPSA2278RECORDS AND IDENTIFICATION BUREAUPSA2278LICENSING AND REGULATORY BUREAUPSA2278CASH TRANSFER TO GENERAL FUNDTOTAL FUND	\$	\$ - 377,046.20 41,923.00 3,257.27 4,921,798.04 - - \$ 5,344,024.51	\$ (51.55) 284,639.14 35,351.15 2,431.40 4,624,758.87 75,000.00 \$ 5,022,129.01	<u>\$ 372,511.61</u>	
CRIME LABORATORY ASSESSMENT FUND PSA 2282 REV COLLECTOR-CRIME LAB ASSESSMENT PSA 2282 APPROPRIATED ACTIVITY PSA 2282 CASH TRANSFER TO GENERAL FUND TOTAL FUND	FUND \$ 519,164.53	\$ 674,040.16 10,406.09 - \$ 684,446.25	\$ - 664,077.70 250,000.00 \$ 914,077.70	\$ 289,533.08	

		IND BALANCE IULY, 1 2010		EVENUES AND RANSFERS IN		ENDITURES AND ANSFERS OUT	FUND BALANCE JUNE 30, 2011	
AZ AUTOMATED FINGERPRINT ID SYSTEM FUND PSA 2286 AUTOMATED FINGERPRINT ID FUND (REV CO PSA 2286 APPROPRIATED ACTIVITY TOTAL FUND	OLL)	510,612.02	\$ \$	2,823,976.23 134.22 2,824,110.45	\$ \$	- 2,711,565.39 2,711,565.39	\$	623,157.08
AZ DNA IDENTIFICATION SYSTEM FUND PSA 2337 DNA ID SYSTEM FUND PSA 2337 APPROPRIATED ACTIVITY TOTAL FUND	\$	622,017.51	\$	6,481,449.28 38,405.01 6,519,854.29	\$	- 6,496,599.80 6,496,599.80	\$	645,272.00
MOTOR CARRIER SAFETY REVOLVING FUND	\$	15,655.85	\$	-	\$		\$	15,655.85
FAMILIES OF FALLEN POLICE OFFICERS SPECIAL PLATE FUND PSA 2386 FAMILIES OF FALLEN POLICE SPECIAL PLAT TOTAL FUND	E \$	79,327.00	\$	132,379.00 132,379.00	\$	198,000.00 198,000.00	\$	13,706.00
PHOTO ENFORCEMENT FUND PSA 2390 PHOTO ENFORCEMENT FUND REV COLLECT PSA 2390 APPROPRIATED ACTIVITY TOTAL FUND	FOR	9,182,619.82	\$ \$	9,935,298.27 0.57 9,935,298.84	\$ \$	17,907,601.27 17,907,601.27	\$	1,210,317.39
PUBLIC SAFETY EQUIPMENT FUND PSA 2391 PUBLIC SAFETY EQUIPMENT REV COLLECTO PSA 2391 PUBLIC SAFETY EQUIPMENT PSA 2391 APPROPRIATED ACTIVITY TOTAL FUND	DR	486,910.95	\$	10,340,652.96	\$	4,120,827.87 1,200,000.00 5,320,827.87	\$	5,506,736.04
FINGERPRINT CLEARANCE CARD FUND PSA 2433 LICENSING AND REGULATORY BUREAU PSA 2433 CASH TRANSFER TO GENERAL FUND TOTAL FUND	\$	2,056,716.29	\$	5,518,195.75 - 5,518,195.75	\$ \$	3,309,462.79 1,904,100.00 5,213,562.79	\$	2,361,349.25
 PARITY COMPENSATION FUND PSA 2510 PARITY COMPENSATION REVENUE COLLEC PSA 2510 APPROPRIATED ACTIVITY PSA 2510 CASH TRANSFER TO GENERAL FUND TOTAL FUND 	tor \$	306,088.67	\$ \$	2,399,328.15 42,299.37 - 2,441,627.52	\$ \$	- 1,485,300.00 1,000,000.00 2,485,300.00	\$	262,416.19
ANTI-RACKETEERING REVOLVING FUNDPSA3123HIGHWAY PATROL DIVISIONPSA3123CRIMINAL INVESTIGATIONSPSA3123AGENCY SUPPORT DIVISIONPSA3123DIRECTOR'S OFFICE DIVISIONPSA3123COMMUNICATIONS GROUPPSA3123LOGISTICAL SUPPORTPSA3123CASH TRANSFER TO GENERAL FUNDTOTAL FUND	\$	8,064,209.31	\$	49,645.21 (116,938.28) 11,718,304.31 - - - 11,651,011.24	\$	843,166.71 1,127,630.01 - 357,642.01 524,041.68 605,038.64 81,450.18 4,533,400.00 8,072,369.23	\$	11,642,851.32
CRIMINAL JUSTICE ENHANCEMENT FUNDPSA3702CJEF PASS THRU FUND (REV COLL)PSA3702APPROPRIATED ACTIVITYPSA3702CASH TRANSFER TO GENERAL FUNDTOTAL FUND	\$	471,229.48	\$	3,182,437.61 55,061.29 - 3,237,498.90	\$	2,886,500.00 450,000.00 3,336,500.00	\$	372,228.38

TRANSPORTATION	FUND BALANCE JULY, 1 2010	REVENUES AND TRANSFERS IN	EXPENDITURES AND TRANSFERS OUT	FUND BALANCE JUNE 30, 2011
STATE AVIATION FUND DTA 2005 AVIATION REVENUE		\$ 18,590,192.91	\$-	
DTA 2005 AVIATION REVENUE DTA 2005 GRAND CANYON AIRPORT REVENUE		3,276,402.22	φ -	
DTA 2005 AVIATION - FEDERAL REVENUE & EXPENDIT	TIRE	3,168,346.00		
DTA 2005 APPROPRIATED ACTIVITY	ONE	-	17,286,490.07	
TOTAL FUND	\$ 6,609,257.10	\$ 25,034,941.13	\$ 17,286,490.07	\$ 14,357,708.16
REGIONAL AREA ROAD FUND				
DTA 2029 M/RARF CONSTRUCTION		\$ 1,172,683.65	\$ (1,219,856.84)	
DTA 2029 M/RARF MJR ARTRIAL & INTERSECT IMPR 1	0.5	32,601,053.27	32,148,601.58	
DTA 2029 M/RARF CONSTRUCT FREEWAYS & OTH RT	56.2	383,137,707.34	317,900,316.81	
TOTAL FUND	\$ 286,100,608.80	\$ 416,911,444.26	\$ 348,829,061.55	\$ 354,182,991.51
STATE HIGHWAY FUND				
DTA 2030 SPECIAL 15% MAG CONSTRUCTION		\$ 11,227,335.64	\$-	
DTA 2030 SPECIAL 15% PAG CONSTRUCTION		3,771,875.14	-	
DTA 2030 UNDERGROUND STORAGE TANK ADMIN		-	56,086.06	
DTA 2030 AZ MATERIAL TRAINING CENTER		24,800.00	4,108.18	
DTA 2030 FEDERAL AID - HWY		9,346,988.82	-	
DTA 2030 HIGHWAY FUND REVENUE		878,803,132.48	-	
DTA 2030 SPECIAL PLATES		2,031,304.50	1,806,955.35	
DTA 2030 INSURANCE RECOVERY		2,529,526.75	1,591,359.73	
DTA 2030 HIGHWAY CONSTRUCTION		-	416,653,190.32	
DTA 2030 REGULAR 15% PHX MAG CONSTR		49,514,726.77	-	
DTA 2030 REGULAR 15% TUC-PAG CONSTR		16,572,281.60	-	
DTA 2030 WATERCRAFT SURVEY		-	38,867.43	
DTA 2030 POSTAGE FUND		1,358,499.02	1,416,609.01	
DTA 2032 STAN - MAG - 60%		171,733.61	23,392,487.48	
DTA 2032 STAN - PAG - 16%		8,529.26	196,701.15	
DTA 2032 STAN - TOC - 24%		172,462.47	501,952.74	
DTA 2033 TRANSPORT ACCELERATION INTEREST RE		14,303.11	3,320,600.00	
DTA 2034 RDS OF REGIONAL SIGNIFIC CONGSTN MIT	IGAT	2,538.47	-	
DTA 2035 STAN - RESTORATION		10,086,312.27	-	
DTA 2030 APPROPRIATED ACTIVITY TOTAL FUND	\$ 208,567,645.43	- \$ 985,636,349.91	525,051,393.10 \$ 974,030,310.55	\$ 220,173,684.79
ADOT FEDERAL PROGRAMS FUND				
DTA 2097 FED MOTOR CARRIER ASSIST PROGRAM (N	1VD)	\$-	\$ 326.62	
DTA 2097 HIGHWAY FATALITY FILE	(10)	v 120,167.90	117,652.86	
DTA 2097 FTA - JOB ACCESS REVERSE COMMUTE		1,120,690.72	1,235,850.06	
DTA 2097 FTA - NEW FREEDOM PROGRAM		555,800.31	558,493.14	
DTA 2097 VALLEY METRO RAIL		100,000.00	27,919.12	
DTA 2097 FTA - ELDERLY/DISABLED ASSISTANCE		3,433,995.48	3,506,198.96	
DTA 2097 FTA ARIZONA		15,688,008.00	15,681,465.22	
DTA 2097 FTA PLANNING ASSISTANCE		1,579,978.00	1,499,844.22	
TOTAL FUND	\$ 1,275,320.96	\$ 22,598,640.41	\$ 22,627,750.20	\$ 1,246,211.17
AIR QUALITY FUND				
DTA 2226 APPROPRIATED ACTIVITY		\$ 47,761.17	\$ 28,275.35	
TOTAL FUND	\$ 25,138.83	\$ 47,761.17	\$ 28,275.35	\$ 44,624.65
SAFETY ENFORCEMENT AND TRANSPORTATION				
INFRASTRUCTURE FUND				
DTA 2108 SAFETY ENF & TRANS INFRASTRUCTURE		\$ 28,935.50	\$-	
DTA 2108 SAFETY ENF & TRANS INFRASTRUCTURE		3,103,587.79	-	
DTA 2108 APPROPRIATED ACTIVITY	<u>م</u>	-	3,166,658.29	
TOTAL FUND	\$ 1,755,021.08	\$ 3,132,523.29	\$ 3,166,658.29	\$ 1,720,886.08

See accompanying notes to financial statements.

	-	ND BALANCE JLY, 1 2010	REVENUES AND TRANSFERS IN			ENDITURES AND ANSFERS OUT	FUND BALANCE JUNE 30, 2011	
ECONOMIC STRENGTH PROJECT FUND DTA 2244 ECONOMIC STRENGTH PROJECT DTA 2244 CASH TRANSFER TO GENERAL FUND			\$	1,004,479.09 -	\$	212,340.00 100,000.00		
TOTAL FUND	\$	297,749.91	\$	1,004,479.09	\$	312,340.00	\$	989,889.00
CASH DEPOSITS FUND DTA 2266 DEPOSITORY FOR REVENUE AUDITORS TRA TOTAL FUND	VEL	69,967.22	\$	(1,660.22)	\$	12,506.30	\$	55,800.70
	<u> </u>					· · · · ·		
VEHICLE INSPECTION AND TITLE ENFORCEMENT FU DTA 2272 VEHICLE INSPECTION & TITLE ENFORCEMEN DTA 2272 APPROPRIATED ACTIVITY			\$	1,921,225.00 -	\$	- 1,136,133.26		
TOTAL FUND	\$	5,930.42	\$	1,921,225.00	\$	1,136,133.26	\$	791,022.16
MOTOR VEHICLE LIABILITY INS ENFORCEMENT DTA 2285 MTR VHCL LIABILITY INS ENF ADMIN DTA 2285 APPROPRIATED ACTIVITY			\$	1,879,596.00	\$	- 1,731,176.33		
TOTAL FUND	\$	262,656.33	\$	1,879,596.00	\$	1,731,176.33	\$	411,076.00
MOTOR CARRIER SAFETY REVOLVING FUND DTA 2380 MOTOR CARRIER SAFETY PROGRAM TOTAL FUND	\$	29,768.73	\$	15,500.00	\$		\$	45,268.73
	<u> </u>		-	10,000.00	•		—	,
SHARED LOCATION AND ADVERTISING AGREEMENT EXPENSE FUND	\$	97,611.55	\$	-	\$	-	\$	97,611.55
DRIVING UNDER THE INFLUENCE ABATEMENT FUND)							
DTA 2422 APPROPRIATED ACTIVITY TOTAL FUND	\$	-	<u>\$</u> \$	148,100.00	<u>\$</u> \$	<u>148,100.00</u> 148,100.00	\$	-
	_							
EMPLOYEE RECOGNITION FUND DTA 2449 MVD EMPLOYEE AWARDS AND RECOGNITIC	N		\$	15,405.41	\$	17,726.01		
DTA 2449 TSG EMPLOYEE AWARDS AND RECOGNITIO				6,485.76		6,072.31		
TOTAL FUND	\$	16,811.15	\$	21,891.17	\$	23,798.32	\$	14,904.00
GRANT ANTICIPATION NOTES FUND								
DTA 2463 GRANT ANTICIPATION NOTES			\$	91,016,478.38	\$	88,826,291.87 55,615,489.71		
DTA 3846 BOND PROCEEDS GANS 2009A DTA 3849 BOND PROCEEDS GANS SERIES 2011A				265,850.80 171,759,582.87		15,678,811.60		
DTA 5052 DEBT SERVICE GANS SERIES 2003A				19,238,500.64		19,238,500.00		
DTA 5055 DEBT SERVICE GANS 2004A				5,851,661.52		5,851,581.26		
DTA 5057 DEBT SERVICE GANS 2004B				14,851,597.95		14,850,500.00		
DTA 5062 DEBT SERVICE GANS 2008A				42,821,320.99		42,820,600.00		
DTA 5065 DEBT SERVICE GANS 2009A DTA 5068 DEBT SERVICE GANS SERIES 2011A				2,642,825.00 3,422,285.24		2,642,825.00 3,422,285.24		
TOTAL FUND	\$!	55,903,839.95	\$ 3	351,870,103.39	\$	248,946,884.68	\$ 15	58,827,058.66
	\$	94.39	\$	91,016,478.38	\$	88,826,291.87	\$	2,190,280.90
RAILROAD CORRIDOR ACQUISITION FUND								
DTA 2493 STUDY, PLANS/ACQUISITION RR RIGHT-OF-V			\$	-	\$	4,739.04		
TOTAL FUND	\$	165,149.45	\$	-	\$	4,739.04	\$	160,410.41
AZ PROFESSIONAL BASEBALL CLUB								
SPECIAL PLATE FUND DTA 2540 AZ PROFESSIONAL BASEBALL CLUB SP PLA	TEQ		\$	155,435.02	\$	155,975.00		
TOTAL FUND	\$	115,478.87	э \$	155,435.02	э \$	155,975.00	\$	114,938.89

	FUND BALANCE JULY, 1 2010	REVENUES AND TRANSFERS IN	EXPENDITURES AND TRANSFERS OUT	FUND BALANCE JUNE 30, 2011
AZ PROFESSIONAL BASKETBALL CLUB SPECIAL PLATE FUND				
DTA 2543 AZ PROFESSIONAL BASKETBALL CLB SP PLA TOTAL FUND	ATES \$ 21,442.15	\$53,119.98 \$53,119.98	\$ 51,170.00 \$ 51,170.00	\$ 23,392.13
STATEWIDE SPECIAL PLATES FUND DTA 2544 AZ PROF FOOTBALL CLUB SPEC PLATES FUI DTA 2545 TRANSPLANTATION AWARENESS SPEC PLATES DTA 2546 AZ MASONIC FRATERNITY SPEC PLATES FUI	TES	\$ 413,094.66 91,846.34 6,664.00	\$ 312,154.00 97,206.00	
DTA 2548 AZ AGRICULTURAL YOUTH ORG SPEC PLATE TOTAL FUND		16,294.25 \$ 527,899.25	11,679.00 \$ 421,039.00	\$ 282,463.12
ARIZONA HIGHWAY USER REVENUE FUND DTA 3113 HIGHWAY USER REVENUE DTA 3113 APPROPRIATED ACTIVITY TOTAL FUND	\$ 96,140,433.45	\$ 554,885,280.94 79,836,100.00 \$ 634,721,380.94	\$ 556,698,048.71 79,554,312.15 \$ 636,252,360.86	\$ 94,609,453.53
ADOT MVD CLEARING FUND DTA 3153 MVD REVENUE CLEARING DTA 3153 IRP PRORATE DTA 3153 INTERNATIONAL FUEL TAX AGREEMENT TOTAL FUND	\$ 45,143,748.24	\$ (16,585,051.58) 8,703,629.01 (141,893.88) \$ (8,023,316.45)	\$ - - - -	\$ 37,120,431.79
LOCAL AGENCY DEPOSITS FUND DTA 3701 LOCAL AGENCY DEPOSITS TOTAL FUND	\$ 1,404,189.82	\$ 175,239,500.41 \$ 175,239,500.41	\$ 167,647,112.92 \$ 167,647,112.92	\$ 8,996,577.31
UNDERGROUND STORAGE TANK CLEARING DTA 3728 UNDRGROUND STORAGE TANK TAX CLRNG TOTAL FUND	\$ 788,596.61	\$ 2,281,841.78 \$ 2,281,841.78	\$	\$ 3,070,438.39
RENTAL TAX AND BOND DEPOSIT DTA 3737 MVD BOND DEPOSITS DTA 3737 RIGHT OF WAY PRIVILEGE TAX TOTAL FUND	\$ 101,250.00	\$ 106,000.00 - \$ 106,000.00	\$ 	\$ 207,250.00
NATURAL RESOURCES				
OFFICE OF THE STATE FORESTER				
FIRE SUPPRESSION FUNDFOA2361PRE-POSITIONINGFOA2362WILDLAND FIRE COUNCILFOA2362CASH TRANSFER TO GENERAL FUNDFOA2369FEDERAL FIRESFOA2369CASH TRANSFER TO GENERAL FUNDTOTAL FUND	<u>\$ 5,875,146.19</u>	<pre>\$ 1,250,008.95 7,962,434.40 - 2,658,475.17 - \$ 11,870,918.52</pre>	\$ 798,711.28 7,782,802.13 280,100.00 3,171,469.39 246,900.00 \$ 12,279,982.80	<u>\$ 5,466,081.91</u>
ARIZONA GAME AND FISH DEPARTMENT				
FEDERAL GRANT FUND GFA 2000 WILDLIFE MANAGEMENT TOTAL FUND	\$ 258,391.04	\$	\$ 89,436.25 \$ 89,436.25	\$ 168,954.79
GAME AND FISH FUNDGFA 2027INTEREST EARNINGSGFA 2027REVENUE COLLECTIONS - APPROP FUNDSGFA 2027APPROPRIATED ACTIVITYGFA 2027INTERFUND TRANSFERSTOTAL FUND	\$ 7,175,299.41	\$ (2,143.40) 26,915,952.45 457,706.64 - \$ 27,371,515.69	\$ - 30,307,578.96 528.60 \$ 30,308,107.56	\$ 4,238,707.54

See accompanying notes to financial statements.

	FUND BALANCE JULY, 1 2010	REVENUES AND TRANSFERS IN	EXPENDITURES AND TRANSFERS OUT	FUND BALANCE JUNE 30, 2011	
GAME AND FISH REVOLVING FUNDGFA 2028FEDERAL AID FUND AOOGFA 2028WILDLIFE MANAGEMENTGFA 2028SHOOTING RANGE OPERATIONSGFA 2028OPERATIONSGFA 2028SMALL CONTRACTSGFA 2028INTERFUND TRANSFERSTOTAL FUND	\$ 2,461,289.42	\$ - 27,875,493.00 2,434,236.31 - 4,863,517.90 4,911.50 \$ 35,178,158.71	\$ 15,218.00 24,541,288.52 1,385,376.44 3,226,674.13 5,988,182.77 - \$ 35,156,739.86	\$ 2,482,708.27	
LAND WATER CONSERVATION RECREATION DEVELOPMENT GFA 2036 REVENUE COLLECTIONS - APPROP FUNDS TOTAL FUND	\$ 30,316.38	\$218.29 \$218.29	\$ \$	\$ 30,534.67	
CONSERVATION DEVELOPMENT FUND GFA 2062 WILDLIFE MANAGEMENT TOTAL FUND	\$ 5,146,225.56	\$ 1,482,974.74 \$ 1,482,974.74	\$ 1,504,950.00 \$ 1,504,950.00	\$ 5,124,250.30	
WATERCRAFT LICENSING FUND GFA 2079 REVENUE COLLECTIONS - APPROP FUNDS GFA 2079 APPROPRIATED ACTIVITY TOTAL FUND	\$ 1,080,380.38	\$ 4,472,207.75 - \$ 4,472,207.75	\$ - 4,007,447.47 \$ 4,007,447.47	\$ 1,545,140.66	
WILDLIFE THEFT PREVENTION FUND GFA 2080 OPERATIONS TOTAL FUND	\$ 78,640.89	\$ 163,368.73 \$ 163,368.73	\$ 182,264.39 \$ 182,264.39	\$ 59,745.23	
GAME NON-GAME FISH AND ENDANGERED SPECIES GFA 2127 REVENUE COLLECTIONS - APPROP FUNDS GFA 2127 APPROPRIATED ACTIVITY TOTAL FUND	\$ FUND \$ 286,838.19	\$ 157,478.16 - \$ 157,478.16	\$ - 227,593.75 \$ 227,593.75	\$ 216,722.60	
CAPITAL IMPROVEMENT FUND GFA 2203 REVENUE COLLECTIONS - APPROP FUNDS GFA 2203 APPROPRIATED ACTIVITY TOTAL FUND	\$ 445,155.17	\$ 1,504,119.01 191.02 \$ 1,504,310.03	\$ - 1,885,807.60 \$ 1,885,807.60	\$ 63,657.60	
WATERFOWL CONSERVATION GFA 2209 REVENUE COLLECTIONS - APPROP FUNDS GFA 2209 APPROPRIATED ACTIVITY TOTAL FUND	\$ 276,447.59	\$ 83,057.05 - \$ 83,057.05	\$ 159,547.13 \$159,547.13	\$ 199,957.51	
OFF-HIGHWAY VEHICLE RECREATION FUND GFA 2253 CASH TRANSFER TO GENERAL FUND GFA 2253 WATERCRAFT MGMT & OFF-HIGHWAY VEHIC TOTAL FUND	CLES \$ 583,471.33	\$ - 1,528,168.98 \$ 1,528,168.98	78,600.00 1,490,427.98 1,569,027.98	\$ 542,612.33	
WILDLIFE ENDOWMENT FUND GFA 2279 REVENUE COLLECTIONS - APPROP FUNDS TOTAL FUND	\$ 1,427,343.11	\$ 114,501.02 \$ 114,501.02	<u>\$</u> - <u>\$</u> -	\$ 1,541,844.13	
AZ GAME AND FISH HERITAGE FUND GFA 2295 WILDLIFE MANAGEMENT GFA 2295 INTERFUND TRANSFERS TOTAL FUND	\$ 4,052,326.74	\$ 10,093,287.30 528.60 \$ 10,093,815.90	\$ 10,932,910.94 - \$ 10,932,910.94	\$ 3,213,231.70	
FIREARMS SAFETY AND RANGES FUND GFA 2442 WILDLIFE MANAGEMENT TOTAL FUND	\$ 3,592.12	\$ 24.92 \$ 24.92	<u>\$</u> \$	\$ 3,617.04	

		JND BALANCE JULY, 1 2010	REVENUES AND TRANSFERS IN		EXPENDITURES AND TRANSFERS OUT		FUND BALANCE JUNE 30, 2011	
ARIZONA WILDLIFE CONSERVATION FUND GFA 2497 WILDLIFE MANAGEMENT TOTAL FUND	\$	4,090,779.95	\$ \$	5,583,114.68 5,583,114.68	\$ \$	5,112,333.06 5,112,333.06	\$	4,561,561.57
GAME AND FISH TRUST GFA 3111 REVENUE COLLECTIONS - NON-APPROP FU GFA 3111 OPERATIONS TOTAL FUND	NDS	5,333,277.17	\$ \$	1,375,041.15 807,835.50 2,182,876.65	\$	- 2,323,860.20 2,323,860.20	\$	5,192,293.62
GAME AND FISH KAIBAB CO-OP GFA 3714 REVENUE COLLECTIONS - NON-APPROP FU GFA 3714 OPERATIONS TOTAL FUND	NDS	75,615.62	\$	40,971.00 - 40,971.00	\$	- 7,788.00 7,788.00	\$	108,798.62
GAME AND FISH PUBLICATIONS REVOLVING GFA 4007 OPERATIONS TOTAL FUND	\$	27,390.93	\$ \$	160,150.17 160,150.17	\$ \$	152,895.79 152,895.79	\$	34,645.31
ARIZONA GEOLOGICAL SURVEY								
GEOLOGICAL SURVEY FUND GSA 3030 LOCAL GRANTS GSA 3030 GEOLOGICAL SURVEY PUBLICATIONS GSA 3030 VEHICLE RENTAL GSA 3030 GEOLOGICAL DONATIONS GSA 3030 INTERFUND TRANSFERS GSA 3040 NON-APPROPRIATED FIDUCIARY ACTIVITY TOTAL FUND	\$	161,486.80	\$	168,655.74 66,691.05 167,704.88 500.00 - - 76,125.00 479,676.67	\$	258,211.84 37,765.93 177,759.71 - 21.00 25,000.00 498,758.48	\$	142,404.99
ARIZONA MINES AND MINERAL RESOURCES								
MINES AND MINERAL RESOURCES FUND MNA 3156 MINING INFORMATION CENTER MNA 3157 MINERAL MUSEUM MNA 3157 CASH TRANSFER TO GENERAL FUND MNA 3158 PUBLICATIONS MNA 3159 MINERAL MUSEUM MNA 3159 MINING INFORMATION CENTER MNA 3159 PROJECTS CONTRACTS TOTAL FUND	\$	116,133.28	\$	(97,121.72) 16,227.36 - 7,272.02 - 46,553.50 43,268.66 16,199.82	\$	(93,252.39) 20,150.70 16,200.00 651.00 (35.20) 21,911.41 114,206.05 79,831.57	\$	52,501.53
ARIZONA STATE PARKS BOARD								
RESERVATION SURCHARGE REVOLVING FUND PRA 1304 RESERVATIONS-REVENUE PRA 1304 APPROPRIATED ACTIVITY TOTAL FUND	\$	74,400.00	\$ \$	381,927.02 600.00 382,527.02	\$ \$	- 381,927.02 381,927.02	\$	75,000.00
STATE LAKE IMPROVEMENT FUNDPRA 2106STATE LAKE IMPROVEMENT REVENUEPRA 2106SLIF ADMINISTRATIONPRA 2106SLIF STATE PARKS CAPITAL IMPROVEMENTPRA 2106INTEREST EARNINGSPRA 2106CASH TRANSFER TO GENERAL FUNDTOTAL FUND	\$	4,987,708.70	\$	4,996,595.90 - - 25,210.55 \$1,491,100.00 6,512,906.45	\$	5,376,711.32 478,369.92 - 2,364,600.00 8,219,681.24	\$	3,280,933.91
LAW ENFORCEMENT AND BOATING SAFETY FUND PRA 2111 BOATING LAW ENFORCEMENT AND SAFETY PRA 2111 APPROPRIATED ACTIVITY TOTAL FUND	rev \$		\$	1,965,112.99 - 1,965,112.99	\$ \$	3,611,316.26 3,611,316.26	\$	631,913.68

	FUND BALANCE JULY, 1 2010		ENUES AND NSFERS IN		NDITURES AND	ND BALANCE JNE 30, 2011
OFF-HIGHWAY VEHICLE RECREATION FUNDPRA 2253OFF HIGHWAY VEHICLE REVENUEPRA 2253OHV PROGRAM ADMINISTRATIONPRA 2253OHV PROGRAMS AND AIDPRA 2253INTEREST EARNINGSPRA 2253CASH TRANSFER TO GENERAL FUNDPRA 2253APPROPRIATED ACTIVITYTOTAL FUND	\$ 2,012,531.16		2,612,696.89 - 12,113.41 - 2,624,810.30	\$	226,759.68 609,931.00 - 861,900.00 666,215.26 2,364,805.94	\$ 2,272,535.52
ARIZONA STATE PARKS BOARD HERITAGE FUNDPRA 2291AHF INTEREST REVENUEPRA 2291AHF PROGRAM ADMINISTRATIONPRA 2291INTEREST EARNINGSPRA 2292AHF ACQ & DEV CAPITAL IMPROVEMENTPRA 2295AHF LRSP STATE PARKS CAPITAL IMPROVMPRA 2299AHF HISTORIC PRSRVTN CAPITAL IMPROVMTOTAL FUND		\$	913.75 - 24,820.04 5.78 - - 25,739.57	\$	- 162,199.94 - 3,960,424.04 700,000.00 841,037.28 5,663,661.26	\$
STATE PARKS FUND PRA 3117 INTEREST EARNINGS PRA 3117 DONATIONS TO STATE PARKS PRA 3117 CASH TRANSFER TO GENERAL FUND TOTAL FUND	\$ 530,573.00	\$	3,476.33 101,638.03 - 105,114.36	\$ \$	208,708.59 19,700.00 228,408.59	\$ 407,278.77
DEPARTMENT OF WATER RESOURCES						
ARIZONA WATER PROTECTION FUND WCA 1302 CAP/ARIZONA WATER PROTECTION FUND D WCA 1302 WATER PROTECTION FUND WCA 1302 CASH TRANSFER TO GENERAL FUND WCA 1303 WATER PROTECTION FUND TOTAL FUND	WR <u>\$ 6,127,791.28</u>		- 2,514,768.00 - 365,167.23 2,879,935.23	\$	83,693.17 1,236,664.56 41,700.00 410,093.47 1,772,151.20	\$ 7,235,575.31
ARIZONA WATER BANKING FUND WCA 2111 WATER BANKING AUTHORITY WCA 2112 WATER BANKING AUTHORITY WCA 2113 WATER BANKING AUTHORITY WCA 2117 WATER BANKING AUTHORITY WCA 2118 WATER BANKING AUTHORITY WCA 2120 WATER BANKING AUTHORITY WCA 2121 WATER BANKING AUTHORITY WCA 2121 WATER BANKING AUTHORITY WCA 2110 APPROPRIATED ACTIVITY TOTAL FUND	<u>\$ 3,290,943.18</u>	1	1,548,547.49 389,425.59 1,194,923.87 127.30 35.88 (632.33) 460,560.00 347,815.49 - -	\$	1,542,032.00 30,660.00 1,585,000.00 - - 460,560.00 609,932.00 455,800.00 4,683,984.00	\$ 2,547,762.47
GENERAL ADJUDICATION FUND WCA 2191 SURFACE WATER ADMIN & ADJUDICATION TOTAL FUND	\$ 41,568.98	\$ \$	10,388.08 10,388.08	\$ \$	10,560.00 10,560.00	\$ 41,397.06
AUGMENTATION-CONSERVATION ASSIST FUNDWCA 4010GROUNDWATER MANAGEMENTWCA 4021GROUNDWATER MANAGEMENTWCA 4030GROUNDWATER MANAGEMENTWCA 4040GROUNDWATER MANAGEMENTWCA 4070GROUNDWATER MANAGEMENTWCA 4040INTERFUND TRANSFERSTOTAL FUND	\$ 791,756.80	\$	314,327.03 76,836.58 13,206.74 235,175.85 40,765.54 - - 680,311.74	\$	497,795.40 92,005.95 52,400.00 305,388.82 5,451.53 0.01 953,041.71	\$ 519,026.83

	FUND BALANCE JULY, 1 2010			EVENUES AND RANSFERS IN		NDITURES AND	FUND BALANCE JUNE 30, 2011	
DAM REPAIR FUND								
WCA 2218 DAM SAFETY & FLOOD WARNING			\$	1,012,486.23	\$	935,901.33		
TOTAL FUND	\$	444,110.50	\$	1,012,486.23	\$	935,901.33	\$	520,695.40
ARIZONA WATER QUALITY FUND								
WCA 2304 GROUNDWATER MANAGEMENT			\$	300,760.15	\$	162,800.04		
WCA 2304 CASH TRANSFER TO GENERAL FUND				-		88,000.00		
TOTAL FUND	\$	3,710.05	\$	300,760.15	\$	250,800.04	\$	53,670.16
WATER RESOURCES FUND								
WCA 2398 OPERATING REVENUES			\$	744,079.80	\$	-		
TOTAL FUND	\$	-	\$	744,079.80	\$	-	\$	744,079.80
PUBLICATION AND MAILING FUND								
WCA 2410 GROUNDWATER MANAGEMENT			\$	2.374.03	\$	8,377.32		
WCA 2410 INTERFUND TRANSFERS			Ψ	0.01	Ψ	-		
TOTAL FUND	\$	7,235.69	\$	2,374.04	\$	8,377.32	\$	1,232.41
PRODUCTION AND COPYING FUND								
WCA 2411 GROUNDWATER MANAGEMENT			\$	5,215.46	\$	12,077.75		
TOTAL FUND	\$	17,733.15	\$	5,215.46	\$	12,077.75	\$	10,870.86
	<u> </u>		Ψ	0,210.10	Ψ	12,011.10	<u> </u>	10,010100
PURCHASE AND RETIREMENT FUND								
WCA 4110 GROUNDWATER MANAGEMENT			\$	6,164.15	\$	-		
WCA 4140 GROUNDWATER MANAGEMENT				246.00		-		
TOTAL FUND	\$	49,295.55	\$	6,410.15	\$	-	\$	55,705.70
WELL ADMINISTRATION								
WCA 2491 GROUNDWATER MANAGEMENT			\$	328,562.72	\$	177,503.02		
WCA 2491 INTEREST EARNINGS				7,000.00		-		
WCA 2491 CASH TRANSFER TO GENERAL FUND				-		123,000.00		
TOTAL FUND	\$	56,124.01	\$	335,562.72	\$	300,503.02	\$	91,183.71
ASSURED AND ADEQUATE WATER SUPPLY								
ADMINISTRATION FUND								
WCA 2509 OPERATING REVENUES			\$	165,986.88	\$	-		
WCA 2509 APPROPRIATED ACTIVITY				-		274,370.67		
TOTAL FUND	\$	319,692.40	\$	165,986.88	\$	274,370.67	\$	211,308.61
COLORADO RIVER WATER USE FEE CLEARING FUN	ND							
WCA 2538 STATEWIDE PLANNING			\$	9,629.98	\$	8,465.38		
TOTAL FUND	\$	-	\$	9,629.98	\$	8,465.38	\$	1,164.60
	-							

THIS PAGE INTENTIONALLY

LEFT BLANK

	FUND BALANCE JULY 1, 2010			EVENUES AND RANSFERS IN		ENDITURES AND	FUND BALANCE JUNE 30, 2011	
ARIZONA EXPOSITION AND STATE FAIR BOARD FUND								
ARIZONA EXPOSITION								
CLA 4001 APPROPRIATED ACTIVITY CLA 4001 GAAP EXPENDITURE OFFSET			\$	10,096,786.46 -	\$	9,595,486.32 438,060.93		
CLA 4001 GAAP REVENUE OFFSET				(662,554.87)		-		
CLA 4001 INTERFUND TRANSFERS	•	0 0 40 400 7 0	_	3,459.06	_	-	•	0 050 507 40
TOTAL FUND	\$	3,849,423.73	\$	9,437,690.65	\$	10,033,547.25	\$	3,253,567.13
STATE LOTTERY FUND								
ARIZONA STATE LOTTERY COMMISSION								
LOA 2122 REVENUE COLLECTIONS			\$	214,036,804.00	\$	134,949,995.01		
LOA 2122 ECONOMIC DEVELOPMENT				-		3,175,863.45		
LOA 2122 APPROPRIATED ACTIVITY				-		81,088,072.73		
LOA 2122 GAAP EXPENDITURE OFFSET				-		265,832.16		
TOTAL FUND	\$	11,022,329.26	\$	214,036,804.00	\$	219,479,763.35	\$	5,579,369.91
ARIZONA STATE LOTTERY COMMISSION LOA 3179 INTEREST EARNINGS			\$	70,597.27	\$	_		
LOA 3179 INTEREST EARNINGS			φ	158,068,230.91	φ	- 154,004,454.52		
TOTAL FUND	\$	9,060,503.07	\$	158,138,828.18	\$	154,004,454.52	\$	13,194,876.73
	<u> </u>	-,	_		<u> </u>	- , ,	<u> </u>	-, - ,
STATE INDUSTRIAL COMMISSION FUND								
STATE TREASURER								
TRA 9003 FUND ADMINISTRATION			\$	1,350,000.00	\$	-		
TRA 9003 INTERFUND TRANSFERS				-		732,074.55		
TOTAL FUND	\$	5,333,697.60	\$	1,350,000.00	\$	732,074.55	\$	5,951,623.05
DES UNEMPLOYMENT BENEFIT FUND								
STATE TREASURER								
TRA 9005 DES UNEMPLOYMENT BENEFIT FUND								
TRA 9005 INTERFUND TRANSFERS			\$	-	\$	3,426,576.96		
TOTAL FUND	\$	9,336,715.20	\$	-	\$	3,426,576.96	\$	5,910,138.24
DEPARTMENT OF ECONOMIC SECURITY DEA 4003 ADMINISTRATION			\$	3,278.52	\$	26,052.71		
DEA 4003 ADMINISTRATION DEA 4003 DIVISION OF EMPLOYMENT AND REHAB SERVICE			φ	3,278.52 19,934,018.12	φ	20,095,598.69		
TOTAL FUND	\$	983,251.99	\$	19,937,296.64	\$	20,121,651.40	\$	798,897.23
	_	,	—	,	<u> </u>	,	_	
HEALTHCARE GROUP FUND								
ARIZONA HEALTH CARE COST CONTAINMENT SYSTEM								
HCA 3198 HEALTHCARE GROUP PROGRAMMATIC			\$	37,931,288.25	\$	36,004,713.65		
HCA 3198 INTEREST EARNINGS				50,141.86		-		
HCA 3198 APPROPRIATED ACTIVITY				-		1,777,523.36		
HCA 3198 CASH TRANSFER TO GENERAL FUND	•	0 007 505 00		-	<u>_</u>	361,900.00	^	0 00 4 700 00
TOTAL FUND	\$	9,087,505.83	\$	37,981,430.11	\$	38,144,137.01	\$	8,924,798.93
STATE HOME FOR VETERANS TRUST FUND								
DEPARTMENT OF VETERANS SERVICES								
VSA 2355 STATE VETERANS HOME-REVENUE			\$	16,692,249.31	\$	-		
VSA 2356 STATE VETERANS HOME-REVENUE			•	962.61	•	-		
VSA 2355 APPROPRIATED ACTIVITY				-		15,301,798.76		
VSA 2356 GAAP EXPENDITURE OFFSET				-		337,822.15		
TOTAL FUND	\$	9,723,199.18	\$	16,693,211.92	\$	15,639,620.91	\$	10,776,790.19

		JND BALANCE JULY 1, 2010		REVENUES AND TRANSFERS IN		ENDITURES AND RANSFERS OUT	FUND BALANCE JUNE 30, 2011		
SMALL WATER SYSTEMS FUND WATER INFRASTRUCTURE FINANCE AUTHORITY									
WATER INFRASTRUCTURE FINANCE AUTHORITY WFA 2225 SMALL RURAL WATER SYSTEMS			\$	0.52	\$	-			
TOTAL FUND	\$	10,655.69	\$ \$	0.52	\$	-	\$	10,656.21	
					_		_	i	
CLEAN WATER REVOLVING FUND									
WATER INFRASTRUCTURE FINANCE AUTHORITY									
WFA 4311 WATER LOANS			\$	78,572,412.67	\$	68,154,835.40			
WFA 4312 ANNUAL DEBT SERVICE - LEVERAGED				81,682,834.39		61,588,416.11			
WFA 4313 ANNUAL DEBT SERVICE - STATE MATCH				16,734,290.40		1,045,052.34			
WFA 4315 DEBT SERVICE RESERVE				26,550.91		-			
WFA 4316 ADEQ WASTEWATER TREATMENT FD				-		16,993.73			
WFA 4316 CAPITAL GRANT TRANSFER WFA 4316 LOAN SERVICING				529,792.49 129,133.00		448,403.95 40,350.00			
WFA 4317 CAPITAL GRANT TRANSFER				129,133.00		7,500.00			
WFA 4317 LOAN SERVICING				22,878,811.54		7,735,987.18			
WFA 4319 LOAN ASSISTANCE				33,425,969.17		34,810,018.52			
WFA 4316 GAAP EXPENDITURE OFFSET				-		(62,122.58)			
WFA 4316 INTERFUND TRANSFERS				-		34,211.15			
TOTAL FUND	\$	38,344,732.01	\$	233,979,794.57	\$	173,819,645.80	\$	98,504,880.78	
DRINKING WATER REVOLVING FUND WATER INFRASTRUCTURE FINANCE AUTHORITY									
WFA 4320 DEBT SERVICE RESERVE			\$	178,266.82	\$	24,971.40			
WFA 4321 CAPITAL GRANT TRANSFER				1,122,301.38		788,164.43			
WFA 4322 CAPITAL GRANT TRANSFER				2,256.38		7,500.00			
WFA 4322 LOAN SERVICING				6,285,896.24		2,984,492.95			
WFA 4322 LOAN ASSISTANCE				2,217.32		-			
WFA 4324 LOAN SERVICING				18,934.52		-			
WFA 4324 LOAN ASSISTANCE				22,895,884.29		13,384,628.53			
WFA 4331 WATER LOANS				23,685,661.30		21,152,714.43			
WFA 4332 ANNUAL DEBT SERVICE - LEVERAGED				19,395,427.93		17,651,993.71			
WFA 4333 ANNUAL DEBT SERVICE - STATE MATCH				6,607,352.33		4,729,742.47			
WFA 4321 GAAP EXPENDITURE OFFSET WFA 4321 INTERFUND TRANSFERS				-		(57,732.68) 31,558.86			
TOTAL FUND	\$	47,112,742.43	\$	- 80,194,198.51	\$	60,698,034.10	\$	66,608,906.84	
			_			i	_		
FEDERAL ECONOMIC RECOVERY FUND WATER INFRASTRUCTURE FINANCE AUTHORITY									
WATER INFRASTRUCTORE FINANCE AUTHORITY WFA 2999 LOAN ASSISTANCE			\$	16,715,255.79	\$	16,897,007.43			
TOTAL FUND	\$	185,945.63	\$	16,715,255.79	\$	16,897,007.43	\$	4,193.99	
ASU COLLECTIONS - APPROPRIATIONS ARIZONA STATE UNIVERSITY									
ASA 1411 REVENUE COLLECTIONS			¢	414,285,670.00	\$	_			
ASA 1411 REVENUE COLLECTIONS ASA 1411 APPROPRIATED ACTIVITY			φ	414,203,070.00	φ	- 414,285,670.00			
TOTAL FUND	\$	-	\$	414,285,670.00	\$	414,285,670.00	\$	-	
	<u> </u>		<u> </u>	, ,	·	, ,	<u> </u>		
ASU COLLEGIATE PLATES FUND									
ARIZONA STATE UNIVERSITY									
ASA 2239 ACADEMIC SCHOLARSHIPS	•		\$	262,376.29	\$	262,376.29	•		
TOTAL FUND	\$	-	\$	262,376.29	\$	262,376.29	\$	-	
TECHNOLOGY AND RESEARCH INITIATIVE FUND									
ARIZONA STATE UNIVERSITY									
ASA 2472 REVENUE COLLECTIONS			\$	3,600,000.00	\$	-			
ASA 2472 APPROPRIATED ACTIVITY				-		3,600,000.00			
TOTAL FUND	\$	-	\$	3,600,000.00	\$	3,600,000.00	\$	-	

See accompanying notes to financial statements.

	FUND BALANCE JULY 1, 2010		REVENUES AND TRANSFERS IN		ENDITURES AND	FUND BALANCE JUNE 30, 2011	
UNIV CAPITAL IMPROVEMENT LEASE-TO-OWN BOND FUND							
BOARD OF REGENTS							
BRA 3042 UNIV CAP IMP LEASE-TO-OWN AND BOND FUND		\$	13,396,976.40	\$	7,433,061.39		
TOTAL FUND	-	\$	13,396,976.40	\$	7,433,061.39	\$	5,963,915.01
		\$	91 506 022 92	¢			
NAA 1421 REVENUE COLLECTOR-MAIN CAMPUS NAA 1421 APPROPRIATED ACTIVITY		φ	81,506,033.82	\$	- 81,510,100.00		
TOTAL FUND	30,273.00	\$	81,506,033.82	\$	81,510,100.00	\$	26,206.82
NAU COLLEGIATE PLATES FUND							
NORTHERN ARIZONA UNIVERSITY							
NAA 2240 ACADEMIC SCHOLARSHIPS		\$	63,798.04	\$	63,254.04		
TOTAL FUND	3,298.00	\$	63,798.04	\$	63,254.04	\$	3,842.00
U OF A MAIN CAMPUS COLLECTIONS - APPROPRIATIONS							
UNIVERSITY OF ARIZONA							
UAA 1402 MAIN CAMPUS REVENUE COLLECTOR		\$	242,462,600.00	\$	-		
UAA 1402 SIERRA VISTA CAMPUS REVENUE COLLECTION			2,071,700.00		-		
UAA 1402 HEALTH SCIENCES OPERATING REVENUE COLL UAA 1402 COM-PHOENIX REVENUE COLLECTOR			21,397,700.00 3,860,500.00		-		
UAA 1402 COM-FROENIX REVENUE COLLECTOR			3,000,000.00		- 269,792,500.00		
TOTAL FUND \$	-	\$	269,792,500.00	\$	269,792,500.00	\$	-
		<u> </u>		<u> </u>	;;;;	<u> </u>	
U OF A COLLEGIATE PLATES FUND							
UNIVERSITY OF ARIZONA							
UAA 2238 COLLEGIATE PLATE SCHOLARSHIPS		\$	264,950.65	\$	157,700.00		
TOTAL FUND	439,174.96	\$	264,950.65	\$	157,700.00	\$	546,425.61
ACQUISITION AND PRESERVATION FUND							
UNIVERSITY OF ARIZONA							
UAA 3032 PRESERVATION PROGRAM		\$	969.83	\$	-	•	105 0 17 00
TOTAL FUND	134,277.47	\$	969.83	\$	-	\$	135,247.30
AZ CORRECTIONAL INDUSTRIES REVOLVING FUND							
DEPARTMENT OF CORRECTIONS							
DCA 4002 INTEREST EARNINGS		\$	8,737.45	\$	-		
DCA 4002 ACI - OPERATIONS			33,555,802.33		31,997,841.56		
DCA 4002 INTERFUND TRANSFERS TOTAL FUND \$	2,753,627.19	\$	- 33,564,539.78	\$	88,652.93 32,086,494.49	\$	4,231,672.48
ARIZONA HIGHWAYS MAGAZINE FUND DEPARTMENT OF TRANSPORTATION							
DTA 2031 ARIZONA HIGHWAYS MAGAZINE		\$	5,402,365.12	\$	4,529,572.17		
DTA 2031 CASH TRANSFER TO GENERAL FUND		φ	851,400.00	φ	4,529,572.17 851,400.00		
TOTAL FUND	(1,523,096.45)	\$	6,253,765.12	\$	5,380,972.17	\$	(650,303.50)
HIGHWAY EXPANSION AND EXTENSION LOAN PROGRAM FUND							
DEPARTMENT OF TRANSPORTATION							
DTA 2417 HELP - RESTRICTED		\$	10,404.94	\$	-		
DTA 2417 HELP - UNRESTRICTED			4,947,721.59	_	83,369.16		
TOTAL FUND	66,819,124.23	\$	4,958,126.53	\$	83,369.16	\$	71,693,881.60

THIS PAGE INTENTIONALLY

LEFT BLANK

	FUND BALANCE JULY 1, 2010	REVENUES AND TRANSFERS IN	EXPENDITURES AND TRANSFERS OUT	FUND BALANCE JUNE 30, 2011
GENERAL GOVERNMENT				
DEPARTMENT OF ADMINISTRATION				
PERSONNEL DIVISION FUND				
ADA 1107 REVENUE COLLECTIONS ADA 1107 APPROPRIATED ACTIVITY		\$ 15,099,727.47 12.63	\$- 14,142,195.69	
ADA 1107 GAAP EXPENDITURE OFFSET		-	(9,750.81)	
TOTAL FUND	\$ 192,879.10	\$ 15,099,740.10	\$ 14,132,444.88	\$ 1,160,174.32
SPECIAL EMPLOYEE HEALTH INS TRUST FUND				
ADA 3015 NON APPROPRIATED BENEFITS PROGRAM		\$ 785,014,700.79	\$ 656,284,845.86	
ADA 3015 APPROPRIATED ACTIVITY ADA 3015 GAAP EXPENDITURE OFFSET		14,537.90	4,253,840.95 38,821.38	
TOTAL FUND	\$ 104,377,316.05	\$ 785,029,238.69	\$ 660,577,508.19	\$ 228,829,046.55
MOTOR VEHICLE POOL REVOLVING FUND				
ADA 4204 MOTOR POOL RECEIVABLES		\$ 9,031,339.37	\$-	
ADA 4204 APPROPRIATED ACTIVITY		174,270.45	11,024,870.95	
ADA 4204 GAAP EXPENDITURE OFFSET TOTAL FUND	\$ (10,896,677.56)	- \$ 9,205,609.82	1,115,818.35 \$ 12,140,689.30	\$ (13,831,757.04)
TOTALTOND	\$ (10,030,077.30)	φ 9,203,009.82	φ 12,140,009.30	\$ (13,031,737.04)
SPECIAL SERVICES REVOLVING FUND				
ADA 4208 SPECIAL SERVICES ADA 4208 APPROPRIATED ACTIVITY		\$ 731,664.04 151,281.26	\$	
ADA 4208 GAAP EXPENDITURE OFFSET		-	(984.81)	
TOTAL FUND	\$ 455,592.86	\$ 882,945.30	\$ 1,007,316.25	\$ 331,221.91
STATE SURPLUS MATERIALS REVOLVING FUND				
ADA 4214 STATE SURPLUS PROPERTY RECEIVABLES		\$ 2,506,331.49	\$-	
ADA 4214 APPROPRIATED ACTIVITY		4,816.00	2,560,492.48	
ADA 4214 GAAP EXPENDITURE OFFSET TOTAL FUND	\$ (35,481.41)	- \$ 2,511,147.49	(239,493.73) \$ 2,320,998.75	\$ 154,667.33
	+ (00)10111	-,,	+ _,-==,===	+
FEDERAL SURPLUS MATERIALS REVOLVING FUND		* 7 4 044 00	¢	
ADA 4215 STATE SURPLUS PROPERTY RECEIVABLES ADA 4215 APPROPRIATED ACTIVITY		\$	\$- 96,444.75	
ADA 4215 GAAP EXPENDITURE OFFSET			649.07	
TOTAL FUND	\$ 69,179.88	\$ 71,844.03	\$ 97,093.82	\$ 43,930.09
RISK MANAGEMENT FUND				
ADA 4216 APPROPRIATED ACTIVITY		\$ 103,589,393.58	\$ 85,486,656.49	
ADA 4216 GAAP EXPENDITURE OFFSET		-	28,796.83	
ADA 4216 INTERFUND TRANSFERS TOTAL FUND	\$ 48,502,476.10	- \$ 103,589,393.58	8,889,223.37 \$ 94,404,676.69	\$ 57,687,192.99
CONSTRUCTION INSURANCE FUND ADA 4219 CASH TRANSFER TO GENERAL FUND		\$-	\$ 1,010,300.00	
ADA 4219 CONSTRUCTION INSURANCE PROGRAM		4,135,598.98	883,196.77	
TOTAL FUND	\$ 1,841,157.62	\$ 4,135,598.98	\$ 1,893,496.77	\$ 4,083,259.83
AUTOMATION OPERATIONS FUND				
ADA 4230 ISD RECEIVABLES		\$ 21,599,820.91	\$-	
		-	18,433,099.94	
ADA 4230 GAAP EXPENDITURE OFFSET TOTAL FUND	\$ 9,417,701.57	- \$ 21,599,820.91	274,395.59 \$ 18,707,495.53	\$ 12,310,026.95
		,,		. ,,

		FUND BALANCE JULY 1, 2010		EVENUES AND RANSFERS IN		ENDITURES AND	FUND BALANCE JUNE 30, 2011	
TELECOMMUNICATIONS FUND ADA 4231 TPO REVENUE ADA 4231 APPROPRIATED ACTIVITY ADA 4231 GAAP EXPENDITURE OFFSET TOTAL FUND	\$	5,181,945.89	\$	6,731,780.18 1,028,346.67 - 7,760,126.85	\$	7,815,000.32 1,348,911.92 9,163,912.24	\$	3,778,160.50
RETIREE ACCUMULATED SICK LEAVE FUND YYA 3200 RETIREE ACCUMULATED SICK LEAVE TOTAL FUND	\$	5,539,313.01	\$	11,928,490.89 11,928,490.89	\$ \$	14,615,314.21 14,615,314.21	\$	2,852,489.69
GOVERNMENT INFORMATION TECHNOLOGY								
INFORMATION TECHNOLOGY FUND GTA 2152 REVENUE COLLECTIONS GTA 2152 APPROPRIATED ACTIVITY GTA 2152 CASH TRANSFER TO GENERAL FUND GTA 2152 GAAP EXPENDITURE OFFSET GTA 2152 INTERFUND TRANSFERS TOTAL FUND	\$	685,691.98	\$	3,510,926.69 - - (51,139.94) 3,459,786.75	\$	2,575,506.11 459,700.00 (51,139.94) - 2,984,066.17	\$	1,161,412.56
GOVERNOR'S OFFICE								
STIMULUS STATEWIDE ADMIN FUND GVA 2950 STIMULUS STATEWIDE SWCAP COLLECTIONS TOTAL FUND	\$	5,018,033.21	\$	163,906.30 163,906.30	\$	1,695,814.14 1,695,814.14	\$	3,486,125.37
PERSONNEL BOARD								
PERSONNEL DIVISION FUND PBA 1107 REVENUE COLLECTIONS PBA 1107 APPROPRIATED ACTIVITY TOTAL FUND	\$	60,047.39	\$	423,100.84 - 423,100.84	\$ \$	- 343,752.27 343,752.27	\$	139,395.96
TRANSPORTATION								
DEPARTMENT OF TRANSPORTATION								
TRANSPORTATION DEPARTMENT EQUIPMENT FUNDDTA 2071 REVENUE COLLECTIONS ADOT EQUIPMENT FUDTA 2071 APPROPRIATED ACTIVITYTOTAL FUND	JND	1,042,517.67	\$	19,519,891.78 - 19,519,891.78	\$ \$	- 18,933,221.29 18,933,221.29	\$	1,629,188.16

	FUND BALANCE JULY 1, 2010				PENDITURES AND RANSFERS OUT	UND BALANCE JUNE 30, 2011
GENERAL GOVERNMENT	_					
DEPARTMENT OF ADMINISTRATION						
LEGISLATIVE, EXECUTIVE , AND JUDICIAL PUBLIC BUILDING LAND FUND ADA 3127 REVENUE COLLECTIONS ADA 3127 INTEREST EARNINGS ADA 3127 GAAP EXPENDITURE OFFSET		\$	224,299.42 35.11 -	\$	- - 39,750.99	
TOTAL FUND	\$ 1,590,287.52	\$	224,334.53	\$	39,750.99	\$ 1,774,871.06
ADA 3130 MINERS' HOSPITAL FOR DISABLED MINERS LAND FUND	\$ 2,590.45	\$		\$		\$ 2,590.45
STATE TREASURER						
PUBLIC ROADS AND PUBLIC EDUCATION FUND TRA 2059 FUND ADMINISTRATION TOTAL FUND	\$ 874,679.57	\$ \$	(775,600.73) (775,600.73)	\$ \$	<u> </u>	\$ 99,078.84
TREASURER ENDOWMENT FIXED-INCOME POOL TRA 3318 FUND ADMINISTRATION TOTAL FUND	\$ 2,352,027,250.02	\$ \$	137,435,789.51 137,435,789.51	\$ \$	<u>-</u>	\$ 2,489,463,039.53
ENDOWMENT RENTAL INCOME PREPAYMENT FUND TRA 3323 FUND ADMINISTRATION TOTAL FUND	\$ 29,929,342.14	\$ \$	1,213,916.35 1,213,916.35	\$ \$	<u> </u>	\$ 31,143,258.49
HEALTH AND WELFARE	-					
DEPARTMENT OF HEALTH SERVICES						
STATE HOSPITAL LAND EARNINGS FUND HSA 3128 ASH ENDOWMENT EARNINGS HSA 3128 APPROPRIATED ACTIVITY HSA 3128 GAAP EXPENDITURE OFFSET TOTAL FUND	\$ 1,041,345.15	\$	383,832.84 - - 383,832.84	\$	- 169,090.45 1,628.28 170,718.73	\$ 1,254,459.26
ARIZONA PIONEERS' HOME	, <u>, , , , , , , , , , , , , , , , </u>	· <u> </u>	,		,	 <u> </u>
STATE CHARITABLE, PENAL AND						
REFORMATORY INSTITUTIONS LAND FUND PIA 3129 NON GENERAL FUND REVENUE PIA 3129 INTEREST EARNINGS PIA 3129 APPROPRIATED ACTIVITY TOTAL FUND	\$ 3,750,655.91	\$	1,190,817.24 22,092.10 - 1,212,909.34	\$	- - 1,895,657.94 1,895,657.94	\$ 3,067,907.31
MINERS HOSPITAL FOR DISABLED MINERS LAND FUND - EARNINGS PIA 3130 NON GENERAL FUND REVENUE PIA 3130 INTEREST EARNINGS PIA 3130 APPROPRIATED ACTIVITY PIA 3130 GAAP EXPENDITURE OFFSET TOTAL FUND	\$ 1,067,030.44	\$	1,519,609.64 1,454.87 - - 1,521,064.51	\$	2,511,317.55 4,249.08 2,515,566.63	\$ 72,528.32
		-			-	

EDUCATION	FUND BALANCE JULY 1, 2010	REVENUES AND TRANSFERS IN	EXPENDITURES AND TRANSFERS OUT	FUND BALANCE JUNE 30, 2011
ARIZONA BOARD OF REGENTS				
AGRICULTURAL AND MECHANICAL COLLEGES LAND FUND - EARNINGS BRA 3131 UNIVERSITY LAND EARNINGS TOTAL FUND	\$ 2,761.8	\$ 181,636.06 \$ 181,636.06	\$ 170,219.00 \$ 170,219.00	\$ 14,178.89
MILITARY INSTITUTE LAND FUND - EARNINGS BRA 3132 UNIVERSITY LAND EARNINGS TOTAL FUND	\$ 100.6	\$ 66,795.37 \$ 66,795.37	\$ 66,109.00 \$ 66,109.00	\$ 787.02
UNIVERSITIES LAND FUND - EARNINGS BRA 3134 UNIVERSITY LAND EARNINGS TOTAL FUND	\$ 430,466.03	\$ 1,556,033.11 3 \$ 1,556,033.11	\$ 1,884,408.77 \$ 1,884,408.77	\$ 102,090.37
NORMAL SCHOOL LAND EARNINGS BRA 3136 UNIVERSITY LAND EARNINGS TOTAL FUND	\$ 0.3	\$ 156,342.70 6 \$ 156,342.70	\$ 151,017.82 \$ 151,017.82	\$ 5,325.24
DEPARTMENT OF EDUCATION				
PERMANENT STATE SCHOOL FUND - EARNINGS EDA 3138 APPROPRIATED ACTIVITY TOTAL FUND	\$ 37.20	\$ 25,497,062.89 \$ 25,497,062.89	\$ 25,497,062.89 \$ 25,497,062.89	\$ 37.26
AZ STATE SCHOOLS FOR THE DEAF & BLIND				
SCHOOLS FOR THE DEAF AND THE BLIND FUND SDA 2444 SCHOOLS FOR DEAF AND BLIND SDA 2444 APPROPRIATED ACTIVITY TOTAL FUND	\$ 293,876.8	\$ (64.62) 13,198,971.46 \$ 13,198,906.84	\$ <u>12,641,262.00</u> \$ 12,641,262.00	\$ 851,521.68
UNIVERSTIY OF ARIZONA				
SCHOOL OF MINES LAND FUND UAA 3133 U OF A EARNINGS TOTAL FUND PROTECTION AND SAFETY	\$ 60,320.4	\$ 433,168.39 \$ 433,168.39	\$ - \$ -	\$ 493,488.85
	_			
DEPARTMENT OF CORRECTIONS				
PENITENTIARY LAND FUND - EARNINGS DCA 3140 PENITENTIARY LAND EARNINGS DCA 3140 GAAP EXPENDITURE OFFSET TOTAL FUND	\$ 1,474,903.2	\$ 1,213,192.39 - 1 \$ 1,213,192.39	\$	\$ 2,638,034.36
STATE CHARITABLE, PENAL AND REFORMATORY INSTITUTIONS LAND FUND DCA 3141 APPROPRIATED BEDS DCA 3141 GAAP EXPENDITURE OFFSET DCA 3141 INTERFUND TRANSFERS		\$ 606,675.76 - -	\$ 279,993.58 114,819.71 198.76	
TOTAL FUND	\$ 3,013,319.92	2 \$ 606,675.76	\$ 395,012.05	\$ 3,224,983.63

DEPARTMENT OF JUVENILE CORRECTIONS	FUND BALANCE JULY 1, 2010			EVENUES AND RANSFERS IN		PENDITURES AND RANSFERS OUT	FUND BALANCE JUNE 30, 2011		
STATE CHARITABLE, PENAL AND REFORMATORY INSTITUTIONS LAND FUND DJA 3029 OPERATING REVENUE DJA 3029 APPROPRIATED ACTIVITY DJA 3029 GAAP EXPENDITURE OFFSET TOTAL FUND	\$	2,332,799.24	\$	595,408.67 - - 595,408.67	\$	- 1,098,600.00 37,187.64 1,135,787.64	\$	1,792,420.27	
NATURAL RESOURCES	-								
UNIVERSITIES LAND EARNINGS	\$	98,711.58	\$		\$	-	\$	98,711.58	
TRUST LAND MANAGEMENT FUND	<u> </u>		<u> </u>		<u> </u>		<u> </u>		
LDA 3146 REVENUE COLLECTIONS LDA 3146 APPROPRIATED ACTIVITY LDA 3146 GAAP EXPENDITURE OFFSET			\$	14,164,803.62 65,471.70 -	\$	- 8,312,736.60 (69,882.25)			
TOTAL FUND	\$	3,121,926.74	\$	14,230,275.32	\$	8,242,854.35	\$	9,109,347.71	
LAND CLEARANCE			\$		\$	2,987,087.76			
TOTAL FUND	\$	9,691,769.92	ֆ \$	-	э \$	2,987,087.76	\$	6,704,682.16	

THIS PAGE INTENTIONALLY

LEFT BLANK

ADD Constrained and a set of the set			ND BALANCE ULY 1, 2010		EVENUES AND RANSFERS IN		ENDITURES AND RANSFERS OUT		IND BALANCE UNE 30, 2011
ADD SIG (3.25) S - ADA 3035 NON APPROPRIATED BENEFITS PROGRAM ADA S 3,355,397,00 S 34,479,813.66 S 3,332,206.69 ADOA-MSD PLAN DEPOSITS TOTAL FUND S 132.04 S 34,479,813.66 S 3,332,206.69 ADOA-MSD PLAN DEPOSITS TOTAL FUND S 132.04 S 3 - S 100.00 ATTORNEY GENERAL S 132.04 S - S 100.00 COURT ORDERED TUST FUND AGA 300,400,400 PUNC PUNCOV DIVISION S 6,537,172.01 S 5,175,461.73 AGA 800,7 IPULC AVVCCAV DIVISION S 6,537,127.01 S 5,175,461.73 AGA 800,7 IPULC AVVCCAV DIVISION S 6,537,127.01 S 5,175,461.73 AGA 800,7 IPULC AVVCCAV DIVISION 24,23 - - - AGA 800,7 IPULC AVVCCAV DIVISION 13,13 - - - AGA 800,7 IPULC AVVCCAV DIVISION 14,173 - - -	GENERAL GOVERNMENT								
ADA SOS NON APPROPRINTED ENFERTS PROGRAM \$ \$ \$ 3.4456,751.14 \$ 3.446,757.14 \$ 3.446,757.14 \$ 3.446,757.14 \$ 3.446,757.14 \$ 3.446,757.14 \$ 3.446,757.14 \$ 3.446,757.14 \$ 3.446,757.14 \$ 3.446,757.14 \$ 3.446,757.14 \$ 3.446,757.14 \$ 3.446,757.14 \$ \$ 3.3352.08 \$ 3.3352.08 \$ 3.3352.08.08 <th>DEPTMENT OF ADMINISTRATION</th> <th></th> <th></th> <th></th> <th></th> <th></th> <th></th> <th></th> <th></th>	DEPTMENT OF ADMINISTRATION								
ADA BOS NON APPROPRIATED BENEFITS PROGRAM 3	EMPLOYEE BENEFIT PLAN FUND								
TOTAL FUND \$ 3,355,397.06 \$ 34466,743.40 \$ 44470,031.86 \$ 3,332,208.69 ADDA-MSD PLAN DEPOSITS TOTAL FUND \$ 120.04 \$ (22.04) \$ \$ 100.00 ATTORNEY GENERAL 5 (22.04) \$ \$ 100.00 ATTORNEY GENERAL 5 (22.04) \$ 5, 175,461.73 \$ 100.00 ATTORNEY GENERAL 5 6,537,127.01 \$ 5,175,461.73 \$ 5,175,461.73 AGB 355 FUBLIC ADVCOCKY DINSION 5 6,537,127.01 \$ 5,175,461.73 \$ 6,557,427.01 AGB 355 FUBLIC ADVCOCKY DINSION 24.22 - \$ 6,557,427.01 \$ 5,175,461.73 AGB 355 FUBLIC ADVCOCKY DINSION 24.22 - \$ 6,577,427.01 \$ 5,175,461.73 AGB 355 FUBLIC ADVCOCKY DINSION 24.22 - \$ 6,577,127.01 \$ 5,175,461.73 AGB 355 FUBLIC ADVCOCKY DINSION 24.22 - \$ 5,175,461.73 \$ 5,175,461.73 AGB 355 FUBLIC ADVCOCKY DINSION 24.22 - \$ 6,577,173 \$ 5,175,461.73 AGB 455 FUBLIC ADVCOCKY DINSION 12.22 26.653 \$ 1,175 \$ 6,577,173 \$ 5,775,0				\$	· · ·	\$	-		
ADA Sign Bullouriki PLAN DEPOSITS TOTAL FUND S 132.04 S (32.04) S - S 100.00 ATTORNEY GENERAL - - - - 5 100.00 ATORNEY GENERAL - - - - - 5 100.00 ATORNEY GENERAL -		\$	3 355 397 06	\$		\$		\$	3 332 208 69
ADA 3 198 BULDINO PLAND REPORTS \$ 132.04 \$ 132.0		<u> </u>	0,000,001100	—	01,100,110.10	Ψ	01,110,001.00	<u> </u>	0,002,200100
TOTAL FUND \$ 132.04 \$ (32.04) \$. \$ 100.09 ATTORNEY GENERAL -									
ATTORNEY GENERAL COURT ORDERED TRUST FUND AGA 3181 PUBLIC ADVOCACY DIVISION \$ 6,537,127.01 \$ 5,175,461,73 AGA 8855 PUBLIC ADVOCACY DIVISION 30,44 4,490,05 AGA 8855 PUBLIC ADVOCACY DIVISION 24,23 782,5 AGA 8855 PUBLIC ADVOCACY DIVISION 24,23 782,7 AGA 8857 PUBLIC ADVOCACY DIVISION 24,23 72,27 AGA 8857 PUBLIC ADVOCACY DIVISION 24,23 72,27 AGA 8857 PUBLIC ADVOCACY DIVISION 10,22 205,63 AGA 8857 PUBLIC ADVOCACY DIVISION 11,04,63 - AGA 8827 PUBLIC ADVOCACY DIVISION 1,104,63 - AGA 8827 PUBLIC ADVOCACY DIVISION 1,249,15 5,056,00 AGA 8827 PUBLIC ADVOCACY DIVISION 1,249,15 - AGA 8827 PUBLIC ADVOCACY DIVISION 1,249,15 - AGA 8827 PUBLIC ADVOCACY DIVISION 3,322,37 - AGA 8827 PUBLIC ADVOCACY DIVISION 1,249,15 - AGA 8827 PUBLIC ADVOCACY DIVISION 1,249,15 - AGA 8827 PUBLIC ADVOCACY DIVISION 4,37,17 - AGA 8827 PUBLIC ADVOCACY DIVISION<		¢	132.04					¢	100.00
COUNT ORDERED TRUST FUND \$ 5,175,461,73 AGA 3181 PUBLIC ADVOCACY DIVISION \$ 5,175,461,73 AGA 8505 PUBLIC ADVOCACY DIVISION 30,44 4,490,05 AGA 8505 PUBLIC ADVOCACY DIVISION 2,21 78,26 - AGA 8505 PUBLIC ADVOCACY DIVISION 2,21 78,27 - AGA 8505 PUBLIC ADVOCACY DIVISION 2,221 78,26 - AGA 8509 PUBLIC ADVOCACY DIVISION 0,22 20,633 - AGA 8509 PUBLIC ADVOCACY DIVISION 5,480,42 - - AGA 8509 PUBLIC ADVOCACY DIVISION 1,1104,633 - - AGA 8529 PUBLIC ADVOCACY DIVISION 1,249,15 - - AGA 8529 PUBLIC ADVOCACY DIVISION 1,249,15 - - AGA 8529 PUBLIC ADVOCACY DIVISION 3,322,13 5,006,00 - AGA 8529 PUBLIC ADVOCACY DIVISION 1,249,15 - - AGA 8529 PUBLIC ADVOCACY DIVISION 3,322,23 - -		φ	132.04	φ	(32.04)	ψ		φ	100.00
AGA Sist PUBLIC ADVOCACY DIVISION \$ 6,537,127.01 \$ 5,175,461.73 AGA 8569 PUBLIC ADVOCACY DIVISION 30,44 4,490.05 - AGA 8569 PUBLIC ADVOCACY DIVISION 2,221 785.27 - AGA 8569 PUBLIC ADVOCACY DIVISION 8,03 3,329.07 - AGA 8569 PUBLIC ADVOCACY DIVISION 0,222 206.63 - AGA 8519 PUBLIC ADVOCACY DIVISION 113.63 - - AGA 8519 PUBLIC ADVOCACY DIVISION 7.13 - - AGA 8519 PUBLIC ADVOCACY DIVISION 7.13 - - AGA 8519 PUBLIC ADVOCACY DIVISION 7.13 - - AGA 852 PUBLIC ADVOCACY DIVISION 7.17 - - AGA 853 PUBLIC ADVOCACY DIVISION 7.17 - - AGA 853 PUBLIC ADVOCAC	ATTORNEY GENERAL								
AGA Stop Public ADVOCACY DIVISION 78.26 - AGA Stop Public ADVOCACY DIVISION 2.21 785.27 AGA Stop Public ADVOCACY DIVISION 2.21 785.27 AGA Stop Public ADVOCACY DIVISION 2.21 785.27 AGA Stop Public ADVOCACY DIVISION 0.22 2.05.63 AGA Stop Public ADVOCACY DIVISION 0.22 2.05.63 AGA Stop Public ADVOCACY DIVISION 0.22 2.05.63 AGA Stop Public ADVOCACY DIVISION 131.53 - AGA Stop Public ADVOCACY DIVISION 7.13 - AGA Stop Public ADVOCACY DIVISION 3.922.13 5.036.00 AGA Stop Public ADVOCACY DIVISION 7.13 - AGA Stop Public ADVOCACY DIVISION 3.927.13 - AGA Stop Public ADVOCACY DIVISION 7.97.54 - AGA Stop Public ADVOCACY DIVISION 3.927.14 - AGA Stop Public ADVOCACY DIVISION 3.97.7 - AGA Stop Public ADVOCACY DIVISION 1.75 465.00 AGA Stop Public	COURT ORDERED TRUST FUND								
AGA BSOS FUELIC AVOCACY DIVISION 30.44 4.490.05 AGA BSOS FUELIC AVOCACY DIVISION 2.21 768.27 AGA BSOS FUELIC AVOCACY DIVISION 2.223 - AGA BSOS FUELIC AVOCACY DIVISION 0.22 2.05.63 AGA BSOS FUELIC AVOCACY DIVISION 131.53 - AGA BSOS FUELIC AVOCACY DIVISION 1.104.63 - AGA BSOS PUELIC AVOCACY DIVISION 3.922.07 - AGA BSOS PUELIC AVOCACY DIVISION 1.114.63 - AGA BSOS PUELIC AVOCACY DIVISION 3.922.13 5.036.00 AGA BSOS PUELIC AVOCACY DIVISION 3.922.13 5.036.00 AGA BSOS PUELIC AVOCACY DIVISION 3.922.6 - AGA BSOS PUELIC AVOCACY DIVISION 3.926.3 - AGA BSOS PUELIC AVOCACY DIVISION 3.926.3 - AGA BSOS PUELIC AVOCACY DIVISION 3.926.3 - AGA BSOS PUELIC AVOCACY DIVISION 3.927 - - AGA BSOS PUELIC AVOCACY DIVISION 1.249.15 - - AGA<	AGA 3181 PUBLIC ADVOCACY DIVISION			\$	6,537,127.01	\$	5,175,461.73		
AGA Store PUBLIC ADVOCACY DIVISION 2.21 78.27 AGA Store PUBLIC ADVOCACY DIVISION 2.42.3 - AGA Store PUBLIC ADVOCACY DIVISION 0.22 2.05.63 AGA Store PUBLIC ADVOCACY DIVISION 0.22 2.05.63 AGA Store PUBLIC ADVOCACY DIVISION 131.53 - AGA Store PUBLIC ADVOCACY DIVISION 7.13 - AGA Store PUBLIC ADVOCACY DIVISION 7.73 - AGA Store PUBLIC ADVOCACY DIVISION 7.73 - AGA Store PUBLIC ADVOCACY DIVISION 7.754 - AGA Store PUBLIC ADVOCACY DIVISION 3.922.13 5.058.00 AGA Store PUBLIC ADVOCACY DIVISION 7.73 - AGA Store PUBLIC ADVOCACY DIVISION 3.922.15 - AGA Store PUBLIC ADVOCACY DIVISION 3.922.15 - - AGA Store PUBLIC ADVOCACY DIVISION 3.922.25 - - AGA Store PUBLIC ADVOCACY DIVISION 3.927 - - - AGA Store PUBLIC ADVOCACY DIVISION 1.75 4.	AGA 8503 PUBLIC ADVOCACY DIVISION						-		
AGA B07 PUBLIC ADVOCACY DIVISION 8.08 3.329.07 AGA B050 PUBLIC ADVOCACY DIVISION 0.22 2.05.63 AGA B13 PUBLIC ADVOCACY DIVISION 131.53 - AGA B151 PUBLIC ADVOCACY DIVISION 5.480.42 - AGA B151 PUBLIC ADVOCACY DIVISION 7.13 - AGA B527 PUBLIC ADVOCACY DIVISION 3.222.13 5.036.00 AGA B527 PUBLIC ADVOCACY DIVISION 3.97 - AGA B526 PUBLIC ADVOCACY DIVISION 3.02.26 - AGA B537 PUBLIC ADVOCACY DIVISION 5.879.22 - AGA B547 PUBLIC ADVOCACY DIVISION							,		
AGA 8059 PUBLIC ADVOCACY DIVISION 0.22 205.63 AGA 8051 PUBLIC ADVOCACY DIVISION 0.22 205.63 AGA 8513 PUBLIC ADVOCACY DIVISION 5.80.42 - AGA 8514 PUBLIC ADVOCACY DIVISION 7.13 - AGA 8521 PUBLIC ADVOCACY DIVISION 7.13 - AGA 8525 PUBLIC ADVOCACY DIVISION 97.54 - AGA 8525 PUBLIC ADVOCACY DIVISION 97.54 - AGA 8525 PUBLIC ADVOCACY DIVISION 97.54 - AGA 8525 PUBLIC ADVOCACY DIVISION 30.27 - AGA 8537 PUBLIC ADVOCACY DIVISION 11.75 463.00 AGA 8537 PUBLIC ADVOCACY DIVISION 2.45.09 - - AGA 8547 PUBLIC ADVOCACY DIVISION									
AGA 8639 PUBLIC ADVOCACY DIVISION 131.53 AGA 8613 PUBLIC ADVOCACY DIVISION 11.04.63 AGA 8514 PUBLIC ADVOCACY DIVISION 7.13 AGA 8520 PUBLIC ADVOCACY DIVISION 7.13 AGA 8527 PUBLIC ADVOCACY DIVISION 3.22213 5.036.00 AGA 8527 PUBLIC ADVOCACY DIVISION 3.29213 5.036.00 AGA 8525 PUBLIC ADVOCACY DIVISION 3.297 AGA 8525 PUBLIC ADVOCACY DIVISION 3.327 AGA 8531 PUBLIC ADVOCACY DIVISION 3.327 AGA 8532 PUBLIC ADVOCACY DIVISION 3.327 AGA 8531 PUBLIC ADVOCACY DIVISION 0.54 AGA 8537 PUBLIC ADVOCACY DIVISION 0.54 AGA 8539 PUBLIC ADVOCACY DIVISION 2.522 - AGA 8549 PUBLIC ADVOCACY DIVISION 2.522 - AGA 8549 PUBLIC ADVOCACY DIVISION 4									
AGA 8513 PUBLIC ADVOCACY DIVISION 5480.42 - AGA 8514 PUBLIC ADVOCACY DIVISION 5480.42 - AGA 8521 PUBLIC ADVOCACY DIVISION 7.13 - AGA 8521 PUBLIC ADVOCACY DIVISION 3.362.13 5.308.00 AGA 8525 PUBLIC ADVOCACY DIVISION 97.54 - AGA 8525 PUBLIC ADVOCACY DIVISION 97.54 - AGA 8529 PUBLIC ADVOCACY DIVISION 97.54 - AGA 8529 PUBLIC ADVOCACY DIVISION 3.397 - AGA 8531 PUBLIC ADVOCACY DIVISION 3.397 - AGA 8532 PUBLIC ADVOCACY DIVISION 118.86 5.579.22 AGA 8537 PUBLIC ADVOCACY DIVISION 117.5 463.00 AGA 8541 PUBLIC ADVOCACY DIVISION									
AGA 8514 PUBLIC ADVOCACY DIVISION 1.104.63 - AGA 8520 PUBLIC ADVOCACY DIVISION 7.13 - AGA 8524 PUBLIC ADVOCACY DIVISION 3.292.13 5.038.00 AGA 8527 PUBLIC ADVOCACY DIVISION 1.249.15 - AGA 8526 PUBLIC ADVOCACY DIVISION 4.362.32 - AGA 8527 PUBLIC ADVOCACY DIVISION 302.26 - AGA 8532 PUBLIC ADVOCACY DIVISION 302.26 - AGA 8534 PUBLIC ADVOCACY DIVISION 1175 463.00 AGA 8534 PUBLIC ADVOCACY DIVISION 5.82 - - AGA 8534 PUBLIC ADVOCACY DIVISION 5.82 - - AGA 8540 PUBLIC ADVOCACY DIVISION 5.82 - - AGA 85412							-		
AGA 820 PUBLIC ADVOCACY DIVISION 1,104.63 - AGA 8521 PUBLIC ADVOCACY DIVISION 3,922.13 5,036.00 AGA 8524 PUBLIC ADVOCACY DIVISION 3,922.13 5,036.00 AGA 8525 PUBLIC ADVOCACY DIVISION 97.54 - AGA 8529 PUBLIC ADVOCACY DIVISION 30.22 - AGA 8529 PUBLIC ADVOCACY DIVISION 97.54 - AGA 8532 PUBLIC ADVOCACY DIVISION 30.02 - AGA 8532 PUBLIC ADVOCACY DIVISION 30.02 - AGA 8532 PUBLIC ADVOCACY DIVISION 187.64 - AGA 8532 PUBLIC ADVOCACY DIVISION 118.86 5.879.22 AGA 8537 PUBLIC ADVOCACY DIVISION 1.75 463.00 AGA 8540 PUBLIC ADVOCACY DIVISION 1.75 463.00 AGA 8540 PUBLIC ADVOCACY DIVISION 2.43.07 - AGA 8540 PUBLIC ADVOCACY DIVISION 88.95 - AGA 8540 PUBLIC ADVOCACY DIVISION							-		
AGA 8524 PUBLIC ADVOCACY DIVISION 3,922.13 5,036.00 AGA 8525 PUBLIC ADVOCACY DIVISION 1,249.15 - AGA 8525 PUBLIC ADVOCACY DIVISION 4,362.32 - AGA 8529 PUBLIC ADVOCACY DIVISION 302.26 - AGA 8532 PUBLIC ADVOCACY DIVISION 302.26 - AGA 8532 PUBLIC ADVOCACY DIVISION 302.73 - AGA 8532 PUBLIC ADVOCACY DIVISION 3197 - AGA 8537 PUBLIC ADVOCACY DIVISION 1197.49 - AGA 8537 PUBLIC ADVOCACY DIVISION 115 463.00 AGA 8537 PUBLIC ADVOCACY DIVISION 2,430.97 - AGA 8546 PUBLIC ADVOCACY DIVISION 2,430.97 - AGA 8546 PUBLIC ADVOCACY DIVISION 2,430.97 - AGA 8547 PUBLIC ADVOCACY DIVISION 8,895 - AGA 8547 PUBLIC ADVOCACY DIVISION 8,895 - AGA 8547 PUBLIC ADVOCACY DIVISION 11,245.00 36,377.24 AGA 8547 PUBLIC ADVOCACY DIVISION - 2,52.7 AGA 8614 PUBLIC ADV							-		
AGA 8525 PUBLIC ADVOCACY DIVISION 1,249.15 - AGA 8525 PUBLIC ADVOCACY DIVISION 97.54 - AGA 8531 PUBLIC ADVOCACY DIVISION 302.26 - AGA 8531 PUBLIC ADVOCACY DIVISION 302.26 - AGA 8531 PUBLIC ADVOCACY DIVISION 3097 - AGA 8531 PUBLIC ADVOCACY DIVISION 197.49 - AGA 8533 PUBLIC ADVOCACY DIVISION 0.54 - AGA 8533 PUBLIC ADVOCACY DIVISION 0.54 - AGA 8539 PUBLIC ADVOCACY DIVISION 0.54 - AGA 8540 PUBLIC ADVOCACY DIVISION 2.430.97 - AGA 8540 PUBLIC ADVOCACY DIVISION 2.430.97 - AGA 8540 PUBLIC ADVOCACY DIVISION 2.430.97 - AGA 8547 PUBLIC ADVOCACY DIVISION 2.527.7 AGA AGA 8648 PUBLIC ADVOCACY DIVISION	AGA 8521 PUBLIC ADVOCACY DIVISION				7.13		-		
AGA 8526 PUBLIC ADVOCACY DIVISION 97.54 - AGA 8529 PUBLIC ADVOCACY DIVISION 4,362.32 - AGA 8529 PUBLIC ADVOCACY DIVISION 3.97 - AGA 8532 PUBLIC ADVOCACY DIVISION 3.97 - AGA 8532 PUBLIC ADVOCACY DIVISION 197.49 - AGA 8534 PUBLIC ADVOCACY DIVISION 197.49 - AGA 8537 PUBLIC ADVOCACY DIVISION 0.54 - AGA 8537 PUBLIC ADVOCACY DIVISION 0.54 - AGA 8540 PUBLIC ADVOCACY DIVISION 5.82 - AGA 8540 PUBLIC ADVOCACY DIVISION 2,430.97 - AGA 8540 PUBLIC ADVOCACY DIVISION 7.47 8,167.98 AGA 8540 PUBLIC ADVOCACY DIVISION - 25.27 AGA 8548 PUBLIC ADVOCACY DIVISION - 1.406.56 AGA 8614 PUBLIC ADVOCACY DIVISION<	AGA 8524 PUBLIC ADVOCACY DIVISION				3,922.13		5,036.00		
AGA 8529 PUBLIC ADVOCACY DIVISION 302.26 - AGA 8531 PUBLIC ADVOCACY DIVISION 302.26 - AGA 8533 PUBLIC ADVOCACY DIVISION 197.49 - AGA 8533 PUBLIC ADVOCACY DIVISION 197.49 - AGA 8533 PUBLIC ADVOCACY DIVISION 18.86 5.879.22 AGA 8539 PUBLIC ADVOCACY DIVISION 17.75 463.00 AGA 8539 PUBLIC ADVOCACY DIVISION 5.82 - AGA 8540 PUBLIC ADVOCACY DIVISION 2.430.97 - AGA 8541 PUBLIC ADVOCACY DIVISION 88.95 - AGA 8542 PUBLIC ADVOCACY DIVISION 88.95 - AGA 8547 PUBLIC ADVOCACY DIVISION 11.248.50 36.377.24 AGA 8647 PUBLIC ADVOCACY DIVISION - 2.52.7 AGA 8649 PUBLIC ADVOCACY DIVISION - 12.48.50 36.31.28 AGA 8614 PUBLIC ADVOCACY DIVISION - 1.806.56 4.66.103.24 4.631.28 <td< td=""><td></td><td></td><td></td><td></td><td>,</td><td></td><td>-</td><td></td><td></td></td<>					,		-		
AGA 8531 PUBLIC ADVOCACY DIVISION 302.26 - AGA 8532 PUBLIC ADVOCACY DIVISION 3.397 - AGA 8534 PUBLIC ADVOCACY DIVISION 18.86 5.879.22 AGA 8537 PUBLIC ADVOCACY DIVISION 0.54 - AGA 8537 PUBLIC ADVOCACY DIVISION 0.54 - AGA 8537 PUBLIC ADVOCACY DIVISION 0.54 - AGA 8540 PUBLIC ADVOCACY DIVISION 2.43.097 - AGA 8540 PUBLIC ADVOCACY DIVISION 2.43.097 - AGA 8540 PUBLIC ADVOCACY DIVISION 88.95 - AGA 8540 PUBLIC ADVOCACY DIVISION 7.47 8.167.98 AGA 8540 PUBLIC ADVOCACY DIVISION 11.248.50 36.377.24 AGA 8640 PUBLIC ADVOCACY DIVISION 11.248.50 36.377.24 AGA 8602 PUBLIC ADVOCACY DIVISION - 25.27 AGA 8615 PUBLIC ADVOCACY DIVISION - 25.27 AGA 8615 PUBLIC ADVOCACY DIVISION - 1.806.56 AGA 8615 PUBLIC ADVOCACY DIVISION - 1.806.56 AGA 8615 PUBLIC A							-		
AGA 8532 PUBLIC ADVOCACY DIVISION 3.97 - AGA 8533 PUBLIC ADVOCACY DIVISION 197.49 - AGA 8537 PUBLIC ADVOCACY DIVISION 18.86 5.879.22 AGA 8533 PUBLIC ADVOCACY DIVISION 0.54 - AGA 8539 PUBLIC ADVOCACY DIVISION 5.82 - AGA 8541 PUBLIC ADVOCACY DIVISION 5.82 - AGA 8541 PUBLIC ADVOCACY DIVISION 2.430.97 - AGA 8541 PUBLIC ADVOCACY DIVISION 88.95 - AGA 8547 PUBLIC ADVOCACY DIVISION 7.47 8.167.98 AGA 8547 PUBLIC ADVOCACY DIVISION 11.248.50 36.377.24 AGA 8637 PUBLIC ADVOCACY DIVISION - 25.27 AGA 8637 PUBLIC ADVOCACY DIVISION - 25.27 AGA 8614 PUBLIC ADVOCACY DIVISION - 1.806.56 AGA 8614 PUBLIC ADVOCACY DIVISION - 1.806.56 AGA 8614 PUBLIC ADVOCACY DIVISION -							-		
AGA 8533 PUBLIC ADVOCACY DIVISION 197.49 - AGA 8534 PUBLIC ADVOCACY DIVISION 0.54 - AGA 8539 PUBLIC ADVOCACY DIVISION 0.54 - AGA 8539 PUBLIC ADVOCACY DIVISION 5.82 - AGA 8539 PUBLIC ADVOCACY DIVISION 2,430.97 - AGA 8540 PUBLIC ADVOCACY DIVISION 2,430.97 - AGA 8542 PUBLIC ADVOCACY DIVISION 88.95 - AGA 8546 PUBLIC ADVOCACY DIVISION 88.95 - AGA 8546 PUBLIC ADVOCACY DIVISION 88.95 - AGA 8546 PUBLIC ADVOCACY DIVISION 8.47 - AGA 8547 PUBLIC ADVOCACY DIVISION 11,245.50 36,377.24 AGA 8638 PUBLIC ADVOCACY DIVISION - 25.27 AGA 8615 PUBLIC ADVOCACY DIVISION - 6,060.18 AGA 8614 PUBLIC ADVOCACY DIVISION - - AGA 8615 PUBLIC ADVOCACY DIVISION - - AGA 8617 PUBLIC ADVOCACY DIVISION - - 1,806.56 AGA 8619 PUBLIC ADVOCACY DIVISION<							-		
AGA 8534 PUBLIC ADVOCACY DIVISION 18.86 5,879.22 AGA 8537 PUBLIC ADVOCACY DIVISION 0.54 - AGA 8539 PUBLIC ADVOCACY DIVISION 1.75 463.00 AGA 8540 PUBLIC ADVOCACY DIVISION 5.82 - AGA 8541 PUBLIC ADVOCACY DIVISION 2,430.97 - AGA 8541 PUBLIC ADVOCACY DIVISION 2,430.97 - AGA 8547 PUBLIC ADVOCACY DIVISION 7.47 8,167.98 AGA 8547 PUBLIC ADVOCACY DIVISION 7.47 8,167.98 AGA 8547 PUBLIC ADVOCACY DIVISION 11,245.50 36,377.24 AGA 8603 PUBLIC ADVOCACY DIVISION 11,245.50 36,377.24 AGA 8603 PUBLIC ADVOCACY DIVISION 66.00 - AGA 8615 PUBLIC ADVOCACY DIVISION 66.000 - AGA 8615 PUBLIC ADVOCACY DIVISION 66.000 - AGA 8615 PUBLIC ADVOCACY DIVISION 6.060.18 6.060.18 AGA 8615 PUBLIC ADVOCACY DIVISION - 1.806.56 AGA 8633 PUBLIC ADVOCACY DIVISION - 1.806.56 AGA							-		
AGA 8537 PUBLIC ADVOCACY DIVISION 0.54 - AGA 8539 PUBLIC ADVOCACY DIVISION 1.75 463.00 AGA 8540 PUBLIC ADVOCACY DIVISION 2,430.97 - AGA 8541 PUBLIC ADVOCACY DIVISION 2,430.97 - AGA 8542 PUBLIC ADVOCACY DIVISION 2,430.97 - AGA 8546 PUBLIC ADVOCACY DIVISION 88.95 - AGA 8546 PUBLIC ADVOCACY DIVISION 87.747 8,167.98 AGA 8546 PUBLIC ADVOCACY DIVISION 4.71 - AGA 8548 PUBLIC ADVOCACY DIVISION 11,248.50 36,377.24 AGA 8602 PUBLIC ADVOCACY DIVISION 66.00 - AGA 8614 PUBLIC ADVOCACY DIVISION 66.00 - AGA 8617 PUBLIC ADVOCACY DIVISION 61.03.24 4,631.28 AGA 8617 PUBLIC ADVOCACY DIVISION - 1.806.56 AGA 8631 PUBLIC ADVOCACY DIVISION - 1.806.56 AGA 8617 PUBLIC ADVOCACY DIVISION - 1.806.56 AGA 8631 PUBLIC ADVOCACY DIVISION - 1.806.56 AGA 8631 PU							5.879.22		
AGA 8540 PUBLIC ADVOCACY DIVISION 5.82 - AGA 8541 PUBLIC ADVOCACY DIVISION 2,430.97 - AGA 8542 PUBLIC ADVOCACY DIVISION 88.95 - AGA 8542 PUBLIC ADVOCACY DIVISION 88.95 - AGA 8547 PUBLIC ADVOCACY DIVISION 7.47 8,167.98 AGA 8547 PUBLIC ADVOCACY DIVISION 4.71 - AGA 8548 PUBLIC ADVOCACY DIVISION 11,248.50 36,377.24 AGA 8602 PUBLIC ADVOCACY DIVISION - 25.27 AGA 8603 PUBLIC ADVOCACY DIVISION - 25.27 AGA 8614 PUBLIC ADVOCACY DIVISION - 25.27 AGA 8614 PUBLIC ADVOCACY DIVISION - 1.806.56 AGA 8614 PUBLIC ADVOCACY DIVISION - 1.806.56 AGA 8629 IVILI RIGHTS DIVISION - 1.806.56 AGA 8631 PUBLIC ADVOCACY DIVISION - 5.309.022.67 \$ 4.970.925.82 COURT OF APPEALS DIVISION II \$ 575							-		
AGA 8541 PUBLIC ADVOCACY DIVISION 2,430.97 - AGA 8542 PUBLIC ADVOCACY DIVISION 88.95 - AGA 8546 PUBLIC ADVOCACY DIVISION 7.47 8,167.98 AGA 8547 PUBLIC ADVOCACY DIVISION 4.71 - AGA 8548 PUBLIC ADVOCACY DIVISION 4.71 - AGA 8548 PUBLIC ADVOCACY DIVISION - 25.27 AGA 8602 PUBLIC ADVOCACY DIVISION - 25.27 AGA 8603 PUBLIC ADVOCACY DIVISION - 25.27 AGA 8614 PUBLIC ADVOCACY DIVISION - 25.27 AGA 8603 PUBLIC ADVOCACY DIVISION - 25.27 AGA 8619 PUBLIC ADVOCACY DIVISION - 10.606.018 AGA 8619 PUBLIC ADVOCACY DIVISION - 11.248.50 33.500.00 AGA 8631 PUBLIC ADVOCACY DIVISION - 1.806.56 4.970.925.82 AGA 8631 PUBLIC ADVOCACY DIVISION - 5.309.022.67 \$ 4.970.925.82 JU	AGA 8539 PUBLIC ADVOCACY DIVISION				1.75		463.00		
AGA 8542 PUBLIC ADVOCACY DIVISION 88.95 - AGA 8546 PUBLIC ADVOCACY DIVISION 7.47 8,167.98 AGA 8547 PUBLIC ADVOCACY DIVISION 4.71 - AGA 8548 PUBLIC ADVOCACY DIVISION 36,377.24 - AGA 8602 PUBLIC ADVOCACY DIVISION - 25.27 AGA 8603 PUBLIC ADVOCACY DIVISION - 25.27 AGA 8603 PUBLIC ADVOCACY DIVISION - 25.27 AGA 8614 PUBLIC ADVOCACY DIVISION - 25.27 AGA 8614 PUBLIC ADVOCACY DIVISION - 25.27 AGA 8614 PUBLIC ADVOCACY DIVISION - 6.060.18 AGA 8614 PUBLIC ADVOCACY DIVISION - 1,806.56 AGA 8631 PUBLIC ADVOCACY DIVISION - 1,806.56 AGA 8631 PUBLIC ADVOCACY DIVISION - 5,309.022.67 \$ 4,970.925.82 COURT OF APPEALS DIVISION II	AGA 8540 PUBLIC ADVOCACY DIVISION				5.82		-		
AGA 8546 PUBLIC ADVOCACY DIVISION 7.47 8,167.98 AGA 8547 PUBLIC ADVOCACY DIVISION 11,248.50 36,377.24 AGA 8602 PUBLIC ADVOCACY DIVISION - 25.27 AGA 8603 PUBLIC ADVOCACY DIVISION - 25.27 AGA 8603 PUBLIC ADVOCACY DIVISION - 25.27 AGA 8603 PUBLIC ADVOCACY DIVISION 6.060.18 - AGA 8614 PUBLIC ADVOCACY DIVISION 6.060.18 - AGA 8615 PUBLIC ADVOCACY DIVISION 6.103.24 4.631.28 AGA 8622 CIVIL RIGHTS DIVISION - 1,806.56 AGA 8631 PUBLIC ADVOCACY DIVISION - 1,806.56 AGA 8631 PUBLIC ADVOCACY DIVISION - 1,806.56 AGA 8631 PUBLIC ADVOCACY DIVISION - 5,309.022.67 \$ 4,970,925.82 COURT OF APPEALS DIVISION II \$ 36,666,282.48 \$ 6,613,666.01 \$ 5,309.022.67 \$ 4,970,925.82 JUDGES RETIREMENT FUND \$ 37,50.0 \$ - \$ - \$ 5,75.00	AGA 8541 PUBLIC ADVOCACY DIVISION				2,430.97		-		
AGA 8547 PUBLIC ADVOCACY DIVISION 4.71 - AGA 8548 PUBLIC ADVOCACY DIVISION 11,248.50 36,377.24 AGA 8602 PUBLIC ADVOCACY DIVISION - 25.27 AGA 8603 PUBLIC ADVOCACY DIVISION - 25.27 AGA 8603 PUBLIC ADVOCACY DIVISION 6.060.18 6.060.18 AGA 8614 PUBLIC ADVOCACY DIVISION 6.060.18 6.060.18 AGA 8615 PUBLIC ADVOCACY DIVISION 6.103.24 4.631.28 AGA 8629 CIVIL RIGHTS DIVISION - 1,806.56 AGA 8633 PUBLIC ADVOCACY DIVISION - 1,806.56 AGA 8633 PUBLIC ADVOCACY DIVISION - 5,309.022.67 \$ 4,970,925.82 COURT OF APPEALS DIVISION II \$ 3,666,282.48 \$ 6,613,666.01 \$ 5,309.022.67 \$ 4,970,925.82 DEPARTMENT OF COMMERCE \$ 5,75.00 \$ - \$ 5,75.00 \$ - \$ 5,75.00 EPA 2498 STRATEGIC RESEARCH & INVESTMENT<							-		
AGA 8548 PUBLIC ADVOCACY DIVISION 11,248.50 36,377.24 AGA 8602 PUBLIC ADVOCACY DIVISION - 25.27 AGA 8603 PUBLIC ADVOCACY DIVISION 66.00 - AGA 8614 PUBLIC ADVOCACY DIVISION 6,060.18 6,060.18 AGA 8615 PUBLIC ADVOCACY DIVISION 6,103.24 4,631.28 AGA 8629 CIVIL RIGHTS DIVISION 33,500.00 77.19 AGA 8631 PUBLIC ADVOCACY DIVISION - 1,806.56 AGA 8633 PUBLIC ADVOCACY DIVISION - 5,309,022.67 \$ 4,970,925.82 COURT OF APPEALS DIVISION II JUDGES RETIREMENT FUND \$ 575.00 \$ - \$ 5,309,022.67 \$ 4,970,925.82 CEDC LOCAL COMMUNITIES FUND S 575.00 \$ - \$ 5,309,022.67 \$ 4,970,925.82 CEDC LOCAL COMMUNITIES FUND S 575.00 \$ - \$ 5,75.00 S 35,955.5 \$ 10,000.00							8,167.98		
AGA 8602 PUBLIC ADVOCACY DIVISION - 25.27 AGA 8603 PUBLIC ADVOCACY DIVISION 66.00 - AGA 8614 PUBLIC ADVOCACY DIVISION 6,060.18 6,060.18 AGA 8615 PUBLIC ADVOCACY DIVISION 6,103.24 4,631.28 AGA 8629 CIVIL RIGHTS DIVISION 33,500.00 77.19 AGA 8631 PUBLIC ADVOCACY DIVISION - 1,806.56 AGA 8631 PUBLIC ADVOCACY DIVISION - 56,227.00 TOTAL FUND \$ 3,666,282.48 \$ 6,613,666.01 \$ 5,309,022.67 \$ 4,970,925.82 COURT OF APPEALS DIVISION II							-		
AGA 8603 PUBLIC ADVOCACY DIVISION - AGA 8614 PUBLIC ADVOCACY DIVISION 6,060.18 AGA 8615 PUBLIC ADVOCACY DIVISION 6,103.24 AGA 8629 CIVIL RIGHTS DIVISION 33,500.00 AGA 8631 PUBLIC ADVOCACY DIVISION - AGA 8631 PUBLIC ADVOCACY DIVISION - AGA 8633 PUBLIC ADVOCACY DIVISION - TOTAL FUND \$ 3,666,282.48 \$ 6,613,666.01 COURT OF APPEALS DIVISION II - 5,309,022.67 JUDGES RETIREMENT FUND \$ 575.00 \$ - COURT OF COMMERCE - \$ - CEDC LOCAL COMMUNITIES FUND \$ 35,955.15 \$ 10,000.00					11,246.50				
AGA 8614 PUBLIC ADVOCACY DIVISION 6,060.18 6,060.18 AGA 8615 PUBLIC ADVOCACY DIVISION 6,103.24 4,631.28 AGA 8629 CIVIL RIGHTS DIVISION 33,500.00 77.19 AGA 8631 PUBLIC ADVOCACY DIVISION - 1,806.56 AGA 8633 PUBLIC ADVOCACY DIVISION - 56,227.00 TOTAL FUND \$ 3,666,282.48 \$ 6,613,666.01 \$ 5,309,022.67 \$ 4,970,925.82 COURT OF APPEALS DIVISION II					66.00				
AGA 8615 PUBLIC ADVOCACY DIVISION 6,103.24 4,631.28 AGA 8629 CIVIL RIGHTS DIVISION 33,500.00 77.19 AGA 8631 PUBLIC ADVOCACY DIVISION - 1,806.56 AGA 8633 PUBLIC ADVOCACY DIVISION - 56,227.00 TOTAL FUND \$ 3,666,282.48 \$ 6,613,666.01 \$ 5,309,022.67 \$ 4,970,925.82 COURT OF APPEALS DIVISION II - \$ 5,309,022.67 \$ 4,970,925.82 JUDGES RETIREMENT FUND \$ 575.00 \$ - \$ 5,309,022.67 \$ 4,970,925.82 COURT OF APPEALS DIVISION II - \$ 5,309,022.67 \$ 4,970,925.82 DEPARTMENT OF COMMERCE - \$ 575.00 - \$ - \$ 575.00 DEPARTMENT OF COMMERCE - \$ 575.00 \$ - \$ 10,000.00 \$ 10,000.00									
AGA 8629 CIVIL RIGHTS DIVISION 33,500.00 77.19 AGA 8631 PUBLIC ADVOCACY DIVISION - 1,806.56 AGA 8633 PUBLIC ADVOCACY DIVISION - 56,227.00 TOTAL FUND \$ 3,666,282.48 \$ 6,613,666.01 \$ 5,309,022.67 \$ 4,970,925.82 COURT OF APPEALS DIVISION II - \$ 5,309,022.67 \$ 4,970,925.82 JUDGES RETIREMENT FUND \$ 575.00 \$ - \$ 5,309,022.67 \$ 4,970,925.82 COURT OF APPEALS DIVISION II - \$ 5,309,022.67 \$ 4,970,925.82 DEPARTMENT OF COMMERCE - \$ 575.00 - \$ - \$ 575.00 DEPARTMENT OF COMMERCE - \$ 35,955.15 \$ 10,000.00 -					,				
AGA 8633 PUBLIC ADVOCACY DIVISION - 56,227.00 TOTAL FUND \$ 3,666,282.48 \$ 6,613,666.01 \$ 5,309,022.67 \$ 4,970,925.82 COURT OF APPEALS DIVISION II							77.19		
TOTAL FUND \$ 3,666,282.48 \$ 6,613,666.01 \$ 5,309,022.67 \$ 4,970,925.82 COURT OF APPEALS DIVISION II JUDGES RETIREMENT FUND \$ 575.00 \$ - \$ - \$ 575.00 JUDGES RETIREMENT FUND \$ 575.00 \$ - \$ - \$ 575.00 DEPARTMENT OF COMMERCE - \$ 575.00 \$ - \$ 575.00 CEDC LOCAL COMMUNITIES FUND \$ 35,955.15 \$ 10,000.00	AGA 8631 PUBLIC ADVOCACY DIVISION				-		1,806.56		
COURT OF APPEALS DIVISION II JUDGES RETIREMENT FUND \$ 575.00 DEPARTMENT OF COMMERCE CEDC LOCAL COMMUNITIES FUND EPA 2498 STRATEGIC RESEARCH & INVESTMENT \$ 35,955.15 \$ 10,000.00		۴	3 666 303 40	¢	-	¢		¢	1 070 025 02
JUDGES RETIREMENT FUND \$ 575.00 \$ - \$ 575.00 DEPARTMENT OF COMMERCE		\$	3,000,202.40	ð	0,013,000.01	Φ	5,309,022.87	Þ	4,970,923.62
DEPARTMENT OF COMMERCE CEDC LOCAL COMMUNITIES FUND EPA 2498 STRATEGIC RESEARCH & INVESTMENT \$ 35,955.15 \$ 10,000.00	COURT OF APPEALS DIVISION II								
CEDC LOCAL COMMUNITIES FUND EPA 2498 STRATEGIC RESEARCH & INVESTMENT \$ 35,955.15 \$ 10,000.00	JUDGES RETIREMENT FUND	\$	575.00	\$	-	\$	-	\$	575.00
EPA 2498 STRATEGIC RESEARCH & INVESTMENT \$ 35,955.15 \$ 10,000.00	DEPARTMENT OF COMMERCE								
	CEDC LOCAL COMMUNITIES FUND								
TOTAL FUND \$ 103,391.09 \$ 35,955.15 \$ 10,000.00 \$ 129,346.24						\$			
	TOTAL FUND	\$	103,391.09	\$	35,955.15	\$	10,000.00	\$	129,346.24

				EVENUES AND RANSFERS IN		PENDITURES AND RANSFERS OUT	FUND BALANCE JUNE 30, 2011		
ARIZONA STATE RETIREMENT SYSTEM (ASRS)									
AZ RETIREMENT SYSTEM ADMIN ACCOUNT RTA 1401 APPROPRIATED ACTIVITY RTA 1401 GAAP EXPENDITURE OFFSET RTA 1401 PRIOR YEAR ADJUSTMENT TO RETAINED EARNINGS TOTAL FUND	\$	560,803.02	\$	20,596,769.61 20,596,769.61	\$	20,023,019.92 (240,142.92) 2,387.88 19,785,264.88	\$	1,372,307.75	
ASRS ADMIN INVESTMENT EXPENSES ACCOUNT RTA 1407 INVESTMENT MANAGEMENT FEES RTA 1407 ADMINISTRATIVE EXPENSES RTA 1407 HEALTH INSURANCE SUBSIDY TOTAL FUND	\$	(763,445.64)	\$	72,825,442.94 72,825,442.94	\$	3,129,888.99 6,289,902.09 63,256,110.64 72,675,901.72	\$	(613,904.42)	
LTD TRUST FUND ADMINISTRATION ACCOUNTRTA1408 LTD APPEALS CHARGESRTA1408 APPROPRIATED ACTIVITYTOTAL FUND	\$	(219,785.30)	\$ \$	2,646,959.67 2,646,959.67	\$ \$	3,831.75 2,672,164.12 2,675,995.87	\$	(248,821.50)	
SUPREME COURT									
PUBLIC DEFENDER TRAINING FUND SPA 3013 PDTF ADMINISTRATION SPA 3013 CASH TRANSFER TO GENERAL FUND TOTAL FUND	\$	73,088.51	\$ \$	740,700.97 - 740,700.97	\$ \$	671,867.02 71,000.00 742,867.02	\$	70,922.46	
JUDGES RETIREMENT FUND	\$	12,689.51	\$	-	\$	-	\$	12,689.51	
ARIZONA STATE TREASURER									
CASH DEPOSIT - LIEU OF BOND TRA 6071 FUND ADMINISTRATION TRA 6201 FUND ADMINISTRATION TOTAL FUND	\$	166,053,528.40	\$	3,921,208.72 411.37 3,921,620.09	\$ \$	(8,822,089.45) - (8,822,089.45)	\$	178,797,237.94	
AZ FIRE FIGHTERS EMERGENCY PARAMEDIC MEMORIAL FUND TRA 3033 FUND ADMINISTRATION TOTAL FUND	\$	7,721.66	\$ \$	55.78 55.78	\$ \$		\$	7,777.44	
PRIVATE POSTSECONDARY EDUCATION CASH BOND FUND TRA 6210 FUND ADMINISTRATION TOTAL FUND	\$	276,818.61	\$	32,158.38 32,158.38	\$ \$		\$	308,976.99	
CONDEMNATION FUND TRA 3157 FUND ADMINISTRATION TRA 3157 INTEREST EARNINGS TOTAL FUND	\$	9,962,912.25	\$ \$	3,624,365.92 444.74 3,624,810.66	\$ \$	2,889,714.18 - 2,889,714.18	\$	10,698,008.73	
LOCAL GOVERNMENT INVESTMENT POOL TRA 3166 FUND ADMINISTRATION TRA 3166 INTEREST EARNINGS TRA 3167 FUND ADMINISTRATION TRA 3167 INTEREST EARNINGS TRA 3176 FUND ADMINISTRATION TRA 3176 INTEREST EARNINGS TOTAL FUND	\$	3,216,812,556.25	\$	24,945,538.96 9,104,273.55 1.23 2,124,728.92 1,365,331.97 2,611,009.65 40,150,884.28	\$	- - - - - - - - - - - - -	\$	3,256,963,440.53	

	FUND BALANCE JULY 1, 2010			EVENUES AND RANSFERS IN	EXPENDITURES AND TRANSFERS OUT			FUND BALANCE JUNE 30, 2011		
LGIP-COP INVESTMENT HELD FOR TRUSTEE TRA 3171 FUND ADMINISTRATION TRA 3172 FUND ADMINISTRATION			\$	91,027.52 (45,524.93)	\$	16,734,766.50 -				
TRA 3172 INTEREST EARNINGS TRA 3174 FUND ADMINISTRATION TOTAL FUND	¢	(5,108,577.34)	\$	70,237.10 606,634.15 722,373.84	\$	- - 16,734,766.50	\$	(21,120,970.00)		
TREASURER ADMINISTRATIVETRA3738 FUND ADMINISTRATIONTRA3739 FUND ADMINISTRATIONTRA3740 FUND ADMINISTRATIONTRA3741 BANKING FEESTRA3741 INTEREST EARNINGS	<u> </u>	<u> </u>	\$	10,871.82 93,496.42 22,071.89 1,019,540.87 1,047,377.74	\$	12,321.80 102,230.10 26,111.29 2,071,443.69	<u> </u>			
TOTAL FUND	\$	(145,458,702.24)	\$	2,193,358.74	\$	2,212,106.88	\$	(145,477,450.38)		
LOCAL TRANS ASSISTANCE TRA 3848 FUND ADMINISTRATION TOTAL FUND	\$	(343,758,628.90)	\$ \$	37,387.44 37,387.44	\$ \$	5,357,443.25 5,357,443.25	\$	(349,078,684.71)		
COUNTY ASSISTANCE FUND TRA 3751 FUND ADMINISTRATION TOTAL FUND	\$	(108,760,875.00)		108,760,875.00 108,760,875.00	\$ \$		\$			
PLAN SIX FACILITY FUND - CAWCD TRA 6372 FUND ADMINISTRATION TOTAL FUND	\$	1,131,575.13	\$ \$	2,264.91 2,264.91	\$ \$		\$	1,133,840.04		
TELEPHONE SOLICITATION CASH BOND TRA 6420 FUND ADMINISTRATION TRA 6491 FUND ADMINISTRATION TOTAL FUND	\$	12,324.40	\$	85.38 <u>3.64</u> 89.02	\$	-	\$	12,413.42		
HEALTH AND WELFARE	<u> </u>	12,024.40	Ψ	00.02	Ψ		<u> </u>	12,410.42		
DEPARTMENT OF ECONOMIC SECURITY										
DEVELOPMENTAL DISABILITIES FUND DEA 3146 DIVISION OF DEVELOPMENTAL DISABILITIES DEA 3146 NON-APPROPRIATED OTHER GOVERNMENTAL ACTIV TOTAL FUND	/ITY \$	366,324.65	\$	10,828.86 2,181.02 13,009.88	\$	11,799.05 3,256.47 15,055.52	\$	364,279.01		
ECONOMIC SECURITY CLIENT TRUST DEA 3152 ADMINISTRATION DEA 3152 DIVISION OF LONG TERM CARE TOTAL FUND	\$	1,825,108.38	\$ \$	437,226.80 964,474.91 1,401,701.71	\$ \$	458,722.83 	\$	2,768,087.26		
DEPARTMENT OF VETERANS' SERVICES										
VETERANS DONATION FUND VSA 2441 VDF ADMINISTRATION VSA 2441 VETERANS' DONATION FUND - REVENUE TOTAL FUND	\$	1,672,668.67	\$ \$	1,589,773.30 475.88 1,590,249.18	\$ \$	761,356.63 - 761,356.63	\$	2,501,561.22		
VETERANS FIDUCIARY FUND VSA 3218 FIDUCIARY INVESTMENTS TOTAL FUND	\$	17,023,091.63	\$	(1,075,248.19) (1,075,248.19)	\$ \$		\$	15,947,843.44		

	-	ND BALANCE ULY 1, 2010		/ENUES AND ANSFERS IN		NDITURES AND	ND BALANCE JNE 30, 2011
INSPECTION AND REGULATION	_						
CORPORATION COMMISSION							
COURT ORDERED TRUST FUND CCA 3180 SECURITIES DIVISION - RESTITUTIONS TOTAL FUND	\$	114,527.10	\$ \$	168,568.32 168,568.32	\$ \$		\$ 283,095.42
DEPTARTMENT OF FIRE, BUILDING AND LIFE SAFETY							
MANUFACTURED HOUSING CONSUMER RECOVERY MMA 3090 CONSUMER RECOVERY - TRUST MMA 3090 INTEREST EARNINGS TOTAL FUND	\$	52,871.00	\$	123,546.45 0.72 123,547.17	\$	129,667.44	\$ 46,750.73
MANUFACTURED HOUSING CASH BONDMMA3722 CASH BONDS - 90% - INVESTEDMMA3722 CASH BONDS - 10% - PAYOUTSMMA3722 INTEREST EARNINGS	<u> </u>		\$	52,714.04 (5,609.94) 4,016.84	\$	(8.99) 3,390.06 -	
TOTAL FUND	\$	(124,926.94)	\$	51,120.94	\$	3,381.07	\$ (77,187.07)
STATE BOARD FOR PRIVATE POST/SECONDARY EDUCAT	ION						
STUDENT TUITION RECOVERYPVA3027 STUDENT TUITION RECOVERYPVA3027 STUDENT TUITION RECOVERYTOTAL FUND	\$	430,433.07	\$ \$	- 268,302.25 268,302.25	\$ \$	(26,646.51) 116,026.72 89,380.21	\$ 609,355.11
ARIZONA DEPARTMENT OF RACING							
RACING COMMISSION BOND DEPOSIT FUNDRCA3720 CASH DEPOSITS FOR OVERPAYMENTSRCA3720 APPEARANCE BONDSTOTAL FUND	\$	(130,639.13)	\$ \$	1,524.00 (4,800.00) (3,276.00)	\$ \$	- - -	\$ (133,915.13)
REAL ESTATE DEPARTMENT							
REAL ESTATE RECOVERY FUNDREA3119 RECOVERY FUND PROGRAMREA3119 INTEREST EARNINGSREA3119 APPROPRIATED ACTIVITYTOTAL FUND	\$	178,621.95	\$	102,186.48 537.16 - 102,723.64	\$ \$	111,829.65 - 157,300.00 269,129.65	\$ 12,215.94
REGISTRAR OF CONTRACTORS							
REGISTRAR OF CONTRACTORS CASH BOND FUND	\$	(7,516.68)	\$		\$	-	\$ (7,516.68)
CONTRACTORS PROMPT PAY COMPLAINT FUND	\$	(1,000.00)	\$	-	\$		\$ (1,000.00)
PROTECTION AND SAFETY							
DEPTARTMENT OF CORRECTIONS	-						
PRISONER SPENDABLE ACCOUNTS FUND DCA 2428 INTEREST EARNINGS TOTAL FUND	\$	7,456.76	\$ \$	(7,456.76) (7,456.76)	\$ \$	-	\$

	UND BALANCE JULY 1, 2010		EVENUES AND RANSFERS IN		XPENDITURES AND TRANSFERS OUT		UND BALANCE JUNE 30, 2011
NATURAL RESOURCES							
ARIZONA GAME AND FISH DEPARTMENT							
GAME AND FISH STAMPS	\$ 6,815.62	\$	-	\$	-	\$	6,815.62
GAME AND FISH SPECIAL STAMP COLLECTION FUND-FOR CA GFA 3709 REVENUE COLLECTIONS - NON-APPROP FUNDS		\$	1,635.00	\$	-		
TOTAL FUND	\$ 12,879.54	\$	1,635.00	\$	-	\$	14,514.54
GAME AND FISH UT/POW STAMP	\$ 722.05	\$	-	\$	-	\$	722.05
GAME AND FISH BIG GAME PERMIT	\$ (361,956.46)	\$	-	\$		\$	(361,956.46)
GEOLOGICAL SURVEY							
GEOLOGICAL SURVEY FUND GSA 3040 VEHICLE RENTAL GSA 3030 NON-APPROPRIATED SPECICAL REVENUE ACTIVITY GSA 3030 INTERFUND TRANSFERS		\$	76,125.00 403,551.67 -	\$	25,000.00 473,737.48 21.00		
TOTAL FUND	\$ 161,486.80	\$	479,676.67	\$	498,758.48	\$	142,404.99
STATE LAND DEPARTMENT							
FEDERAL RECLAMATION TRUST FUND		۴	20 425 20	¢	24 750 20		
TOTAL FUND	\$ 62,905.12	\$ \$	20,125.89 20,125.89	\$ \$	31,756.38 31,756.38	\$	51,274.63
LAND CLEARANCE							
LDA 3732 NON-APPROPRIATED PERMANENT TRUST ACTIVITY TOTAL FUND	\$ 9,781,769.92	\$ \$	(2,987,087.76) (2,987,087.76)	\$ \$	-	\$	6,794,682.16
WATER CONSERVATION COMM.							
CENTRAL AZ WATER CONSERVATION DISTRICT							
WTA 3742 INTEREST EARNINGS TOTAL FUND	\$ 286,566,763.34	\$ \$	37,223,263.45 37,223,263.45	\$ \$		\$	323,790,026.79

THIS PAGE INTENTIONALLY

LEFT BLANK

Note 1. - Summary of Significant Accounting Policies

The accounting policies of the State of Arizona (State) are in conformity with Generally Accepted Accounting Principles (GAAP) as applicable to governmental units and are consistent with the Arizona Revised Statutes. Although accounts are separately maintained for each fund in the accompanying financial statements, funds that have similar characteristics have been combined into fund types. The following is a summary of the more significant accounting policies:

A. Fund Accounting

The State utilizes Fund Accounting to account for and report on its financial activities. A fund, which is established for a specific purpose in accordance with the law, is a separate set of self-balancing accounts that comprise its assets, liabilities, fund equity, revenues, and expenditures or expenses. Funds are grouped into three broad categories as follows:

GOVERNMENTAL FUNDS

- GENERAL FUND A self-balancing set of accounts used to account for all financial resources except those required to be accounted for in another fund.
- SPECIAL REVENUE FUNDS A self-balancing set of accounts used to account for the proceeds of specific revenue sources (other than expendable trusts) that are legally restricted to expenditures for specified purposes.
- OTHER GOVERNMENTAL FUNDS A self-balancing set of accounts used to account for other government financial resources except those required to be accounted for in the General Fund or designated as Special Revenue Funds.

PROPRIETARY FUNDS

- ENTERPRISE FUNDS A self-balancing set of accounts used to account for operations that are financed and operated in a manner similar to private business enterprises.
- INTERNAL SERVICE FUNDS A self-balancing set of accounts used to account for the financing of goods and services provided by one department to other state departments of governments.

PERMANENT AND FIDUCIARY FUNDS

- PERMANENT FUNDS A self-balancing set of accounts used to account primarily for activity related to grants made to the State for schools and public institutions.
- FIDUCIARY FUNDS A self-balancing set of accounts used to account for assets held by the State in a trustee capacity or as an agent for individuals, private organizations and other governments.

Note 1. - Summary of Significant Accounting Policies (Continued)

B. Basis of Accounting

The Annual Financial Report is prepared for funds on a cash basis of accounting in accordance with State law. Under the cash basis of accounting, revenues and expenditures are recognized when recorded in the State's central accounting system, the Arizona Financial Information System (AFIS). No allowance has been made to revenues or expenditures for unrecorded accounts receivable, accounts payable, deferred revenue or any other balance sheet item. Disbursements of appropriated monies, including related operating transfers, are reported as expenditures. The audited financial statements prepared in accordance with GAAP are published annually in the State's Comprehensive Annual Financial Report (CAFR).

C. Reporting Entity

The accompanying General Fund cash basis financial statements include transactions of the following funds and accounts:

General Fund - General Operations Department of Revenue Excise and Transaction Privilege Tax Fund Department of Revenue Temporary Transaction Privilege and Use Tax Fund Budget Stabilization Fund School Accountability Account (Proposition 301)

D. Fiscal Year Reporting

In accordance with A.R.S. § 35-102, the State operates on a fiscal year beginning July 1 and ending on the subsequent June 30. This report primarily covers Fiscal Year 2011 (FY11), the fiscal period ending June 30, 2011.

E. Budgets and Appropriations Accounting

The State follows these procedures in establishing the budgetary data reflected in the financial statements:

- 1. Annually the Governor submits to the Legislature a proposed operating and capital outlay budget for the fiscal year commencing the following July 1. This document includes proposed expenditures and the means of financing them. Some agency budgets are approved for two fiscal years at a time on a biennial cycle.
- 2. Public hearings are then conducted during legislative sessions.
- 3. Prior to July 1, the budget is enacted through passage and approval of bills containing appropriations.
- 4. Appropriation accounting is then employed as a management tool to monitor the appropriated monies.

Typically, the commitment for continuing appropriations is reported as a reservation of Fund Balance. However, this practice was amended for FY10 in Laws 2009, 3rd Special Session, Chapter 7, section 30, and for FY11 in Laws 2010, 7th Special Session, Chapter 3, section 13. According to the legislation, any continuing appropriations that remained at the end of the fiscal year were to be included in the closing balance as if they had lapsed or reverted. See Note 3, section C for additional information about this change in accounting policy.

Note 1. - Summary of Significant Accounting Policies (Continued)

F. Rounding Differences

The information shown in the detail statements has been rounded to the nearest dollar and therefore, minor differences may be found when adding the columns down or the rows across. The rounding differences are inconsequential.

Note 2. - Description of Financial Statements

- A. The accompanying financial statements include a balance sheet and statements of revenues, expenditures, and changes in fund balance for the General Fund. The comparative balance sheet for the General Fund displays additional detail in arriving at the amount for total assets and liabilities. The separate line items are composed of Cash With the State Treasurer (which may include cash and cash equivalents), Cash Not With the State Treasurer, and various receivable and payable items. This presentation will provide additional transparency of the financial statements and highlight the difference between Cash and Fund Balance.
- B. The Statement of Expenditures Appropriation to Actual, Budgetary (Legal) Basis is presented for all appropriations. The Capital Outlay Statement of Expenditures - Appropriation to Actual includes all capital appropriations for the General Fund and the Capital Outlay Stabilization Fund.
- C. Administrative Adjustments are shown as Note 9 to the financial statements.
- D. The General Fund is presented prominently in the Annual Financial Report (AFR) due to its significance. The Statements of Revenues, Expenditures and Changes in Fund Balance are presented for all other funds accounted for on the AFIS. The statements include beginning and ending balances for the current fiscal year as well as appropriated and non-appropriated activity in each fund. See Note 5 for additional detail on these Statements.

Note 3. – Statement of Expenditures – Budgetary to Actual - Description of Selected Columns

A. Supplemental Appropriations and Adjustments

The column titled Supplemental Appropriations, Mid-Year Reversions and Adjustments shown on the Statement of Expenditures - Appropriations to Actual includes the following:

Supplemental and Special Appropriations are either the additional spending authority (appropriation) granted by the Legislature after the general appropriations act is approved or other Session Law appropriations granted by the Legislature to a State agency or department for a specific program or purpose.

Transfers and adjustments are the movements of monies or spending authority between funds, departments, programs and within programs in accordance with the Arizona Revised Statutes.

Mid-year reversions (when applicable) are the return of spending authority (appropriation) originally granted to a State agency or department through the appropriation process prior to the completion of the granted spending period.

B. Lapsed Appropriations

In accordance with A.R.S. § 35-190, except as otherwise provided by law, all appropriations lapse after the close of the fiscal year. The unused spending authority (appropriation) which was originally granted to a State agency or department through the appropriation process expires. The term "reversion" is sometimes used in reference to these lapsed appropriations. The amount of lapsed appropriations from the General Fund for FY11 is \$88,760,099 from General Operations and \$1,826 from Capital Outlay.

Note 3. – Statement of Expenditures – Budgetary to Actual - Description of Selected Columns (Continued)

C. Continuing Appropriations

A continuing appropriation is a spending authority that, once established, is automatically renewed without further legislative action, period after period, until amended or revoked. In the State of Arizona, continuing appropriations are primarily for construction or other projects that take longer than one year to complete. Laws 2010, Chapter 3, section 13 (House Bill 2003, 7th Special Session) states that "any monies appropriated from the state general fund that are exempted from lapsing pursuant to section 35-190, Arizona Revised Statutes, and that remain unexpended and unencumbered at the close of fiscal year 2010-2011 shall be included in the closing balance as if the appropriations had lapsed or otherwise reverted to the state general fund." Therefore, the General Fund Comparative Balance Sheet - Appropriation (Budget) to Actual reflects no reserve for continuing appropriations at the close of the fiscal year end, but will be re-established and available for expenditures as a continuing appropriation at the beginning of the next fiscal year. The detailed Statement of Expenditures Appropriation to Actual reflects what are considered continuing appropriations in the subsequent year. This preserves comparability and consistency within the statements. Accordingly, the total General Fund reserved for continuing appropriations would have been \$29,910,194 comprised of \$24,917,327 from General Operations and \$4,992,867 from Capital Outlay. When added to the General Fund amount restricted for the School Accountability Act, \$10,849,465, the total amount of continuing appropriations (restricted and reserved) would have been \$40,759,659.

Note 4. – Other Financing Sources

A. Temporary Transaction Privilege and Use Tax (TPT). In a special election held on May 18, 2010, proposition 100 was approved by the voters to add a temporary 1% TPT beginning June 1, 2010. It is repealed effective May 31, 2013. For FY11, the State collected \$865,045,844 and allocated the collections as outlined in the proposition: two-thirds to public primary and secondary education; one-third for health and human services and public safety purposes. The allocations were as follows:

٠	Education Basic State Aid to School Districts	\$369,234,876
٠	Education Basic State Aid to Non-Profit Charter Schools	206,934,368
٠	Education Basic State Aid to For-Profit Charter Schools	527,985
٠	Health and Human Services – AHCCCS Capitation Payments	72,087,154
٠	Health and Human Services – DES Home & Community Based Services	72,087,154
٠	Health and Human Services – DHS Children's Behavioral Health	36,043,576
٠	Health and Human Services – DHS Seriously Mentally III	36,043,576
٠	Public Safety – Department of Corrections Operations	72,087,155

B. Treasurer's Warrant Notes (TWNs). The State of Arizona did not issue TWNs in FY11. This note is presented for comparative purposes since this activity did occur in FY10. A.R.S. § 35-185.01 states that TWNs may be issued if no monies are available for payment of warrants or electronic funds transfer vouchers of the Department of Administration presented to the State Treasurer. A.R.S. § 35-185.02 addresses the procedures to be used in the issuance and redemption of TWNs. In FY10, the State Treasurer issued TWNs totaling \$94,648,355,383 and the General Fund paid \$3,885,751 in interest and fees on the TWNs. While the TWNs are considered General Fund, inclusion of those revenues and expenditures would distort the General Government amounts for normal operations, therefore this activity in FY10 was shown as "Other Financing Sources (Uses)."

The ending FY11 Cash with the State Treasurer for the General Fund was \$58,044 (in thousands). This is different from the operating cash which is what the State Treasurer uses to determine if sufficient monies are available to pay warrants. The State Treasurer may use a combination of General Fund cash, plus agency funds that are not allowed to be invested with the State Treasurer, plus funds that can be invested with the State Treasurer but are not currently earning interest to determine the operating cash available for payments of warrants. When that combination no longer provides monies for obligations, the State Treasurer begins issuing TWNs.

Note 4. – Other Financing Sources (Continued)

- C. Budget Stabilization Fund. A.R.S. § 35-144 established the Budget Stabilization Fund (BSF) in 1990. The BSF is sometimes referred to as the rainy day fund. The purpose of the BSF is to normalize (over time) the fluctuations of the State's high and low growth rates. The amount of cash transferred to or from the BSF and the General Fund General Operations is established by statutory formula. No operating expenditures may occur in the BSF. Interest earned on pooled investments with the State Treasurer is the basic revenue source of the BSF. The beginning FY11 balance for the BSF was \$0. The ending FY11 balance for the BSF was \$17,850. During FY11, cash was transferred to the BSF from the Consumer Loss Recovery Fund (CLRF). The original transfers from the BSF to CLRF, as authorized by Laws 2000, 7th Special Session, Chapter 1, Section 37, funded alternative fuel tax credits and alternative fuel cost reimbursements to consumers.
- D. Lease Purchase Finance Agreement. The State did not enter into a Lease Purchase Finance Agreement in FY11. This note is presented for comparative purposes since this activity did occur in FY10. The State of Arizona undertook the sale and simultaneous lease back of various state properties through the issuance of Certificates of Participation into the public debt market as authorized by Laws 2009, 3rd Special Session, Chapter 6, Section 32. The legislation authorized net available proceeds of not more than \$735,419,300 be deposited into the State General Fund by June 30, 2010. A transfer in to the General Fund of \$735,419,300 took place on January 26, 2010. Subsequently, Laws 2010, 6th Special Session, Chapter 4, Section 2 authorized \$300,000,000 of net available proceeds to be deposited in the State General Fund by September 30, 2010 from the sale and simultaneous lease back of additional state owned facilities. A transfer to the General Fund of \$300,000,000 took place on June 30, 2010.
- E. Lottery Bond Proceeds. The State of Arizona did not issue any lottery bonds in FY11. This note is presented for comparative purposes since this activity did occur in FY10. In accordance with Laws 2010, 6th Special Session, Chapter 4, section 1, Title 5 of the Arizona Revised Statutes was amended to include chapter 5.1. This amendment authorized the sale of the State Lottery bonds with the first \$450,000,000 of proceeds to be deposited into the State General Fund. This transfer into the General Fund took place on June 15, 2010 in the amount of \$450,000,000.

Note 5. – Statement of Revenues, Expenditures and Changes in Fund Balance

A.R.S. § 35-131.E, requires the AFR to include all appropriated and non-appropriated monies. The General Fund is presented prominently in the AFR due to its significance. In accordance with the revised statute, the Statement of Revenues, Expenditures and Changes in Fund Balance presents appropriated and non-appropriated activity for all other funds accounted for on the AFIS as well as beginning and ending balances for each fund. As required, this report includes non-appropriated activity in the same detail as the General Fund. The Statement includes appropriated activity when applicable for each fund but summarized within a single line item labeled "Appropriated Activity."

During the course of the report compilation, a number of funds with negative balances were noted. No analysis of the accounts that comprise the negative balances was conducted as to the cause or the resolution. The following funds were noted with negative balances:

OTHER GOVERNMENTAL FUNDS: Estate and Unclaimed Property Fund – Department of Revenue (RVA 1520) Criminal Justice Enhancement Fund – State Treasurer TRA 3702) Federal Grant Fund – Department of Environmental Quality (EVA 2000) Department of Health Services (HSA 2000) Federal Economic Recovery Fund – Department of Environmental Quality (2999) Department of Health Services (HSA 2999) Indirect Cost Fund – Department of Environmental Quality (EVA 9000) Special Program Payroll Trust Fund – Historical Society (HIA 3159)

Note 5. - Statement of Revenues, Expenditures and Changes in Fund Balance (Continued)

SPECIAL REVENUE FUNDS: Institutional and Engineering Control Fund – Department of Environmental Quality (EVA 4240) Federal Grant Fund – AHCCCS (HCA 2000) Receivership Liquidation – Insurance Department (IDA 3104) Unarmed Combat Events Fund – Racing Department (RCA 2393) DPS Joint Fund Control Fund – Department of Public Safety (PSA 2085)

INTERNAL SERVICE FUNDS: Motor Pool Revolving Fund – Arizona Department of Administration (ADA 4204)

ENTERPRISE FUNDS: Arizona Highways Magazine Fund – Department of Transportation (DTA 2031)

FIDUCIARY FUNDS: ASRS Administrative Investment Expenses Account – Arizona State Retirement System (RTA 1407) LTD Trust Fund Administration Account – Arizona State Retirement System (RTA 1408) LGIP – COP Investment Held for Trustee – State Treasurer (TRA 3168) Administrative Fund – State Treasurer (TRA 3736) Local Transportation Assistance Fund – State Treasurer (TRA 3747) Manufactured Housing Cash Bond Fund – Department of Fire, Building and Life Safety (MMA 3722) Racing Commission Bond Deposit Fund – Arizona Department of Racing (RCA 3720) Registrar of Contractors Cash Bond Fund – Registrar of Contractors (RGA 3721) Contractor Prompt Pay Complaint Fund – Registrar of Contractors (RGA 3725) Big Game Permit Fund – Arizona Game and Fish Department (GFA 3712)

For management reporting purposes, certain accrual adjustments are recorded in the AFIS. This activity is consistent with the statutory or legal basis upon which the AFR is prepared and has not been modified. Current year adjustments to prior year accruals, such as refunds of prior years' expenditures or adjustments to long-term debts or receivables, are reflected in the Fund Balance report as an adjustment to the beginning fund balance. Additionally, other entries are current year transactions and are shown as GAAP Revenue and GAAP Expenditure Offsets. Revenue offsets are frequently the result of adjustments to amounts recorded as due to other funds. Expenditure offsets are most commonly related to depreciation and adjustment of fixed assets. GAAP Revenue and GAAP Expenditure Offsets are recorded in the Fund Balance Report in their respective revenue and expenditure columns. Furthermore, a number of funds have year-end cash balances on the AFIS, but other balance sheet accounts off-set the cash resulting in a net fund balance of zero. This occurs most commonly with the Credit Card Clearing Fund.

Fund activity in the Fund Balance Report is shown on the statewide fund level. Some funds have activity with more than one agency and the report separates the activity within the fund by agency. Funds with activity in more than one section are listed in both sections and cross-referenced. For comparison purposes and consistency with the Statement of Expenditures – Appropriation to Actual, the Department of Economic Security Federal Grant Fund has not been combined on a statewide level. Detail is provided for each separate grant type.

Note 6. – American Reinvestment and Recovery Act (ARRA)

The American Recovery and Reinvestment Act (ARRA) was passed by the U.S. Congress in 2009 to distribute funds in order to spur economic activity, invest in long-term growth, and increase accountability and transparency in government spending. The State of Arizona has reported expenditures of ARRA monies received by the State in accordance with the requirements set forth by the U.S. Office of Management and Budget. The ARRA revenues and expenditures are included in this report. This information, along with additional ARRA detail, can be viewed on the website at <u>www.recovery.gov</u> or on the Arizona specific website at <u>www.AZRecovery.gov</u>.

Note 7. – Disproportionate Share Hospital Payments

Hospitals that treat significant populations of indigent patients are eligible to participate in the Disproportionate Share Hospital Program which provides special funding to those hospitals. In the State of Arizona, the Arizona Health Care Cost Containment System, under a Section 1115 Waiver approved by the Centers for Medicare and Medicaid Services (CMS) of the U.S. Department of Health and Human Services, and the Arizona State Legislature are authorized to make payments to Arizona hospitals that provided care to a disproportionate share of the State's indigent population. Under the approved waiver, AHCCCS transferred \$87.5 million to the State General Fund in FY11 which included \$27.1 million attributable to FY10 that was not previously reported in the FY10 AFR.

Note 8. – Combining Financial Statements

The following schedules provide additional detail related to the combination of fund information for financial statement presentation. The General Operating Fund consists of four components: General Fund (General Operations); Department of Revenue Excise and Transaction Privilege Tax Fund; Disproportionate Share Fund; and Veterans' Nursing Home Fund. The School Accountability (Proposition 301) Account is shown in a separate column.

STATE OF ARIZONA GENERAL FUND COMBINING BALANCE SHEET AS OF JUNE 30, 2011 (expressed in thousands)

	General Operating Fund		School Accountability Account (Proposition 301)		Budget Stabilization Fund		Total General Fund	
ASSETS								
CashWithThe State Treasurer	\$	47,177	\$	10,849	\$	18	\$	58,044
Less: Payments Outstanding		19,727		-		-		19,727
Net Cash with State Treasurer		27,450		10,849		-		38,317
Cash Not with State Treasurer		1 88				-		188
Total Cash		27,638		10,849		-		38,505
Net Receivables	_	2,098		-	_	-	_	2,098
TOTAL ASSETS	\$	29,736	\$	10,849	\$	18	\$	40,603
LIABILITIES AND FUND BALANCE LIABILITIES Claims Payable Other Payables TOTAL LIABILITIES	\$	22,888 3,417 26,305	\$	- - -	\$	- - 	\$	22,888 3,417 26,305
FUND BALANCE Restricted								
Budget Stabilization Fund	\$	_	\$	_	\$	18	\$	18
School Accountability Account (Proposition 301	*	-	Ψ	10,849	Ψ	-	Ψ	10,849
Reserved For:	.,							,
Continuing Appropriations		-		-		-		-
Revolving Funds Unreserved		188		-		-		188
TOTAL FUND BALANCE	\$	3,243 3,431	\$	10.849	\$		\$	3,243
I OTAL I OND DALANCE	φ	5,451	φ	10,049	φ	10	φ	14,230
TOTAL LIABILITIES AND FUND BALANCE	\$	29,736	\$	10,849	\$	18	\$	40,603

Note 8. – Combining Financial Statements (Continued)

STATE OF ARIZONA GENERAL FUND COMBINING STATEMENT OF CHANGES IN FUND BALANCE FOR THE FISCAL YEAR ENDED JUNE 30, 2011 (expressed in thousands)

		General Operating Fund		School ccountability Account position 301)		Budget Stabilization Fund		Total General Fund
FUND BALANCE, JULY 1, 2010	\$	(5,520)	\$	7,380	\$		\$	1,860
CHANGES IN FUND BALANCE: General Operating Fund	<u>,</u>	0.000.00.	•	404.004	•		•	0.400.000
Revenues	\$	8,089,321	\$	101,281	\$	-	\$	8,190,602
Expenditures Other Financing Sources (Uses):		(8,371,284)		(97, 812)		-		(8,469,096)
Transfers In - Treasurer's Warrant Notes		-		_		-		-
Transfers In - From Budget Stabilization Fund		_		_		_		_
Transfers In - Lease Purchase Agreement		-		-		-		-
Transfers in - Lottery Bond Proceeds		-		-		-		-
Transfers In - Other		290,914		-		-		290,914
Transfers Out - Treasurer's Warrant Notes		-		-		-		-
Budget Stabilization Fund								
Interest Earnings		-		-		-		-
Transfers In		-		-		18		18
Transfers Out - To General Operating Fund		-		-		-		-
TOTAL CHANGES IN FUND BALANCE	\$	8,951	\$	3,469	\$	18	\$	12,438
FUND BALANCE, JUNE 30, 2011	\$	3,431	\$	10,849	\$	18	\$	14,298

Note 9. – Administrative Adjustments

The following expenditures were made in accordance with ARS § 35-191 during the fiscal year FY11 for obligations incurred during fiscal year FY10 and, therefore related to the appropriations for fiscal year FY10.

	_	Administrative Adjustments for Fiscal Year 2009-2010 Appropriations
GENERAL GOVERNMENT		
Department of Administration	\$	224,120
Office of Equal Opportunity	Ŷ	9
Attorney General		127,501
Department of Commerce		578
Board of Equalization		47
State Capital Post-Conviction Public Defender Office		610
Department of Revenue		2,610
Secretary of State		817
State Treasurer		79,233
TOTAL GENERAL GOVERNMENT	\$	435,525
HEALTH AND WELFARE		
Department of Economic Security	\$	6,925,814
Department of Environmental Quality		616
Arizona Health Care Cost Containment System		63,987,695
Department of Health Services		1,812,740
Arizona Commission of Indian Affairs		39
Department of Veterans' Services		4,650
TOTAL HEALTH AND WELFARE	\$	72,731,554
INSPECTION AND REGULATION		
Department of Agriculture	\$	6,114
Department of Fire, Building and Life Safety		7,980
Arizona Department of Racing		418,521
Department of Real Estate		169
TOTAL INSPECTION AND REGULATION	\$	432,784

	Administrative Adjustments for Fiscal Year 2009-2010 Appropriations
DUCATION	
rizona Board of Regents	\$ 180,41
state Board for Charter Schools	9,47
Department of Education	6,356,09
rizona State Schools for the Deaf and the Blind	1,135,84
Prescott Historical Society	71,34
TOTAL EDUCATION	\$ 7,753,16
PROTECTION AND SAFETY	
epartment of Juvenile Corrections	666,78
TOTAL PROTECTION AND SAFETY	\$ 666,78
IATURAL RESOURCES	
Arizona Navigable Streams Adjudication Commission	22,50
Department of Water Resources	1,75
TOTAL NATURAL RESOURCES	\$ 24,26
SUMMARY	
SENERAL GOVERNMENT	\$ 435,52
HEALTH AND WELFARE	72,731,55
NSPECTION AND REGULATION	432,78
DUCATION	7,753,16
ROTECTION AND SAFETY	666,78
RANSPORTATION	,
IATURAL RESOURCES	24,26
TOTAL ADMINISTRATIVE ADJUSTMENTS	\$ 82,044,07